Kiselev-inspired Wormholes

Piyachat Panyasiripan¹ and Phongpichit Channuie^{2,3}

¹The Institute for Fundamental Study "The Tah Poe Academia Institute",

Naresuan University, Phitsanulok 65000, Thailand

²School of Science, Walailak University,

Nakhon Si Thammarat, 80160, Thailand

³College of Graduate Studies, Walailak University,

Nakhon Si Thammarat, 80160, Thailand

(Dated: October 24, 2024)

In this study, we explore traversable wormholes inspired by the Kiselev framework, which generalizes classical black hole solutions by incorporating anisotropic fluids. These exotic fluids are essential in cosmology for describing phenomena like the accelerated expansion of the universe. We extend the Kiselev framework to static, spherically symmetric traversable wormholes, analyzing their properties under two distinct models of the redshift function: constant and varying with the inverse radial coordinate. The energy conditions, including the Null Energy Condition (NEC), Weak Energy Condition (WEC), and Strong Energy Condition (SEC), are evaluated for these models, showing that only specific exotic fluids can support the wormhole structure. Additionally, we calculate the amount of exotic matter required to sustain these wormholes using the volume integral quantifier and compare the results with other wormhole models. The impact of these configurations on weak gravitational lensing is also discussed. Our findings suggest that Kiselev-inspired wormholes could serve as promising candidates for exotic geometries, potentially offering novel avenues for future experimental verification.

I. INTRODUCTION

The Null Energy Condition (NEC) states that for any null vector, $T_{\mu\nu}k^{\mu}k^{\nu} \geq 0$, where $T_{\mu\nu}$ represents the Stress-Energy Tensor (SET). In terms of energy density ρ and pressures

 p_i , the NEC is expressed as:

$$\rho + p_i \ge 0$$
 for $i = 1, 2, 3$.

A traversable wormhole (TW) is a solution of the Einstein Field Equations (EFE) that connects two distant regions through a tunnel, which violates the NEC. Specifically, if p_r is the radial pressure, the following inequality must be satisfied:

$$\rho + p_r \leq 0.$$

The initial concept of a traversable wormhole was introduced by Ludwig Flamm [1] and later expanded by Einstein and Rosen [2], who formulated the Schwarzschild solution to describe a bridge-like structure known as the Einstein-Rosen (ER) bridge. However, it was not until the work of Morris and Thorne [3, 4] that the modern framework for TWs was developed [5]. Interestingly, the Schwarzschild solution describes a wormhole that is not traversable. The violation of the NEC is associated with the presence of "exotic" matter, suggesting that a semiclassical or quantum theory of gravity may be essential for a deeper understanding of TWs. Casimir energy, a form of vacuum energy confirmed experimentally, is a likely candidate for stabilizing a TW. The Generalized Uncertainty Principle (GUP) [6], which includes electric charge considerations [7, 11], extends this idea. The Casimir effect has also been explored in relation to TWs within the context of modified gravity theories, as discussed in [8–10, 12]. Casimir wormholes have been studied in this framework, with examples found in the literature on modified gravity theories [13–15].

Models that include a component with an arbitrary equation of state $\omega = p/\rho$ are known as dark energy models. For cosmic acceleration, $\omega < -1/3$ is necessary, while $\omega < -1$ enters the realm of phantom energy. Although numerous theories and models have been proposed to explain dark energy, a satisfactory understanding remains elusive. The Kiselev framework offers a powerful extension to classical black hole solutions by incorporating anisotropic fluids such as quintessence and phantom energy. These exotic forms of matter are linked to phenomena like the accelerated expansion of the universe, making them highly relevant for modern cosmology and gravitational theory. The general form of the line element for a spherically symmetric Kiselev black hole is [16]

$$ds^{2} = -\left(1 - \frac{2M}{r} - \frac{K}{r^{3\omega+1}}\right)dt^{2} + \left(1 - \frac{2M}{r} - \frac{K}{r^{3\omega+1}}\right)^{-1}dr^{2} + r^{2}d\Omega^{2},\tag{1}$$

where M is the black hole mass, K is a contant, ω is the equation of state parameter of the fluid, and $d\Omega^2$ is the metric of a 2-sphere. This formulation alters the black hole's horizon structure and thermodynamics, offering new insights into how exotic fluids influence gravitational systems. One reason for the popularity of this model lies in its versatility: it reduces to the Schwarzschild solution when $\omega = 0$, the Reissner-Nordström solution when $\omega = 1/3$, and the Schwarzschild-(anti)-de Sitter solution when $\omega = -1$. It was asserted to the terminology confusion by Ref.[17] that the Kiselev black hole is neither perfect fluid, nor is it quintessence. However, while black holes are primarily associated with horizons and singularities, wormholes represent a different class of solutions—hypothetical structures that can connect distant regions of spacetime and potentially allow for traversable paths. Therefore, expanding the Kiselev framework from black holes to wormholes is an engaging and promising line of investigation.

This work is structured as follows: In Section (II), we introduce the Kiselev wormhole metric and derive the equations governing its geometry and matter content. Section (III) presents the embedding diagram, providing a visualization of the wormhole's shape. In Section (IV), we analyze the energy conditions for two models of the redshift function, $\Phi = const.$ and $\Phi = r_0/r$, exploring their implications for the wormhole's traversability and stability. Section (V) discusses the amount of exotic matter required to sustain the wormhole using the volume integral quantifier. In Section (VI), we explore the effects of weak gravitational lensing in these wormhole configurations. Finally, we present our conclusions in the last section.

II. KISELEV WORMHOLES

We extend the Kiselev framework to wormholes by exploring how similar anisotropic matter distributions can support traversable wormholes. In the case of a static, spherically symmetric traversable wormhole, the metric takes the general form

$$ds^{2} = -e^{2\Phi(r)}dt^{2} + \left(1 - \frac{b(r)}{r}\right)^{-1}dr^{2} + r^{2}d\Omega^{2},$$
(2)

where $\Phi(r)$ is the redshift function, ensuring no event horizons, and b(r) is the shape function, which defines the wormhole's geometry. Furthermore, the shape function b(r) defines the geometry of the wormhole, specifically through the condition $b(r_0) = r_0$, where r_0 represents

the radius of the wormhole throat. As a result, the shape function must also satisfy the flaring-out condition [3]:

$$\frac{b(r) - rb'(r)}{b^2(r)} > 0, (3)$$

which requires that $b'(r_0) < 1$ at the throat of the wormhole. With the help of the line element (2), we obtain the following set of equations resulting from the energy-momentum components to yield (G = 1):

$$\frac{b'(r)}{r^2} = 8\pi\rho(r),\tag{4}$$

$$\left[2\left(1 - \frac{b(r)}{r}\right)\frac{\Phi'(r)}{r} - \frac{b(r)}{r^3}\right] = 8\pi p_r(r) \tag{5}$$

and

$$\left(1 - \frac{b(r)}{r}\right) \left[\Phi''(r) + \Phi'(r)\left(\Phi'(r) + \frac{1}{r}\right)\right] - \frac{b'(r)r - b(r)}{2r^2} \left(\Phi'(r) + \frac{1}{r}\right) = 8\pi p_t(r), \quad (6)$$

where $p_t = p_{\theta} = p_{\phi}$. In the Kiselev-inspired wormhole, we model the surrounding energy-momentum tensor $T_{\mu\nu}$ using an anisotropic fluid distribution. The anisotropic stress arises from components such as quintessence or phantom energy, with the following state-dependent energy density [17]:

$$\rho(r) = \frac{c}{8\pi r^{3(\omega+1)}}. (7)$$

The corresponding radial and tangential pressures, $p_r(r)$ and $p_t(r)$, can be straightforwardly obtained from Eq.(5) and Eq.(6), respectively. Using the above energy density, the shape function can be directly determined to obtain

$$b(r) = -\frac{c \, r^{-3\omega}}{3\omega} + c_1 \,. \tag{8}$$

We use $b(r_0) = b_0 = r_0$ and $c_1 = 0$, and then calculate the constant c to obtain $c = -3\omega r_0^{3\omega+1}$. Therefore, the shape function takes the form

$$b(r) = r_0 \left(\frac{r_0}{r}\right)^{3\omega}. (9)$$

Notice that the solution (9) for $\omega > 0$ is asymptotically flat, meaning that as $r \to \infty$, i.e., the spacetime becomes increasingly flat. On the other hand, when $\omega < 0$, the solution deviates from asymptotic flatness, indicating that the spacetime remains curved even at large distances from the wormhole throat. We also see that b(r)/r = 0 for $\omega > -1/3$. With the flaring-out condition $b'(r_0) < 1$, we find that

$$b'(r)|_{r=r_0} = -3\omega \left(\frac{r_0}{r}\right)^{3\omega+1}|_{r=r_0} < 1.$$
 (10)

Therefore, the parameter ω is constrained to be $\omega > -\frac{1}{3}$. This constraint on ω suggests that only certain exotic fluids can maintain the wormhole structure. Specifically, the matter distribution should be less exotic than phantom energy, which typically has $\omega < -1$. Fluids with $-1/3 < \omega < 0$ are good candidates and do not severely violate energy conditions.

A. Model
$$\Phi = const.$$

Introducing the scaling of coordinate $\exp(2\Phi) dt^2 \to dt^2$ (since $\exp(2\Phi) = const.$), the wormhole metric reads

$$ds^{2} = -dt^{2} + \frac{1}{1 - \left(\frac{r_{0}}{r}\right)^{1+3\omega}} dr^{2} + r^{2} d\Omega^{2}.$$
(11)

With the redshift function $\Phi = const.$, this wormhole avoids event horizons, ensuring that travelers can pass through without encountering regions of infinite time dilation. This feature enhances the practicality of the wormhole as a traversable shortcut in spacetime.

B. Model
$$\Phi = r_0/r$$

In this case, the wormhole metric takes the form

$$ds^{2} = -e^{2r_{0}/r}dt^{2} + \frac{1}{1 - \left(\frac{r_{0}}{r}\right)^{1+3\omega}}dr^{2} + r^{2}d\Omega^{2}.$$
 (12)

This metric introduces a non-trivial redshift function $\Phi = r_0/r$, which significantly impacts the physical properties of the wormhole. This configuration warrants further discussion regarding the implications for the geometry, traversability, and energy conditions. As $r \to \infty$, $\Phi \to 0$, meaning the redshift effect diminishes at large distances, which aligns with asymptotic flatness when $\omega > 0$.

III. EMBEDDING DIAGRAM

In this section, we visualize the wormhole solution using an embedding diagram. To achieve this, the analysis focuses on an equatorial slice $(\theta = \pi/2)$ at a fixed moment in time

(t = const.). In this configuration, the wormhole metric is written as

$$ds^{2} = \frac{dr^{2}}{1 - \frac{b(r)}{r}} + r^{2}d\phi^{2}, \tag{13}$$

where b(r) is the shape function. To visualize the wormhole, this metric is embedded in three-dimensional Euclidean space, represented in cylindrical coordinates:

$$ds^2 = dz^2 + dr^2 + r^2 d\phi^2. (14)$$

By comparing these two metrics, the following relation for the wormhole's shape emerges:

$$\frac{dz}{dr} = \pm \sqrt{\frac{r}{r - b(r)} - 1}. (15)$$

Here, b(r) is the shape function from Eq. (9). The results are illustrated in Fig. 1, which shows how the wormhole's shape changes based on different values of the ω parameter.

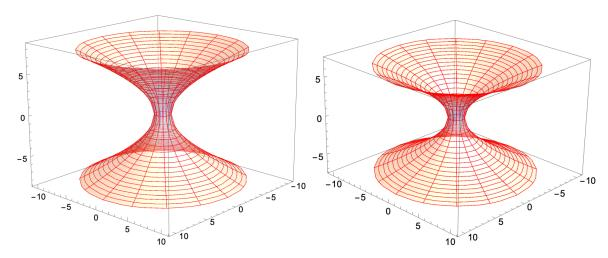


FIG. 1: The plots show the wormhole embedded in a three-dimensional Euclidean space. Upper panel: we have used $r_0 = 1$ and $\omega = -1/6$. Lower panel: we have used $r_0 = 1$ and $\omega = -1/20$.

ENERGY CONDITIONS

Model $\Phi = const.$

The stress-energy tensor components are derived from the Einstein field equations and are given by:

$$\rho(r) = \frac{c}{8\pi r^{3(\omega+1)}} = -\frac{3\omega r_0}{8\pi r^3} \left(\frac{r_0}{r}\right)^{3m}, \qquad (16)$$

$$p_r(r) = -\frac{1}{8\pi} \frac{b(r)}{r^3} = -\frac{r_0}{8\pi r^3} \left(\frac{r_0}{r}\right)^{3\omega}$$
 (17)

$$p_t(r) = \frac{r_0(3\omega + 1)}{16\pi r^3} \left(\frac{r_0}{r}\right)^{3\omega}. \tag{18}$$

We first check for the Null Energy Condition (NEC). The NEC states that: $\rho + p_r \ge 0$. We find

$$\rho + p_r = -\frac{r_0(3\omega + 1)}{16\pi r^3} \left(\frac{r_0}{r}\right)^{3\omega}$$

$$= -\frac{(1+3\omega)}{8\pi} \cdot \frac{b(r)}{r^3}$$

$$\rho + 2p_t = \frac{r_0\left(\frac{r_0}{r}\right)^{3\omega}}{8\pi r^3}.$$
(19)

$$\rho + 2p_t = \frac{r_0 \left(\frac{r_0}{r}\right)^{3\omega}}{8\pi r^3} \,. \tag{20}$$

Therefore the NEC is satisfied if $3\omega + 1 < 0$, i.e., $\omega < -\frac{1}{3}$ and violated if $3\omega + 1 > 0$, i.e., $\omega > -\frac{1}{3}$. Next we examine the Weak Energy Condition (WEC). It is states that $\rho \geq 0$ and $\rho + p_r \geq 0$. Since $\rho > 0$ for negative ω , the WEC is satisfied for most values of $\omega < -\frac{1}{3}$ and violated if $3\omega + 1 > 0$, i.e., $\omega > -\frac{1}{3}$. Lastly, let us check for the Strong Energy Condition (SEC). The SEC states that $\rho + 2p_t \ge 0$ and $\rho + p_r + 2p_t \ge 0$. We find that $\rho + 2p_t \ge 0$ and $\rho + p_r + 2p_t = 0$ for this model.

For values $\omega > -\frac{1}{3}$, the NEC is violated, indicating that exotic matter is required to maintain the wormhole. The constraint $\omega > -\frac{1}{3}$ for NEC violation means that the matter supporting the wormhole cannot be more exotic than phantom energy, which typically has $\omega<-\frac{1}{3}$. Fluids with $-\frac{1}{3}<\omega<0$ are ideal candidates for sustaining the wormhole without extreme violations of energy conditions. These results suggest that traversable wormholes in this model can be maintained with forms of matter that only mildly violate the known energy conditions, rather than requiring extreme or unphysical exotic matter.

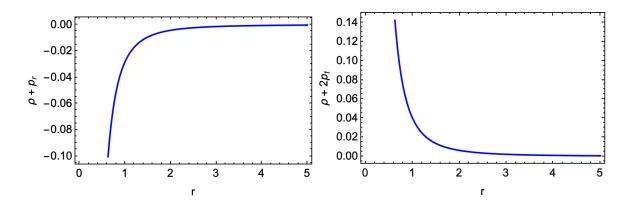


FIG. 2: The plots show the variation of the energy conditions as a function of r using $\Phi = const.$: $\rho + p_r$ (upper panel) and $\rho + 2p_t$ (lower panel). We use $\omega = -1/10$.

B. Model
$$\Phi = r_0/r$$

The stress-energy tensor components are derived from the Einstein field equations and are given by

$$\rho(r) = \frac{c}{8\pi r^{3(\omega+1)}} = -\frac{3\omega r_0}{8\pi r^3} \left(\frac{r_0}{r}\right)^{3m}, \qquad (21)$$

$$p_r(r) = \frac{r_0(2r_0 - r)\left(\frac{r_0}{r}\right)^{3\omega} - 2rr_0}{8\pi r^4},$$
(22)

$$p_t(r) = \frac{2rr_0(r+r_0)}{16\pi r^5} + \frac{r_0\left(\frac{r_0}{r}\right)^{3\omega} \left(r^2(3\omega+1) - 3rr_0(\omega+1) - 2r_0^2\right)}{16\pi r^5}.$$
 (23)

We first check for the Null Energy Condition (NEC). The NEC states that: $\rho + p_r \ge 0$. We find

$$\rho + p_r = -\frac{r_0(3r\omega + r - 2r_0)\left(\frac{r_0}{r}\right)^{3\omega} + 2rr_0}{8\pi r^4}.$$

We find that for this model

$$\rho + p_r + 2p_t = \frac{r_0^2}{8\pi r^5} \left(2r - \left(\frac{r_0}{r}\right)^{3\omega} \left(3r\omega + r + 2r_0 \right) \right), \tag{24}$$

$$\rho + 2p_t = \frac{2rr_0(r+r_0)}{8\pi r^5} + \frac{r_0(r^2 - 3rr_0(\omega + 1) - 2r_0^2)(\frac{r_0}{r})^{3\omega}}{8\pi r^5}.$$
 (25)

Therefore the NEC is violated for any values of ω , while the WEC is also violated since $\rho + p_r < 0$. Lastly, let us check for the Strong Energy Condition (SEC). We find for the SEC that $\rho + 2p_t \ge 0$ and $\rho + p_r + 2p_t < 0$.

The introduction of the redshift function $\Phi = r_0/r$ modifies the energy conditions significantly compared to the constant Φ case.

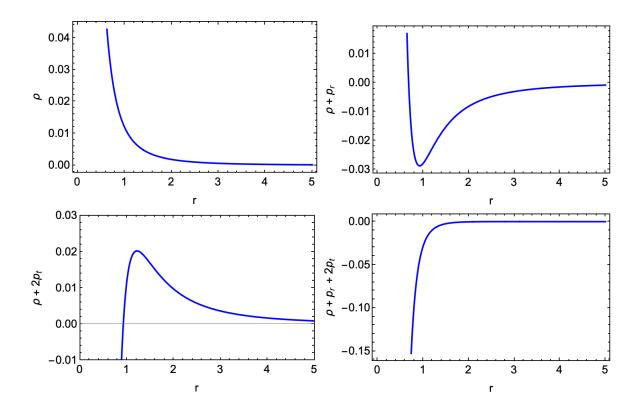


FIG. 3: The plots show the variation of the energy conditions as a function of r using $\Phi = r_0/r$: $\rho + p_r$ (upper panel) $\rho + 2p_t$ (lower panel) and $\rho + p_r + 2p_t$ (lowest panel). We use $\omega = -1/10$.

V. AMOUNT OF EXOTIC MATTER

In this section, we briefly discuss the "volume integral quantifier," which measures the amount of exotic matter needed to sustain a wormhole. This quantifier is concerned solely with the quantities ρ and P_r , and is defined by the following integral [38]

$$I_V = \oint [\rho + P_r]dV = 2 \int_{r_0}^{\infty} (\rho + P_r)dV,$$

which can be further simplified as

$$I_V = 8\pi \int_{r_0}^{\infty} (\rho + P_r) r^2 dr.$$

As previously mentioned, this volume integral provides insights into the total amount of exotic matter present in the spacetime. We will now evaluate this integral for the specific shape function b(r). To make this calculation tractable, we introduce a cutoff at some finite radius a, so the wormhole extends from r_0 to a. The integral then becomes:

$$I_V = 8\pi \int_{r_0}^a (\rho + P_r) r^2 dr.$$

For the specific case where $\Phi = const.$, the wormhole can be sustained by arbitrarily small quantities of exotic matter. Evaluating the integral gives

$$I_V = r_0(\omega + 1) \left(1 - \left(\frac{r_0}{a} \right)^{3\omega} \right),$$

indicating that for small values of a, the quantity of exotic matter diminishes, suggesting that the wormhole can persist with minimal exotic matter. This is an appealing feature from a physical standpoint because it suggests that Kiselev-inspired wormholes may not need large quantities of exotic matter to be stable. In this case, the shape function takes a relatively simple form, and the matter content satisfies the necessary conditions for maintaining the wormhole throat without requiring extreme deviations from normal matter properties. Moreover, for the second case where $\Phi = r_0/r$, evaluating the integral gives

$$I_{V} = \frac{1}{3}r_{0}\left(\left(-\frac{6r_{0}}{3a\omega + a} + \frac{1}{\omega} + 3\right)\left(\frac{r_{0}}{a}\right)^{3\omega} + 6\log\left(\frac{r_{0}}{a}\right) - \frac{1}{\omega} + \frac{6}{3\omega + 1} - 3\right),$$

suggesting that exotic matter is more concentrated around the wormhole throat when $\Phi = r_0/r$, though it can still be minimized as $a \to r$. The amount of exotic matter required in Kiselev-inspired wormholes can be compared to other traversable wormhole solutions, such as those based on the Morris-Thorne framework or phantom energy models, e.g., Refs.[38–40].

VI. WEAK GRAVITATIONAL LENSING

Gravitational lensing serves as a powerful method for exploring the spacetime geometry of wormholes by examining their gravitational influence on the trajectories of light. This technique has been utilized by many researchers to investigate various exotic wormhole configurations, as demonstrated by studies such as those cited in Refs. [21–27]. Through the analysis of gravitational lensing effects, we have gained valuable insights into the characteristics and behavior of these exotic wormholes, providing information on their stability, geometry, and implications within the framework of general relativity. Moreover, if gravitational lensing observations reveal unusual mass distributions or light bending patterns that cannot be accounted for by conventional matter, this could suggest the existence of exotic matter potentially linked to wormholes.

The Gauss-Bonnet theorem provides a geometric way to determine the weak gravitational lensing or deflection angle by integrating the Gaussian curvature over a surface, typically relevant in scenarios such as black holes and wormholes. Different authors utilize this technique to calculate the deflection angle of light by various black holes and wormholes spacetime, see, e.g., [28–37]. In this section, we closely follow the works done by Refs.[18]. We write the metric for a wormhole in spherically symmetric spacetime as follows:

$$ds^{2} = -A(r) dt^{2} + \frac{dr^{2}}{B(r)} + r^{2} d\Omega^{2},$$
(26)

where the metric functions A(r) and B(r) are defined as:

$$A(r) = \exp(2\Phi), \quad B(r) = 1 - \frac{b(r)}{r},$$
 (27)

and $d\Omega^2 = d\theta^2 + \sin^2\theta \, d\phi^2$. In the equatorial plane $(\theta = \pi/2)$, the optical metric is derived by setting $ds^2 = 0$:

$$dt^{2} = \frac{dr^{2}}{A(r)B(r)} + \frac{r^{2}d\phi^{2}}{A(r)}.$$
 (28)

The non-zero Christoffel symbols read [19, 20]

$$\Gamma_{00}^{0} = -\frac{B'(r)}{2B(r)} - \frac{A'(r)}{2A(r)},\tag{29}$$

$$\Gamma_{01}^1 = \frac{1}{r} - \frac{A'(r)}{2A(r)},\tag{30}$$

$$\Gamma_{11}^{0} = -rB(r) + \frac{r^{2}A'(r)B(r)}{2A(r)},$$
(31)

where A'(r) and B'(r) are the derivatives with respect to r. The Ricci scalar R for the optical metric is

$$R = -\frac{A(r)B'(r)}{r} + \frac{A'(r)B'(r)}{2} + \frac{A'(r)B(r)}{r} + A''(r)B(r) - \frac{(A'(r))^2B(r)}{2A(r)}.$$
 (32)

The Gaussian curvature K is related to the Ricci scalar by

$$K = \frac{R}{2}. (33)$$

The deflection angle of light is calculated using the Gauss-Bonnet theorem (GBT) [18]

$$\alpha = -\int_0^{\pi} \int_{u/\sin\phi}^{\infty} K\sqrt{\det(g)} \, dr \, d\phi, \tag{34}$$

where the term det(g) accounts for the area element of the optical metric, ensuring that the integral correctly captures the curvature-induced bending of light.

A. Model $\Phi = const.$

In this case, we consider Eq.(27) and Eq.(32) and compture R to yield

$$R = -\frac{(3\omega + 1)r_0}{r^3} \left(\frac{r_0}{r}\right)^{3\omega}.$$
 (35)

Then, the Gaussian curvature R reads

$$K = \frac{R}{2} \approx -\frac{(3\omega + 1)r_0}{2r^3} \left(\frac{r_0}{r}\right)^{3\omega} . \tag{36}$$

Approximating this expression in leading order, the deflection angle reads

$$\alpha \approx \frac{r_0 \pi^{3\omega + 2} \left(\frac{r_0}{u}\right)^{3\omega}}{4(6\omega + 4)(6u\omega + u)} \left(r_0 \pi^{3\omega} (3\omega + 2) \left(\frac{r_0}{u}\right)^{3\omega} + 24\omega + 4\right). \tag{37}$$

The deflection angle α strongly depends on the value of ω , which governs the exotic fluid distribution displayed in Fig.(4). For negative values of ω , the deflection angle grows more slowly with the impact parameter u, indicating weaker lensing effects. Positive values of ω lead to stronger lensing since the term $(r_0/u)^{3\omega}$ grows more slowly with distance, maintaining significant curvature effects even far from the throat. This behavior makes the wormhole resemble traditional gravitational lenses like black holes. A larger throat radius r_0 increases the deflection angle, meaning that wormholes with wider throats exert a stronger gravitational influence on passing light rays. As the impact parameter u increases, the deflection angle decreases. This behavior is consistent with standard lensing, where objects further from the source experience less bending of light. For wormholes with smaller throat radii, the lensing effect becomes more localized near the throat.

B. Model
$$\Phi = r_0/r$$

In the second case, we consider Eq. (27) and Eq. (32) and compute R to yield

$$R = \frac{r_0 e^{\frac{2r_0}{r}} (r + r_0)}{r^5} \left(2r - \left(\frac{r_0}{r}\right)^{3\omega} (3r\omega + r + 2r_0) \right). \tag{38}$$

Then, the Gaussian curvature R reads

$$K = \frac{r_0 e^{\frac{2r_0}{r}} (r + r_0)}{2r^5} \left(2r - \left(\frac{r_0}{r}\right)^{3\omega} (3r\omega + r + 2r_0) \right). \tag{39}$$

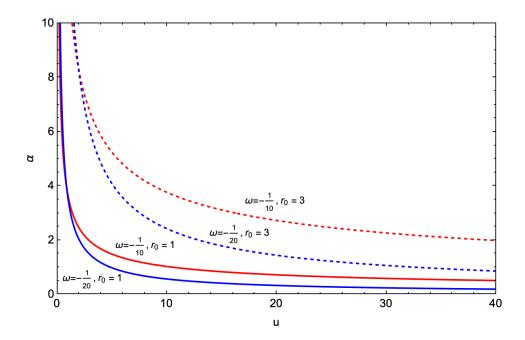


FIG. 4: The plots show the deflection angle against the impact parameter u using Eq.(37). The solid-red curve corresponds to $\omega = -1/10$, while the solid-blue curve corresponds to $\omega = -1/20$ and $r_0 = 1$. The dashed-red curve corresponds to $\omega = -1/10$, while the dashed-blue curve corresponds to $\omega = -1/20$ and $r_0 = 3$.

Approximating this expression in leading order, the deflection angle reads

$$\alpha \approx -\frac{\pi^2 r_0}{24u^4} \left(-4u^2(\pi r_0 + 3u) + \frac{4u\pi^{3\omega} \left(\frac{r_0}{u}\right)^{3\omega} \left(\pi^2 r_0^2(3\omega + 2) + \pi r_0 u(3\omega + 2)(3\omega + 4) + 3u^2(\omega + 1)(3\omega + 4)\right)}{(\omega + 1)(3\omega + 2)(3\omega + 4)} + \frac{r_0\pi^{6\omega + 1} \left(\frac{r_0}{u}\right)^{6\omega} \left(6\pi^2 r_0^2(2\omega + 1) + 3\pi r_0 u(\omega + 1)(6\omega + 5) + u^2(3\omega + 2)(6\omega + 5)\right)}{(2\omega + 1)(3\omega + 2)(6\omega + 5)} \right) (40)$$

The deflection angle includes terms of the form $(r_0/u)^{3\omega}$ and $(r_0/u)^{6\omega}$, reflecting the multilayered dependence on the ratio between the throat radius r_0 and the impact parameter uillustrated in Fig.(5). For small impact parameters (light passing close to the throat), the higher-order terms dominate, resulting in larger deflection angles. This indicates that the wormhole's gravitational lensing effect is most prominent near its core. For larger values of u, these terms decay rapidly, reducing the deflection, which aligns with standard gravitational lensing behavior. When $\omega < 0$, the higher-order terms decay more slowly, causing the wormhole to exert its influence over a wider range of impact parameters. This leads to a

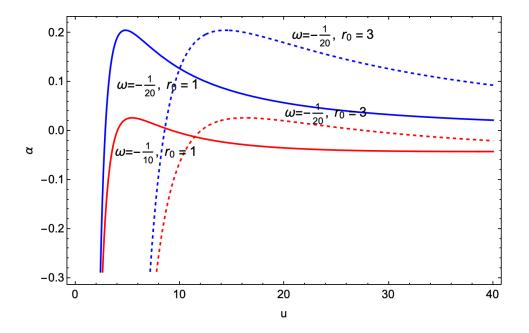


FIG. 5: The plots show the deflection angle against the impact parameter u using Eq.(40). The solid-red curve corresponds to $\omega = -1/10$, while the solid-blue curve corresponds to $\omega = -1/20$ and $r_0 = 1$. The dashed-red curve corresponds to $\omega = -1/10$, while the dashed-blue curve corresponds to $\omega = -1/20$ and $r_0 = 3$.

broader lensing effect, which could be detectable at large distances.

VII. CONCLUSION

In conclusion, this study of Kiselev-inspired wormholes has demonstrated that exotic matter distributions can support traversable wormhole geometries. By extending the Kiselev framework, originally developed for black hole solutions, to wormholes, we have shown that only specific anisotropic fluids satisfy the energy conditions necessary to maintain a traversable structure. Our analysis, which examined two distinct redshift functions—constant and inversely dependent on the radial coordinate—revealed that fluids with equation of state parameters between -1/3 and 0 are ideal candidates for sustaining wormholes without extreme violations of energy conditions, thus making them promising models in the context of traversable wormholes.

Furthermore, we explored the effects of weak gravitational lensing in these wormhole configurations, showing that gravitational lensing varies based on the choice of redshift function

and fluid parameters. The shadows and photon spheres for both static and rotating Kiselev wormholes are worth investigating, see Refs.[41, 42], providing a pathway for potential observational confirmation of Kiselev-inspired wormholes. Our work also evaluated the amount of exotic matter required to sustain these wormholes using the volume integral quantifier. The results suggest that in certain cases, particularly when the redshift function is constant, the amount of exotic matter can be minimized. This result is advantageous compared to other wormhole models, which often require large and potentially unrealistic quantities of exotic matter.

For future research, several exciting directions can be pursued. One potential avenue is the study of time-dependent wormhole solutions within the Kiselev framework, which could provide insights into the stability and dynamics of such structures in evolving cosmological settings. Additionally, embedding these wormholes in more complex environments, such as those influenced by scalar or electromagnetic fields, may yield more realistic models, making the theoretical predictions more applicable to observations. Investigating the coupling between Kiselev-inspired wormholes and other modified gravity theories could also enrich the current understanding of the interplay between exotic matter and spacetime geometry.

Acknowledgments

This work is financially supported by Thailand NSRF via PMU-B under grant number PCB37G6600138.

^[1] L. Flamm, "Beitrage zur Einsteinschen Gravitationstheorie," Phys. Z. 17 (1916) 448

^[2] A. Einstein and N. Rosen, Phys. Rev. 48 (1935), 73-77

^[3] M. S. Morris and K. S. Thorne, Am. J. Phys. **56**, 395 (1988).

^[4] M. S. Morris, K. S. Thorne and U. Yurtsever, Phys. Rev. Lett. **61** (1988), 1446-1449

^[5] M. Visser, Lorentzian Wormholes: From Einstein to Hawking (American Institute of Physics, New York), 1995.

^[6] K. Jusufi, P. Channuie and M. Jamil, Eur. Phys. J. C 80 (2020) no.2, 127

^[7] D. Samart, T. Tangphati and P. Channuie, Nucl. Phys. B 980 (2022), 115848

^[8] R.Garattini, Eur. Phys. J. C **79** (2019) 11, 951; arXiv: 1907.03623 [gr-qc].

- [9] R. Garattini, Eur. Phys. J. C 80 (2020) no.12, 1172.
- [10] R. Garattini, Eur. Phys. J. C **81** (2021) no.9, 824.
- [11] R. Garattini, Eur. Phys. J. C 83 (2023) no.5, 369.
- [12] A. C. L. Santos, C. R. Muniz and L. T. Oliveira, EPL 135 (2021) no.1, 19002.
- [13] Z. Hassan, S. Ghosh, P. K. Sahoo and K. Bamba, Eur. Phys. J. C 82 (2022) no.12, 1116.
- [14] O. Sokoliuk, A. Baransky and P. K. Sahoo, Nucl. Phys. B 980 (2022), 115845.
- [15] P. H. F. Oliveira, G. Alencar, I. C. Jardim and R. R. Landim, Mod. Phys. Lett. A 37 (2022) no.15, 2250090.
- [16] V. V. Kiselev, Class. Quant. Grav. 20, 1187-1198 (2003)
- [17] M. Visser, Class. Quant. Grav. 37, no.4, 045001 (2020)
- [18] G. W. Gibbons and M. C. Werner, Class. Quant. Grav. 25, 235009 (2008)
- [19] Y. Kumaran and A. Övgün, Gauss-Bonnet theorem," Turk. J. Phys. 45, no.5, 247-267 (2021)
- [20] W. Javed, A. Hamza and A. Övgün, Mod. Phys. Lett. A 35, no.39, 2050322 (2020)
- [21] K. Jusufi and A. Övgün, Phys. Rev. D 97, no.2, 024042 (2018).
- [22] A. Övgün, İ. Sakallı and J. Saavedra, JCAP 10, 041 (2018).
- [23] A. Övgün, Phys. Rev. D **98**, no.4, 044033 (2018).
- [24] K. K. Nandi, Y. Z. Zhang and A. V. Zakharov, Phys. Rev. D 74, 024020 (2006)
- [25] A. Övgün, K. Jusufi and İ. Sakallı, Phys. Rev. D 99, no.2, 024042 (2019)
- [26] F. Abe, Astrophys. J. **725**, 787-793 (2010)
- [27] P. K. F. Kuhfittig, Eur. Phys. J. C 74, no.99, 2818 (2014)
- [28] G. W. Gibbons and C. M. Warnick, Phys. Rev. D 79, 064031 (2009)
- [29] G. W. Gibbons, C. A. R. Herdeiro, C. M. Warnick and M. C. Werner, Phys. Rev. D 79, 044022 (2009)
- [30] G. W. Gibbons and M. Vyska, Class. Quant. Grav. 29, 065016 (2012)
- [31] C. Bloomer, [arXiv:1111.4998 [math-ph]].
- [32] M. C. Werner, Gen. Rel. Grav. 44, 3047-3057 (2012)
- [33] G. W. Gibbons, Class. Quant. Grav. 33, no.2, 025004 (2016)
- [34] A. Ishihara, Y. Suzuki, T. Ono, T. Kitamura and H. Asada, Phys. Rev. D 94, no.8, 084015 (2016)
- [35] P. Das, R. Sk and S. Ghosh, Eur. Phys. J. C 77, no.11, 735 (2017)
- [36] I. Sakalli and A. Ovgun, EPL 118, no.6, 60006 (2017)

- [37] K. Jusufi, M. C. Werner, A. Banerjee and A. Övgün, Phys. Rev. D 95, no.10, 104012 (2017)
- [38] M. Visser, S. Kar and N. Dadhich, Phys. Rev. Lett. 90, 201102 (2003)
- [39] S. Kar, N. Dadhich and M. Visser, Pramana 63, 859-864 (2004)
- [40] F. S. N. Lobo, Phys. Rev. D **71**, 084011 (2005)
- [41] T. Tangphati, P. Channuie, K. Bamba and D. Momeni, [arXiv:2310.16916 [gr-qc]].
- [42] R. Saleem, M. I. Aslam and S. Shahid, Eur. Phys. J. C 84, no.5, 480 (2024)