Unsupervised Video Highlight Detection by Learning from Audio and Visual Recurrence

Zahidul Islam¹ Sujoy Paul² Mrigank Rochan¹ University of Saskatchewan ²Google Research

Abstract

With the exponential growth of video content, the need for automated video highlight detection to extract key moments or highlights from lengthy videos has become increasingly pressing. This technology has the potential to significantly enhance user experiences by allowing quick access to relevant content across diverse domains. Existing methods typically rely either on expensive manually labeled frame-level annotations, or on a large external dataset of videos for weak supervision through category information. To overcome this, we focus on unsupervised video highlight detection, eliminating the need for manual annotations. We propose an innovative unsupervised approach which capitalizes on the premise that significant moments tend to recur across multiple videos of the similar category in both audio and visual modalities. Surprisingly, audio remains underexplored, especially in unsupervised algorithms, despite its potential to detect key moments. Through a clustering technique, we identify pseudo-categories of videos and compute audio pseudo-highlight scores for each video by measuring the similarities of audio features among audio clips of all the videos within each pseudo-category. Similarly, we also compute visual pseudo-highlight scores for each video using visual features. Subsequently, we combine audio and visual pseudo-highlights to create the audio-visual pseudo ground-truth highlight of each video for training an audiovisual highlight detection network. Extensive experiments and ablation studies on three highlight detection benchmarks showcase the superior performance of our method over prior work.


1. Introduction

Video highlight detection is a critical task in the realm of video content analysis, where the aim is to automatically identify and extract the most important or engaging segments from lengthy video content [1, 2, 13, 44]. As the volume of video data on the internet continues to surge, there is a growing demand for efficient methods to navi-

gate and consume such content. With applications ranging from sports broadcasting to content creation, education, marketing, surveillance, entertainment, and beyond, video highlight detection holds significant promise. It can notably enhance user experience in sports broadcasts, aid content creators in generating engaging trailers or highlight reels, and offer substantial benefits across various domains.

Supervised approaches to video highlight detection are popular but face challenges due to the requirement of expensive manually annotated frame-level supervision [1, 12, 15, 15, 23, 34, 43, 47]. To address this issue, there is a stream of research in weakly supervised learning [3, 13, 29, 44, 46], which utilizes video-level labels such as video category as a weak supervision signal. However, these approaches typically require a large external dataset, such as web-crawled videos, for model training. In light of this, the largely unexplored development of unsupervised algorithms presents a promising avenue for addressing the need for automated highlight detection without requiring any labels. In this paper, we introduce an innovative unsupervised method for video highlight detection. Our approach leverages cues from both audio and visual components of the video to improve video highlight detection. Interestingly, audio cues are often overlooked, but they can be highly informative for highlight detection. To the best of our knowledge, our work represents the first attempt to exploit both audio and visual components in unsupervised learning for video highlight detection without requiring any large external dataset. Videos with similar content or actions, tend to exhibit recurrence of key moments in both the audio and visual modalities. By recurrence, we mean the repetition of specific patterns or features in multiple videos of similar categories. These may manifest as audio cues, like the repeated occurrence of specific sounds or phrases, or as visual cues, such as the reappearance of particular objects or scenes. For example, in cooking videos, close-up shots of food depicting certain actions appear frequently, such as chopping vegetables, stirring ingredients, or the sizzling sound of food being cooked. These recurring visual and audio elements can serve as strong indicators of important moments in the video. Similarly, in sports videos, the cheering of the crowd





(b)

Figure 1. a) *Visual Recurrence:* Highlight of *skating* videos mostly consist of jump tricks, which appear frequently in multiple videos (first and second rows). Similarly, in *cooking* videos, close-up shots of food depicting various actions, such as chopping and pan-frying, are commonly appearing highlight moments (third and fourth rows). b) *Audio Recurrence:* In *gymnastics* videos, loud cheers and claps are recurring audio cues, which occur when the spectators react to interesting and highlight-worthy moves such as flips or cartwheels. Note that the highlight clips marked in green are also the annotated ground-truth highlights of the example videos in the benchmark datasets.

or the excitement in the commentator's voice may recur as audio cues, while the slow-motion replay of a goal or a player's celebration may recur as visual cues, both signaling key moments for highlight. We also visualize these observations through some examples in Figure 1. Hence, we combine the strengths of both auditory and visual cues to detect highlights through their inherent recurrence.

We devise an unsupervised algorithm to identify these recurrences and obtain a supervisory signal in the form of audio-visual pseudo-highlight to train a highlight detection network. In practice, to circumvent the need for any manual annotation, we first use a clustering technique to identify pseudo-categories of videos in the dataset. Then, we segment a video into clips and compare each clip with all the clips across videos of the same pseudo-category using their audio and visual features to obtain audio pseudo-highlight scores and visual pseudo-highlight scores, respectively. We aggregate these audio and visual pseudo-highlight scores to obtain the audio-visual pseudo-highlight scores for the clips in the video and select top-scored clips to compile the audio-visual pseudo-highlight of the video which we use to train our audio-visual highlight detection network. This network, partly inspired by [1], comprises unimodal and bimodal attention mechanisms. The unimodal attention mechanism captures relationships between the video clips based on the features of the same modality, whereas the bimodal attention mechanism focuses on the interrelationship between the two modalities. Our network is trained end-to-end using the audio-visual pseudo highlight. At test time, we concatenate the top-scoring clips of an input video to generate its highlight. The proposed method not only outperforms state-of-the-art unsupervised methods but also

demonstrates comparable or superior performance to stateof-the-art weakly supervised methods.

In summary, our unsupervised video highlight detection method, which integrates audio and visual cues based on the recurrence of patterns or features, offers a novel approach for highlight detection. By capitalizing on recurring features in audio and visual modalities, we generate audiovisual pseudo-highlights for training the detection network, replacing costly manual annotations. Our highlight detection model surpasses prior work and strong baselines on three standard benchmark datasets. It also contributes to the growing demand for automated and efficient methods for video highlight detection. Additionally, it paves the way for future research in unsupervised learning using audio and visual modalities for complex video understanding tasks.

2. Related Work

Video Highlight Detection: Most of the existing approaches for highlight detection rely on manually annotated frame-level supervision [1,12,15,23,34,43,47]. However, these annotations are laborious and expensive to obtain. To address this limitation, some works focus on using only video-level tags or category information as weak supervision [3,13,29,44–46]. Several works adopt ranking frameworks. For example, LM [44] exploits video duration and ranks clips from shorter videos higher, whereas, MN [13] ranks clips belonging to a given category higher than those from other categories. Ye *et al.* [46] leverages temporal reasoning and encodes cross-modal relationships using an efficient audio-visual tensor fusion mechanism. However, these methods require training on large-scale external data. There is a recent unsupervised method based on contrastive

learning [2] which does not utilize any external data. However, they do not exploit audio cues for unsupervised learning. Some recent works explore supervised query-based highlight detection, where the goal is to extract highlight relevant to a given textual query [21, 23, 27]. In contrast, we focus on unsupervised audio-visual highlight detection which does not rely on any text input.

Video Summarization: When summarizing videos, the aim is to generate a coherent and concise synopsis of the video, whereas video highlight detection aims to extract significant moments. Earlier works on video summarization utilize unsupervised heuristics such as representativeness and diversity of the selected clips [16, 17, 20, 24, 30, 39, 40, 51]. Some methods use only weak video-level supervision [3, 29, 32, 35], while others employ supervised learning [9–11, 36, 48–50]. Recent works focus on capturing contextual dependencies using recurrent networks [49, 50] or attention layers [6, 14]. Our work is partly related to a recent study on instructional video summarization [28], which uses visual data and textual transcripts to construct pseudosummaries comprised of the most salient steps to train their model. However, they do not exploit audio modality and require category information of videos for weak supervision.

3. Our Approach

We introduce a novel unsupervised highlight detection approach that utilizes both audio and visual modalities to extract highlights from a video without requiring any manual annotations. Our highlight detection method builds upon the notion that in a group of similar category videos, audio and visual cues associated with highlight moments, such as cheering or clapping in sports videos, tend to recur or repeat across multiple videos. Broadly, our approach consists of three steps. Firstly, we group similar videos into pseudo-categories using a clustering-based algorithm. Next, we calculate an audio-visual pseudo-highlight score for each clip of a video based on its recurrence in the audio and visual modalities using a similarity measure, indicating its likelihood of being a highlight. Finally, we select the clips with high scores to generate the audio-visual pseudo-highlight for each video and use it as ground-truth to train our audio-visual highlight detection network. Figure 2 shows an overview of our framework.

Let's say we have a set of M unlabeled videos $\{V_j\}_{j=1}^M$. We split each video V_j into clips with an equal number of frames, resulting in n clips. From each clip c_i (where i=1,2,...n), we extract its corresponding visual features $v_i \in \mathbb{R}^{d_v}$ using a pre-trained visual feature extractor and audio features $a_i \in \mathbb{R}^{d_a}$ using a pre-trained audio feature extractor. Each video V_j can then be represented using its corresponding set of visual features, $\{v_i\}_{i=1}^n$, and audio features, $\{a_i\}_{i=1}^n$. The aim of our highlight detection method

is to predict a set of highlight scores $\{h_i\}_{i=1}^n$, where h_i indicates the highlight score of each clip c_i in video V_j .

In the following, we discuss the three broad steps mentioned above in details.

3.1. Generating Pseudo-Categories

In this step, we aim to assign the unlabeled videos to multiple groups. We refer to these groups as pseudo-categories. We adopt a clustering-based approach to find the pseudocategory of each video. From each video V_i in the training set of a dataset, we calculate the mean of its clip-level visual features $\{v_i\}_{i=1}^n$ as $\bar{v} = \frac{1}{n} \sum_{i=1}^n v_i$. Similarly, we calculate the mean of its clip-level audio features $\{a_i\}_{i=1}^n$ as $\bar{a} = \frac{1}{n} \sum_{i=1}^{n} a_i$. Subsequently, we concatenate \bar{v} and \bar{a} to obtain a video-level audio-visual feature representation $\bar{f} = [\bar{v}; \bar{a}]$ of the video, which we utilize for clustering. We reduce the dimensionality of \bar{f} using UMAP [26], resulting in transformed $\bar{f} \in \mathbb{R}^{10}$, which is a common preprocessing step in clustering literature [25, 37]. Following standard practice for finding an optimal number of clusters, we iteratively apply the K-means clustering algorithm using the transformed features \bar{f} of the videos for a range of values for K. For each K, we calculate a standard unsupervised clustering fitness metric, the Silhouette Coefficient (SC) [38], and choose the K with the highest SC as the optimal number of clusters. We use the cluster labels assigned by clustering with the optimal K as our pseudocategories for the videos. These pseudo-categories are generated by clustering video-level audio-visual features extracted from pre-trained classification models, potentially grouping together videos with similar semantics. Next, we utilize these pseudo-categories when generating the audiovisual pseudo-highlight for each video.

3.2. Generating Audio-Visual Pseudo-Highlight

We generate an audio-visual pseudo-highlight for each video, which we use to train our model. For each video, we first compare each of its clips with all the clips across videos of the same pseudo-category using their audio and visual features to obtain audio pseudo-highlight and visual pseudo-highlight scores, respectively, of the video. We then aggregate these scores to obtain the audio-visual pseudo-highlight scores. Finally, we select the clips with the highest audio-visual pseudo-highlight scores to generate the audio-visual pseudo-highlight of the video.

Audio Pseudo-Highlight (A-PH): Let's consider there are K videos assigned to a particular pseudo-category, and $\{a_k\}_{k=1}^S$ represents a set of audio features corresponding to all the S clips across all K videos of that pseudo-category. We assign an audio pseudo-highlight score aph_i to the i-th clip of a video based on how repetitive or similar the corresponding audio features a_i are in the videos of

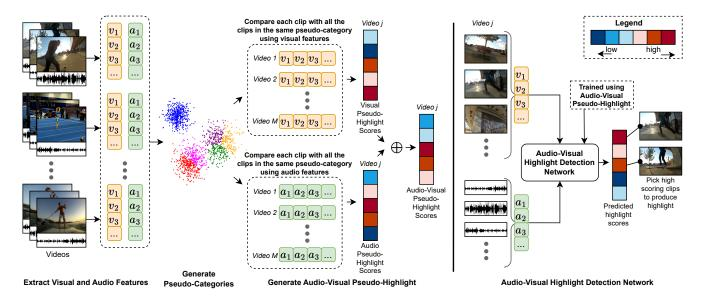


Figure 2. An overview of our unsupervised highlight detection framework. We first extract visual and audio features from each clip of a video. We then use a clustering technique to identify pseudo-categories of the videos. Next, we compare each clip of a video with all the clips across videos of the same pseudo-category using both audio and visual features to obtain audio-visual pseudo-highlight (AV-PH) of the video. Using the audio-visual pseudo-highlight as supervision, we train our audio-visual highlight detection network to assign a highlight score to each video clip. We pick the high scoring clips to obtain the highlight of the video.

that pseudo-category (referred to as audio recurrence). To achieve this, we utilize cosine similarity to compare the audio features of a clip a_i in a video with all the clips belonging to the pseudo-category. We can write aph_i computation as follows:

$$aph_i = \frac{1}{S} \sum_{k=1}^{S} \frac{a_i \cdot a_k}{\|a_i\| \|a_k\|}$$
 (1)

Visual Pseudo-Highlight (V-PH): Let's consider $\{v_k\}_{k=1}^S$ as a set of visual features of all the S clips belonging to all K videos of a pseudo-category. Similar to the process of computing audio pseudo-highlight scores, we compute a visual pseudo-highlight score vph_i for the i^{th} clip of a video based on the similarity of the corresponding visual features v_i in that pseudo-category (referred to as visual recurrence). We use cosine similarity to compare the visual features of a clip v_i of a video with all the clips belonging to the pseudo-category. We can write vph_i computation as:

$$vph_{i} = \frac{1}{S} \sum_{k=1}^{S} \frac{v_{i} \cdot v_{k}}{\|v_{i}\| \|v_{k}\|}$$
 (2)

Audio-Visual Pseudo-Highlight (AV-PH): For each clip in a video, we first compute the average of audio pseudo-highlight and visual pseudo-highlight scores. Then, we select the top t% clips based on the average scores to obtain the audio-visual pseudo-highlight (AV-PH) of the video, which we use as supervisory signal for training our network.

3.3. Audio-Visual Highlight Detection Network

We adopt the network architecture from prior work [1] for our audio-visual highlight detection network (AV), a network design that has been proven to be highly effective in supervised highlight detection. At its core, our network initially employs unimodal self-attention layers [42] to capture clip-level temporal relationships within each modality using their features. Subsequently, these self-attended visual and audio features are fed into bimodal cross-attention layers to encode cross-modal dependencies and produce bimodal attended features. Finally, the self-attended features and bimodal attended features are combined and forwarded to fully-connected layers to predict the highlight score of each clip in the video.

More concretely, given a video with n clips, our audiovisual model processes the clip-level visual features $\{v_i\}_{i=1}^n$ using a self-attention layer $\operatorname{Attn}_{v \to v}$ and the clip-level audio features $\{a_i\}_{i=1}^n$ using another self-attention layer $\operatorname{Attn}_{a \to a}$. Then, two bimodal attention layers $\operatorname{Attn}_{v \to a}$ and $\operatorname{Attn}_{a \to v}$ process the self-attended visual features $\{v_i^v\}_{i=1}^n$ and self-attended audio features $\{a_i^a\}_{i=1}^n$ to produce bimodal attended features, $\{v_i^a\}_{i=1}^n$ and $\{a_i^v\}_{i=1}^n$, respectively. Finally, a score regressor module (SR) combines self-attended and bimodal attended features using learnable weights and passes them through two fully-connected layers to predict the highlight score h_i for each clip in the video.

These operations can be expressed as follows:

$$\{a_{i}^{a}\}_{i=1}^{n} = \operatorname{Attn}_{a \to a}(\{a_{i}\}_{i=1}^{n}) \quad (4)$$

$$\{a_{i}^{v}\}_{i=1}^{n} = \operatorname{Attn}_{a \to v}(\{a_{i}^{a}\}_{i=1}^{n}, \{v_{i}^{v}\}_{i=1}^{n}) \quad (5)$$

$$\{v_{i}^{a}\}_{i=1}^{n} = \operatorname{Attn}_{v \to a}(\{v_{i}^{v}\}_{i=1}^{n}, \{a_{i}^{a}\}_{i=1}^{n}) \quad (6)$$

$$\{h_{i}\}_{i=1}^{n} = \operatorname{SR}(\{v_{i}^{v}\}_{i=1}^{n}, \{a_{i}^{a}\}_{i=1}^{n}, \{v_{i}^{a}\}_{i=1}^{n}, \{a_{i}^{v}\}_{i=1}^{n}) \quad (7)$$

 $\{v_i^v\}_{i=1}^n = \operatorname{Attn}_{v \to v}(\{v_i\}_{i=1}^n)$ (3)

We optimize our network by minimizing the binary crossentropy loss between the predicted highlight scores and the audio-visual pseudo-highlight (AV-PH).

4. Experiments

4.1. Datasets and Settings

We evaluate our proposed method using three benchmark highlight detection datasets: YouTube Highlights [41], TV-Sum [40], and QVHighlights [21]. YouTube Highlights is constructed by mining YouTube videos related to six specific categories - dog, parkour, gymnastics, skiing, skating, and surfing with about 100 videos in each category. We utilize the train and test splits provided in this dataset. TVSum has 50 videos across 10 diverse categories such as changing vehicle tire, making sandwich, and so on. Following prior works [1, 2, 35], we randomly split this dataset with 80\% of the videos for training and 20\% for testing, and we run our experiments on this dataset five times and report the average performance. QVHighlights is much larger than the other two datasets, with over 10,000 videos. It is primarily designed for query-focused video highlight detection and moment retrieval. Each video is associated with a textual query and corresponding saliency/highlight scores. The dataset comes with standard train, validation, and test splits with a ratio of 70:15:15. Since our method only requires videos, we ignore the user query annotations. For a fair comparison, on QVHighlights, we evaluate our method against prior non-query-based methods.

Features: For YouTube and TVSum, we follow prior work [1,2] and use a 3D-CNN comprised of a ResNet-34 backbone to extract visual features from each clip. For QVHighlights dataset, following [21,23], we extract visual features using SlowFast [7] and video encoder of CLIP (ViT-B/32) [33]. For all datasets, we employ PANN [19] audio network pre-trained on AudioSet [8] to extract audio features.

Evaluation Metrics: Following prior works on QVHighlights [21,23], we report our performance using Mean Average Precision (mAP), which considers the highlight scores for all the clips, and HIT@1, which considers the hit ratio of the clip with the highest score for each video. We consider only the clips rated as *Very Good* by users for evaluation. On YouTube, we evaluate using mAP, and on TVSum, we report the mean average precision on the top five predicted

clips (top-5 mAP) as in prior works [1, 2]. All metrics are reported as percentages.

Implementation Details: We implement our models using PyTorch [31]. For YouTube and TVSum, we utilize one self-attention and one bi-modal attention module in our audio-visual highlight detector network, as in the previous method [1]. However, since QVHighlights is a much larger dataset, following previous studies [23], we introduce an additional self-attention module and fully connected layer in the score regressor to handle the increased complexity and scale of the data. We use Adam to optimize [18] our models. We train our models for 20 epochs with a learning rate of 2.5×10^{-3} on TVSum and for 100 epochs with a learning rate of 5×10^{-3} on YouTube. For QVHighlights, we train our models with a learning rate of 5×10^{-4} for 10 epochs. Following prior works [2, 13], we select the top t = 50% clips based on the audio-visual pseudo-highlight scores (AV-PH) to create pseudo-highlights for training.

Comparison Methods: We compare the performance of our approach on the three datasets with state-of-the-art weakly supervised methods which require category or topic information, including TC [46], MN [13], LM-A [44], LM-S [44], RRAE [45], MBF [4], CVS [30], DSN [29], and VESD [3]. We also compare with prior unsupervised approaches, including SG [24], BT [39], CHD [2], and MT [22]. Among the compared methods, MN, TC, and MT utilize both visual and audio modalities. On QVHighlights, we compare with prior unsupervised approaches that do not utilize textual queries: BT [39] and CHD [2].

4.2. Highlight Detection Results

YouTube: In Table 1, we compare the performance of our approach on YouTube. Among the compared methods, CHD is the only method that is fully unsupervised and does not require a large external dataset. RRAE, LM-A, LM-S, MN, and TC are weakly supervised, utilizing video-level annotations and training on large external webcrawled video datasets. MT is unsupervised but uses a large external dataset for pretraining. In comparison, without any weak supervision or external dataset, our approach not only outperforms the prior methods but also improves the state-of-the-art by almost 3%. This indicates the superiority of our unsupervised highlight detection model trained using pseudo-highlights based on audio and visual recurrence.

Method	RRAE	LM-A	LM-S	MN	TC	MT	CHD	Ours
Ext. data	✓	✓	/	1	1	1	X	Х
mAP	38.30	50.50	56.40	61.38	62.97	65.10	65.39	68.30

Table 1. Highlight detection results on YouTube Highlights. Our approach outperforms all prior unsupervised and weakly supervised methods, including those that rely on external data.

TVSum: In Table 2, we compare the performance of our approach on TVSum with prior unsupervised and weakly supervised methods that do not rely on an external dataset for training. Once again, we achieve state-of-the-art performance on this dataset, outperforming the best prior method CHD by a large margin of about 8%. Moreover, in Table 3, we compare our method with prior weakly supervised methods that rely on a large external dataset of web-crawled videos for training. Even without the advantage of using additional external data, our method outperforms three of these methods. Notably, we outperform LM-A and LM-S which are trained with 10 million Instagram videos.

Method	MBF	CVS	SG	DSN	CHD	Ours
Ext. data	Х	Х	Х	Х	Х	×
top-5 mAP	34.50	37.20	46.20	42.40	52.76	60.34

Table 2. Highlight detection results on TVSum. We compare with existing unsupervised and weakly supervised methods that do not rely on external data. Our method surpasses the prior state-of-theart method by a large margin of about 8%.

Method	VESD	LM-A	LM-S	MN	TC	MT	Ours
Ext. data	1	✓	✓	/	/	1	X
top-5 mAP	42.30	52.40	56.30	73.24	76.82	78.30	60.34

Table 3. We compare with prior methods that utilize external data. Even without the advantage of external data, our method outperforms three of these methods.

QVHighlights: In Table 4, we evaluate our method on the QVHighlights dataset. Note that these results are on its *test* split, which requires submission of predictions on their evaluation server. Our approach significantly outperforms both of the prior unsupervised methods BT and CHD which, similar to our work, do not utilize query information by a significant margin. BT selects key frames based on their aesthetic quality and relevance to the content of the video, while CHD is a recent unsupervised method that utilizes a contrastive objective to train its model. CHD does not evaluate on QVHighlights, so we implement and evaluate their method on this dataset to compare with our approach.

Method	ВТ	CHD	Ours
mAP	14.36	15.82	18.38
HIT@1	20.88	17.10	24.71

Table 4. Highlight detection results on the QVHighlights *test* split from the evaluation server. We compare with unsupervised methods that do not consider user query annotations for the videos. Our method achieves state-of-the-art performance on both metrics.

Qualitative Results: We present some qualitative results of our method in Figure 3. The video on the top row from the YouTube dataset depicts a *dog show* and the highlight mostly consists of acrobatics such as jumping over obstacles. The bottom one from TVSum depicts *making sandwich*, with mostly close-up shots of food indicated as highlights. In both, our model correctly identifies the highlights.

4.3. Ablation Studies

We conduct extensive ablation studies to analyze the relative impact and contribution of each component of our approach. For QVHighlights, we adhere to prior work [21,23] and utilize its *val* split due to restrictions on the number of submissions to the evaluation server. For TVSum and YouTube, we use the *test* split. The following baselines are defined for our ablation experiments.

- A, V, and AV: A and V denote unimodal models with a single self-attention layer that is trained on only audio and visual features, respectively. AV denotes the audio-visual highlight detection model in our proposed method.
- A-PH, V-PH, and AV-PH: A-PH refers to audio-visual highlight detection model that is trained using only audio pseudo-highlights. V-PH indicates the model trained using only visual pseudo-highlights. Finally, AV-PH, trained using audio-visual pseudo-highlights, is the proposed model.

Pseudo-highlight Variations: We examine the relative impact of each modality and their combination for pseudo-highlight generation in Table 5. On all three datasets, the audio-visual highlight detection model trained using audio pseudo-highlights (A-PH) alone performs better than visual pseudo-highlights (V-PH). This indicates that recurring moments in the audio can provide strong cues for detecting highlights, emphasizing the significance of audio modality. The results also show combined audio-visual pseudo-highlights (AV-PH) are more effective than using either modality alone, as these two modalities can contain complementary information about potential highlight moments.

Method	TVSum	YouTube	QVHig	hlights val
111011100	top-5 mAP	mAP	mAP	HIT@1
AV(V-PH)	53.35	62.76	17.58	20.19
AV(A-PH)	58.34	66.36	17.81	23.10
AV(AV-PH) (Ours)	60.34	68.30	18.41	26.26

Table 5. Ablation study for investigating the relative impact of generating pseudo-highlights from audio and visual modality.

Unimodal vs. Bimodal Setting: Next, we analyze the effectiveness of our approach in unimodal settings, where only one modality is available during both pseudo-highlight generation and model training. We train the visual unimodal model (V) using visual pseudo-highlights and the au-

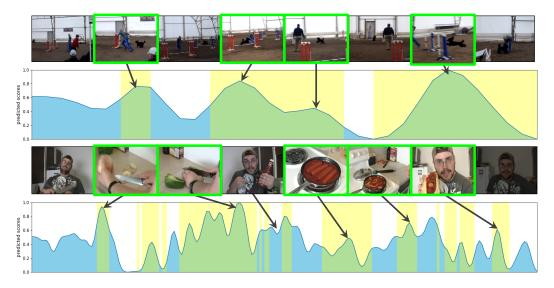


Figure 3. Qualitative results. We show the highlight clips (in green) along with the predicted scores of our method (in blue), with the ground truth highlights regions (indicated in yellow). For the *dog show* video from the YouTube dataset (top), our method correctly picks clips with interesting acrobatic movements such as jumping over obstacles. For the video depicting *making sandwich* from TVSum (bottom), our method accurately detects the highlight moments, which mostly consist of close-up shots of food and important stages of cooking.

dio unimodal model (A) using audio pseudo-highlights. We compare their performance with our approach in Table 6. While both unimodal settings perform competitively with prior methods, learning from both visual and audio features (i.e., our method) together significantly boosts performance.

Method	TVSum	YouTube	QVHig	hlights val
	top-5 mAP	mAP	mAP	HIT@1
V(V-PH)	55.02	59.98	16.38	21.35
A(A-PH)	55.45	62.07	17.37	22.06
AV(AV-PH) (Ours)	60.34	68.30	18.41	26.26

Table 6. Ablation on unimodal vs. bimodal setting. We analyze the relative contribution of each modality by using only one modality during both pseudo-highlight generation and model training.

Similarity Metrics: To analyze the effectiveness of cosine similarity in our audio and visual pseudo-highlight generation method, we replace it with another popular similarity measure, Pearson's Correlation Coefficient (PCC) [5]. While cosine similarity only considers the similarity of orientation of two feature vectors, PCC considers the linear relationship between features, incorporating both orientation and magnitude. Table 7 indicates that cosine similarity is more effective in capturing the similarity between audio or visual features for pseudo-highlight generation.

Audio-Visual Fusion Techniques: In Table 8, we explore various methods of combining audio and visual features during training, as done in previous work [1]. We compare our method with SA^{early} and SA^{late}. In SA^{early}, both

Method	TVSum YouTube		QVHighlights val		
	top-5 mAP	mAP	mAP	HIT@1	
PCC	52.59	58.71	17.60	23.61	
Cosine (Ours)	60.34	68.30	18.41	26.26	

Table 7. Ablation on similarity metrics in pseudo-highlight generation. We replace the cosine similarity in our method with Pearson's correlation coefficient (PCC).

audio and visual features are first concatenated and then fed into a single self-attention layer. However, in SA^{late}, each modality is initially processed using separate self-attention layers in a two-stream fashion, and the output features are concatenated for highlight detection. Our fusion scheme, consisting of a bimodal attention module, significantly outperforms these alternative fusion schemes due to its ability to better capture complex cross-modal interactions.

Method	TVSum	YouTube	QVHig	hlights val
11201100	top-5 mAP	mAP	mAP	HIT@1
SAearly	56.68	61.23	16.25	17.87
SA ^{late}	53.74	65.61	17.78	23.87
AV(AV-PH) (Ours)	60.34	68.30	18.41	26.26

Table 8. Effect of different audio-visual fusion strategies for combining audio and visual features during training.

Comparison with Supervised Setting: In Table 9, we compute the highlight detection performance when real

ground-truths are used for training our model instead of the audio-visual pseudo-highlights. This denotes the fully supervised version of our model. Interestingly, our unsupervised method demonstrates strong performance compared to its supervised counterpart. Specifically, on YouTube, our method underperforms by only 2% compared to the supervised model. This showcases the effectiveness of the proposed pseudo-highlight mechanism as an alternative supervisory signal for training a highlight detection model if manual annotations are not available.

Method	TVSum	YouTube	QVHighlights val	
	top-5 mAP	mAP	mAP	HIT@1
AV(Supervised) AV(AV-PH) (Ours)	68.41 60.34	70.18 68.30	23.99 18.41	32.32 26.26

Table 9. Comparison with the supervised version of our model.

Real Categories vs. Pseudo-categories: To analyze the quality of our generated pseudo-categories for audio-visual pseudo-highlight generation, we replace them with real category information in the datasets. Note that the QVHighlights dataset does not have category information, so we limit our comparison and analysis to the YouTube and TV-Sum datasets. Table 10 shows that we obtain better performance using our generated pseudo-categories in comparison to the real categories. We argue that manually annotated category labels can contain ambiguities. Through our clustering-based pseudo-categories, we are able to group semantically related videos that may have been manually labeled as different categories. As a result, our clustering-based pseudo-categories enable us to generate better audiovisual pseudo-highlights compared to using real categories.

Method	TVSum	YouTube
Real categories	56.37	64.28
Pseudo-categories (Ours)	60.34	68.30

Table 10. Comparison of using pseudo-categories and real categories in our method. Generating audio-visual pseudo-highlights using our clustering-based pseudo-categories performs better.

How does the amount of pseudo-highlights impact the performance? We reduce the amount of training data in each dataset to 25%, 50%, and 75%, yielding different amounts of audio-visual pseudo-highlights. Table 11 shows that training with more pseudo-highlights improves performance. This suggests that using more pseudo-highlights for supervision is beneficial for video highlight detection.

How good are audio-visual pseudo-highlight as supervision? We conduct an experiment where we directly use the audio-visual pseudo-highlight scores of each video as

	TVSum	YouTube	QVHig	QVHighlights val		
	top-5 mAP	mAP	mAP	HIT@1		
25%	47.31	60.55	17.63	23.23		
50%	55.37	62.16	18.13	23.68		
75%	54.64	64.25	18.16	24.26		
100% (Ours)	60.34	68.30	18.41	26.26		

Table 11. Impact of the amount of pseudo-highlights on the performance of our model. More pseudo-highlights yield better results.

predictions and compare them with predictions of our highlight detection model trained using audio-visual pseudohighlights. Concretely, we first assign each test video to its corresponding pseudo-category by finding the nearest cluster centroid in the clustering model learned on train data in Sec. 3.1. Then, we obtain the audio-visual pseudo-highlight scores of each test video by comparing them with all training videos of the same pseudo-category. We directly use audio-visual pseudo-highlight scores of a test video as its highlight predictions. In Table 12, we compare these highlight predictions with highlights predicted by our trained model. Despite potential noise in audio-visual pseudohighlight supervision, the highlight detection model is able to learn from it during training, indicating its worth and benefits, and achieves superior performance compared to using audio-visual pseudo-highlight directly as predictions.

Method	TVSum	YouTube QVHighlights		
	top-5 mAP	mAP	mAP	HIT@1
pseudo-highlights AV(AV-PH) (Ours)	52.59 60.34	58.71 68.30	17.60 18.41	23.61 26.26

Table 12. Evaluating the quality of audio-visual pseudo-highlights as supervision for highlight detection. We compare the predictions of our model trained using pseudo-highlights (second row) with the pseudo-highlight scores used directly as predictions (first row).

5. Conclusion

We introduce a novel unsupervised audio-visual highlight detection framework. Specifically, our core idea is based on the premise that videos of similar categories tend to contain key moments that are repetitive in both audio and visual modalities across multiple videos. Leveraging this observation, we construct audio-visual pseudo-highlights to train our model. Extensive experiments and ablation studies showcase the effectiveness of our framework. Moreover, experiments also reveal that cues from the often overlooked yet informative audio modality, when coupled with the visual modality, lead to a significant improvement in unsupervised learning of video highlight detection.

References

- [1] Taivanbat Badamdorj, Mrigank Rochan, Yang Wang, and Li Cheng. Joint visual and audio learning for video highlight detection. In *IEEE/CVF International Conference on Computer Vision*, 2021. 1, 2, 4, 5, 7
- [2] Taivanbat Badamdorj, Mrigank Rochan, Yang Wang, and Li Cheng. Contrastive learning for unsupervised video highlight detection. In *IEEE/CVF Conference on Computer Vi*sion and Pattern Recognition, 2022. 1, 3, 5
- [3] Sijia Cai, Wangmeng Zuo, Larry S Davis, and Lei Zhang. Weakly-supervised video summarization using variational encoder-decoder and web prior. In *European Conference on Computer Vision*, 2018. 1, 2, 3, 5
- [4] Wen-Sheng Chu, Yale Song, and Alejandro Jaimes. Video co-summarization: Video summarization by visual co-occurrence. In *IEEE Conference on Computer Vision and Pattern Recognition*, 2015. 5
- [5] Israel Cohen, Yiteng Huang, Jingdong Chen, Jacob Benesty, Jacob Benesty, Jingdong Chen, Yiteng Huang, and Israel Cohen. Pearson correlation coefficient. *Noise Reduction in Speech Processing*, pages 1–4, 2009.
- [6] Jiri Fajtl, Hajar Sadeghi Sokeh, Vasileios Argyriou, Dorothy Monekosso, and Paolo Remagnino. Summarizing videos with attention. In Computer Vision—ACCV 2018 Workshops: 14th Asian Conference on Computer Vision, Perth, Australia, December 2–6, 2018, Revised Selected Papers 14, pages 39– 54, 2019. 3
- [7] Christoph Feichtenhofer, Haoqi Fan, Jitendra Malik, and Kaiming He. Slowfast networks for video recognition. In IEEE/CVF International Conference on Computer Vision, 2019. 5
- [8] Jort F Gemmeke, Daniel PW Ellis, Dylan Freedman, Aren Jansen, Wade Lawrence, R Channing Moore, Manoj Plakal, and Marvin Ritter. Audio set: An ontology and humanlabeled dataset for audio events. In *IEEE International Con*ference on Acoustics, Speech and Signal Processing, 2017.
- [9] Boqing Gong, Wei-Lun Chao, Kristen Grauman, and Fei Sha. Diverse sequential subset selection for supervised video summarization. Advances in Neural Information Processing Systems, 2014. 3
- [10] Michael Gygli, Helmut Grabner, Hayko Riemenschneider, and Luc Van Gool. Creating summaries from user videos. In *European Conference on Computer Vision*, 2014. 3
- [11] Michael Gygli, Helmut Grabner, and Luc Van Gool. Video summarization by learning submodular mixtures of objectives. In *IEEE Conference on Computer Vision and Pattern Recognition*, 2015. 3
- [12] Michael Gygli, Yale Song, and Liangliang Cao. Video2gif: Automatic generation of animated gifs from video. In *IEEE Conference on Computer Vision and Pattern Recognition*, 2016. 1, 2
- [13] Fa-Ting Hong, Xuanteng Huang, Wei-Hong Li, and Wei-Shi Zheng. Mini-net: Multiple instance ranking network for video highlight detection. In *European Conference on Computer Vision*, 2020. 1, 2, 5

- [14] Tzu-Chun Hsu, Yi-Sheng Liao, and Chun-Rong Huang. Video summarization with spatiotemporal vision transformer. *IEEE Transactions on Image Processing*, 32:3013–3026, 2023.
- [15] Yifan Jiao, Xiaoshan Yang, Tianzhu Zhang, Shucheng Huang, and Changsheng Xu. Video highlight detection via deep ranking modeling. In *Image and Video Technology:* 8th Pacific-Rim Symposium, PSIVT 2017, Wuhan, China, November 20-24, 2017, Revised Selected Papers 8, pages 28–39, 2018. 1, 2
- [16] Aditya Khosla, Raffay Hamid, Chih-Jen Lin, and Neel Sundaresan. Large-scale video summarization using web-image priors. In *IEEE Conference on Computer Vision and Pattern Recognition*, 2013. 3
- [17] Gunhee Kim and Eric P Xing. Reconstructing storyline graphs for image recommendation from web community photos. In *IEEE Conference on Computer Vision and Pattern Recognition*, 2014. 3
- [18] Diederik P Kingma and Jimmy Ba. Adam: A method for stochastic optimization. arXiv preprint arXiv:1412.6980, 2014. 5
- [19] Qiuqiang Kong, Yin Cao, Turab Iqbal, Yuxuan Wang, Wenwu Wang, and Mark D Plumbley. Panns: Large-scale pretrained audio neural networks for audio pattern recognition. *IEEE/ACM Transactions on Audio, Speech, and Lan*guage Processing, 28:2880–2894, 2020. 5
- [20] Yong Jae Lee, Joydeep Ghosh, and Kristen Grauman. Discovering important people and objects for egocentric video summarization. In *IEEE Conference on Computer Vision and Pattern Recognition*, 2012. 3
- [21] Jie Lei, Tamara L Berg, and Mohit Bansal. Detecting moments and highlights in videos via natural language queries. In Advances in Neural Information Processing Systems, 2021. 3, 5, 6
- [22] Tingtian Li, Zixun Sun, and Xinyu Xiao. Unsupervised modality-transferable video highlight detection with representation activation sequence learning. *IEEE Transactions* on *Image Processing*, 2024. 5
- [23] Ye Liu, Siyuan Li, Yang Wu, Chang-Wen Chen, Ying Shan, and Xiaohu Qie. Umt: Unified multi-modal transformers for joint video moment retrieval and highlight detection. In *IEEE/CVF Conference on Computer Vision and Pattern Recognition*, 2022. 1, 2, 3, 5, 6
- [24] Behrooz Mahasseni, Michael Lam, and Sinisa Todorovic. Unsupervised video summarization with adversarial 1stm networks. In *IEEE Conference on Computer Vision and Pat*tern Recognition, 2017. 3, 5
- [25] Ryan McConville, Raul Santos-Rodriguez, Robert J Piechocki, and Ian Craddock. N2d:(not too) deep clustering via clustering the local manifold of an autoencoded embedding. In *International Conference on Pattern Recognition*, 2021. 3
- [26] Leland McInnes, John Healy, and James Melville. Umap: Uniform manifold approximation and projection for dimension reduction. arXiv preprint arXiv:1802.03426, 2018. 3
- [27] WonJun Moon, Sangeek Hyun, SangUk Park, Dongchan Park, and Jae-Pil Heo. Query-dependent video representation for moment retrieval and highlight detection. In

- IEEE/CVF Conference on Computer Vision and Pattern Recognition, 2023. 3
- [28] Medhini Narasimhan, Arsha Nagrani, Chen Sun, Michael Rubinstein, Trevor Darrell, Anna Rohrbach, and Cordelia Schmid. Tl; dw? summarizing instructional videos with task relevance and cross-modal saliency. In European Conference on Computer Vision, 2022. 3
- [29] Rameswar Panda, Abir Das, Ziyan Wu, Jan Ernst, and Amit K Roy-Chowdhury. Weakly supervised summarization of web videos. In *IEEE International Conference on Com*puter Vision, 2017. 1, 2, 3, 5
- [30] Rameswar Panda and Amit K Roy-Chowdhury. Collaborative summarization of topic-related videos. In *IEEE Conference on Computer Vision and Pattern Recognition*, 2017. 3,
- [31] Adam Paszke, Sam Gross, Francisco Massa, Adam Lerer, James Bradbury, Gregory Chanan, Trevor Killeen, Zeming Lin, Natalia Gimelshein, Luca Antiga, Alban Desmaison, Andreas Kopf, Edward Yang, Zachary DeVito, Martin Raison, Alykhan Tejani, Sasank Chilamkurthy, Benoit Steiner, Lu Fang, Junjie Bai, and Soumith Chintala. Pytorch: An imperative style, high-performance deep learning library. In Advances in Neural Information Processing Systems, 2019.
- [32] Danila Potapov, Matthijs Douze, Zaid Harchaoui, and Cordelia Schmid. Category-specific video summarization. In European Conference on Computer Vision, 2014. 3
- [33] Alec Radford, Jong Wook Kim, Chris Hallacy, Aditya Ramesh, Gabriel Goh, Sandhini Agarwal, Girish Sastry, Amanda Askell, Pamela Mishkin, Jack Clark, et al. Learning transferable visual models from natural language supervision. In *International Conference on Machine Learning*, 2021. 5
- [34] Mrigank Rochan, Mahesh Kumar Krishna Reddy, Linwei Ye, and Yang Wang. Adaptive video highlight detection by learning from user history. In *European Conference on Computer Vision*, 2020. 1, 2
- [35] Mrigank Rochan and Yang Wang. Video summarization by learning from unpaired data. In *IEEE/CVF Conference on Computer Vision and Pattern Recognition*, 2019. 3, 5
- [36] Mrigank Rochan, Linwei Ye, and Yang Wang. Video summarization using fully convolutional sequence networks. In European Conference on Computer Vision, 2018. 3
- [37] Meitar Ronen, Shahaf E Finder, and Oren Freifeld. Deepdpm: Deep clustering with an unknown number of clusters. In *IEEE/CVF Conference on Computer Vision and Pattern Recognition*, 2022. 3
- [38] Peter J Rousseeuw. Silhouettes: a graphical aid to the interpretation and validation of cluster analysis. *Journal of Computational and Applied Mathematics*, 20:53–65, 1987.
- [39] Yale Song, Miriam Redi, Jordi Vallmitjana, and Alejandro Jaimes. To click or not to click: Automatic selection of beautiful thumbnails from videos. In ACM International on Conference on Information and Knowledge Management, 2016.
- [40] Yale Song, Jordi Vallmitjana, Amanda Stent, and Alejandro Jaimes. Tvsum: Summarizing web videos using titles. In

- IEEE Conference on Computer Vision and Pattern Recognition, 2015. 3, 5
- [41] Min Sun, Ali Farhadi, and Steve Seitz. Ranking domainspecific highlights by analyzing edited videos. In *European Conference on Computer Vision*, 2014. 5
- [42] Ashish Vaswani, Noam Shazeer, Niki Parmar, Jakob Uszkoreit, Llion Jones, Aidan N Gomez, Ł ukasz Kaiser, and Illia Polosukhin. Attention is all you need. In Advances in Neural Information Processing Systems, 2017. 4
- [43] Lezi Wang, Dong Liu, Rohit Puri, and Dimitris N Metaxas. Learning trailer moments in full-length movies with cocontrastive attention. In European Conference on Computer Vision, 2020. 1, 2
- [44] Bo Xiong, Yannis Kalantidis, Deepti Ghadiyaram, and Kristen Grauman. Less is more: Learning highlight detection from video duration. In *IEEE/CVF Conference on Computer Vision and Pattern Recognition*, 2019. 1, 2, 5
- [45] Huan Yang, Baoyuan Wang, Stephen Lin, David Wipf, Minyi Guo, and Baining Guo. Unsupervised extraction of video highlights via robust recurrent auto-encoders. In *IEEE International Conference on Computer Vision*, 2015. 2, 5
- [46] Qinghao Ye, Xiyue Shen, Yuan Gao, Zirui Wang, Qi Bi, Ping Li, and Guang Yang. Temporal cue guided video highlight detection with low-rank audio-visual fusion. In *IEEE/CVF International Conference on Computer Vision*, 2021. 1, 2, 5
- [47] Youngjae Yu, Sangho Lee, Joonil Na, Jaeyun Kang, and Gunhee Kim. A deep ranking model for spatio-temporal highlight detection from a 360 video. In *AAAI Conference on Artificial Intelligence*, 2018. 1, 2
- [48] Ke Zhang, Wei-Lun Chao, Fei Sha, and Kristen Grauman. Summary transfer: Exemplar-based subset selection for video summarization. In *IEEE Conference on Computer Vision and Pattern Recognition*, 2016. 3
- [49] Ke Zhang, Wei-Lun Chao, Fei Sha, and Kristen Grauman. Video summarization with long short-term memory. In European Conference on Computer Vision, 2016. 3
- [50] Bin Zhao, Xuelong Li, and Xiaoqiang Lu. Hierarchical recurrent neural network for video summarization. In ACM International Conference on Multimedia, 2017. 3
- [51] Kaiyang Zhou, Yu Qiao, and Tao Xiang. Deep reinforcement learning for unsupervised video summarization with diversity-representativeness reward. In AAAI Conference on Artificial Intelligence, 2018. 3