# The gravitational-wave emission from the explosion of a 15 solar mass star with rotation and magnetic fields

Jade Powell, 1,2 ★ Bernhard Müller, 3

- <sup>1</sup> Centre for Astrophysics and Supercomputing, Swinburne University of Technology, Hawthorn, VIC 3122, Australia.
- <sup>2</sup> ARC Centre of Excellence for Gravitational Wave Discovery (OzGrav), Melbourne, Australia.
- <sup>3</sup> School of Physics and Astronomy, Monash University, VIC 3800, Australia.

17 June 2024

#### ABSTRACT

Gravitational waveform predictions from 3D simulations of explosions of non-rotating massive stars with no magnetic fields have been extensively studied. However, the impact of magnetic fields and rotation on the core-collapse supernova gravitational-wave signal is not well understood beyond the core-bounce phase. Therefore, we perform four magnetohydrodynamical simulations of the explosion of a 15  $M_{\odot}$  star with the SFHx and SFHo equations of state. All of the models start with a weak magnetic field strength of  $10^8$  G, and two of the models are rapidly rotating. We discuss the impact of the rotation and magnetic fields on the gravitational-wave signals. We find that the weak pre-collapse fields do not have a significant impact on the gravitational-wave signal amplitude. With rapid rotation, the f/g-mode trajectory can change in shape, and the dominant emission band becomes broader. We include the low-frequency memory component of the gravitational-wave signal from both matter motions and neutrino emission anisotropy. We show that including the gravitational waves from anisotropic neutrino emission increases the supernova detection distances for the Einstein Telescope, and would also be detectable out to Mpc distances by a moon-based gravitational-wave detector.

**Key words:** transients: supernovae – gravitational waves

# 1 INTRODUCTION

Core-collapse supernovae (CCSNe) are the explosive deaths of massive stars. Once the star's iron core reaches its effective Chandrasekhar mass, the core collapses until it reaches and overshoots nuclear saturation density. Due to the stiffening to the nuclear equation of state (EoS), the collapse is then halted, and a shock wave is launched outwards due to the rebound of the iron core. Due to energy losses by nuclear dissociation and neutrino losses, the shock quickly stalls, but still expands as an accretion shock to a radius of ~ 150 km. Shock revival for the majority of CCSNe is expected to be powered by neutrinos, which need to be sufficiently strong to deliver explosion energies of  $\sim 10^{51}$  erg as in observed CCSNe. Explosions powered by the neutrino-driven mechanism have been simulated extensively to understand the dynamics, remnant properties, neutrinos, and the gravitational-wave emission of CCSNe (see Müller (2020); Abdikamalov et al. (2020); Burrows & Vartanyan (2021) for recent reviews). However, the majority of 3D simulations of neutrino-driven explosions do not include the effects of rotation and magnetic fields.

Magnetic fields and rotation are thought to play a critical role in hypernova explosions, which can reach much higher explosion energies of  $\sim 10^{52}$  erg (Woosley & Bloom 2006; Iwamoto et al. 1998; Müller 2024). These explosions, which sometimes also produce gamma-ray bursts, are likely produced by a magnetorotational mechanism that taps the energy of a rapidly rotating milli-second magnetar through the magnetic field (Usov 1992; Duncan & Thomp-

\* E-mail: dr.jade.powell@gmail.com

son 1992), or a black hole accretion disk in collapsars (MacFadyen & Woosley 1999). In recent years, significant advances have been made in 3D simulations of magnetorotational explosions (Kuroda et al. 2020; Aloy & Obergaulinger 2020; Reichert et al. 2021, 2022; Obergaulinger & Aloy 2022; Bugli et al. 2023; Powell et al. 2023; Shibagaki et al. 2024). Long-duration simulations have shown the emergence of powerful jets, including some with kink instabilities (Mösta et al. 2014), and the ejection of the neutron rich material needed for neucleosynthesis (Winteler et al. 2012). However, most simulations have failed to reach the explosion energies of  $\sim 10^{52}$  erg required to power a full hypernova explosion. One exception is Obergaulinger & Aloy (2021a), who were able to reach an explosion energy of  $\sim 10^{52}$  erg for a model with an initial magnetic field strength of  $10^{12}\,\mathrm{G}$ .

The magnetic fields may not only play an important role in hypernovae, but also in more typical supernovae. Recent work has shown that neutrino-driven convection can drive a small scale turbulent dynamo behind the CCSN shock even when there is no rapid progenitor rotation (Müller & Varma 2020; Matsumoto et al. 2022, 2024). In particular, magnetic fields can become dynamically important (Varma & Müller 2023) in the explosions of CCSN progenitors with highly magnetised, but slowly rotating cores that originate from stellar mergers, which could be the progenitors of Galactic magnetars (Schneider et al. 2019). More magnetohydrodynamic simulations of regular CCSNe are required to understand the magnetic fields and spins of Galactic pulsars and magnetars, and the possible impact of the magnetic field on the explosion mechanism.

CCSNe are a promising multi-messenger source for the current

ground-based gravitational-wave detectors Advanced LIGO (LIGO Scientific Collaboration et al. 2015), Advanced Virgo (Acernese et al. 2015) and KAGRA (Akutsu et al. 2021). No gravitational waves have been detected from CCSNe in previous observing runs yet (e.g., Abbott et al. 2020; Szczepańczyk et al. 2023). Significant progress has been made in recent years predicting the gravitational-wave emission for neutrino-driven CCSNe (Powell & Müller 2019; Burrows et al. 2020; Morozova et al. 2018; Andresen et al. 2017; Kuroda et al. 2017; Mezzacappa et al. 2020; Pan et al. 2021; Radice et al. 2019). Although simulations from different groups can differ in their predictions of the gravitational-wave amplitudes and precise frequency trajectories, all groups have found the dominant feature of the gravitational-wave signal to be the high frequency g/f-mode. Our understanding of the gravitational-wave emission modes from 3D simulations has enabled several groups to develop phenomenological models to aid CCSN gravitational-wave parameter estimation and searches (Astone et al. 2018; Powell & Müller 2022; Bruel et al.

The gravitational-wave signal from CCSNe with rotation and magnetic fields is not so well understood. Energetic explosions with rapid rotation may have enough gravitational-wave energy to be detected outside the Milky Way (Szczepańczyk et al. 2021). Rotation results in a spike in the time-series at the core-bounce time, which has been extensively studied (Dimmelmeier et al. 2002; Richers et al. 2017; Abdikamalov et al. 2014), including the early post-bounce phase in 3D (Scheidegger et al. 2008). However, gravitational-wave emission from the later phases of the explosion has not yet been investigated as thoroughly. Several studies have included rotation in their neutrinodriven explosions (Takiwaki & Kotake 2018; Andresen et al. 2019; Powell & Müller 2020; Shibagaki et al. 2020; Pan et al. 2021; Takiwaki et al. 2021), and a few gravitational-wave signals are now available for long-duration simulations that include both magnetic fields and rotation, where the magnetic fields played a major role in driving the explosion (Jardine et al. 2022; Bugli et al. 2023; Powell et al. 2023). The f/g-mode is also found to be the dominant feature in the gravitational-wave emission in simulations that include rotation and magnetic fields. However, as the effects of magnetic fields and rotation have so far been neglected in CCSN astroseismology studies, it is less clear how the gravitational-wave frequency relates to the proto-neutron star (PNS) properties. One noteworthy exception is the work of Raynaud et al. (2022), which addressed later phases beyond the first ~1 s of evolution, and identified a clear imprint of magnetic fields from an  $\alpha$  –  $\Omega$ -dynamo in the PNS convection zone on gravitational waves from inertial modes.

The standing accretion shock instability (SASI) (Blondin et al. 2003; Blondin & Mezzacappa 2006; Foglizzo et al. 2007) can also result in gravitational-wave emission in the most sensitive frequency band of current gravitational-wave detectors, and is often present in waveforms from neutrino-driven explosions. The gravitationalwave amplitude of the SASI-driven modes is usually lower, and more difficult to detect, than the dominant g/f-mode. However, the majority of previous works investigating SASI signatures in the gravitationalwave signal have not included both magnetic fields and rotation. CCSN simulations without neutrino transport have shown that SASIdriven turbulence can amplify magnetic fields exponentially (Endeve et al. 2012). Due to strong shear flows at the neutron star surface, magnetic fields of order  $\gtrsim 10^{14}$  G may be achievable. However, the consequences of SASI-driven field amplification have not yet been investigated in self-consistent 3D CCSN simulations with neutrino transport, and the effects on the gravitational-wave emission have not yet been investigated.

Another important feature of the gravitational-wave signals from

CCSNe is the gravitational-wave memory. General relativity predicts that matter or radiation from an asymmetric source should result in a permanent deformation of the space-time metric, known as gravitational-wave memory. In supernova explosions, such a memory signal can arise from the asymmetric emission of neutrinos and from strongly asymmetric shock expansion (Epstein 1978; Murphy et al. 2009; Müller et al. 2012a), and results in gravitational-wave emission below the frequency band of current gravitational-wave detectors. Exactly how low the spectrum of the memory signal reaches down in frequency is difficult to determine, as the minimum frequency that we can predict is equal to the inverse of the simulation time, and long duration simulations in 3D are too computationally expensive. However, many recent 3D studies have included the gravitational-wave memory from matter, and a few 3D studies have started to also include the low frequency gravitational-wave memory from asymmetric neutrino emission (Vartanyan et al. 2023). The neutrino memory signal is expected to be a promising source for moon-based gravitationalwave detectors (Jani & Loeb 2020; Harms et al. 2021; Ajith et al. 2024) and space based gravitational-wave detectors such as DECIGO (Kawamura et al. 2021) and LISA (Amaro-Seoane et al. 2017). Some authors have produced analytical models to estimate the detectability of the CCSN low frequency signal in space detectors, with some studies estimating that these signals can be detected out to distances of 10 Mpc, which would result in much higher rates of CCSNe in space detectors than in current ground-based interferometers (Mukhopadhyay et al. 2021; Richardson et al. 2022; Gill 2024).

To further understand the gravitational-wave signal from CCSNe in the presence of magnetic fields and rotation, we perform four magnetohydrodynamical simulations of a 15  $M_{\odot}$  progenitor star with two different EoS. All of the models start with a weak magnetic field strength of 10<sup>8</sup> G in the progenitor, and two of the models are rapidly rotating. We briefly discuss the hydrodynamics of the explosion and the PNS properties to aid in our description of the features of the gravitational-wave emission. All of the models undergo rapid shock revival. We find that the magnetic fields do not significantly impact the gravitational-wave amplitudes, which are ~ 10 cm in our nonrotating models, and ~ 40 cm in our rapidly rotating models. We show how the amplitude increases to as much as  $\sim 200$  cm when the component of the gravitational-wave emission due to asymmetric neutrino emission is included. We show how this improves the maximum detectable distances for CCSN sources, using multiple different source angles. The low-frequency component of the gravitationalwave signal from neutrino memory is therefore an important aspect for the CCSNe science case for next-generation gravitational-wave detectors. Some previous works have questioned whether universal relations for the g/f-mode frequency are still a good fit to the actual gravitational spectrograms predicted by magnetorotational CCSN explosion models (Powell et al. 2023). We show in this work that our models are still a good fit for the universal relations when the magnetic fields are weak.

Our paper is structured as follows: In Section 2 we describe the progenitor star and the setup of our simulations. Although the focus in this work is on the gravitational-wave emission, we give a brief overview of the explosion dynamics and the remnant properties in Section 3. In Section 4, we show the gravitational-wave signals produced in our simulations. In Section 5, we show the low frequency gravitational-wave emission caused by neutrino emission anisotropy. The directional dependence of the gravitational-wave emission and the prospects for the detection of the gravitational-wave signals are investigated in Section 6. In Section 7, we analyse whether the magnetic fields and rotation impact the models fit to several universal

relations proposed by different groups. A discussion and conclusions follow in Section 8.

#### 2 PROGENITOR MODEL AND SIMULATION METHODOLOGY

The progenitor model for our simulations is the  $15 M_{\odot}$  model from Woosley & Weaver (1995), with some of the details for each of our four simulations provided in Table 1. We use two different EoS, SFHo and SFHx from Steiner et al. (2013). All four simulations have a dipolar initial magnetic field strength of  $10^8$  G both for the toroidal and poloidal field at the centre of the star. In two of the models we imposed rapid rotation by hand using the rotation law

$$\Omega = \frac{\Omega_0}{(1 + (r\sin\theta/r_0)^2)},\tag{1}$$

for the angular velocity  $\Omega$ , with  $\Omega_0 = 1 \, \mathrm{rad} \, \mathrm{s}^{-1}$  and  $r_0 = 10^8 \, \mathrm{cm}$ . For the rest of this paper, we refer to the rapidly rotating model with the SFHo EoS as model SFHo\_rr, the rapidly rotating model with the SFHx EoS as model SFHx\_rr, the non-rotating model with the SFHo EoS as model SFHo\_nr, and the non-rotating model with the SFHx EoS as model SFHx\_nr. The post-bounce durations of the simulations are  $0.42 \, \mathrm{s}$  for model SFHo\_rr,  $0.48 \, \mathrm{s}$  for model SFHo\_nr,  $0.41 \, \mathrm{s}$  for model SFHx\_rr, and  $0.45 \, \mathrm{s}$  for model SFHx\_nr.

We perform our simulations using the magnetohydrodynamic (MHD) version of the CoCoNuT-FMT code as described in Müller & Varma (2020). The code solves the Newtonian MHD equations using the HLLC solver (Gurski 2004; Miyoshi & Kusano 2005) and hyperbolic divergence cleaning (Dedner et al. 2002). The MHD equations for the density  $\rho$ , magnetic field  $\bf B$ , total energy density e, velocity  $\bf v$  and Lagrangian multiplier  $\psi$  are expressed in Equations (2)–(6) in Gaussian units including divergence cleaning terms as

$$\partial_{t} \rho + \nabla \cdot (\rho \mathbf{v}) = 0, \qquad (2)$$

$$\partial_{t} (\rho \mathbf{v}) + \nabla \cdot \left[ \rho \mathbf{v} \mathbf{v}^{\mathrm{T}} + \left( P + \frac{B^{2}}{8\pi} \right) I - \frac{\mathbf{B} \mathbf{B}^{\mathrm{T}}}{4\pi} \right] = \rho \mathbf{g} + \mathbf{Q}_{\mathrm{m}} - \frac{(\nabla \cdot \mathbf{B}) \mathbf{B}}{4\pi}, \qquad (3)$$

$$\partial_t \mathbf{B} + \nabla \cdot \left( \mathbf{v} \mathbf{B}^{\mathrm{T}} - \mathbf{B} \mathbf{v}^{\mathrm{T}} + c_{\mathrm{h}} \psi \mathbf{I} \right) = 0, \tag{4}$$

$$\partial_t \hat{e} + \nabla \cdot \left[ \left( e + P + \frac{B^2}{8\pi} \right) \mathbf{v} - \mathbf{B} (\mathbf{v} \cdot \mathbf{B}) \right] = \rho \mathbf{v} \cdot \mathbf{g} + Q_e + \mathbf{Q}_m \cdot \mathbf{v},$$
(5)

$$\partial_t \psi + c_{\mathbf{h}} \nabla \cdot \mathbf{B} = -\frac{\psi}{\tau}. \tag{6}$$

Here  $\rho$ ,  $\mathbf{v}$ , P, and e, and  $\mathbf{B}$  are the standard magnetohydrodynamic variables density, velocity, pressure, total gas energy density and magnetic field. Among the other variables,  $c_{\rm h}$  denotes the hyperbolic cleaning speed,  $\tau$  the damping time for the Lagrangian multiplier, and  $Q_{\rm e}$  and  $\mathbf{Q}_{\rm m}$  are the neutrino energy and momentum source terms, and  $\hat{e} = e + (B^2 + \psi^2)/(8\pi) + {\rm is}$  the total energy density of the fluid, the magnetic field and the cleaning field. The cleaning speed  $c_{\rm h}$  is identified with the fast magnetosonic velocity, and the damping time is set to eight times the magnetosonic crossing time of a cell. The effective potential of Müller et al. (2008) is used to approximate the effects of relativistic gravity. The GW emission is extracted by the time-integrated quadrupole formula (Finn 1989; Finn & Evans 1990; Blanchet et al. 1990). Neutrinos are treated using the FMT (Fast Multi-group Transport) method of Müller & Janka (2015). Graviational redshift is included in the neutrino transport.

As discussed above, The SFHo and SFHx EoS (Steiner et al. 2013)

are used at high density. At low densities, we use an EoS accounting for photons, electrons, positrons and an ideal gas of nuclei together with a flashing treatment for nuclear reactions (Rampp & Janka 2002).

The models have a grid resolution of  $550 \times 128 \times 256$  zones in radius, latitude and longitude. The grid reaches out to  $10^5$  km, and 21 energy zones are used in the transport solver. To save computer time, we follow the collapse phase in axisymmetry (2D) and map to 3D shortly after bounce, imposing small random seed perturbation to trigger the growth of non-axisymmetric modes.

#### 3 HYDRODYNAMIC EVOLUTION

Shock radii for all models are shown in Figure 1. The non-rotating models undergo shock revival at  $\sim 200$  ms after bounce, which is reasonably fast but still in the expected range for neutrino-driven explosions. The time of explosion coincides with the infall of the silicon-oxygen shell interface for this progenitor, which generally improves the neutrino heating conditions, though this was usually not enough to trigger explosions in non-magnetohydrodynamic simulations using this progenitor (Müller et al. 2012b). Outcomes for the  $15M_{\odot}$  progenitor of Woosley & Weaver (1995) and other  $15M_{\odot}$  progenitors have been mixed in terms of whether and when shock revival occurs (Marek et al. 2009a; Lentz et al. 2015; Yakunin et al. 2017; Andresen et al. 2019; Mezzacappa et al. 2020). The early onset of the explosion in our non-rotating models is not unexpected because of the supportive effect of dynamo-generated magnetic fields (Müller & Varma 2020).

Figure 4 visualises the geometry of the developing neutrino-driven explosions using meridional slices through the simulations. Around the onset of the explosion, the shock geometry is mildly aspherical in both non-rotating models. Further into the explosion phase, model SFHo\_nr develops a strongly unipolar explosion geometry, whereas SFHo\_nr becomes only a moderately asymmetric explosion that looks neither clearly unipolar or bipolar.

The rapidly rotating models undergo shock revival earlier at ~ 100 ms after core bounce. Earlier shock revival times in magnetohydrodynamic simulations of rapidly rotating progenitors is consistent with previous work (Winteler et al. 2012; Obergaulinger et al. 2014; Mösta et al. 2014; Powell et al. 2023; Obergaulinger & Aloy 2022). It is remarkable that such a fast explosion develops even for the low initial field strength assumed in models SFH\_rr and SFHx\_rr. However, a closer look at the explosions reveals that although jetlike outflows are present they are not dominated by strong jets. The evolution of the rapidly rotating models in meridional 2D slices of the entropy, at 200 ms and 400 ms post bounce, are shown in Figure 3. The SFHo\_rr model has jet-like structures in both directions, however the jet is larger in the south direction. These jets do not remain collimated, but are very unstable, either because of the kink instability (Mösta et al. 2014; Bugli et al. 2021, 2022; Obergaulinger & Aloy 2021b, 2020; Powell et al. 2023) or because they are buffeted around by other outflows and downflows. The SFHx\_rr model has no jet in the south direction, and forms a big jet-like structure in the North direction, which proves robust at later times, but is not strongly collimated and strongly distorted by instabilities. As the focus of this paper is on the gravitational-wave emission, we leave a more extensive study of the jet phenomenology for future work.

There are no significant differences in the shock radius for the different EoS, which is different to our previous neutrino-driven explosions in Powell et al. (2021), where we did observe significantly different shock revival times for the different EoS. Different from

Model name	Equation of state	Rotating	Initial B field	Simulation end time	Explosion energy	PNS mass	GW energy
SFHo_rr	SFHo	Y	10 <sup>8</sup> G	0.42 s	$1.0 \times 10^{51}  \text{erg}$	1.34 M <sub>☉</sub>	$4.2 \times 10^{47}  \text{erg}$
SFHo_nr	SFHo	N	10 <sup>8</sup> G	0.48 s	$0.3 \times 10^{51}  \mathrm{erg}$	1.48 <b>M</b> ⊙	$1.9 \times 10^{46}  \text{erg}$
SFHx_rr	SFHx	Y	$10^8  \mathrm{G}$	0.41 s	$1.3 \times 10^{51}  \mathrm{erg}$	$1.35M_{\odot}$	$4.0 \times 10^{47}  \mathrm{erg}$
SFHx_nr	SFHx	N	$10^8 \mathrm{G}$	0.45 s	$0.2 \times 10^{51} \mathrm{erg}$	$1.47M_{\odot}$	$1.6 \times 10^{46}  \mathrm{erg}$

Table 1. For each model we list the model name, the equation of state, the initial core rotation rate, the initial magnetic field strength, the diagnostic explosion energies, the proto-neutron star mass at the end of the simulation time, and the gravitational-wave energy at the end of the simulation time. Rotating models reach higher explosion energies and have stronger gravitational-wave signals. Rotation also results in the formation of less massive neutron stars due to the earlier onset of the explosion.

the models in Powell et al. (2021), which considered the collapse for very massive cores that quickly results in neutron stars close to the maximum mass of the respective EoS, the current simulations produce neutron stars of rather low mass. For these low masses, the mass-radius relation of the SFHo and SFHx EoS do not differ strongly, so less of an effect on the explosion dynamics is expected.

The diagnostic explosion energies are shown in Figure 1, and the final energies at the end of the simulations are given in Table 1. For the non-rotating models, the energy is still growing rapidly at the time that the simulations were ended, which is typical for models with only  $\sim 0.5$  s in duration, and they reach a final value similar to what is found in other simulations of non-rotating neutrino-driven models with a similar progenitor mass. For the rotating models, the energy grows very rapidly after shock revival but then quickly levels off after a few hundred milliseconds, as seen in previous models with stronger magnetic fields (Varma et al. 2022; Powell et al. 2023). The final energy is significantly smaller than our previous magnetorotational explosions in Powell et al. (2023), which had higher progenitor masses and stronger initial magnetic fields. The explosion energies are similar to what is typically observed in type Ib or Ic supernovae, but not in hypernovae. While purely neutrino-driven explosion models are able to reach such typical explosion energies, they can currently do this only on significantly longer time scales of seconds instead of hundreds of milliseconds (Müller et al. 2017; Bollig et al. 2021; Burrows et al. 2023). Our rapidly rotating models can be seen as exploring the potential gravitational-wave emission from supernovae with typical energies, but faster powering of the explosion than predicted by current neutrino-driven simulations.

We also investigate the impact of the choice of the EoS on the shock revival time and energy. The SFHx\_rr model has significantly larger final explosion energy than model SFHo\_rr. This is different to our previous results of neutrino-driven explosions using the same two EoS. In Powell et al. (2021), we found that the model with the SFHx EoS underwent shock revival  $\sim 100\,\mathrm{ms}$  later than the SFHo model, and reached a significantly lower final explosion energy. The differences in explosion energies are likely due to stochastic variations as we do not see any evidence for progenitor dependence.

Although our simulations finish too early to obtain accurate final measurements of the PNS properties at least for the non-rotating models, we show the PNS masses, radius, spin and kicks in Figure 2. Kicks develop faster for the rapidly rotating models due to the earlier onset of the explosion, but they asymptote more quickly at fairly moderate values of 254 kms<sup>-1</sup> and 139 kms<sup>-1</sup> for the SFHo\_rr and SFHx\_rr models respectively. Final kicks for the non-rotating models cannot be determined yet, but at least for SFHo\_nr, the kick may very well end up higher than for the rapidly rotating models. Variations in

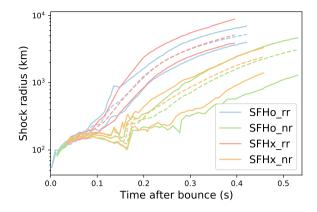
kick magnitude are likely determined by the stochastic variations of the explosion geometry evident from Figure 3 and 4.

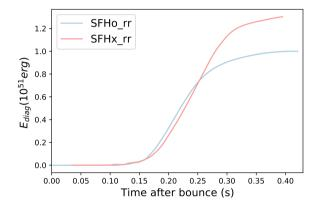
All of the models asymptote quickly towards a final baryonic mass value. Rapid progenitor rotation results in a lower final PNS mass due to earlier shock revival, which is consistent with previous work, and there is not a significant difference in final PNS mass values between the different EoS. However, the PNS radius shrinks significantly faster for model SFHx rr than for model SFHo rr. The fast shrinking is ultimately caused by a slightly different angular momentum distribution in the PNS. In model SFHx\_rr, the positive angular momentum gradient in the outer shells of the PNS is strong enough to inhibit convection, reducing the PNS convection zone to about half the width in model SFHo rr. The rapidly rotating models maintain very similar angular momentum after the onset of shock revival until the end of the simulation. There is some spin-down of the PNS early on around shock revival, but the angular momentum remains high of order  $\gtrsim 2.5 \times 10^{48}$  erg, and a substantial amount of rotational energy could still be released on longer time scales. This is in contrast to the magnetorotational explosion models of Powell et al. (2023), where little rotational energy is left in the PNS already quite early during the explosion. The non-rotating models gain angular momentum over time due to stochastic accretion.

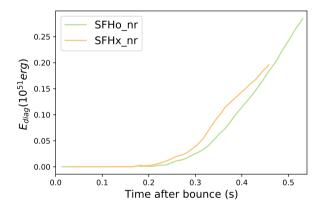
#### 4 GRAVITATIONAL WAVE PROPERTIES

The time series of the gravitational waves from matter as measured by an observer in the equatorial plane ( $\theta = \phi = 90^{\circ}$ ), are shown in Figure 5. The gravitational-wave signals are upgraded from 2D to 3D at post-bounce times of 5 ms for SFHx\_rr, 3 ms for SFHo\_rr, 31 ms for SFHx\_nr and 13 ms for SFHo\_nr. As the core-bounce time was simulated in 2D, the non-rotating models are showing strong ringdown after prompt convection at the start, and slowly evolve to lower gravitational-wave amplitudes as the initial axisymmetry is lost in favour of less coherent motions in 3D. This has the largest impact on model SFHo\_nr, which has a high amplitude of 10 cm at the start in the plus polarisation. This issue does not have an impact on the rotating models where there is a (physically) preferred axis anyway.

The non-rotating models reach gravitational-wave amplitudes of  $\sim 10\,\mathrm{cm}$ . This is similar to typical amplitudes from our previous neutrino-driven explosion models, for example, model s18 from Powell & Müller (2019), and model y20 from Powell & Müller (2020). This shows that the addition of weak magnetic fields does not have a big impact on gravitational-wave amplitudes. The rotating models reached gravitational-wave amplitudes of  $\sim 40\,\mathrm{cm}$ . This amplitude is similar to our previous rapidly rotating model m39 (Powell & Müller 2020), which had no magnetic fields, but significantly smaller than







**Figure 1.** (Top) The minimum, maximum, and average shock radius for all models. The shock is revived earlier in the rotating models. (Middle) The explosion energy for the rapidly-rotating models. (Bottom) The explosion energy for the non-rotating models. Rotating models explode earlier with higher explosion energies.

our previous models with strong magnetic fields and rapid rotation, models m39\_B10 and m39\_B12 from Powell et al. (2023). This is consistent with the much lower explosion energy in the current models compared to  $\sim 3 \times 10^{51}$  erg in m39\_B10 and m39\_B12, and suggests that a stronger magnetic field strength is required for powerful gravitational-wave signals from magnetorotational explosions.

In the time series, small low-frequency tails from matter motions are observed in the SFHx\_rr and SFHo\_nr models due to asymmetric shock expansion (Murphy et al. 2009; Müller et al. 2013), and also in

model SFHx\_nr after  $\sim0.4$  s. Previous models have only started to deviate significantly from zero after  $\sim0.5$  s (Powell & Müller 2019, 2020), so longer simulations of these models would be required for a good estimation of the final amplitude of the low-frequency emission due to matter motions.

Spectrograms of the gravitational-wave emission are given in Figure 6. At early times, the non-rotating models have a high-power hotspot at low frequency caused by the ringdown after the transition from 2D to 3D. In the non-rotating models, some low-frequency emission due to the SASI is visible before 0.2 s when shock revival stops the SASI activity. The non-rotating models both have a similar high-frequency f/g-mode emission. They both reach a maximum frequency of ~ 1500 Hz by the end of the simulation. The gravitationalwave frequency is higher than in our previous simulations because of the pseudo-Newtonian gravity used in our simulation. Previous studies have shown that the gravitational-wave frequency is about  $\sim 20\%$ higher than when full general relativity is used (Müller et al. 2013), due to missing relativistic correction terms in the Brunt-Väisälä frequency in the pseudo-Newtonian approximation. The rapidly rotating models have no visible lower frequency modes. Their high-frequency emission has a different shape and maximum frequency for the two different EoS, with a slight S-shape for model SFHx\_rr. This is due to the difference in the PNS radius between the two models, as shown previously in Figure 1, where the smaller final PNS radius for model SFHx\_rr has resulted in a higher maximum frequency of the f/gmode mode. The dominant emission band is distinctly broader for the models with rapid rotation, with a width of  $\sim 500\,\mathrm{Hz}$  instead of ~ 250 Hz, reminiscent of the cases with rapid rotation and strong fields in the 2D study of (Jardine et al. 2022). Such a broadening of the dominant emission band may be an indicator for rapid rotation in the event of a gravitational-wave detection from a Galactic CCSN.

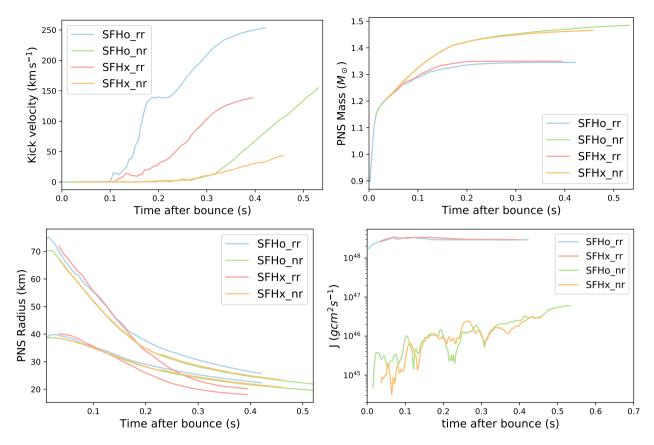
#### **5 THE NEUTRINO MEMORY**

In addition to the low-frequency component to the gravitational-wave emission from matter, there generally is a high-amplitude low-frequency component to the gravitational-wave emission from the asymmetric emission of neutrinos (neutrino memory, Epstein 1978). The neutrino memory will usually dominate over the low-frequency matter signal (Marek et al. 2009b; Müller et al. 2013). This component of the gravitational-wave signal is often ignored in CCSN simulations that focus on gravitational waves, as it is outside of the frequency band for the current gravitational-wave detectors. However, understanding the gravitational-wave signals at frequencies below 10 Hz is important for the science case for the next generation of gravitational-wave detectors. In this section, we show how the gravitational-wave emission changes when the signal from the asymmetric emission of neutrinos is also included.

To calculate the gravitational-wave signal from anisotropic emission of neutrinos, we use Equation (24) from Mueller & Janka (1997), which gives the transverse-traceless perturbations  $h_{ij}^{\rm TT}$  of the metric from neutrino memory,

$$h_{ij}^{\rm TT}(\mathbf{X},t) = \frac{4G}{c^4R} \int_{-\infty}^{t-R/c} dt' \int_{4\pi} d\Omega' \frac{(n_i n_j)^{\rm TT}}{1-\cos\theta} \cdot \frac{dL_{\nu}(\mathbf{\Omega'},t')}{d\Omega'}, \ (7)$$

where G and c are gravitational constant and the speed of light, R is the distance to the source,  $\theta$  is the angle between the direction towards the observer and the direction  $\Omega'$  of the radiation emission,  $dL_{\nu}(\Omega',t')/d\Omega'$  is the direction-dependent neutrino luminosity, which is the energy radiated at time t per unit of time and per unit of solid angle into direction  $\Omega$ .



**Figure 2.** The top left panel shows the kick velocities for all of the models. Models with the SFHo EoS achieved higher kick velocities than models with the SFHx EoS. The kick is still growing by the end of the simulation time, especially for models SFHo\_nr and SFHx\_nr. The top right panel shows the baryonic PNS masses for all the models. Rapid progenitor rotation results in a lower final mass of the PNS. The bottom left shows the proto-neutron star radii. SFHx\_rr has a smaller radius than the other models. The bottom right panel shows the PNS angular momentum.

The combined gravitational-wave emission from both matter and neutrinos is shown in Figure 7. The low-frequency gravitational-wave signal from asymmetric neutrino emission has significantly higher amplitude than the matter signal alone. All models show a significant increase in gravitational-wave amplitude when the neutrino memory is included. Model SFHo\_rr reaches amplitudes of 200 cm in the plus polarization, model SFHo\_nr reaches 140 cm, model SFHx\_rr reaches 100 cm, and model SFHo\_nr reaches -150 cm. Due to the short simulation time of these models, we can only predict the lowfrequency emission down to about 2 Hz, as the minimum measurable frequency is determined by the simulation duration. The fact that the models quickly reach high amplitudes at low frequencies reflects that the models develop large-scale asymmetry in the explosion ejecta soon after the shock is revived. There is slightly less anisotropy in model SFHx\_rr than in the others. The gravitational-wave signal is still growing significantly in time for the non-rotating models at the end of the simulation time. Longer duration simulations by other groups have shown that the neutrino memory can grow to over a 1000 cm at later times (Vartanyan et al. 2023). This shows the need to carry out long duration simulations to fully capture the both the minimum frequency and maximum amplitude of low-frequency gravitational-wave emission.

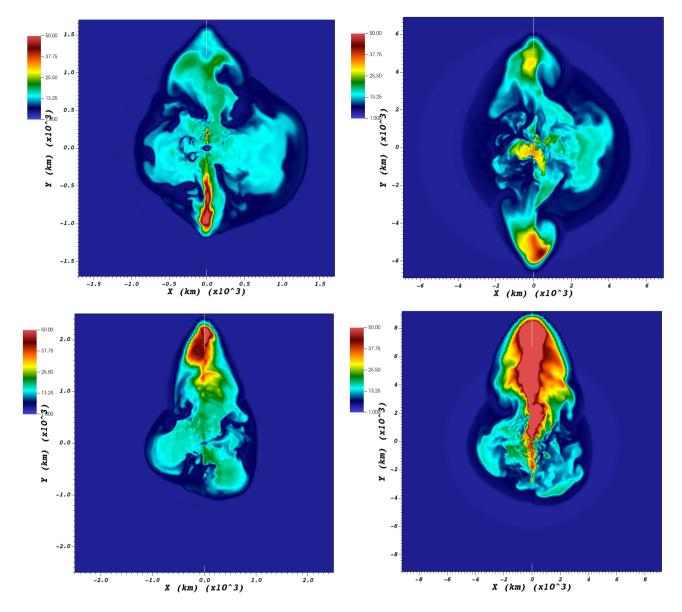
We also show the amplitude spectral densities for all models, with the matter components only, and both the matter and neutrino components in Figure 8. Including the neutrino memory results in a much larger amplitude at low frequencies, in the frequency detection

bands of Einstein Telescope and proposed moon-based gravitationalwave detectors.

#### 6 GRAVITATIONAL WAVE DIRECTIONAL DEPENDENCE AND DETECTABILITY

In Figure 9, we show the gravitational-wave emission calculated at six different representative source angles  $(\theta,\phi) \in \{(0^\circ,0^\circ),(180^\circ,0^\circ),(90^\circ,0^\circ),(90^\circ,90^\circ),(90^\circ,180^\circ),(90^\circ,270^\circ)\}$ . When including only frequencies in the sensitivity band of current gravitational-wave detectors, there is no significant difference in the time series of the gravitational-wave signals at different observer angles. However, when frequencies below 10 Hz are included, the figure clearly shows a significant difference in amplitude between the different angles.

To determine if the observer angle has a significant impact on the detectability of the gravitational-wave signals, we calculate their maximum detection distances at the 6 different angles for a variety of different gravitational-wave detectors. We define the maximum detectable distance as the distance required for an optimal signal to noise ratio (SNR) of 8. We include the Advanced LIGO detector at design sensitivity, the Cosmic Explorer detector (Evans et al. 2021), the Einstein Telescope (Hild et al. 2011), and the proposed moonbased gravitational-wave detector, GLOC (Jani & Loeb 2020). The noise curves for the different detectors are shown in Figure 8. For the Einstein Telescope, we use the D configuration (Hild et al. 2011).



**Figure 3.** The entropy on 2D meridional slices for the rotating models at 200 ms after bounce (left) and 400 ms after bounce (right). The top panels show model SFHo\_rr, and the bottom panels show model SFHx\_rr. The SFHo\_rr model has a clearly visible jets in both directions, but the jets are not stable and strongly distorted or even disrupted by the kink instability. The SFHx\_rr model only has a jet-like outflow in the north direction.

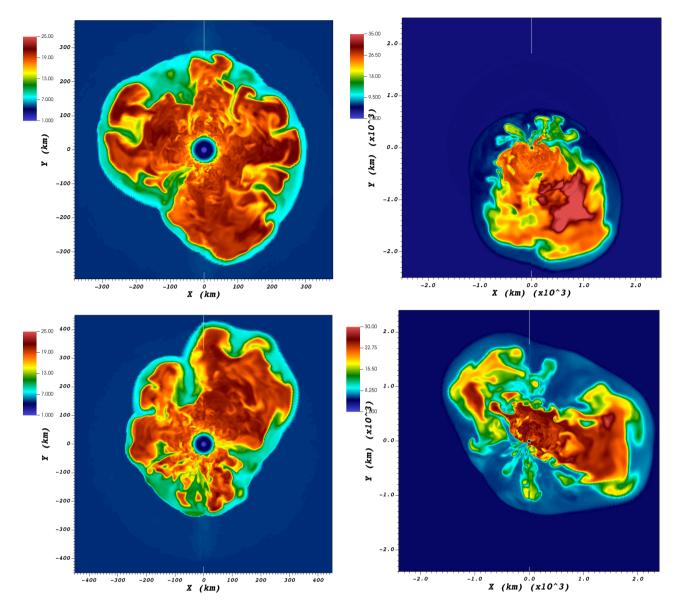
For the lunar detector, we use the conservative noise curve from Jani & Loeb (2020). Due to our short duration simulations, we consider a minimum frequency of 2 Hz.

The results are shown in Table 2. We show the frequency at which the gravitational-wave amplitude peaks. This is because the gravitational-wave detectors sensitivity is very frequency-dependent, and the central frequency is also measured by low-latency gravitational-wave unmodelled searches. For models SFHo\_nr, SFHx\_rr, and SFHx\_nr, the gravitational-wave amplitude peaks shortly after shock revival, and the frequency at which the peak emission occurs varies by a few hundred Hz depending on the orientation angle, which is similar to our previous models. However, model SFHo\_rr is different, as the gravitational-wave signal is fairly uniform in amplitude for the duration of the entire signal, resulting in a much larger variance in the peak frequency. This is similar to, for example, some models in Bugli et al. (2022). The frequency along the

f/g-mode at which the gravitational-wave emission peaks can vary a lot between different CCSN simulation codes, as well as within our own simulations.

For the Advanced LIGO detector, we show the maximum detection distance for the matter component only, as the neutrino component of the signal is of too low frequency to be detectable in Advanced LIGO. The non-rotating models distance varies by about 5 kpc depending on the source orientation. However, for all orientations, the signals could be detected throughout our Galaxy. The rotating models can be detected out to  $\sim 100 \ \rm kpc$  for SFHx\_rr and 130 kpc for SFHo\_rr. The detectable distances for the rotating models have a larger difference at different source orientations than the non-rotating models.

For the Einstein Telescope, the maximum detection distances are above a Mpc for the rotating models, and a few hundred kpc for the non-rotating models. The detection distances increase by as much as a few hundred kpc when the neutrino component of the gravitational-



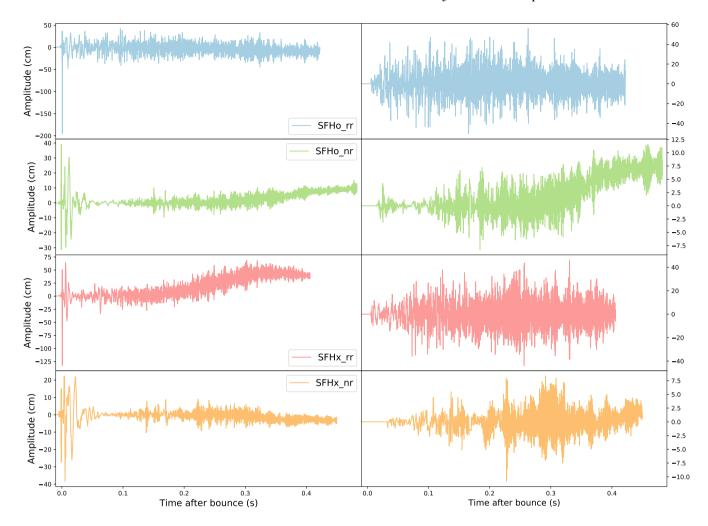
**Figure 4.** The entropy on 2D meridional slices for the non-rotating models at 200 ms after bounce (left) and 400 ms after bounce (right). The top panels show model SFHo\_nr, and the bottom panels show model SFHx\_nr. Model SFHo\_nr develops a rather unipolar explosion, whereas model SFHx\_nr falls between a unipolar and bipolar explosion geometry.

wave signal is included. This shows that including the gravitational waves due to the asymmetric neutrino emission is important for building an accurate science case for the detection of CCSNe in Einstein Telescope.

For a gravitational-wave detector on the moon, SFHo\_rr can be detected out to  $\sim 3\, \text{Mpc}$ , SFHo\_nr out to  $\sim 600\, \text{kpc}$ , SFHx\_rr out to  $\sim 2\, \text{Mpc}$ , and SFHx\_nr out to  $\sim 600\, \text{kpc}$ . Due to the better low-frequency sensitivity on the moon, there is a much larger dependence on source orientation, with the detection distances for SFHx\_rr differing by over 1 Mpc for different source orientations, which shows that including multiple source orientations is important for detectability studies for CCSNe in low-frequency gravitational-wave detectors. This is certainly an underestimation of the actual maximum distance that we could detect CCSNe on the moon. This is because our waveforms are too short in duration, and can only go down to frequencies of 2 Hz, when the full frequency band of a moon detector goes down

to  $\sim 0.1\,\mathrm{Hz}$ . The amplitude at low frequencies would also grow further with a longer simulation time.

In Figure 10, we compare the detection distances for our new models in this paper to our models from our previous studies. We include a non-rotating low mass model he3.5 (Powell & Müller 2019), two typical non-rotating neutrino-driven explosions models s18 and y20 (Powell & Müller 2019, 2020), a rapidly rotating model with no magnetic fields model m39 (Powell & Müller 2020) and two models m39\_B12 and m39\_B10 both with rapid rotation and strong magnetic fields (Powell et al. 2023). We show the maximum detection distance in a single Advanced LIGO detector. There is a clear relationship between the explosion energy of the source and the gravitational-wave detectability. Our new models have comparable detection distances to previous models without magnetic fields. Typical CCSNe have explosion energies of  $10^{51}$  erg, but that energy is not reproduced in the majority of 3D CCSN simulations. As our rotating gravitational-



**Figure 5.** The time series of the gravitational-wave signal from matter for all models as measured for an observer at the equator ( $\theta = \phi = 90$ ). The left column shows the plus polarisation, and the right column shows the cross polarisation. The rapidly rotating models have higher gravitational-wave amplitudes. Some of the models have started to develop low-frequency tails before the end of the simulation time.

wave signals have energies closer to  $10^{51}$  erg, they may be more representative of the actual maximum detection distance for typical CCSNe in Advanced LIGO. A network of gravitational-wave detectors, and more complete waveforms, would further enhance the detection distances for CCSNe.

# 7 SIGNAL INTERPRETATION AND UNIVERSAL RELATIONS

Many groups have now formulated universal relations to describe the relationship between the gravitational-wave frequency of the modes and properties like the PNS mass, PNS radius and the shock radius (Torres-Forné et al. 2019; Sotani et al. 2021). These universal relations have been used in gravitational-wave studies for the purpose of gravitational-wave signal interpretation (Powell & Müller 2022; Bruel et al. 2023). However, the current universal relations do not account for rotation or magnetic fields. They also do not account for the different possible physical mechanisms responsible for the gravitational waves (Mezzacappa et al. 2023), which we have not investigated in this study.

To see how well our models fit the current proposed universal

relations, we plot the predicted frequency for the  $2g^2$  mode from Torres-Forné et al. (2019), and we also try the universal relation from Sotani et al. (2021). The universal relation from Sotani et al. (2021) is given by,

$$f/kHz = -1.410 - 0.443 \ln x + 9.337x - 6.714x^2$$
 (8)

where x is given by

$$x = \left(\frac{M_{\rm PNS}}{1.4 M_{\odot}}\right)^{1/2} \left(\frac{R_{\rm PNS}}{10 \,\mathrm{km}}\right)^{-3/2},\tag{9}$$

where  $M_{\rm PNS}$  is the PNS mass, and  $R_{\rm PNS}$  is the PNS radius. The universal relation for the  $2g^2$  mode from Torres-Forné et al. (2019) is given by the form,

$$f = 5.88x - 86.2x^2 + 4.67x^3 \tag{10}$$

where x is given by

$$x = \frac{M_{\text{PNS}}}{R_{\text{PNS}}^2}.$$
 (11)

Our fit to the universal relations is shown in Figure 11, where we defined the PNS radius as the radius where the density is  $10^{11}$  g cm<sup>-3</sup>. We find that both of the universal relations provide a reasonable fit

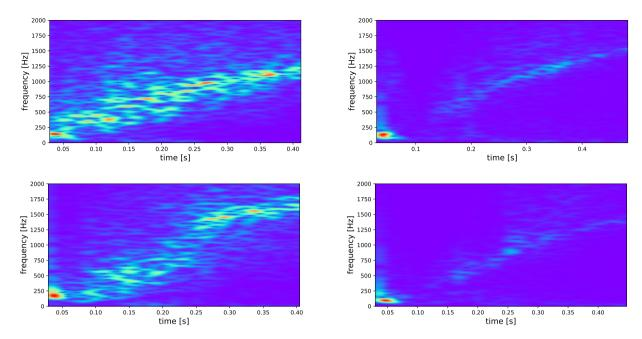


Figure 6. Spectrograms of  $h_+ + h_\times$  for all our gravitational-wave signals. The top left panel shows model SFHo\_rr, the top right panel shows model SFHo\_nr, the bottom left panel shows model SFHx\_rr, and the bottom right panel shows model SFHx\_nr. The non-rotating models show some low frequency gravitational-wave emission from the SASI before shock revival time. All models reach high frequencies of above 1000 Hz before the end of the simulation. Model SFHx\_rr reaches higher frequencies due to its smaller PNS radius.

to our models, even when the model is rapidly rotating, although this is more difficult to see in the non-rotating spectrograms, as they are dominated by the 2D prompt convection. The universal relation from Torres-Forné et al. (2019) predicts a higher frequency than the relation from Sotani et al. (2021).

Note, however, that the frequencies computed in the pseudo-Newtonian approximation used in our simulations will be systematically too high. The relations may thus provide a good description of the mode trajectory, perhaps after additional calibration. Our results show that some caution should be used when applying universal relations for the interpretation of the source properties from a real CCSN gravitational-wave detection.

To be able to use the universal relations to determine the source parameters of a CCSN, we need to be able to reconstruct the signal from the gravitational-wave data. Current searches for gravitational waves from CCSNe show that a high SNR of  $\sim 20$  is needed before the signal can be detected, and waveform reconstruction methods have needed a SNR of  $\sim 20$  for the reconstructed waveform to have a 50% overlap with the original waveform (Szczepańczyk et al. 2021; Raza et al. 2022). Therefore, there also needs to be improvements to CCSNe gravitational-wave searches and waveform reconstruction techniques for us to be able to confidently estimate the parameters of the source when a real CCSN gravitational-wave signal occurs.

### **8 CONCLUSIONS**

In recent years, there has been a significant increase in the number of long-duration 3D simulations of gravitational waves from typical CC-SNe with no rotation and no magnetic fields. The gravitational-wave emission for neutrino-driven explosions still has some uncertainties, e.g., regarding signal amplitude, but the typical overall shape of the signal in the time-frequency space is well understood. However, there has only been a small number of gravitational-wave signals from 3D

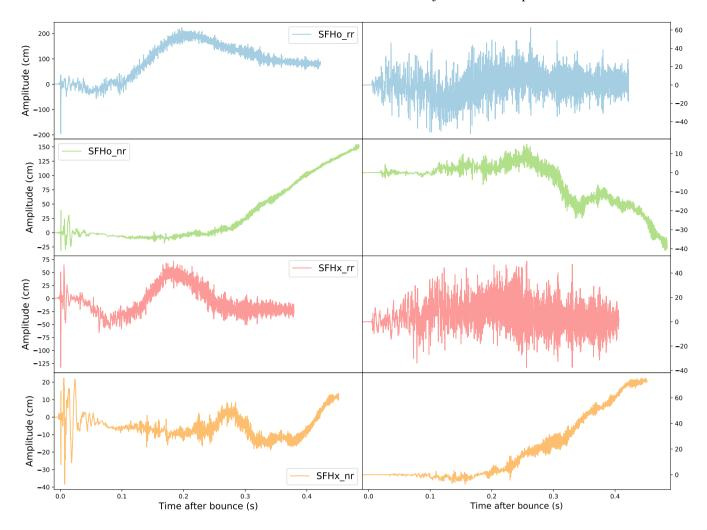
simulations that include magnetic fields and rotation that are continued well beyond the core-bounce phase. Therefore, in this paper, we performed four simulations of the explosions of a  $15\,M_\odot$  star with weak pre-collapse magnetic fields to determine the impact of the magnetic fields on the gravitational-wave signal. We included both rotating and non-rotating models and used two different EoS.

The end times of our simulations are between 0.42 s and 0.48 s after core bounce, which is long enough to capture the main f/g-mode and any gravitational-wave emission due to the SASI. We gave a brief discussion of the hydrodynamics that are relevant for understanding the gravitational-wave emission. The rotating models undergo shock revival at  $\sim 100$  ms post bounce, and the non-rotating models undergo shock revival at  $\sim 200$  ms post bounce. The observed explosion energies are similar to those observed in models with no magnetic fields, showing that our weak magnetic fields did not have a big impact on the explosion dynamics. The rotating models quickly form unstable jets.

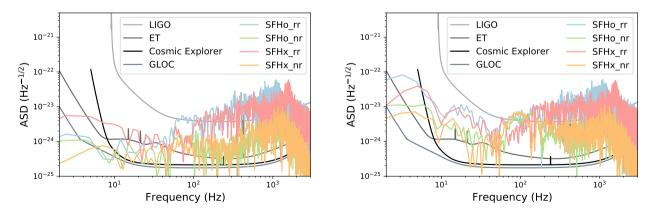
We also analysed the properties of the PNS, as the gravitational-wave frequency of the main f/g-mode is closely correlated with the PNS properties. We observe smaller PNS masses in rotating models, which is consistent with previous work. We have one model SFHx\_rr that has a smaller PNS radius than all the other models. This results in the gravitational-wave emission for that model reaching higher frequencies than the other three models.

The gravitational-wave amplitudes, and maximum detection distances are consistent with our previous models that do not include magnetic fields. Stronger magnetic fields would be needed for a CCSN to produce powerful gravitational-wave amplitudes from a magnetorotational explosion. The gravitational-wave frequencies are higher than in our previous neutrino-driven explosions, which is likely due to the simulation set up, but may also be partly due to the presence of the magnetic fields.

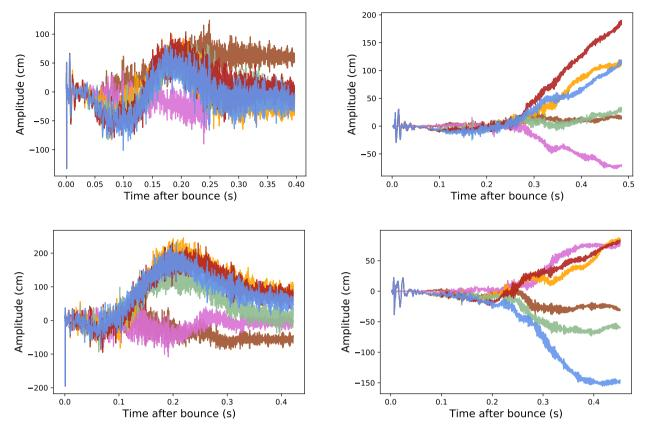
We also investigate the low-frequency gravitational-wave emission



**Figure 7.** The gravitational-wave amplitude time series from both matter and anisotropic neutrino emission. The left column shows the plus polarisation, and the right column shows the cross polarisation, both calculated at  $\theta = \phi = 90^{\circ}$  (equatorial observer). All models show a significant increase in amplitude at low frequencies (slow variations) compared to the matter signal due to the neutrino emission anisotropy.



**Figure 8.** The amplitude spectral density (ASD) of all models, as measured at a distance of 100 kpc, and the sensitivity curves of the LIGO, Einstein Telescope (ET), Cosmic Explorer and moon-based (GLOC) gravitational-wave detectors. The left panel shows the matter component only. The right panel shows the spectrum from the combined matter and neutrino signal. The gravitational wave spectrum from matter peaks at frequencies of above 1000 Hz, and the gravitational wave spectrum from asymmetric neutrino emission peaks below 10 Hz.



**Figure 9.** The gravitational-wave time series of all four models as measured at six different observer angles. (top left) The gravitational waves for model SFHo\_rr. (top right) The gravitational waves for model SFHo\_nr. (bottom left) The gravitational waves for model SFHx\_rr. (bottom right) The gravitational waves for model SFHx\_nr. The amplitude of the low-frequency gravitational-wave emission can vary significantly at different source angles.

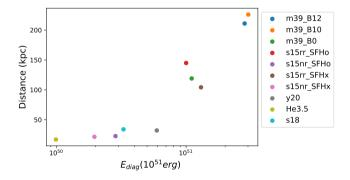


Figure 10. Maximum detection distance versus diagnostic explosion energy for our new models along with models from our previous studies (Powell & Müller 2019, 2020; Powell et al. 2023). The maximum detection distance for the models in this work are similar to those from previous neutrino-driven explosions simulated without magnetic fields.

due to both the asymmetric matter and the asymmetric emission of neutrinos. The low-frequency gravitational-wave emission from matter starts to grow to tens of cm in amplitude before the end of the simulation time, and would likely have reached a larger amplitude if we were able to continue the simulations for a longer duration. However, the gravitational waves due to the asymmetric emission of neutrinos have very high amplitudes, a few hundred cm at low-frequencies, by the end of the simulation time.

We investigated the impact of the low-frequency gravitationalwave emission on the detectability of CCSNe, as this aspect of the gravitational-wave signal is neglected in most detectability studies. We show that the gravitational-wave amplitude at low-frequencies can vary significantly at different source angles. The gravitational waves from the asymmetric emission of neutrinos has no impact on the detectability of CCSNe in Advanced LIGO, as it occurs below the frequency band of current gravitational-wave detectors. However, we find that including this aspect of the gravitational-wave emission can have a significant impact on the detectability of CCSNe in the next generation detector Einstein Telescope, which shows that it is important that future studies include this feature of the gravitational-wave emission when developing the science case for detecting CCSNe in next generation detectors. We also show that CCSNe are a promising source for a moon-based gravitational-wave detector, even if we cannot predict our gravitational-wave frequencies low enough to cover the entire moon detection band, due to the short duration of our simulations.

# ACKNOWLEDGEMENTS

Authors JP and BM are supported by the Australian Research Council (ARC) Centre of Excellence (CoE) for Gravitational Wave Discovery (OzGrav) project numbers CE170100004 and CE230100016. JP is

Model Name	Theta	Phi	LIGO(m) (kpc)	ET(m) (kpc)	ET(m+n) (kpc)	Moon(m+n) (kpc)	Frequency (Hz
SFHo_rr	0	0	136.4	1417.3	1760.6	3217.0	444
	180	0	128.1	1340.2	1401.3	3069.0	712
	90	0	136.7	1405.7	1467.0	3318.9	1115
	90	90	144.9	1508.3	1569.6	3543.1	680
	90	180	135.2	1402.3	1445.2	3179.8	999
	90	270	135.3	1409.2	1471.3	3321.2	793
SFHo_nr	0	0	17.8	171.9	185.8	468.2	1057
	180	0	17.9	173.0	231.1	602.9	1208
	90	0	21.7	210.2	267.3	742.8	1396
	90	90	22.5	219.7	259.9	692.5	1248
	90	180	21.8	211.8	274.4	686.4	1264
	90	270	23.0	226.1	260.1	703.7	970
SFHx_rr	0	0	83.0	862.6	937.6	937.6	1472
	180	0	90.7	947.6	962.8	2098.8	1472
	90	0	108.3	1125.0	1218.5	2835.1	1437
	90	90	105.7	1107.7	1226.0	2874.9	1570
	90	180	110.3	1159.4	1234.7	2760.6	1521
	90	270	108.9	1140.3	1252.3	2879.6	1640
SFHx_nr	0	0	19.2	190.7	233.9	608.2	1118
	180	0	16.2	160.4	239.5	633.9	1146
	90	0	17.8	179.8	211.2	560.6	1079
	90	90	21.4	220.7	259.5	680.7	876
	90	180	20.5	207.0	234.7	613.6	1149
	90	270	22.6	229.6	265.4	700.5	1153

Table 2. For each of our four simulations we show the model name, the six different source angles used, the maximum detection distances in LIGO for the matter component only, the Einstein Telescope for matter only (m) and matter plus neutrinos (m+n), the moon detector for both matter and neutrinos. For each source orientation, we also show the frequency where the gravitational-wave energy is highest. We define the maximum detectable distance as the distance required for an optimal SNR of 8.

supported by the ARC Discovery Early Career Researcher Award (DECRA) project number DE210101050. BM acknowledges supported by the ARC through Future Fellowship FT160100035 and Discovery Project DP240101786. We acknowledge computer time allocations from Astronomy Australia Limited's ASTAC scheme, the National Computational Merit Allocation Scheme (NCMAS), and from an Australasian Leadership Computing Grant. Some of this work was performed on the Gadi supercomputer with the assistance of resources and services from the National Computational Infrastructure (NCI), which is supported by the Australian Government, and through support by an Australasian Leadership Computing Grant. Some of this work was performed on the OzSTAR national facility at Swinburne University of Technology. OzSTAR is funded by Swinburne University of Technology and the National Collaborative Research Infrastructure Strategy (NCRIS).

#### DATA AVAILABILITY

The data from our simulations will be made available upon reasonable requests made to the authors.

## REFERENCES

Abbott B. P., et al., 2020, Phys. Rev. D, 101, 084002

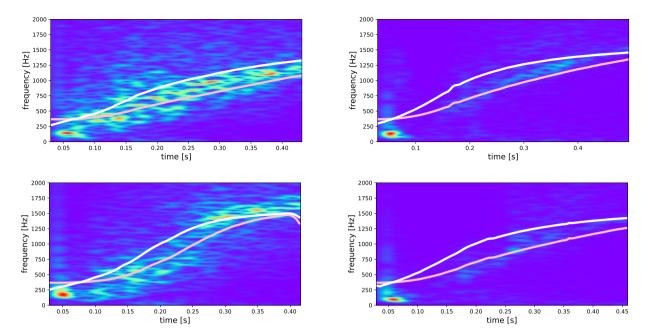
Abdikamalov E., Gossan S., DeMaio A. M., Ott C. D., 2014, Phys. Rev. D, 90, 044001

Abdikamalov E., Pagliaroli G., Radice D., 2020, arXiv e-prints, p. arXiv:2010.04356

Acernese F., et al., 2015, Classical and Quantum Gravity, 32, 024001 Ajith P., et al., 2024, arXiv e-prints, p. arXiv:2404.09181

Akutsu T., et al., 2021, Progress of Theoretical and Experimental Physics, 2021, 05A102

Aloy M. Á., Obergaulinger M., 2020, Monthly Notices of the Royal Astronomical Society, 500, 4365



**Figure 11.** The spectrograms of our gravitational-wave signals, as shown in Figure 6, with our models fit to the universal relation from Torres-Forné et al. (2019) in white, and Sotani et al. (2021) in pink. Both relations are a reasonably good fit for our models, even when the source is rapidly rotating. Top left is SFHo\_rr, top right is SFHo\_nr, bottom left is SFHx\_rr, and bottom right is SFHx\_nr.

```
Amaro-Seoane P., et al., 2017, arXiv e-prints, p. arXiv:1702.00786
                                                                               Iwamoto K., et al., 1998, Nature, 395, 672
Andresen H., Müller B., Müller E., Janka H. T., 2017, MNRAS, 468, 2032
                                                                               Jani K., Loeb A., 2020, arXiv e-prints, p. arXiv:2007.08550
Andresen H., Müller E., Janka H. T., Summa A., Gill K., Zanolin M., 2019,
                                                                               Jardine R., Powell J., Müller B., 2022, MNRAS, 510, 5535
    MNRAS, 486, 2238
                                                                               Kawamura S., et al., 2021, Progress of Theoretical and Experimental Physics,
                                                                                   2021, 05A105
Astone P., Cerdá-Durán P., Di Palma I., Drago M., Muciaccia F., Palomba C.,
    Ricci F., 2018, Phys. Rev. D, 98, 122002
                                                                               Kuroda T., Kotake K., Hayama K., Takiwaki T., 2017, ApJ, 851, 62
Blanchet L., Damour T., Schaefer G., 1990, MNRAS, 242, 289
                                                                               Kuroda T., Arcones A., Takiwaki T., Kotake K., 2020, ApJ, 896, 102
Blondin J. M., Mezzacappa A., 2006, ApJ, 642, 401
                                                                               LIGO Scientific Collaboration et al., 2015, Classical and Quantum Gravity,
Blondin J. M., Mezzacappa A., DeMarino C., 2003, ApJ, 584, 971
                                                                                   32,074001
Bollig R., Yadav N., Kresse D., Janka H.-T., Müller B., Heger A., 2021, ApJ,
                                                                               Lentz E. J., et al., 2015, ApJ, 807, L31
                                                                               MacFadyen A. I., Woosley S. E., 1999, ApJ, 524, 262
    915, 28
Bruel T., et al., 2023, arXiv e-prints, p. arXiv:2301.10019
                                                                               Marek A., Janka H. T., Müller E., 2009a, A&A, 496, 475
Bugli M., Guilet J., Obergaulinger M., 2021, MNRAS, 507, 443
                                                                               Marek A., Janka H. T., Müller E., 2009b, A&A, 496, 475
Bugli M., Guilet J., Foglizzo T., Obergaulinger M., 2022, arXiv e-prints, p.
                                                                               Matsumoto J., Asahina Y., Takiwaki T., Kotake K., Takahashi H. R., 2022,
    arXiv:2210.05012
                                                                                   MNRAS, 516, 1752
Bugli M., Guilet J., Foglizzo T., Obergaulinger M., 2023, MNRAS, 520, 5622
                                                                               Matsumoto J., Takiwaki T., Kotake K., 2024, MNRAS, 528, L96
Burrows A., Vartanyan D., 2021, Nature, 589, 29
                                                                               Mezzacappa A., et al., 2020, Phys. Rev. D, 102, 023027
                                                                               Mezzacappa A., et al., 2023, Phys. Rev. D, 107, 043008
Burrows A., Radice D., Vartanyan D., Nagakura H., Skinner M. A., Dolence
    J. C., 2020, MNRAS, 491, 2715
                                                                               Miyoshi T., Kusano K., 2005, Journal of Computational Physics, 208, 315
Burrows A., Vartanyan D., Wang T., 2023, ApJ, 957, 68
                                                                               Morozova V., Radice D., Burrows A., Vartanyan D., 2018, ApJ, 861, 10
Dedner A., Kemm F., Kröner D., Munz C. D., Schnitzer T., Wesenberg M.,
                                                                               Mösta P., et al., 2014, ApJ, 785, L29
    2002, Journal of Computational Physics, 175, 645
                                                                               Mueller E., Janka H. T., 1997, A&A, 317, 140
Dimmelmeier H., Font J. A., Müller E., 2002, A&A, 393, 523
                                                                               Mukhopadhyay M., Cardona C., Lunardini C., 2021, arXiv e-prints, p.
Duncan R. C., Thompson C., 1992, ApJ, 392, L9
                                                                                   arXiv:2105.05862
Endeve E., Cardall C. Y., Budiardja R. D., Beck S. W., Bejnood A., Toedte
                                                                               Müller B., 2020, Living Reviews in Computational Astrophysics, 6, 3
    R. J., Mezzacappa A., Blondin J. M., 2012, ApJ, 751, 26
                                                                               Müller B., 2024, arXiv e-prints, p. arXiv:2403.18952
Epstein R., 1978, ApJ, 223, 1037
                                                                               Müller B., Janka H. T., 2015, MNRAS, 448, 2141
                                                                               Müller B., Varma V., 2020, MNRAS, 498, L109
Evans M., et al., 2021, arXiv e-prints, p. arXiv:2109.09882
Finn L. S., 1989, in Evans C. R., Finn L. S., Hobill D. W., eds, Frontiers in
                                                                               Müller B., Dimmelmeier H., Müller E., 2008, A&A, 489, 301
    Numerical Relativity. Cambridge University Press, Cambridge (UK), pp
                                                                               Müller E., Janka H. T., Wongwathanarat A., 2012a, A&A, 537, A63
    126-145
                                                                               Müller B., Janka H.-T., Marek A., 2012b, ApJ, 756, 84
Finn L. S., Evans C. R., 1990, ApJ, 351, 588
                                                                               Müller B., Janka H.-T., Marek A., 2013, ApJ, 766, 43
Foglizzo T., Galletti P., Scheck L., Janka H.-T., 2007, ApJ, 654, 1006
                                                                               Müller B., Melson T., Heger A., Janka H.-T., 2017, MNRAS, 472, 491
Gill K., 2024, arXiv e-prints, p. arXiv:2405.13211
                                                                               Murphy J. W., Ott C. D., Burrows A., 2009, ApJ, 707, 1173
Gurski K. F., 2004, SIAM Journal on Scientific Computing
                                                                               Obergaulinger M., Aloy M. Á., 2020, MNRAS, 492, 4613
Harms J., et al., 2021, ApJ, 910, 1
                                                                               Obergaulinger M., Aloy M. Á., 2021a, MNRAS, 503, 4942
Hild S., et al., 2011, Classical and Quantum Gravity, 28, 094013
                                                                               Obergaulinger M., Aloy M. Á., 2021b, MNRAS, 503, 4942
```

```
Obergaulinger M., Aloy M. Á., 2022, MNRAS, 512, 2489
Obergaulinger M., Janka H. T., Aloy M. A., 2014, MNRAS, 445, 3169
Pan K.-C., Liebendörfer M., Couch S. M., Thielemann F.-K., 2021, ApJ, 914,
    140
Powell J., Müller B., 2019, MNRAS, 487, 1178
Powell J., Müller B., 2020, MNRAS, 494, 4665
Powell J., Müller B., 2022, Phys. Rev. D, 105, 063018
Powell J., Müller B., Heger A., 2021, MNRAS, 503, 2108
Powell J., Müller B., Aguilera-Dena D. R., Langer N., 2023, MNRAS, 522,
Radice D., Morozova V., Burrows A., Vartanyan D., Nagakura H., 2019, ApJ,
    876, L9
Rampp M., Janka H. T., 2002, A&A, 396, 361
Raynaud R., Cerdá-Durán P., Guilet J., 2022, MNRAS, 509, 3410
Raza N., McIver J., Dálya G., Raffai P., 2022, Phys. Rev. D, 106, 063014
Reichert M., Obergaulinger M., Eichler M., Aloy M. Á., Arcones A., 2021,
    MNRAS,
Reichert M., Obergaulinger M., Aloy M. Á., Gabler M., Arcones A., Thiele-
    mann F. K., 2022, MNRAS,
Richardson C. J., Zanolin M., Andresen H., Szczepańczyk M. J., Gill K.,
    Wongwathanarat A., 2022, Phys. Rev. D, 105, 103008
Richers S., Ott C. D., Abdikamalov E., O'Connor E., Sullivan C., 2017, Phys.
    Rev. D, 95, 063019
Scheidegger S., Fischer T., Whitehouse S. C., Liebendörfer M., 2008, A&A,
    490, 231
Schneider F. R. N., Ohlmann S. T., Podsiadlowski P., Röpke F. K., Balbus
    S. A., Pakmor R., Springel V., 2019, Nature, 574, 211
Shibagaki S., Kuroda T., Kotake K., Takiwaki T., 2020, MNRAS, 493, L138
Shibagaki S., Kuroda T., Kotake K., Takiwaki T., Fischer T., 2024, MNRAS,
Sotani H., Takiwaki T., Togashi H., 2021, Phys. Rev. D, 104, 123009
Steiner A. W., Hempel M., Fischer T., 2013, ApJ, 774, 17
Szczepańczyk M. J., et al., 2021, Phys. Rev. D, 104, 102002
Szczepańczyk M. J., et al., 2023, arXiv e-prints, p. arXiv:2305.16146
Takiwaki T., Kotake K., 2018, MNRAS, 475, L91
Takiwaki T., Kotake K., Foglizzo T., 2021, MNRAS, 508, 966
Torres-Forné A., Cerdá-Durán P., Obergaulinger M., Müller B., Font J. A.,
    2019, Phys. Rev. Lett., 123, 051102
Usov V. V., 1992, Nature, 357, 472
Varma V., Müller B., 2023, MNRAS, 526, 5249
Varma V., Mueller B., Schneider F. R. N., 2022, arXiv e-prints, p.
    arXiv:2204.11009
Vartanyan D., Burrows A., Wang T., Coleman M. S. B., White C. J., 2023,
    Phys. Rev. D, 107, 103015
Winteler C., Käppeli R., Perego A., Arcones A., Vasset N., Nishimura N.,
    Liebendörfer M., Thielemann F. K., 2012, ApJ, 750, L22
Woosley S. E., Bloom J. S., 2006, ARA&A, 44, 507
Woosley S. E., Weaver T. A., 1995, ApJS, 101, 181
Yakunin K. N., et al., 2017, arXiv e-prints, p. arXiv:1701.07325
```

This paper has been typeset from a TEX/LATEX file prepared by the author.