On the edge-Erdős-Pósa property of walls

Henning Bruhn and Raphael Steck

July 24, 2023

Abstract

We show that walls of size at least 6×4 do not have the edge-Erdős-Pósa property.

1 Introduction

The Erdős-Pósa property provides a duality between packing and covering in graphs. We say that a class \mathcal{F} has the *edge-Erdős-Pósa property* if there exists a function $f : \mathbb{N} \to \mathbb{R}$ such that for every graph G and every integer k, there are k edge-disjoint subgraphs of G each isomorphic to some graph in \mathcal{F} or there is an edge set $X \subseteq E(G)$ of size at most f(k) meeting all subgraphs of G isomorphic to some graph in \mathcal{F} . In this article, we focus on graph classes that arise from taking minors. For a graph H, we define the set of H-expansions as $\mathcal{F}_H = \{G \mid H \text{ is a minor of } G\}$.

While for all non-planar graphs H, \mathcal{F}_H does not have the edge-Erdős-Pósa property (see for example [4]), there are only some very simple planar graphs for which \mathcal{F}_H is known to have the edge-Erdős-Pósa property such as long cycles [2] or K_4 [1]. For most planar graphs, it is open whether they have the edge-Erdős-Pósa property or not.

In this article, we show that

Theorem 1. For every wall B of size at least 6×4 , the class of B-expansions does not have the edge-Erdős-Pósa property.

1.1 Condensed Wall

The main gadget used for proving that walls do not have the edge-Erdős-Pósa property is a wall-like structure called *condensed wall* introduced by Bruhn et. al. [3], see Figure 1.

A condensed wall W of size $r \in \mathbb{N}$ is the graph consisting of the following:

- For every $j \in [r]$, let $P^j = u^j_{1,\ldots,u^j}_{2r}$ be a path of length 2r-1 and for $j \in \{0\} \cup [r]$, let z_j be a vertex. Moreover, let a, b be two further vertices.
- For every $i, j \in [r]$, add the edges $z_{j-1}u^{j}{}_{2i-1}, z_{j}u^{j}{}_{2i}, z_{i-1}z_{i}, au^{j}{}_{1}$ and $bu^{j}{}_{2r}$.

We define $c = z_0$ and $d = z_r$ and refer to

$$W_{i} = W[\{u^{j}_{1}, \ldots, u^{j}_{2r}, z_{j-1}, z_{i}\}]$$

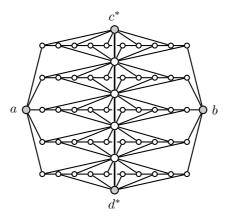


Figure 1: A condensed wall of size 5.

as the *j*-th layer of W. Note that the layers of W are precisely the blocks of $W - \{a, b\}$. We will refer to the vertices a, b quite often, and whenever we write a or b in this article, we refer to those vertices in a condensed wall. The vertices connecting the layers of W are $z_i, i \in \{0\} \cup [r]$, and we will call those bottleneck vertices. This includes the vertices c and d. The edges $z_{i-1}z_i, i \in [r]$ are called jump-edges.

For vertices a, b, c, d, an (a-b, c-d)-linkage is the vertex-disjoint union of an a-b-path with a c-d-path.

Lemma 2 (Bruhn et. al. [3]). There are no two edge-disjoint (a-b, c-d)-linkages in a condensed wall.

1.2 Modification of the condensed wall

A modified condensed wall is a condensed wall without jump-edges $z_{i-1}z_i$ for all $i \in [r]$. Throughout, let W be a condensed wall and let W^- be a modified condensed wall that does not contain jump-edges $z_{i-1}z_i$.

1.3 Definition of Walls

For $m, n \in \mathbb{N}$, an elementary grid of size $m \times n$ is a graph with vertices $v_{i,j}$ for all $i \in [m], j \in [n]$ and edges $v_{i,j}v_{i+1,j} \forall i \in [m-1], j \in [n]$ as well as $v_{i,j}v_{i,j+1} \forall i \in [m], j \in [n-1]$. A grid is a subdivision of an elementary grid.

A wall is the subcubic variant of a grid. We define an *elementary wall* as an elementary grid with every second vertical edge removed. That is, an elementary wall of size $m \times n$ is an elementary grid of size $m + 1 \times 2n + 2$ with every edge $v_{i,2j}v_{i+1,2j}$, $i \in [m]$, i is odd, $j \in [n + 1]$ and every edge $v_{i,2j-1}v_{i+1,2j-1}$, $i \in [m]$, i is even, $j \in [n + 1]$ being removed. Additionally, we remove all vertices of degree 1 and their incident edge. The i^{th} row of an elementary wall is the induced subgraph on $v_{i,1}, \ldots, v_{i,2n+2}$ for $i \in [m+1]$ (ignore the vertices that have been removed); this is a path. There are exactly n + 1 disjoint paths between the first row and the $(m + 1)^{\text{th}}$ row. These are the *columns* of an elementary wall. The *boundary* of an elementary wall is the union of the first and last row

together with the first and last column. The bricks of an elementary wall are its 6-cycles. (See Figure 2)

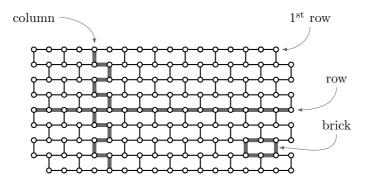


Figure 2: An elementary wall of size 8×8 .

A *wall* is defined as the subdivision of an elementary wall. The definition of rows, columns, boundary and bricks in an elementary wall carries over to a wall in a natural way (with some truncation of the first and last row and column). For brevity of notation, we define an n-wall as a wall of size at least $n \times n$.

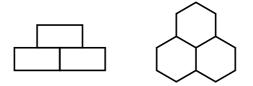


Figure 3: Three bricks that might be part of a wall. Left, you see a plain drawing with bricks in the form of rectangles. Right, you see the same part of a wall but with bricks in the form of honeycombs. In this article, we will draw walls as on the right side to underline symmetry.

When analyzing small parts of walls, we will not only count the number of bricks they contain, but also specify how the bricks are connected. To this end, we define B_1, B_2, \ldots, B_{10} to be subdivisions of the graphs shown in Figure 4.

2 Construction

For every graph G and every $r \in \mathbb{N}$, an r-fold G is a graph G' where every edge in G is replaced by r edge-disjoint paths of length 2.

Given a size f(2) of some hypothetical hitting set, we choose $r \in \mathbb{N}$ with r > f(2). Let B be a wall of size at least 6×4 . Note that for every wall, there are exactly two bricks which are adjacent to only two other bricks, while all others are adjacent to at least three bricks. We define the *body* of B to be the minimal subgraph of B that contains all bricks with at least three adjacent bricks in B. In other words, the body of B contains everything but the two less connected bricks in the corners of B.

In the body of B, we pick two edges e_1, e_2 on the outer face of B such that every e_1-e_2 path P in B is incident with at least 7 bricks of B aside from the

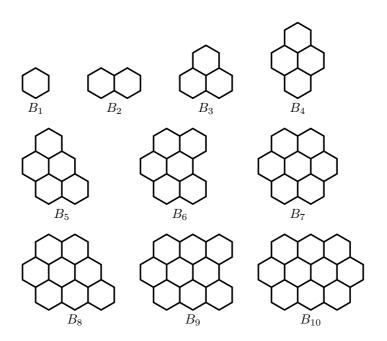


Figure 4: Up to isomorphism, these graphs are defined to be the only elementary B_n for $n \leq 10$.

ones containing e_1 or e_2 . This is possible since B has size at least 6×4 , so there are at least 16 bricks adjacent to the outer face of B.

Now we define G^* to be the graph consisting of the union of an *r*-fold $B - \{e_1, e_2\}$ and a condensed wall W of size r whose terminals a, b, c and d are identified with the endvertices of e_1 and e_2 such that a and b are incident with the same edge and every ac-path in $G^* - (W - \{a, b, c, d\})$ disconnects b from d in $G^* - (W - \{a, b, c, d\})$.

3 Results

3.1 Strategy

First we check that the construction of G^* does not allow for an edge hitting set of size less than r.

Lemma 3. For every set $F \subseteq E(G^*)$ with $|F| \leq r - 1$, $G^* - F$ contains a *B*-expansion.

Proof. By construction, $G^* - W^0$ contains an *r*-fold $B - \{e_1, e_2\}$, so $G^* - W^0 - F$ still contains an embedding of $B - \{e_1, e_2\}$. Furthermore, W - F contains an (a-b, c-d) linkage. Together, this yields a *B*-expansion in $G^* - F$.

This allows us to prove the first half of Theorem 1.

Proof. Let B be a wall of size 6×4 , and let G^* be as described above. By Lemma 3, there is no edge hitting set. We thus only have to show that there can be no two edge-disjoint embeddings of B in G^*

Now let U be an arbitrary embedding of B in G^* . Suppose we were able to show that U must contain an (a-b, c-d) linkage in W. By Lemma 2 there can be no two edge-disjoint linkages in W, implying there can be no two edge-disjoint embeddings U_1, U_2 of B in G^* . This implies that B does not have the edge-Erdős-Pósa property, which finishes our proof.

For the remainder of this chapter, let U be a fixed embedding of B in G^* . It remains to show that:

Lemma 4. U contains an (a-b, c-d) linkage in W.

3.2 Embedding Walls in a Heinlein Wall

To be able to control the embedding of U, we need to make sure that no large part of it can be embedded in W. To this end, we study which small walls are too large to fit in W. For our first lemmas, we will label some parts of a B_3 (see Figure 5). Let x be the unique vertex in B_3 whose neighbors (in an elementary wall) have degree 3. Let the other vertices with degree three be called w, y and z. Let the brick that is not incident with w be called C_1 . Let P_1, P_2 and P_3 be the yz-, zw- and wy-paths not crossing x.

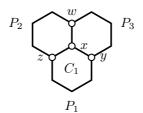


Figure 5: A B_3 with labels.

Lemma 5. For every B_3 in $W - \{a, b\}$, x is a bottleneck vertex.

Proof. Suppose x would not be a bottleneck vertex. Then x must be on the row R_i in some layer W_i , and thus x has only degree 3 in W. We observe that x is adjacent with a bottleneck vertex, say z_i . Therefore, one of the edges incident with x is also incident with z_i . Therefore, we can assume that one of w, y and z (say w) is identical to z_i or z_i lies on the wx-path not crossing y or z. In any case, z_i is not part of the brick C_1 .

As C_1 contains x and is a cycle, it must also contain z_{i-1} . Additionally, y and z lie on C_1 but cannot both be incident with z_i as otherwise there would be only one instead of three (or more) vertices between them. Say y is not incident with z_i . Then both neighbors of y on R_i lie on C_1 . But y also has a connection P_3 of length at least three to w that is internally disjoint from C_1 . However, P_3 may only contain the edge yz_i , which is too short.

We could directly apply Lemma 5 to see that a 5-brick wall B_5 cannot be embedded in $W - \{a, b\}$, because it would contain three different vertices that are a central vertex x in a B_3 , but there are only two bottleneck vertices in a layer of W. We will later see that we can even exclude a 4-brick wall B_4 , but for this we will need to see how a 3-brick wall B_3 can be embedded in $W - \{a, b\}$. **Lemma 6.** For all integers r and n, a condensed wall without jump-edges W^- of size r + n contains n edge-disjoint embeddings of B_3 in $W^- - \{a, b\}$, even with r edges being deleted.

Proof. Obviously, there still exist n complete layers of W^- . In each, we will place one B_3 as in Figure 6, so they are all edge-disjoint because the layers of W^- are.

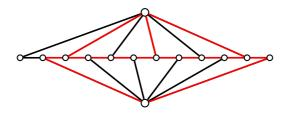


Figure 6: A B_3 in a layer of a modified condensed wall W^- without jump-edges.

Lemma 7. There exists no B_4 in $W - \{a, b\}$.

Proof. First, we focus on a fixed B_3 which is a subgraph of every B_4 . By Lemma 5, we know that x must be a bottleneck vertex, say z_{i-1} . As a wall is 2-connected, we conclude that the rest of B_3 must be in the same layer W_i of W as x. Where are w, y and z?

w, y and z could all lie on the row R_i of W_i . The outer two (say w and y) must then be connected via the path P_3 that uses z_i . This implies that P_1 and P_2 must be entirely contained in R_i . Now there is no connection between any two of P_1, P_2 and P_3 in $W_i - B_3$, which implies there can no B_4 in $W - \{a, b\}$ which contains a B_3 that is embedded as above.

The only alternative for a B_3 would be to use z_i for one of w, y and z, say w. But then z and y are still on R_i . As both bottleneck vertices are blocked, P_1 must be entirely contained in R_i , too. Now y and z separate P_1, P_2 and P_3 in R_i , so there cannot be any path connecting any two of them in $W - \{a, b\}$ without using z_{i-1} or z_i , which are blocked by x and w. Again, we conclude that there cannot be a B_4 .

Lemma 8. There exists no B_4 in W^- that contains a B_3 in $W - \{a, b\}$. The same holds true for a B_5 in W.

Proof. In the proof of Lemma 7, we have seen that there are only two possibilities to embed a B_3 in $W - \{a, b\}$. Let us start with the first one, i. e. w, y and z are all on the same row R_i , and P_3 connects w and y via z_i . Then there is no path between P_1 or P_2 and a vertex outside of R_i that does not cross B_3 , which implies W cannot contain a B_4 .

So let us assume w is identical to z_i instead. In $W^- - \{a, b\}$, the subdivision of edge 1 crosses R_i , so both y and z must be on the same side of it. But then B_3 can have only one path connecting it to a vertex outside of W_i via either u_1^i or u_{2r}^i , but two such connections would be needed to form an additional cycle and thus a B_4 . In W (instead of W^-), there can be both connections, but this only enables a B_4 and not a B_5 . The last lemma shows that no large wall can contain a B_3 in $W - \{a, b\}$. Next, we will see what happens for a B_2 .

Lemma 9. Every B_2 in $W - \{a, b\}$ that is part of a B_3 in W contains a bottleneck vertex as a vertex of degree 3.

Proof. As B_2 is 2-connected, B_2 must be contained in a single layer W_i of W. We start by labeling our B_2 as in Figure 7. Let C_1 and C_2 be the two bricks of B_2 , and let x and y be the vertices of degree 3. Let Q be the xy-path belonging to both C_1 and C_2 , and let P_1 be the xy-path which is unique to C_1 , while P_2 is the xy-path that lies only in C_2 . Finally, let P_3 be the path in $B_3 - B_2$ connecting P_1 and P_2 . Suppose x and y would both not be a bottleneck vertex. Then x and y lie both on the row R_i . Additionally, by Lemma 5, the B_3 cannot be entirely contained in $W - \{a, b\}$.

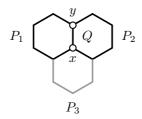


Figure 7: A B_2 with labels. The grey path P_3 belongs to the B_3 .

Case 1: Q contains no bottleneck vertex

Suppose Q would not contain a bottleneck vertex. Then Q is entirely contained in R_i . As x and y have degree 3 in B_2 , as is the maximum degree in R_i , every edge incident with x or y in W must also be used for B_2 . In particular, the paths P_1 and P_2 use the edges connecting x and y with z_{i-1} and z_i . From those bottleneck vertices, P_1 and P_2 must use an edge to R_i , and from there on they can only contain a path connecting them to x or y on R_i . Now the only possibilities to connect P_1 or P_2 to a vertex outside of W_i would be to use the bottleneck vertices, which are the first vertex on P_1 after x and y, or the very next vertex which they hit on the row, which comes second on P_1 and P_2 . However, none of P_1 and P_2 can have a connection via its third (or a later) vertex. Note that we counted the vertices for both P_1 and P_2 in the same order (e. g. clockwise).

When looking at how a B_2 can be extended to a B_3 , we notice that the first branch vertex of P_1 must be connected with the third branch vertex of P_2 , or vice versa. This is impossible as we observed above, a contradiction.

Case 2: Q contains a bottleneck vertex

Suppose Q would contain at least one bottleneck vertex, say z_i . As we required x and y not to be a bottleneck vertex, we conclude that z_i is an interior vertex of Q. Now P_1 and P_2 must connect x and y in W_i without using z_i . Therefore, one of them (say P_1) must be entirely contained in R_i . Furthermore, P_2 and Q separate P_1 from $W - W_i$. This implies B_2 cannot be extended to a B_3 , a contradiction.

Lemma 10. Let G be a subcubic subgraph of a condensed wall W that contains a B_2 in $W - \{a, b\}$ (which implies B_2 is contained in a single layer W_i of W). Then there are at most 3 disjoint paths in G connecting B_2 to $W - W_i$, and at most one of them may use a bottleneck vertex of W_i .

Proof. By Lemma 9, we know that B_2 must already contain one of the bottleneck vertex as a vertex of degree 3. As G is subcubic, this vertex cannot be used for a connection of B_2 to $W - W_i$. This leaves only one bottleneck vertex and a and b for such connections.

Definition 11. A B_1^2 is the union of two disjoint B_1 (H_1 , H_2), and two disjoint paths (P_1 , P_2) each connecting H_1 with H_2 , i.e. $B_1^2 := H_1 \cup H_2 \cup P_1 \cup P_2$.

Lemma 12. In a B_7 , let Q be a disjoint (and possibly empty) union of paths P in B_7 , such that all interior vertices of P have degree at most 2 in B_7 , and let P have only bottleneck vertices and at least one of a and b as endvertices. Then there is no embedding of $B_7 - Q$ in a condensed wall W.

Proof. Suppose $B_7 - Q$ would be in W. First, we notice that every B_2 in $B_7 - Q$ has at least four disjoint connections to $B_7 - B_2$. Therefore, we conclude with Lemma 10 that no B_2 can be contained in $W - \{a, b\}$.

Next, we observe that each of a and b can be only situated on at most two of the six outer bricks of B_7 . This implies $B_7 - \{a, b\} - Q$ contains at least two disjoint B_1 , call them H_1 and H_2 . Additionally, we can conclude that H_1 and H_2 were on opposite sides of B_7 , otherwise we would get a B_2 in $W - \{a, b\}$. Furthermore, H_1 and H_2 were connected by four disjoint paths in B_7 , meaning there are still at least two disjoint paths P_1 , P_2 connecting H_1 and H_2 in $B_7 - \{a, b\} - Q$. (Note that all paths in Q begin or end in either a or b.)

Now $U = H_1 \cup H_2 \cup P_1 \cup P_2$ is a B_1^2 in $W - \{a, b\}$. First, we notice that U is 2-connected, which implies that U is contained in a single layer W_i of W. Next, we observe that there are 6 connections of U to a and b in B_7 . Therefore, U must have 6 connecting vertices (i.e. bottleneck vertices or vertices adjacent to a or b). However, there can be at most 4 connecting vertices, a contradiction.

Lemma 13. For every $n, r \in \mathbb{N}$, in every condensed wall without jump-edges W^- of size $3 \cdot (n+r)$, there are n edge-disjoint B_6 in W^- , even with r edges of W^- being deleted.

Proof. Even with r edges of W^- being deleted, there are still at least n untouched edge-disjoint chunks of W^- that each contain three consecutive layers of W^- and which all have an edge to both a and b. In each of them, we can find a B_6 as in Figure 9.

Lemma 14. For every $n, r \in \mathbb{N}$, let G be the graph consisting of a condensed wall without jump-edges W^- of size $5 \cdot (n+r)$ and n+r edge-disjoint paths P (all internally disjoint from W) connecting c with d. Then there are n edge-disjoint B_7 in G, even with r edges of G being deleted.

Proof. Even with r edges of W^- being deleted, there are still at least n untouched edge-disjoint chunks of W^- that each contain five consecutive layers of W^- and which all have an edge to both a and b. In each of them, we can find a B_7^- (that only misses one $z_i - z_{j+1}$ -path) as in Figures 10 and 11. Clearly, we

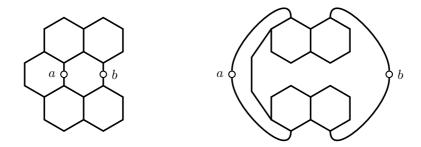


Figure 8: Left: A B_6 as we would like to embed it in a condensed wall, with positions of a and b. Right: An isomorphic graph that reflects our acutal embedding of B_6 in W^- as in Figure 9.

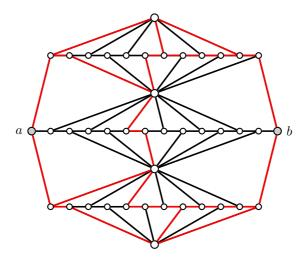


Figure 9: A B_6 in three layers of a modified condensed wall W^- (i.e. without jump-edges) of size 6. For more details on the embedding, see Figure 8.

can find edge-disjoint paths from each chunk to c and d in $W - \{a, b\}$, which together with a path P outside of W yields the desired $z_i - z_{j+1}$ -path. Together, they form n edge-disjoint B_7 .

Proposition 15. A condensed wall W (or its modified counterpart W^-) with some connections of its terminals cannot serve as a counterexample to prove that a B_7 does not have the edge-Erdős-Pósa property.

Proof. Let G be our counterexample graph, i. e. a condensed wall W (or its modified counterpart W^-) with some connections of its terminals. Let U be a B_7 in G. Let U_{out} be the subgraph of U in $G - (W - \{a, b\})$, while U_{in} is the subgraph of U in G. In Lemma 12, we have seen that a B_7 cannot be found in any condensed wall W. As a B_7 is 2-connected, we thus need at least two terminals of W to be connected outside of W. However, Lemma 14 shows that

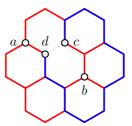


Figure 10: A B_7 as we embed it in Figure 11.

we must not connect c with d, as we would otherwise find arbitrarily many B_7 . This limits us to at most three connections, which in turn implies that U_{out} is connected.

If U_{out} has only 2 connections to W, then U_{out} only contains a single path with at least one of a and b as an endvertex. We can again conclude with Lemma 12 that we cannot find a B_7 in G. It remains to check what happens if U_{out} uses three connections, namely a, b and exactly one of c and d. Then U_{out} contains a single vertex v of degree 3 in B_7 and possibly some paths incident with it. This implies that there is no vertex of degree 3 in B_7 between a, b and v. Therefore, U_{out} is only incident with at most 4 of the outer bricks of B_7 , and those are adjacent to each other. This implies that there is a B_2 in $W - \{a, b\}$, a contradiction to Lemma 10.

3.3 Main Proof

Let us now come back to proving our main lemma.

Lemma 4. U contains an (a-b, c-d) linkage in W.

Proof. U can not be entirely contained in W due to Lemma 12. Cleary, it can not be entirely contained in $G^* - (W - \{a, b, c, d\})$ (the graph which contains all edges of G^* that are not in W) either, as there are two edges missing there. Therefore, U must have edges in both W and $G^* - (W - \{a, b, c, d\})$. This motivates the following definitions:

Let U_{in} be the subgraph of U in W, and let U_{out} be the subgraph of U in $G^* - (W - \{a, b, c, d\})$. Note that U_{in} and U_{out} are edge-disjoint, $U_{in} + U_{out} = U$ and the only vertices that can be shared by U_{in} and U_{out} are a, b, c and d. Therefore, we define a *connecting vertex* as a vertex of U that is incident with edges of both U_{in} and U_{out} .

Case 1: Every component of U_{in} contains at most three connecting vertices.

As U is 2-connected, every component of U_{in} must contain at least two connecting vertices. Of the body of U, one of U_{in} or U_{out} contains all but at most one vertex of degree 3 (the *large component*), while the other may only contain either one or two subgraphs of maximum degree 2 (i.e. paths) or a single subgraph with one single vertex of degree 3 and possibly some incident paths.

Suppose the large component is in W. Since B is a wall of size at least 6×4 , the body of B contains a B_{10} . (Actually, it is considerably larger, but a B_{10} will suffice to obtain a contradiction in this case.) If U_{out} only contains paths, we know by Lemma 12 that if every one of those paths has a or b as one endvertex,

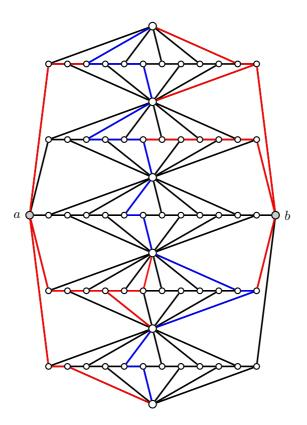


Figure 11: A B_7 of which all but one edge fit into a condensed wall of size 5. A schematic drawing of what is embedded here can be found in Figure 10.

we would not be able to embed a B_7 in $W \cup U_{out}$, lest there cannot be a B_{10} or the entire body of U in G^* . Therefore, we conclude that U_{out} must either contain a vertex of degree 3 or a cd-path (and possibly also an ab-path).

Next, we note that the eight outer bricks of the B_{10} are arranged in a cycle, which we call grand cycle. This grand cycle contains two disjoint cycles that are incident with all eight bricks of the grand cycle, which we call large cycles. U_{in} still contains most of this grand cycle, except for one or two small subgraphs as described above. Each vertex can be part of at most two bricks in the grand cycle. Additionally, it can be part of at most one of the large cycles.

If there is a vertex v of degree 3 or a cd-path P in U_{out} , $W - \{a, b\}$ still contains at least all but three vertices of degree 3 in the grand cycle and all the paths between them that are not incident with a missing vertex. This implies $W - \{a, b\}$ contains at least two bricks. If those are adjacent, there is a B_2 in $W - \{a, b\}$, a contradiction to Lemma 10. If every two bricks in $W - \{a, b\}$ are not adjacent, we have a look at how many bricks in $W - \{a, b\}$ are left. If there are exactly two, each of a, b and v (or P) must be incident with two bricks, and those bricks are pairwise different for each vertex. We conclude that we can still find a cycle in $W - \{a, b\}$ that is incident with all bricks of the grand cycle. Together with the two bricks in $W - \{a, b\}$, this yields a B_1^2 in $W - \{a, b\}$. As a B_1^2 is 2-connected, it is contained in a single layer of W. However, it has two disjoint connections to each of a, b and v (or P) in U, which means there must be six pairwise disjoint paths connecting B_1^2 with vertices outside of its layer, which is clearly not possible.

What happens if there are more than two bricks left in $W - \{a, b\}$? Then, as no two of them are adjacent, there are exactly three bricks in $W - \{a, b\}$ and exactly one of a, b and v (or P) lies between every two of them. Clearly, we can again find a B_1^2 in $W - \{a, b\}$ and arrive at a contradiction as we did above.

It remains to check what happens if the large component C is contained in U_{out} . We claim that if there is an embedding of C in $G^* - (W - \{a, b, c, d\})$, then there is also an embedding of C in the body of $G^* - (W - \{a, b, c, d\})$. We observe that no brick of C can be entirely contained in an arm of $G^* - (W - \{a, b, c, d\})$ by definition of the body. If there is a brick B_1 of C that is only partly contained in an arm of $G^* - (W - \{a, b, c, d\})$ by definition of the body. If there is a brick B_1 of C that is only partly contained in an arm of $G^* - (W - \{a, b, c, d\})$, then the other part of B_1 is contained in the body of $G^* - (W - \{a, b, c, d\})$. In particular, there is a path P (the border between body and arm) such that $B_1 \cup P$ is a B_2 . But of this B_2 exactly one brick is entirely contained in the arm while the other is entirely contained in the body of $G^* - (W - \{a, b, c, d\})$. Replacing B_1 with the latter and doing the same for all bricks of C that are not entirely contained in $G^* - (W - \{a, b, c, d\})$ yields an embedding of C in $G^* - (W - \{a, b, c, d\})$.

The body of $G^* - (W - \{a, b, c, d\})$ is missing two edges $(e_1 \text{ and } e_2)$, so the body of U cannot be entirely contained there. To see that connecting a or b with c or d would not help to embed the body of U, we count bricks. G^* misses e_1, e_2 , so it contains two bricks less than B. A cycle that uses exactly one new $\{a, b\} - \{c, d\}$ path would be incident with at least seven bricks, meaning the cycle can not constitute a new brick since every brick can only be incident with at most 6 other bricks. Now let K be a cycle that uses both new $\{a, b\} - \{c, d\}$ paths and is incident with at most 6 bricks. Then it is incident with all three bricks that are adjacent to the brick containing e_1 , and also incident with the three bricks adjacent to the brick containing e_2 . But those two groups of three bricks each are not adjacent to each other, which is impossible for the neighbourhood of a brick. We conclude that K may not constitute a new brick, either. We conclude that connecting a or b with c or d does not allow for an embedding the body of U.

Therefore, the only possibility is to add an a-b path and a c-d path in W. Those paths must be disjoint, as otherwise the two bricks repaired by using them would be adjacent, which is impossible since their neighbourhood is not. Thus U contains an a - b, c - d-linkage, which was what we wanted.

Case 2: There are exactly four connecting vertices in one component of U_{in} .

By definition, there can be at most four connecting vertices in total, so this case covers everything not handled in Case 1. In particular, both U_{in} and U_{out} are connected.

If U_{in} does not contain a single brick, it contains no cycle and is therefore a tree with exactly four leaves and exactly two vertices of degree 3. If U_{in} contains an a - b, c - d-linkage, there is nothing left to show. Otherwise, it looks as the red part in Figure 3.3.

To show that $G^* - W^0 + U_{in}$ does not contain an embedding of *B* in this case (see Figure 3.3), we count the bricks in the body of *B* again. Since G^* is missing e_1 and e_2 , its body is missing two bricks. We have seen before that no cycle that contains exactly one $\{a, b\}$ - $\{c, d\}$ path may constitute a new brick since it it incident with at least seven other bricks.

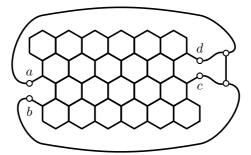


Figure 12: $G^* - W^0 + U_{in}$ when U_{in} contains neither a brick nor a linkage.

 $G^* - W^0 + U_{in}$ may contain exactly one new brick that contains an *a-b* path or a *c-d*-path in U_{in} . However, if there were two such bricks, they were adjacent to each other, which is impossible since their other neighbours are those bricks that were adjadent to the bricks containing e_1 and e_2 , respectively. This would imply that each of the two new bricks' neighbourhood would be disconnected, which is impossible. We conclude that the body of $G^* - W^0 + U_{in}$ contains one brick less than the body of B, a contradiction.

As U_{in} contains at least one brick, there is a cycle C in U_{in} that contains all bricks of U_{in} on its inner face. In particular, the four paths connecting a, b, cand d all end in C in pairwise different vertices v_a, v_b, v_c and v_d . If there is a $v_a v_b$ -path in C disjoint from v_c and v_d , then there is also a (disjoint) $v_c v_d$ -path in C disjoint from v_a and v_b . Together, they yield an a - b, c - d-linkage in W. We may therefore assume that every $v_a v_b$ -path on C is incident with v_c or v_d . This implies that out of the four paths connecting U_{in} and U_{out} , the two containing a and b do not lie next to each other, but instead alternate with the ones containing c and d.

Now we can study U_{out} . As U_{in} cannot contain a B_7 , there are some bricks left in U_{out} and four paths connecting it to U_{in} . The border to the outer face of the bricks in U_{out} forms a cycle C that is incident with all paths that connect U_{in} with U_{out} . Therefore, C must be incident with a, b, c and d in U_{out} . We have seen that the connecting paths containing a and b alternate with those containing c and d. Therefore, there must be an ac-path and a disjoint bd path in U_{out} . This is impossible by construction.

4 Discussion

In Theorem 1, we have seen that the expansions of every wall of size at least 6×4 do not have the edge-Erdős-Pósa property. Is 6×4 optimal?

When studying the proof of Lemma 4, one will notice that a size of 6×4 was only needed to get an easier argument for why adding an $\{a, b\}$ - $\{c, d\}$ path (that is, a path connecting vertices that are far away from each other) does not help to create new bricks. However, I believe that with a more careful argument (for example counting the neighbours of every brick), the same result can be obtained for smaller walls such as a B_{10} . In particular, you may have noticed that those parts of the proof of Lemma 4 that referred to embedding a large part of a wall into the Heinlein Wall already made do with a B_{10} . Can we do

even better?

In Proposition 15, we showed that a condensed wall cannot be used to prove that a B_7 does not have the edge-Erdős-Pósa property, even though it is not a minor of it as seen in Lemma 12. What about a B_8 or B_9 ? I believe that a Heinlein Wall cannot be used to prove that they do not have the edge-Erdős-Pósa property, either. I did not prove that, but I found evidence in the form of constructions that place most bricks of a B_8 or B_9 in a (modified) Heinlein Wall W^- while needing only one or two bricks outside of it with three or four connections to W^- .

Lemma 16. For every $n, r \in \mathbb{N}$, let G be the graph consisting of a Heinlein Wall without jump-edges W^- of size $3 \cdot (n+r)$ and a n+r-fold brick B_1 with three adjacent branch vertices being connected to d, b and c (in this order when counting clockwise) by n+r-fold paths (all internally disjoint from W, B_1 and each other). Then there are n edge-disjoint B_8 in G, even with r edges of G being deleted.

Proof. Even with r edges of G being deleted, there are still at least n untouched edge-disjoint chunks of W^- that each contain three consecutive layers of W^- and which all have an edge to both a and b. In each of them, we can find a B_8^- (that only misses one brick and three connecting paths) as in Figures 13 and 14. Clearly, we can find edge-disjoint paths from each chunk to c and d in $W^- - \{a, b\}$, which together with a brick and three connections outside of W^- yield the desired B_8 . Together, they form n edge-disjoint B_8 .

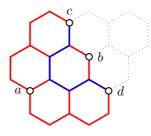


Figure 13: A B_8 as we embed it in Figure 14.

Lemma 17. For every $n, r \in \mathbb{N}$, let G be the graph consisting of a Heinlein Wall without jump-edges W^- of size $3 \cdot (n+r)$ and a n+r-fold B_2 with four branch vertices being connected to a, b, c and d by n-r-fold paths (all internally disjoint from W, B_2 and each other and such that a B_9 can be formed, see Figure 16). Then there are n edge-disjoint B_9 in G, even with r edges of G being deleted.

Proof. Even with r edges of G being deleted, there are still at least n untouched edge-disjoint chunks of W^- that each contain three consecutive layers of W^- and which all have an edge to both a and b. In each of them, we can find a B_9^- (that only misses two bricks and four connecting paths) as in Figures 15 and 16. Clearly, we can find edge-disjoint paths from each chunk to c and d in $W^- - \{a, b\}$, which together with two bricks and four connections outside of W^- yield the desired B_9 . Together, they form n edge-disjoint B_9 .

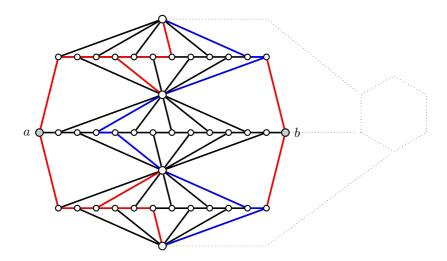


Figure 14: A B_8 embedded in three layers of a Heinlein Wall. A schematic drawing of what is embedded here can be found in Figure 13.

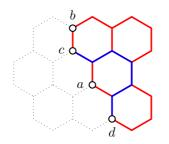


Figure 15: A B_9 as we embed it in Figure 16.

References

- Henning Bruhn and Matthias Heinlein, K₄-subdivisions have the edge-Erdős-Pósa property, SIAM Journal on Discrete Mathematics 35 (2021), no. 1, 392–430.
- [2] Henning Bruhn, Matthias Heinlein, and Felix Joos, Long cycles have the edge-Erdős-Pósa property, Combinatorica 39 (2019), 1–36.
- [3] Henning Bruhn, Matthias Heinlein, and Felix Joos, The edge-Erdős-Pósa property, Combinatorica 41 (2020), 147 – 173.
- [4] Jean-Florent Raymond and Dimitrios M. Thilikos, Recent techniques and results on the Erdős–Pósa property, Discrete Applied Mathematics 231 (2017), 25 – 43, Algorithmic Graph Theory on the Adriatic Coast.

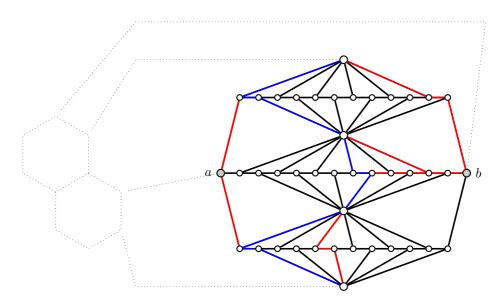


Figure 16: A B_9 embedded in three layers of a condensed wall. A schematic drawing of what is embedded here can be found in Figure 15.