Orthogonal signed-distance coordinates and vector calculus near evolving curves and surfaces

Eric W. Hester^{*} Geoffrey M. Vasil[†]

February 9, 2023

Abstract

We provide an elementary derivation of an orthogonal coordinate system for boundary layers around evolving smooth surfaces and curves based on the signed-distance function. We go beyond previous works on the signed-distance function and collate useful vector calculus identities for these coordinates. These results and provided code enable consistent accounting of geometric effects in the derivation of boundary layer asymptotics for a wide range of physical systems.

1 Introduction and Background

This paper develops a coordinate system for understanding the vicinities of smooth evolving surfaces and lines in three dimensions. In particular, we leverage the *signed-distance* function, as applied in level-set and related methods in [43, 41, 42, 13]. We believe we are the first to provide a complete elementary derivation of full vector calculus of this orthogonal coordinate system, which (e.g.) is essential to describing the vector Laplacian or advective derivative commonly arising in fluid mechanics.

Beginning with surfaces, Euler's investigations of principal curvatures [18] motivated a tremendous number of problems in mathematics, including Gauss' classic Theorema Egregium [21], Christoffel and his eponymous symbols [8], Ricci and Levi-Civita's tensor calculus [48], Darboux's trihedron [12], and Cartan's method of moving frames [7] and differential forms [6]. Carmo's textbook [14], or Spivak's monumental five-volume work [53] both provide good introductions to this vast field, including some of the histories. After understanding the interface, researchers examined neighbourhoods of surfaces, with Weyl's seminal paper, [58] calculating volumes of tubular neighbourhoods for statistical applications [33]. The importance and utility of these neighbourhoods spawned much subsequent research in their application to the analysis of partial differential equations [19, 51, 27, 25, 26].

Unfortunately, these powerful tools are also quite complex. The advanced state of modern differential geometry often inhibits physicists, engineers and newcomers from leveraging this understanding for tangible benefit. Many practitioners are often more familiar with Gibbs' vector calculus [59] and straightforward orthogonal coordinate transforms [2]. Notably, Prandtl founded fluid boundary-layer theory using mathematics reasonably familiar to modern applied-maths undergraduates [47]. Several early papers built on this work to investigate threedimensional boundary layers around general curved surfaces [34, 29, 40, 38, 54], spawning yet

^{*}Department of Mathematics, The University of California Los Angeles, Los Angeles, 90095, CA, USA

[†]School of Mathematics and Maxwell Institute for Mathematical Sciences, The University of Edinburgh, Edinburgh EH9 3JZ, United Kingdom

further research [49, 10, 17]. However, managing the complexity of Navier-Stokes equations in curvilinear coordinates requires judicious approximations [15, 35, 3, 32]. Moreover, the technical details can become byzantine, and mistakes can arise without a systematic bookkeeping method; with important terms dropped (e.g. equation 5a of [28]), or the assumption of coordinate systems which cannot exist (contradicting Dupin's theorem [17]). Only more recently has analysis of boundary layers in general geometries been made, beginning with arbitrary curves in the plane.

An early two-dimensional example of analysis of boundary layers in general geometries is [16]. These methods were gradually extended to properties of the signed-distance function in three dimensions [1]. Only very recently have applications to boundary layers for arbitrary objects begun [9, 22, 24, 23]. However, even these most recent analyses lack three key features:

- 1. A straightforward procedure to calculate arbitrary tensor calculus quantities (with some progress made in [31]).
- 2. Consideration of evolving geometries (as was done for melting and dissolving phase field models in [30]).
- 3. A description of neighbourhoods of curves (as would arise from the intersection of smooth surfaces or at contact lines for multiphase problems in three dimensions).

On the last point, we note that the differential geometry of curves boasts a similarly esteemed history, beginning with Frenet [20] and Serret's [50] derivations of the Frenet-Serret formulas for describing geometric invariants of curves. But (as we show in section 3.1), this convenient basis for the geometry of curves does not generate an orthogonal coordinate system (unlike the principle curvature basis for surfaces). Instead, by offsetting the torsion of the frame with a counter-rotation, it is possible to derive *relatively parallel adapted frames* [5], which we build on to generate an orthogonal coordinate system in the curve neighbourhood. This insight was also explored in [11] for generalised Cahn-Hilliard equations and [44, 45] for boundary-layer equations for slender fluid jets. The latter work was unfairly criticised in [52], which failed to recognise the role of rotation in ensuring orthogonality of the coordinates. However these analyses while impressive did not provide a complete derivation suitable for arbitrary vector calculus quantities.

We aim to strike a balance between generality and simplicity. We go beyond common treatments of the signed-distance function [25, 26, 39] to develop concise expressions of key differential operators (divergence, gradient, curl, scalar and vector Laplacian, and Cartesian partial time derivatives) without approximation. At the same time, we do not invoke advanced differential geometry, exploiting only the well-known vector calculus. Our goal is concreteness. Only with all relevant terms manifest can each contribution be evaluated (e.g.) its appropriate asymptotic order in a complex boundary-layer calculation. Moreover, we have previously made gains by computer-algebra automation of high-order perturbation expansions [31, 30]. Inputting various formulae into a computer system requires separating all features related to the signed-distance function from all other differential-geometric aspects.

We first discuss the basic properties of the signed-distance function in section 2.1 before revisiting standard surface differential geometry in section 2.2. We then reproduce previous results on the differential geometry of signed-distance coordinates [26, sec. 14.6] in section 2.3 before collating a suite of new vector calculus identities in sections 2.4 and 2.5. We then provide asymptotic expansions of these operators valid for thin boundary layers in section 2.6. In section 3, we apply the same coordinate system to understand the vicinities of smooth evolving curves in space. We recapitulate the Frenet-Serret frame in section 3.1 before showing how to rotate this frame to generate orthogonal coordinates section 3.2 (building on [5]), deriving new vector calculus identities in sections 3.3 and 3.4, and providing asymptotic expansions in section 3.5.

2 Signed-distance coordinates for surfaces

2.1 The signed-distance function

We consider a smooth manifold, S, embedded within three-dimensional Euclidean space. We can locally parameterise the surface points $p(s) \in S \subset \mathbb{R}^3$ with surface coordinates $s = (s_1, s_2) \in \mathbb{R}^2$. We relate points in space to the surface S using the signed-distance.

Definition 2.1. The signed-distance function, σ , of a surface S is the minimum distance of a point $x \in \mathbb{R}^3$ to a point $p \in S$, with sign according to whether it is inside (-) or outside (+) the surface.

$$\sigma(x) = \pm \min_{p \in S} \|x - p\|.$$
(1)

Proposition 2.1. The change of coordinates formula from Cartesian to signed-distance coordinates is

$$x = p(s) + \sigma \,\widehat{n}(p(s)),\tag{2}$$

where \hat{n} is the unit normal to S. This transformation is one-to-one sufficiently close to the surface

Proof. Every smooth surface admits a smooth tubular neighbourhood of some thickness ([14] chapter 2.7). We have a smooth minimisation problem for the signed distance within a neighbourhood of p(s). Solving the equivalent minimisation problem for $||x - p||^2$ we find that at a minimum

$$(x-p)\cdot\partial_s p = 0.$$

The Jacobian of the surface mapping $\partial_s p$ returns vectors in the tangent space. The difference vector (x-p) is therefore parallel to the unit surface normal \hat{n} with magnitude σ .

This curvilinear coordinate system affects all vector calculus operations, which we develop in stages.

Proposition 2.2. The partial derivatives with respect to the signed distance and surface coordinates are

$$\frac{\partial}{\partial \sigma} = \hat{n} \cdot \nabla, \qquad \qquad \frac{\partial}{\partial s_i} = \frac{\partial p}{\partial s_i} \cdot (I + \sigma \,\nabla_{\!\!\perp} \hat{n}) \cdot \nabla. \tag{3}$$

Proof. By a straightforward application of the chain rule, $\frac{\partial}{\partial \sigma} = \frac{\partial x}{\partial \sigma} \cdot \nabla$. For the tangential derivatives, $\frac{\partial \hat{n}}{\partial s_i} = \frac{\partial p}{\partial s_i} \cdot \frac{\partial \hat{n}}{\partial p} = \frac{\partial p}{\partial s_i} \cdot \nabla_{\perp} \hat{n}$, where ∇_{\perp} is the surface gradient, defined in the next section.

The normal derivative is straightforward, but the tangential derivatives contain scaling factors. To understand them, we first revisit calculus on the manifold in section 2.2, then probe the normal on the manifold in section 2.3, and finally determine the scaling factor off the manifold in section 2.4. With these identities in hand (also see [26, section 14.6]), we then derive a suite of new vector calculus identities in sections 2.4 and 2.5.

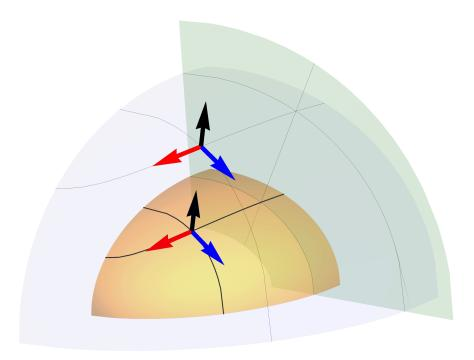


Figure 1: The signed-distance function coordinate system. The orange surface is one octant of an ellipsoid with semimajor axes $1, \sqrt{2}$, and 2, in orange. Orthogonal ellipsoidal coordinates, $s = (s_1, s_2)$, parameterise the surface with two coordinate lines in black. At this surface point p(s), the unit tangent vectors \hat{t}_1, \hat{t}_2 (red, blue) give an orthogonal basis for the tangent space. A point off of the boundary $x(\sigma, s)$ connects to the surface by moving a distance σ in the normal direction $\hat{n}(s)$ from the closest point on the manifold p(s). The $\sigma = 1$ level set is shown in blue with corresponding basis vectors and surface coordinates. This level set is no longer ellipsoidal, but the defined coordinate system remains orthogonal and possesses the same directions of principal curvature \hat{t}_1, \hat{t}_2 as the $\sigma = 0$ surface.

2.2 Surface vector calculus

In preparation for analysing the surface normal in section 2.3, we quickly revisit some elementary differential geometry of surfaces in three dimensions. As before, around each point, we can use coordinates $s = (s_1, s_2)$, which map to points p(s) in Cartesian space. These induce a tangent vector basis,

$$t_i = \frac{\partial p}{\partial s_i}, \qquad \qquad t_i \cdot t_j \equiv g_{ij}, \qquad (4)$$

where the metric terms g_{ij} are inherited from the Euclidean dot product in space and are called the *first fundamental form*. The dot product also induces a dual covector basis

$$t^i = \nabla s_i, \qquad \qquad t_i \cdot \nabla s_j = \delta_{ij}. \tag{5}$$

Without loss of generality, we can specify that these coordinates are also orthogonal, and the tangent vector basis and cotangent vector basis are parallel, which allows us to define an orthonormal local vector basis

$$t_i = \frac{\partial p}{\partial s_i}, \qquad \qquad \widehat{t}_i = \frac{t_i}{|t_i|}, \qquad \qquad \nabla s_i = \frac{\widehat{t}_i}{|t_i|}. \tag{6}$$

Introducing a surface orthogonal coordinate system expedites many of the intermediate stages of calculations, but we express all eventual results in terms of general surface covariant derivatives. Orthogonal coordinate systems can experience singularities around umbilical points—points of equal curvature [4]. However, these points are isolated or are otherwise subsets of the sphere or plane. In all cases, it is possible to define an orthogonal coordinate patch around the point. And coordinate-invariant geometric operators (gradient etc.) are well defined at all points.

For orthogonal surface coordinates, the surface gradient is

$$\nabla_{\perp} = \nabla s_1 \frac{\partial}{\partial s_1} + \nabla s_2 \frac{\partial}{\partial s_2} = \frac{\hat{t}_1}{|t_1|} \frac{\partial}{\partial s_1} + \frac{\hat{t}_2}{|t_2|} \frac{\partial}{\partial s_2} = \hat{t}_1 \nabla_1 + \hat{t}_2 \nabla_2.$$
(7)

The first equality follows immediately from the chain rule, the second equality follows from the orthogonality of the tangent vectors, and the final equality defines useful rescaled derivative operators, normalised to the arc length of curves through the surface.

The area measure of the surface is

$$dA = |t_1||t_2| \, ds_1 \, ds_2. \tag{8}$$

In general, the area measure is the determinant of the surface Jacobian, which is equivalent to the norm of the cross product of the tangent vectors $dA = |t_1 \times t_2| ds_1 ds_2$. For orthogonal coordinates we have $|t_1 \times t_2| = |t_1||t_2|$.

The surface divergence of a vector $u_{\perp} = u_1 \hat{t}_1 + u_2 \hat{t}_2$ is

$$\nabla_{\perp} \cdot u_{\perp} = \frac{1}{|t_1||t_2|} \left(\frac{\partial}{\partial s_1} (|t_2|u_1) + \frac{\partial}{\partial s_2} (|t_1|u_2) \right).$$
(9)

The surface divergence is the adjoint of the surface gradient. For a smooth function f that vanishes on the boundary of a smooth set U,

$$\begin{split} \int_{U} u_{\perp} \cdot \nabla_{\perp} f \, dA &= \int_{U} \left[\frac{u_1}{|t_1|} \frac{\partial f}{\partial s_1} + \frac{u_2}{|t_2|} \frac{\partial f}{\partial s_2} \right] |t_1| |t_2| \, ds_1 \, ds_2, \\ &= -\int_{U} f \frac{1}{|t_1| |t_2|} \left(\frac{\partial}{\partial s_1} (|t_2| u_1) + \frac{\partial}{\partial s_2} (|t_1| u_2) \right) |t_1| |t_2| \, ds_1 \, ds_2, \\ &= -\int_{U} f \, \nabla_{\perp} \cdot u_{\perp} \, dA. \end{split}$$

2.3 Surface normal

We now examine standard properties of the normal to the manifold at $\sigma = 0$, defined by $\hat{n} = \hat{t}_1 \times \hat{t}_2$, also known as the *Gauss map*. The key reason for the utility of the signed distance is the following fact.

Proposition 2.3. The gradient of the signed-distance function is the unit normal of the closest point on the surface

$$\nabla \sigma = \hat{n}.\tag{10}$$

Moreover, this result lifts off the surface into some neighbourhood of \mathbb{R}^3 .

Proof. From eq. (2), we can express the signed distance as $\sigma = (x - p) \cdot \hat{n}$. We can then take the gradient of this relation to find

$$\nabla \sigma = (\nabla x) \cdot \hat{n} - (\nabla p) \cdot \hat{n} + (\nabla \hat{n}) \cdot (x - p),$$

= $I \cdot \hat{n} - (\nabla p) \cdot \hat{n} + \sigma(\nabla \hat{n}) \cdot \hat{n},$
= $\hat{n}.$

We emphasise that the contraction does not occur on the gradient and express this by enclosing it in parentheses and keeping it on the left of the dot product. The second term of the second equation is zero, as the gradient of the mapping must lie within the tangent space of the surface. That the final term of the second equation is zero follows from taking the gradient of the (unit) magnitude of the normal vector $\nabla(\hat{n} \cdot \hat{n}) = 2(\nabla \hat{n}) \cdot \hat{n} = 0$.

This implies that the normal is its own dual vector and is the key reason for the utility of the signed-distance function coordinate system. From this follows several important results.

Corollary 2.1. The gradient of the normal is the Hessian of the signed-distance function, which is a necessarily symmetric 2-tensor,

$$\nabla \hat{n} = \nabla \nabla \sigma. \tag{11}$$

Proof. The identity follows by taking the gradient of eq. (10). The symmetry of the Hessian is manifest in Cartesian coordinates. \Box

Corollary 2.2. The normal vector is a zero eigenvector of the normal gradient. Hence, the normal gradient of the normal vector is zero.

$$\partial_{\sigma} \hat{n} = 0. \tag{12}$$

This is, the normal trivially lifts off the surface into \mathbb{R}^3 .

Proof. The previously noted identity $(\nabla \hat{n}) \cdot \hat{n}$ implies that \hat{n} is a zero eigenvector of $\nabla \hat{n}$. The normal gradient's symmetry implies the normal vector's normal derivative is also zero $(\nabla \hat{n}) \cdot \hat{n} = (\hat{n} \cdot \nabla) \hat{n} = 0.$

Corollary 2.3. The remaining eigenvectors of the gradient of the unit normal lie within the tangent space of the surface and are orthogonal.

Proof. The existence of orthogonal eigenvectors and eigenvalues follows from the symmetry of the normal gradient and the spectral theorem for symmetric tensors. The remaining eigenvectors must be orthogonal to the \hat{n} , the zero eigenvector, and so lie within the tangent space. \Box

Definition 2.2. The surface gradient of the normal vector is the shape tensor -K. The eigenvectors of the shape tensor are the principal directions of curvature, and their eigenvalues are the (negative) principal curvatures.

$$\nabla_{\perp}\hat{n} = -K = -\kappa_1 \,\hat{t}_1 \otimes \hat{t}_1 - \kappa_2 \,\hat{t}_2 \otimes \hat{t}_2. \tag{13}$$

The orthonormal basis vectors $(\hat{n}, \hat{t}_1, \hat{t}_2)$ induced by this choice of coordinates is an example of a Darboux frame. Without loss of generality (except at isolated umbilic points), we can locally let the surface coordinates lie parallel to these eigenvectors, meaning the unit tangent vectors are the principal curvature directions.

2.4 Vector calculus in the boundary region

We can now calculate the gradient throughout all space.

Proposition 2.4. The gradient in signed-distance coordinates is

$$\nabla = \hat{n} \,\partial_{\sigma} + J^{-1} \cdot \nabla_{\perp}, \quad where \quad J = I - \sigma \, K. \tag{14}$$

Proof. This is a simple consequence of inverting eq. (3). If our surface coordinates are tangent to the principal curvature directions,

$$\frac{\partial x}{\partial s_i} = \frac{\partial p}{\partial s_i} \cdot (I - \sigma K) \cdot \nabla x = (1 - \sigma \kappa_i) |t_i| \hat{t}_i$$

Hence the principal tangent basis remains orthogonal off the surface (each scaled by $1 - \sigma \kappa_i$). The dual basis is, therefore, orthogonal and scaled by the inverse factor

$$\nabla s_i = \frac{1}{1 - \sigma \kappa_i} \frac{\widehat{t}_i}{|t_i|}$$

We then apply the chain rule using the dual basis, writing the curvature factors using J^{-1} .

Corollary 2.4. The Hessian of the signed distance is given everywhere by

$$\nabla \nabla \sigma = \nabla \hat{n} = -J^{-1}K. \tag{15}$$

Corollary 2.5. Principal directions of curvature do not vary in σ .

The gradient allows us to calculate all remaining vector calculus quantities. The basis vectors $(\hat{n}, \hat{t}_1, \hat{t}_2)$ are independent of σ , giving us a basis for vector fields u away from the boundary,

$$u = u_{\sigma} \,\widehat{n} + u_{\perp}, \quad \text{where} \quad u_{\perp} = u_1 \,\widehat{t}_1 + u_2 \,\widehat{t}_2.$$
 (16)

Remark 2.1. We note that the determinant of J is

$$|J| = 1 - 2\sigma \overline{K} + \sigma^2 |K|, \quad where \quad \overline{K} = \kappa_1 + \kappa_2 \quad and \quad |K| = \kappa_1 \kappa_2.$$
(17)

The mean and Gaussian curvature result from the respective trace and determinant, $\overline{K} = tr(K)/2$, $|K| = \det(K)$.

Proposition 2.5. The full volume measure dV is

$$dV = |J| \, d\sigma \, dA = |J||t_1||t_2| \, d\sigma \, ds_1 \, ds_2. \tag{18}$$

Proof. This follows simply from the triple product of the new tangent vectors,

$$dV = (\partial_{\sigma} x \cdot (\partial_{s_1} x \times \partial_{s_2} x)) \, d\sigma \, ds_1 \, ds_2,$$

= $|t_1||t_2|(1 - \sigma \kappa_1)(1 - \sigma \kappa_2)\widehat{n} \cdot (\widehat{t}_1 \times \widehat{t}_2) \, d\sigma \, ds_1 \, ds_2,$
= $|J|d\sigma \, dA.$

Proposition 2.6. The volume divergence is

$$\nabla \cdot u = \frac{\partial_{\sigma}(|J|u_{\sigma})}{|J|} + \frac{\nabla_{\perp} \cdot (\widehat{J} u_{\perp})}{|J|}, \qquad (19)$$

where we have defined for convenience the adjugate matrices

$$\widehat{J} = |J|J^{-1} = I - \sigma \widehat{K} \qquad \qquad \widehat{K} = |K|K^{-1} = \kappa_2 \,\widehat{t}_1 \otimes \widehat{t}_1 + \kappa_1 \,\widehat{t}_2 \otimes \widehat{t}_2, \tag{20}$$

which (in two dimensions) swap the principal curvatures of the shape operator.

Proof. The proof is analogous to the integration by parts method for the surface divergence. \Box Corollary 2.6. The scalar Laplacian is the divergence of a scalar gradient

$$\nabla^2 f = \frac{\partial_\sigma(|J|\partial_\sigma f)}{|J|} + \frac{\nabla_\perp \cdot (\widehat{J}J^{-1}\nabla_\perp f)}{|J|}.$$
(21)

Corollary 2.7. The curl is

$$\nabla \times u = -\widehat{n} \frac{\nabla_{\perp} \cdot (\widehat{J}u^{\perp})}{|J|} + \widehat{J}^{-1} (\partial_{\sigma} (\widehat{J}u^{\perp}) - \nabla^{\perp} u_{\sigma}), \qquad (22)$$

where for convenience, we define rotated quantities as

$$\nabla^{\perp} = \hat{n} \times \nabla_{\perp}, \qquad \qquad u^{\perp} = \hat{n} \times u_{\perp}, \qquad (23)$$

which satisfies the useful identities

$$\nabla^{\perp} \cdot \nabla_{\perp} = \nabla_{\perp} \cdot \nabla^{\perp} = 0, \qquad \qquad u^{\perp} \cdot u_{\perp} = u_{\perp} \cdot u^{\perp} = 0, \qquad (24)$$

$$\widehat{n} \times (Ju_{\perp}) = \widehat{J}u^{\perp}, \qquad \qquad \widehat{n} \times u^{\perp} = -u_{\perp}.$$
 (25)

Proof. This follows from the fact that the curl is the unique operator (up to sign) satisfying $\nabla \cdot \nabla \times = \nabla \times \nabla = 0.$

Corollary 2.8. The vector Laplacian is

$$\nabla^2 u = \widehat{n} \left[\partial_\sigma \left(\frac{\partial_\sigma (|J|u_\sigma) + \nabla_\perp \cdot (\widehat{J}u_\perp)}{|J|} \right) - \frac{\nabla_\perp \cdot (\widehat{J}J^{-1}(\partial_\sigma (Ju_\perp) - \nabla_\perp u_\sigma))}{|J|} \right]$$
(26)
+ $\widehat{J}^{-1} \partial_\sigma \left(\widehat{J}J^{-1}(\partial_\sigma (Ju_\perp) - \nabla_\perp u_\sigma) \right) + J^{-1} \nabla_\perp \left(\frac{\partial_\sigma (|J|u_\sigma)}{|J|} \right) + \Delta_\perp u_\perp,$

where we define the vector surface Laplace operator,

$$\Delta_{\perp} u_{\perp} = J^{-1} \nabla_{\perp} \left(\frac{\nabla_{\perp} \cdot (\widehat{J} u_{\perp})}{|J|} \right) + \widehat{J}^{-1} \nabla^{\perp} \left(\frac{\nabla^{\perp} \cdot (J u_{\perp})}{|J|} \right).$$
(27)

Proof. This is a straightforward application of the identity $\nabla^2 u = -\nabla \times \nabla \times u + \nabla(\nabla \cdot u)$. \Box Corollary 2.9. The divergence-free vector Laplacian of incompressible hydrodynamics is

$$-\nabla \times \nabla \times u = \frac{\widehat{n}}{|J|} \left[-\nabla_{\perp} \cdot \left(\widehat{J} J^{-1} (\partial_{\sigma} (J u_{\perp}) - \nabla_{\perp} u_{\sigma}) \right) + \widehat{J}^{-1} \partial_{\sigma} \left(\widehat{J} J^{-1} (\partial_{\sigma} (J u_{\perp}) - \nabla_{\perp} u_{\sigma}) \right) + \widehat{J}^{-1} \nabla^{\perp} \left(\frac{\nabla^{\perp} \cdot (J u_{\perp})}{|J|} \right).$$

$$(28)$$

Proposition 2.7. The gradients of the basis vectors are

$$\nabla \hat{n} = J^{-1} \cdot \nabla_{\perp} \hat{n}, \qquad \qquad \nabla \hat{t}_i = J^{-1} \cdot \nabla_{\perp} \hat{t}_i. \tag{29}$$

The surface gradients are

$$\nabla_{\perp}\widehat{n} = -\kappa_1 \,\widehat{t}_1 \otimes \widehat{t}_1 - \kappa_2 \,\widehat{t}_2 \otimes \widehat{t}_2, \qquad \nabla_{\perp}\widehat{t}_i = \kappa_i \,\widehat{t}_i \otimes \widehat{n} + \mathcal{R}_i^{jk} \,\widehat{t}_j \otimes \widehat{t}_k, \qquad (30)$$

using Einstein summation convection for repeated raised and lowered indices. The Ricci rotation coefficients \mathcal{R}_i^{jk} are antisymmetric with two independent degrees of freedom

$$(\nabla_j \hat{t}_i) \cdot \hat{t}_k \equiv \mathcal{R}_i^{jk} = -\mathcal{R}_k^{ji}, \qquad \qquad \mathcal{R}_1^{12} = \omega_1, \qquad \qquad \mathcal{R}_2^{21} = -\omega_2. \tag{31}$$

Proof. As the vector basis is independent of σ (i.e. $\partial_{\sigma}\hat{n} = \partial_{\sigma}\hat{t}_i = 0$), the vector gradients are rescaled surface gradients. The antisymmetry of the Ricci rotation coefficients follows from the fact that the basis is orthonormal

$$\hat{n} \cdot \hat{t}_i = 0 \implies \nabla \hat{n} \cdot \hat{t}_i = -\nabla \hat{t}_i \cdot \hat{n}, \qquad \hat{t}_i \cdot \hat{t}_j = 0 \implies \nabla \hat{t}_i \cdot \hat{t}_j = -\nabla \hat{t}_j \cdot \hat{t}_i.$$

Corollary 2.10. The velocity vector gradient is

$$\nabla u = \hat{n} \otimes \left(\hat{n} \,\partial_{\sigma} u_{\sigma} + \partial_{\sigma} u_{\perp}\right) + J^{-1} \left(\left(\nabla_{\perp} u_{\sigma} + K u_{\perp}\right) \otimes \hat{n} + \left(\nabla_{\perp} u_{\perp} \cdot \Pi - u_{\sigma} K\right)\right). \tag{32}$$

where the surface projection tensor $\Pi = I - \hat{n} \otimes \hat{n}$.

Corollary 2.11. The convective derivative is

$$u \cdot \nabla u = \hat{n} \left(u_{\sigma} \partial_{\sigma} u_{\sigma} + u_{\perp} \cdot J^{-1} (\nabla_{\perp} u_{\sigma} + K u_{\perp}) \right) + u_{\sigma} \partial_{\sigma} u_{\perp} + u_{\perp} \cdot J^{-1} (\nabla_{\perp} u_{\perp} - K u_{\sigma}).$$
(33)

Corollary 2.12. The Hessian is

$$\begin{split} \nabla \nabla &= \widehat{n} \otimes \partial_{\sigma} (\widehat{n} \partial_{\sigma} + J^{-1} \cdot \nabla_{\perp}) + J^{-1} \cdot \nabla_{\perp} (\widehat{n} \partial_{\sigma} + J^{-1} \cdot \nabla_{\perp}), \\ &= \widehat{n} \otimes \widehat{n} \partial_{\sigma}^{2} + \widehat{n} \otimes \widehat{t}_{1} \left(\frac{\kappa_{1} \nabla_{1}}{(1 - \sigma \kappa_{1})^{2}} + \frac{\partial_{\sigma} \nabla_{1}}{1 - \sigma \kappa_{1}} \right) + \widehat{n} \otimes \widehat{t}_{2} \left(\frac{\kappa_{2} \nabla_{2}}{(1 - \sigma \kappa_{2})^{2}} + \frac{\partial_{\sigma} \nabla_{2}}{1 - \sigma \kappa_{2}} \right), \\ &+ \widehat{t}_{1} \otimes \widehat{t}_{1} \left(-\frac{\kappa_{1} \partial_{\sigma}}{1 - \sigma \kappa_{1}} + \frac{\nabla_{1} \nabla_{1}}{(1 - \sigma \kappa_{1})^{2}} - \frac{\omega_{1} \nabla_{2}}{|J|} + \frac{\sigma \nabla_{1} \kappa_{1} \nabla_{1}}{(1 - \sigma \kappa_{1})^{3}} \right), \\ &+ \widehat{t}_{1} \otimes \widehat{t}_{2} \left(\frac{\nabla_{1} \nabla_{2}}{|J|} + \frac{\omega_{1} \nabla_{1}}{(1 - \sigma \kappa_{1})^{2}} + \frac{\sigma \nabla_{1} \kappa_{2} \nabla_{2}}{|J|(1 - \sigma \kappa_{2})} \right), \\ &+ \widehat{t}_{1} \otimes \widehat{n} \left(\frac{\nabla_{1} \partial_{\sigma}}{1 - \sigma \kappa_{1}} + \frac{\kappa_{1} \nabla_{1}}{(1 - \sigma \kappa_{1})^{2}} \right), \\ &+ \widehat{t}_{2} \otimes \widehat{t}_{2} \left(-\frac{\kappa_{2} \partial_{\sigma}}{1 - \sigma \kappa_{2}} + \frac{\nabla_{2} \nabla_{2}}{(1 - \sigma \kappa_{2})^{2}} + \frac{\sigma \nabla_{2} \kappa_{1} \nabla_{1}}{|J|(1 - \sigma \kappa_{1})} \right), \\ &+ \widehat{t}_{2} \otimes \widehat{t}_{1} \left(\frac{\nabla_{2} \nabla_{1}}{|J|} - \frac{\omega_{2} \nabla_{2}}{(1 - \sigma \kappa_{2})^{2}} + \frac{\sigma \nabla_{2} \kappa_{1} \nabla_{1}}{|J|(1 - \sigma \kappa_{1})} \right), \\ &+ \widehat{t}_{2} \otimes \widehat{n} \left(\frac{\nabla_{2} \partial_{\sigma}}{1 - \sigma \kappa_{2}} + \frac{\kappa_{2} \nabla_{2}}{(1 - \sigma \kappa_{2})^{2}} \right). \end{split}$$

Proof. By definition, this identity follows from composing the gradient with itself.Corollary 2.13. The commutators of the derivatives are

$$[\partial_{\sigma}, \nabla_1] = 0, \tag{34}$$

$$[\partial_{\sigma}, \nabla_2] = 0, \tag{35}$$

$$\left[\nabla_1, \nabla_2\right] = -\frac{|J|}{(1 - \sigma\kappa_1)^2} \omega_1 \nabla_1 - \frac{|J|}{(1 - \sigma\kappa_2)^2} \omega_2 \nabla_2 + \sigma \left(\frac{\nabla_2 \kappa_1}{1 - \sigma\kappa_1} \nabla_1 - \frac{\nabla_1 \kappa_2}{1 - \sigma\kappa_2} \nabla_2\right).$$
(36)

Proof. These identities follow from enforcing symmetry of the Hessian in corollary 2.12. \Box Corollary 2.14. The surface divergence in terms of the rotation coefficients is

$$\nabla_{\perp} \cdot u_{\perp} = \operatorname{tr}(\nabla_{\perp} u_{\perp}) = \nabla_1 u_1 + \nabla_2 u_2 + \omega_2 u_1 - \omega_1 u_2.$$
(37)

Proof. This comes from the trace of the vector gradient, and the fact $\nabla_1 \log |t_2| = \omega_2$ and $\nabla_2 \log |t_1| = -\omega_1$, which follows from

$$\omega_2 \equiv (\nabla_2 t_1) \cdot t_2,$$

$$= \frac{1}{|t_2|^2} \frac{\partial}{\partial s_2} \left(\frac{t_1}{|t_1|}\right) \cdot t_2,$$

$$= \frac{1}{|t_2|^2|t_1|} \frac{\partial t_1}{\partial s_2} \cdot t_2 + 0,$$

$$= \frac{1}{|t_2|^2|t_1|} \frac{\partial t_2}{\partial s_1} \cdot t_2,$$

$$= \frac{1}{|t_2|} \nabla_1(|t_2|\hat{t}_2) \cdot \hat{t}_2,$$

$$= \nabla_1 \log |t_2| + 0.$$

The procedure is similar for ω_1 .

Corollary 2.15. The derivatives of the curvatures and rotation coefficients obey,

$$\nabla_2 \kappa_1 - \omega_1 (\kappa_1 - \kappa_2) = 0, \qquad (38)$$

$$\nabla_1 \kappa_2 - \omega_2(\kappa_1 - \kappa_2) = 0, \tag{39}$$

$$\nabla_1 \omega_2 - \nabla_2 \omega_1 + \omega_1^2 + \omega_2^2 = -\kappa_1 \kappa_2. \tag{40}$$

Proof. First, directly calculate the commutator of each basis vector at the surface ($\sigma = 0$) using eq. (31). Then, compare with the commutators given in eq. (36).

Remark 2.2. The first two identities are known as the Codazzi-Mainardi equations. The final identity is Gauss' Theorema Egregium—the Gaussian curvature can be defined using intrinsic geometric quantities.

This completes the required vector calculus for body-centred coordinates near a boundary.

2.5 Evolving surfaces

The covered identities provide straightforward tools for describing the spatial variation of quantities near boundaries. However, we will also consider problems in which the surface may change over time. This requires us to augment the time derivative operators. The full transformation between Cartesian coordinates (x, t) and signed-distance coordinates (s, σ, τ) is

$$x = p(s,\tau) + \sigma \,\widehat{n}(p(s,\tau)), \qquad t = \tau. \tag{41}$$

Remark 2.3. We emphasise that despite the equality of the time coordinates t and τ , the partial derivatives ∂_t and ∂_{τ} will not be equal in general.

Remark 2.4. We do not assume that the surface coordinates remain parallel to lines of principal curvature under evolution of the surface. Therefore the tangent vectors $t_i = \partial_{s_i} p$ will not in general be orthogonal. As before, the purpose is to derive coordinate-invariant expressions for physical quantities.

We first consider the Cartesian time derivatives of the signed-distance coordinates.

Definition 2.3. The signed-distance partial time derivative of the surface coordinate $p(s, \tau)$ (i.e. holding s constant) is defined to be,

$$\partial_{\tau} p(s,\tau) \equiv v_{\sigma} \,\widehat{n}(s,\tau) + v_{\perp}(s,\tau) = v_{\sigma} \,\widehat{n} + v_i t_i, \tag{42}$$

where v_{σ} and v_{\perp} are the local normal and tangential velocity of the surface.

Remark 2.5. In Stefan boundary problems [36, 57, 30] the motion of the interface is often described by coordinates that move normal to the interface. However, it can be convenient to generalise to coordinates that also move tangential to the boundary, such as for material coordinates of a translating elastic membrane in fluid flow.

Lemma 2.1. The surface gradient of the tangent velocity is given by

$$\nabla_{\perp} v_{\perp} = (\nabla_{\perp} v_{\perp}) \cdot \Pi + (K \cdot v_{\perp}) \otimes \widehat{n}, \tag{43}$$

Proof. Take the surface projection of corollary 2.10 on the surface velocity v_{\perp} at $\sigma = 0$.

Lemma 2.2. The signed-distance time derivative of the tangent vectors is

$$\partial_{\tau} t_i = t_i \cdot ((\nabla_{\perp} v_{\sigma} + K v_{\perp}) \otimes \widehat{n} - v_{\sigma} K + \nabla_{\perp} v_{\perp} \cdot \Pi).$$
(44)

Proof. This is a straightforward procedure that relies on the equality of mixed partials in moving signed-distance coordinates,

$$\begin{aligned} \partial_{\tau} t_{i} &= \partial_{\tau} \left(\partial_{s_{i}} p \right), \\ &= \partial_{s_{i}} \partial_{\tau} p, \\ &= \partial_{s_{i}} (v_{\sigma} \hat{n} + v_{\perp}), \\ &= t_{i} \cdot \nabla_{\perp} (v_{\sigma} \hat{n} + v_{\perp}), \\ &= t_{i} \cdot \left((\nabla_{\perp} v_{\sigma}) \otimes \hat{n} + v_{\sigma} \nabla_{\perp} \hat{n} + \nabla_{\perp} v_{\perp} \right), \\ &= t_{i} \cdot \left((\nabla_{\perp} v_{\sigma}) \otimes \hat{n} + v_{\sigma} \nabla_{\perp} \hat{n} + \nabla_{\perp} v_{\perp} \cdot \Pi + (K v_{\perp}) \otimes \hat{n} \right). \end{aligned}$$

Lemma 2.3. The partial time derivative of the normal vector is given by

$$\partial_{\tau} \widehat{n} = -(\nabla_{\perp} v_{\sigma} + K v_{\perp}). \tag{45}$$

Proof. This is a consequence of orthogonality and lemma 2.2,

$$\partial_{\tau}(\widehat{n}\cdot\widehat{n}) = 0 \implies \widehat{n}\cdot\partial_{\tau}\widehat{n} = 0,$$

$$\partial_{\tau}(\widehat{n}\cdot t_{i}) = 0 \implies t_{i}\cdot\partial_{\tau}\widehat{n} = -\widehat{n}\cdot\partial_{\tau}t_{i} = -t_{i}\cdot(\nabla_{\perp}v_{\sigma} + Kv_{\perp}).$$

Lemma 2.4. The Cartesian partial time derivatives of the signed-distance coordinates are

$$\partial_t \sigma = -v_\sigma, \qquad \qquad \partial_t s_i t_i = -v_\perp + \sigma J^{-1} \cdot \nabla_\perp v_\sigma, \qquad (46)$$

where we have used the Einstein summation convention for the surface coordinate derivatives. Proof. The chain rule gives the Cartesian partial time derivative as

$$\partial_t = \partial_\tau + \partial_t \sigma \partial_\sigma + \partial_t s_i \cdot \frac{\partial}{\partial s_i} = \partial_\tau + \partial_t \sigma \partial_\sigma + \partial_t s_i t_i \cdot \nabla_\perp.$$

We apply this to the Cartesian coordinates, which must necessarily give zero. Using lemmas 2.2 and 2.3, we find

$$\begin{aligned} \partial_t x &= \partial_t (p + \sigma \widehat{n}), \\ &= (\partial_\tau + \partial_t \sigma \partial_\sigma + \partial_t s_i t_i \cdot \nabla_\perp) (p + \sigma \widehat{n}), \\ &= \partial_\tau p + \partial_t s_i t_i \cdot \nabla_\perp p + \sigma \partial_\tau \widehat{n} + \partial_t \sigma \widehat{n} + \sigma \partial_t s_i t_i \cdot \nabla_\perp \widehat{n}, \\ &= (v_\sigma + \partial_t \sigma) \widehat{n} + (v_\perp + \sigma \partial_\tau \widehat{n} + \partial_t s_i t_i \cdot (\Pi - \sigma K)), \\ &= (v_\sigma + \partial_t \sigma) \widehat{n} + (v_\perp - \sigma (\nabla_\perp v_\sigma + K v_\perp) + \partial_t s_i t_i \cdot (\Pi - \sigma K)), \\ &= (v_\sigma + \partial_t \sigma) \widehat{n} + ((v_\perp + \partial_t s_i t_i) \cdot (\Pi - \sigma K) - \sigma \nabla_\perp v_\sigma). \end{aligned}$$

Requiring both the normal and tangential components to be zero gives eq. (46). \Box

Corollary 2.16. The Cartesian partial time derivative in moving signed-distance coordinates is

$$\partial_t = \partial_\tau - v_\sigma \partial_\sigma - v_\perp \cdot \nabla_\perp + \sigma \nabla_\perp v_\sigma \cdot J^{-1} \cdot \nabla_\perp.$$
(47)

Corollary 2.17. The Cartesian time derivative of the vector velocity is,

$$\partial_t u = \left(\partial_\tau u_\sigma - v \partial_\sigma u_\sigma + (\sigma \nabla_\perp v \cdot J^{-1} - v_\perp) \cdot (\nabla_\perp u_\sigma + K u_\perp)\right) \hat{n} \\ + \left(\partial_\tau u_\perp - v \partial_\sigma u_\perp + (\sigma \nabla_\perp v \cdot J^{-1} - v_\perp) \cdot (\nabla_\perp u_\perp - K u_\sigma)\right), \tag{48}$$

where

$$\partial_{\tau} u_{\perp} = (\partial_{\tau} u_i) t_i + (u_{\perp} \cdot (\nabla_{\perp} v_{\sigma} + K \cdot v_{\perp})) \widehat{n} + u_{\perp} \cdot (\nabla_{\perp} u_{\perp} \cdot \Pi - v_{\sigma} K).$$

Proof. This follows from considering the time derivative of the velocity components and signed-distance basis vectors. \Box

2.6 Application: Surface Boundary Layer Coordinates

A chief application of the signed-distance coordinate system is to furnish a useful coordinate system for boundary layers, including possible time evolution. The coordinates are *per se*, not a numerical/computational device. The overall idea is to use signed-distance coordinates as a tool for *mathematical analysis* that can subsequently distil more tractable (and hence computationally feasible) model equations. We took this approach to good ends in studying (e.g.) complex ice-melting-buoyancy-driven convection studies [30], extending earlier work in diffuse-domain [37] and phase-field methods [46].

Remark 2.6. Signed-distance coordinates can form singularities when there are multiple closest points on the surface (e.g. fig. 2). Problems happen when J is non-invertible,

$$\sigma_* = \frac{\overline{K} \pm \sqrt{\overline{K}^2 - |K|}}{|K|} = \kappa_1^{-1}, \kappa_2^{-1}.$$
(49)

But around every smooth surface, we are guaranteed the existence of a tubular neighbourhood on which the signed-distance function remains smooth (blue region). This is, precisely, the use case for infinitesimally thin boundary layers used in multiple scales matched asymptotics.

Remark 2.7. Ordinary spherical/cylindrical polar coordinates are trivial special cases of signeddistance coordinates, where singularities only occur at x = y = z = 0 (spherical) or x = y = 0(cylindrical). Nevertheless, both coordinate systems accommodate globally analytic functions with special restrictions at the singularities [55, 56]. Studying the finer algebraic and combinatorial properties of such functions near these coordinate provides much information regarding the geometry and symmetry of spheres and solid balls. Moreover, such considerations provide stable, accurate and efficient numerical algorithms, notwithstanding singularities. An analysis of functions in signed-distance coordinates would produce interesting insights into the geometry of more general surfaces.

We begin by rescaling the signed-distance coordinate by the small positive number $\varepsilon \ll 1$,

$$\sigma = \varepsilon \,\xi. \tag{50}$$

Provided that the rescaled normal coordinate ξ is sufficiently small, we can rewrite the geometric factors J and J^{-1} in the form

$$J = 1 - \sigma K = 1 - \varepsilon \xi K, \qquad \qquad J^{-1} = (1 - \sigma K)^{-1} = \sum_{k=0}^{\infty} \varepsilon^k \xi^k K^k.$$
(51)

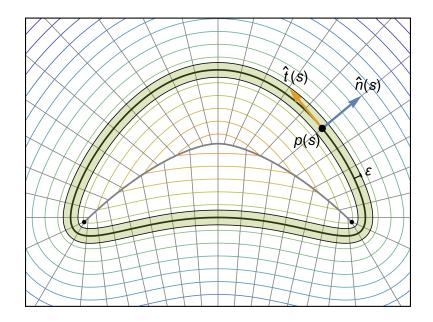


Figure 2: signed-distance coordinates around curved surface form singularities. They either result from lying on the curve evolute (black points) or from losing uniqueness of the closest point (grey curve). But every smooth surface admits a finite thickness tubular neighbourhood on which the signed-distance σ remains smooth (green boundary region). Signed-distance coordinates thus work for infinitesimal boundary layers around *any* smooth surface.

The tangential derivative is unaffected by this transformation, whereas the normal derivative gains a power of ε^{-1} , meaning that the gradient and time derivative operators are now given by

$$\nabla = \varepsilon^{-1} \widehat{n} \partial_{\xi} + \sum_{k=0}^{\infty} \varepsilon^k \xi^k K^k \nabla_{\perp}, \tag{52}$$

$$\partial_t = -\varepsilon^{-1} v_\sigma \partial_\xi + (\partial_\tau - v_\perp \cdot \nabla_\perp) + \varepsilon \left(\xi \nabla_\perp v_\sigma \cdot \sum_{k=0}^\infty \varepsilon^k \xi^k K^k \nabla_\perp \right).$$
(53)

We can then rewrite all previous differential operators as formal series in ε

$$\nabla f = \varepsilon^{-1} \widehat{n} \partial_{\xi} f + \sum_{k=0}^{\infty} \varepsilon^{k} \xi^{k} K^{k} \nabla_{\perp} f, \qquad (54)$$
$$\nabla v = \varepsilon^{-1} \widehat{n} \otimes (\widehat{n} \partial_{\varepsilon} u_{\sigma} + \partial_{\varepsilon} u_{\perp})$$

$$= \varepsilon \quad n \otimes (n \, \partial_{\xi} u_{\sigma} + \partial_{\xi} u_{\perp}) \\ + \left(\sum_{k=0}^{\infty} \varepsilon^{k} \xi^{k} K^{k} \right) \left(\left(\nabla_{\perp} u_{\sigma} + K u_{\perp} \right) \otimes \widehat{n} + \left(\nabla_{\perp} u_{\perp} \cdot \Pi - u_{\sigma} K \right) \right), \tag{55}$$

$$|J|\nabla \cdot u = \varepsilon^{-1}\partial_{\xi}u_{\sigma} - \partial_{\xi}(\xi\overline{K}u_{\sigma}) + \nabla_{\perp} \cdot u_{\perp} + \varepsilon \left(\partial_{\xi}(\xi^{2}|K|u_{\sigma}) - \xi\nabla_{\perp} \cdot (\widehat{K}u_{\perp})\right), \quad (56)$$

$$\nabla^2 f = \varepsilon^{-2} \partial_{\xi}^2 f + \varepsilon^{-1} (-\overline{K} \partial_{\xi} f) + \varepsilon^0 (-\xi \overline{K^2} \partial_{\xi} f + \nabla_{\perp} \cdot \nabla_{\perp} f) + \mathcal{O}(\varepsilon)$$

$$\times \nabla \times u = \varepsilon^{-2} \partial^2 u_{\pm} + \varepsilon^{-1} (-\overline{K} \partial_{\xi} u_{\pm} - \partial_{\xi} \nabla_{\xi} u_{\pm} - \widehat{p} \nabla_{\xi} \cdot (\partial_{\xi} u_{\pm})) + \mathcal{O}(\varepsilon^0)$$
(57)

$$-\nabla \times \nabla \times u = \varepsilon^{-2} \partial_{\xi}^{2} u_{\perp} + \varepsilon^{-1} \left(-\overline{K} \partial_{\xi} u_{\perp} - \partial_{\xi} \nabla_{\perp} u_{\sigma} - \widehat{n} \nabla_{\perp} \cdot (\partial_{\xi} u_{\perp}) \right) + \mathcal{O}(\varepsilon^{0})$$
(58)

$$u \cdot \nabla f = \varepsilon^{-1} u_{\sigma} \partial_{\xi} f + \sum_{k=0}^{\infty} \varepsilon^{k} \xi^{k} K^{k} u_{\perp} \cdot \nabla_{\perp} f$$
⁽⁵⁹⁾

$$u \cdot \nabla u = \varepsilon^{-1} \left(u_{\sigma} \partial_{\xi} u_{\perp} + \widehat{n} u_{\sigma} \partial_{\xi} u_{\sigma} \right) \tag{60}$$

+
$$\left(\sum_{k=0}^{\infty} \varepsilon^k \xi^k u_{\perp} K^k\right) \cdot \left((\nabla_{\perp} u_{\sigma} + K u_{\perp}) \widehat{n} + (\nabla_{\perp} u_{\perp} - K u_{\sigma}) \right).$$

For higher order expansions or other vector calculus operators, see the Mathematica code available at github.com/ericwhester/signed-distance-code.

3 Signed-distance around lines

Not all boundary layers have codimension one. Edges or boundaries of a surface, as well as singular curves, each call for a new approach to parameterisation. It is possible to deal with these situations as limiting cases of surfaces with vanishing thickness. We will instead approach these problems by starting with the Frenet-Serret frame of a curve [20, 50], deriving orthogonal coordinates based on the Bishop frame [5], and generalising to provide connection coefficients in the neighbourhood of evolving lines.

3.1 The Frenet-Serret frame

We begin with a smooth parameterised curve $p(s, \tau)$ immersed in space, which evolves smoothly over time τ

$$p(s,\tau). \tag{61}$$

For convenience, we may omit the functional dependence of various quantities on s, τ .

We now seek a frame of vectors along the curve. We begin with the *tangent vector* to the curve

$$t = \frac{\partial p(s,\tau)}{\partial s},\tag{62}$$

and define the *unit tangent vector* \hat{t} to be normalised to unit length

$$\widehat{t} = \frac{t}{|t|}.$$
(63)

For convenience we also define the rescaled derivative operator ∇_s that calculates the arclength derivative

$$\nabla_s = \frac{1}{|t|} \frac{\partial}{\partial s}.$$
(64)

Because the tangent vector is normalised, its derivative must be perpendicular to \hat{t} . This leads to the definition of the *normal vector* \hat{n} and the *curvature* κ

$$\nabla_s \hat{t} = \kappa(s, \tau) \hat{n}. \tag{65}$$

Remark 3.1. If the curve has zero derivative, we can freely pick a normal vector and set $\kappa(s,\tau) = 0$.

We complete our frame with the *binormal vector* \hat{b} , defined to be orthogonal to both \hat{t} and \hat{n}

$$\widehat{b} = \widehat{t} \times \widehat{n}. \tag{66}$$

The derivative of the normal vector then defines the torsion ω

$$\nabla_s \widehat{n} = -\kappa \widehat{t} + \omega \widehat{b},\tag{67}$$

and we use orthonormality to see that the derivative of the binormal is proportional to the normal vector,

$$\nabla_s \widehat{b} = -\omega \widehat{n}.\tag{68}$$

3.2 Orthogonal signed-distance coordinates

A simple coordinate definition near the curve would define an angular coordinate relative to the Frenet-Serret frame. However we show that in order to preserve an orthogonal coordinate system, we must rotate our angular coordinate according to the torsion of the curve.

Definition 3.1. We define a new coordinate system in the neighbourhood of the curve using the signed-distance σ and an angular coordinate θ

$$x(s,\theta,\sigma,\tau) = p(s,\tau) + \sigma \left(\cos\left(\theta + \phi(s,\tau)\right) \widehat{n}(s,\tau) + \sin\left(\theta + \phi(s,\tau)\right) \widehat{b}(s,\tau) \right).$$
(69)

Lemma 3.1. This coordinate system is orthogonal if

$$\nabla_s \phi = -\omega(s). \tag{70}$$

Proof. The rows of the Jacobian of the coordinate transformation are orthogonal under this condition,

$$\begin{bmatrix} \nabla_s x \\ \partial_\theta x \\ \partial_\sigma x \end{bmatrix} = \begin{bmatrix} 1 - \sigma(\cos(\theta + \phi)\kappa) & -\sigma\sin(\theta + \phi)(\omega + \nabla_s \phi) & \sigma\cos(\theta + \phi)(\omega + \nabla_s \phi) \\ 0 & -\sigma\sin(\theta + \phi) & \sigma\cos(\theta + \phi) \\ 0 & \cos(\theta + \phi) & \sin(\theta + \phi) \end{bmatrix}.$$

Remark 3.2. This condition is equivalent to Bishop's for a relatively parallel adapted frame of a curve [5]. The frame is not unique, with one degree of freedom for the initial angular coordinate $\phi(0)$.

Definition 3.2. We define the coordinate frame unit vectors $(\hat{t}_s, \hat{t}_{\theta}, \hat{t}_{\sigma})$

$$\widehat{t}_s = \frac{\nabla_s x}{h_s} = \widehat{t},\tag{71}$$

$$\widehat{t}_{\theta} = \frac{\partial_{\theta} x}{\sigma} = -\sin(\theta + \phi)\widehat{n} + \cos(\theta + \phi)\widehat{b},$$
(72)

$$\hat{t}_{\sigma} = \frac{\partial_{\sigma} x}{h_{\sigma}} = \cos(\theta + \phi)\hat{n} + \sin(\theta + \phi)\hat{b},$$
(73)

where we define the scaling factors

$$h_s = |\nabla_s x| = 1 - \sigma \kappa \cos(\theta + \phi), \qquad \sigma = |\partial_\theta x| = \sigma, \qquad h_\sigma = |\partial_\sigma x| = 1.$$
(74)

With this orthogonal coordinate system, we derive the gradient

Corollary 3.1. The gradient is

$$\nabla = \hat{t}_{\sigma} \partial_{\sigma} + \frac{1}{h_s} \hat{t}_s \nabla_s + \frac{1}{\sigma} \hat{t}_{\theta} \partial_{\theta}.$$
(75)

Proof. This follows from the Jacobian of the coordinate transformation and our normalisation of the orthogonal vector frame. \Box

Lemma 3.2. The connection coefficients of the $(\hat{t}_s, \hat{t}_{\theta}, \hat{t}_{\sigma})$ frame are

$$\nabla \hat{t}_s = \mathcal{A}\,\hat{t}_s\otimes\hat{t}_\sigma + \mathcal{B}\,\hat{t}_s\otimes\hat{t}_\theta,\tag{76}$$

$$\nabla \hat{t}_{\sigma} = -\mathcal{A}\,\hat{t}_s\otimes\hat{t}_s + \mathcal{C}\,\hat{t}_{\theta}\otimes\hat{t}_{\theta},\tag{77}$$

$$\nabla \hat{t}_{\theta} = -\mathcal{B}\,\hat{t}_s\otimes\hat{t}_s - \mathcal{C}\,\hat{t}_{\theta}\otimes\hat{t}_{\sigma},\tag{78}$$

where we define

$$\mathcal{A} = \frac{1}{h_s} \kappa \cos(\phi + \theta), \qquad \qquad \mathcal{B} = -\frac{1}{h_s} \kappa \sin(\phi + \theta), \qquad \qquad \mathcal{C} = \frac{1}{\sigma}. \tag{79}$$

Proof. These follow from the definition of the coordinate frame in terms of the Frenet-Serret frame and the known derivatives of the latter. \Box

3.3 Vector calculus operators

We derive the remaining vector calculus operators from the gradient and connection coefficients.

Corollary 3.2. The vector gradient is

$$\nabla u = \left(\frac{\nabla_s u_s}{h_s} - \mathcal{A}u_\sigma - \mathcal{B}u_\theta\right) \hat{t}_s \otimes \hat{t}_s + \left(\frac{\nabla_s u_\sigma}{h_s} + \mathcal{A}u_s\right) \hat{t}_s \otimes \hat{t}_\sigma + \left(\frac{\nabla_s u_\theta}{h_s} + \mathcal{B}u_s\right) \hat{t}_s \otimes \hat{t}_\theta + \left(\partial_\sigma u_s\right) \hat{t}_\sigma \otimes \hat{t}_s + \left(\partial_\sigma u_\sigma\right) \hat{t}_\sigma \otimes \hat{t}_\sigma + \left(\partial_\sigma u_\theta\right) \hat{t}_\sigma \otimes \hat{t}_\theta + \left(\frac{\partial_\theta u_s}{\sigma}\right) \hat{t}_\theta \otimes \hat{t}_s + \left(\frac{\partial_\theta u_\sigma}{\sigma} - \mathcal{C}u_\theta\right) \hat{t}_\theta \otimes \hat{t}_\sigma + \left(\frac{\partial_\theta u_\theta}{\sigma} + \mathcal{C}u_\sigma\right) \hat{t}_\theta \otimes \hat{t}_\theta.$$
(80)

Corollary 3.3. The divergence is

$$\nabla \cdot u = \frac{\nabla_s u_s}{h_s} + \partial_\sigma u_\sigma + \frac{\partial_\theta u_\theta}{\sigma} + (\mathcal{C} - \mathcal{A}) u_\sigma - \mathcal{B} u_\theta.$$
(81)

Proof. We take the trace of the vector gradient.

Corollary 3.4. The scalar Laplacian is

$$\Delta f = \frac{\nabla_s^2 f}{h_s^2} + \partial_\sigma^2 f + \frac{\partial_\theta^2 f}{\sigma^2} - \frac{\nabla_s h_s}{h_s^3} \nabla_s f + (\mathcal{C} - \mathcal{A}) \,\partial_\sigma f - \frac{\mathcal{B}}{\sigma} \partial_\theta f.$$
(82)

Proof. We take the divergence of the scalar gradient.

Corollary 3.5. The vector curl is

$$\nabla \times u = \left(\partial_{\sigma} u_{\theta} - \frac{\partial_{\theta} u_{\sigma}}{\sigma} + \mathcal{C} u_{\theta}\right) \widehat{t}_{s} + \left(\frac{\partial_{\theta} u_{s}}{\sigma} - \frac{\nabla_{s} u_{\theta}}{h_{s}} - \mathcal{B} u_{s}\right) \widehat{t}_{\sigma} + \left(\frac{\nabla_{s} u_{\sigma}}{h_{s}} - \partial_{\sigma} u_{s} + \mathcal{A} u_{s}\right) \widehat{t}_{\theta}.$$
(83)

Proof. We contract the gradient with the Levi-Civita tensor $(\nabla \times u) \cdot \hat{t}_i \equiv \varepsilon_{i,j,k} (\nabla u)_{j,k}$. \Box Corollary 3.6. The vector Laplacian is

$$\Delta u = \left(\Delta u_s - \frac{2\mathcal{A}}{h_s} \nabla_s u_\sigma - \frac{2\mathcal{B}}{h_s} \nabla_s u_\theta + \left(-\mathcal{A}^2 - \mathcal{B}^2\right) u_s - \frac{\nabla_s \mathcal{A}}{h_s} u_\sigma - \frac{\nabla_s \mathcal{B}}{h_s} u_\theta\right) \hat{t}_s + \left(\Delta u_\sigma + \frac{2\mathcal{A}}{h_s} \nabla_s u_s - \frac{2\mathcal{C}}{\sigma} \partial_\theta u_\theta + \frac{\nabla_s \mathcal{A}}{h_s} u_s + \left(-\mathcal{A}^2 - \mathcal{C}^2\right) u_\sigma + \left(-\mathcal{A}\mathcal{B} + \mathcal{B}\mathcal{C}\right) u_\theta\right) \hat{t}_\sigma + \left(\Delta u_\theta + \frac{2\mathcal{B}}{h_s} \nabla_s u_s + \frac{2\mathcal{C}}{\sigma} \partial_\theta u_\sigma + \frac{\nabla_s \mathcal{B}}{h_s} u_s + \left(-\mathcal{A}\mathcal{B} - \mathcal{B}\mathcal{C}\right) u_\sigma + \left(-\mathcal{B}^2 - \mathcal{C}^2\right) u_\theta\right) \hat{t}_\theta.$$
(84)

3.4 Evolving curves

In general, the curve may also time evolve. We want to derive the time derivative operator and its effect on the coordinate frame.

Definition 3.3. The velocity of the curve is defined in terms of the Frenet-Serret frame

$$\partial_{\tau} p(\tau, s) = v_t \,\widehat{t} + v_n \,\widehat{n} + v_b \,\widehat{b} \equiv v. \tag{85}$$

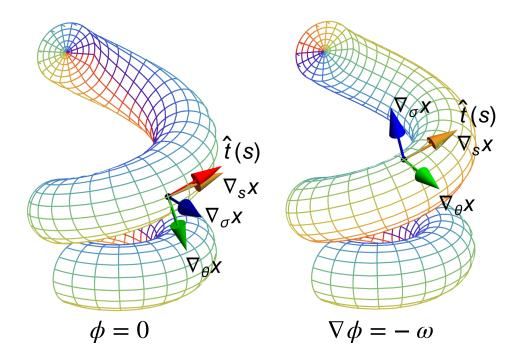


Figure 3: A comparison of coordinate systems around the curve $p(s,t) = (\cos 2\pi s, \sin(2\pi s), s^2)$. Left: Coordinates derived from the Frenet-Serret frame, with angular coordinates relative to the normal vector. When the torsion is nonzero, the coordinate tangent vectors are no longer orthogonal away from the curve (compare $\hat{t}(s)$ (red) with $\nabla_s x$ (orange)). Right: Orthogonal signed-distance coordinates obtained by rotating the angular coordinate according to the torsion $\nabla_s \phi = -\omega$. Level sets of s and θ are shown for both systems at $\sigma = 0.5$ and are each coloured by θ .

Lemma 3.3. The derivatives of the Frenet-Serret frame are

$$\partial_{\tau} \widehat{t} = (\nabla_{s} v_{t} - \kappa v_{n}) \widehat{t} + (-\omega v_{b} + \nabla_{s} v_{n} + \kappa v_{t}) \widehat{n} + (\nabla_{s} v_{b} + \omega v_{n}) \widehat{b},$$

$$\partial_{\tau} \widehat{n} = \left(\omega v_{b} - \frac{v_{n} \nabla_{s} \kappa}{\kappa} - 2 \nabla_{s} v_{n} + \frac{\nabla_{s}^{2} v_{t}}{\kappa} - \kappa v_{t} \right) \widehat{t}$$

$$+ \frac{1}{\kappa} \left(-2\omega \nabla_{s} v_{b} - v_{b} \nabla_{s} \omega - \partial_{\tau} \kappa + \nabla_{s}^{2} v_{n} + v_{t} \nabla_{s} \kappa + 2\kappa \nabla_{s} v_{t} - \omega^{2} v_{n} - \kappa^{2} v_{n} \right) \widehat{n}$$

$$+ \frac{1}{\kappa} \left(\nabla_{s}^{2} v_{b} - \omega^{2} v_{b} + 2\omega \nabla_{s} v_{n} + v_{n} \nabla_{s} \omega + \kappa \omega v_{t} \right) \widehat{b},$$

$$\partial_{\tau} \widehat{b} = \left(-\nabla_{s} v_{b} - \omega v_{n} \right) \widehat{t}$$

$$+ \frac{1}{\kappa} \left(-\nabla_{s}^{2} v_{b} + \omega^{2} v_{b} - 2\omega \nabla_{s} v_{n} - v_{n} \nabla_{s} \omega - \kappa \omega v_{t} \right) \widehat{n}$$

$$+ \frac{1}{\kappa} \left(-2\omega \nabla_{s} v_{b} - v_{b} \nabla_{s} \omega - \partial_{\tau} \kappa + \nabla_{s}^{2} v_{n} + v_{t} \nabla_{s} \kappa + 3\kappa \nabla_{s} v_{t} - \omega^{2} v_{n} - 2\kappa^{2} v_{n} \right) \widehat{b}.$$

$$(88)$$

Proof. These follow from writing each frame vector in terms of succeeding derivatives of the position vector $p(s, \tau)$ (eqs. (63), (65) and (66)), applying the time derivative operator ∂_{τ} , commuting partial derivatives, and converting back to the Frenet-Serret frame.

Corollary 3.7. The time derivative of the Frenet-Serret frame implies the constraints

$$\nabla_s v_t - \kappa v_n = 0, \tag{89}$$

$$-v_b \nabla_s \omega - 2\omega \nabla_s v_b - \partial_\tau \kappa + \nabla_s^2 v_n + v_t \nabla_s \kappa + \left(\kappa^2 - \omega^2\right) v_n = 0.$$
⁽⁹⁰⁾

Proof. Orthonormality of the Frenet-Serret frame implies $\hat{t} \cdot \partial_{\tau} \hat{t} = \frac{1}{2} \partial_{\tau} (\hat{t} \cdot \hat{t}) = 0$, and similarly for the remaining vectors.

Corollary 3.8. The Frenet-Serret basis time derivatives take the form

$$\partial_{\tau} \begin{bmatrix} \hat{t} \\ \hat{n} \\ \hat{b} \end{bmatrix} = \begin{bmatrix} 0 & \alpha & \beta \\ -\alpha & 0 & \gamma \\ -\beta & -\gamma & 0 \end{bmatrix} \begin{bmatrix} \hat{t} \\ \hat{n} \\ \hat{b} \end{bmatrix}, \qquad (91)$$

where we define

$$\alpha = \kappa v_t - \omega v_b + \nabla_s v_n, \qquad \qquad \beta = \omega v_n + \nabla_s v_b, \qquad \qquad \gamma = \frac{\omega \alpha + \nabla_s \beta}{\kappa}$$

Lemma 3.4. The partial time derivatives of the signed-distance frame are

$$\partial_{\tau} \begin{bmatrix} \hat{t}_s \\ \hat{t}_{\sigma} \\ \hat{t}_{\theta} \end{bmatrix} = \begin{bmatrix} 0 & \alpha' & \beta' \\ -\alpha' & 0 & \gamma' \\ -\beta' & -\gamma' & 0 \end{bmatrix} \begin{bmatrix} \hat{t}_s \\ \hat{t}_{\sigma} \\ \hat{t}_{\theta} \end{bmatrix}, \qquad (92)$$

where we have defined

$$\alpha' = \cos(\theta + \phi)\alpha + \sin(\theta + \phi)\beta \qquad \beta' = -\sin(\theta + \phi)\alpha + \cos(\theta + \phi)\beta \qquad \gamma' = \gamma + \partial_\tau \phi.$$

Proof. Write the signed-distance frame in terms of the Frenet-Serret frame, differentiate by applying the above rule, and transform it back to the signed-distance frame. \Box

Equipped with the moving time derivatives of the basis vectors, we can then calculate the Cartesian time derivatives of the coordinates, defined by

$$t = \tau,$$
 $x = p(s, \tau) + \sigma \hat{t}_{\sigma}(s, \theta, \tau).$ (93)

Proposition 3.1. The Cartesian time derivative operator is

$$\partial_t = \partial_\tau + \partial_t s \partial_s + \partial_t \sigma \partial_\sigma + \partial_t \theta \partial_\theta. \tag{94}$$

Lemma 3.5. The Cartesian time derivatives of signed-distance coordinates (holding x constant) are

$$\partial_t s = -\frac{1}{|t|h_s} \left(v_t - \sigma \alpha' \right), \qquad \qquad \partial_t \sigma = -v_\sigma, \qquad \qquad \partial_t \theta = -\frac{1}{\sigma} \left(v_\theta + \sigma \gamma' \right), \qquad (95)$$

where we have defined

$$v_{\sigma} = \hat{t}_{\sigma} \cdot v = \cos(\theta + \phi)v_n + \sin(\theta + \phi)v_b, \quad v_{\theta} = \hat{t}_{\theta} \cdot v = -\sin(\theta + \phi)v_n + \cos(\theta + \phi)v_b.$$
(96)

Proof. Apply the defined Cartesian time derivative (eq. (94)) to the signed-distance function transform of the Cartesian spatial coordinates (eq. (93)), and solve for the time derivatives. \Box

Corollary 3.9. The Cartesian time derivatives of the signed-distance basis vectors are

$$\partial_t \begin{bmatrix} \hat{t}_s \\ \hat{t}_\sigma \\ \hat{t}_\theta \end{bmatrix} = \begin{bmatrix} 0 & a & b \\ -a & 0 & c \\ -b & -c & 0 \end{bmatrix} \begin{bmatrix} \hat{t}_s \\ \hat{t}_\sigma \\ \hat{t}_\theta \end{bmatrix}, \qquad (97)$$

where we define

$$a = \frac{\alpha' - v_t \mathcal{A}}{h_s}, \qquad b = \beta' + \frac{\mathcal{B}(\sigma \alpha' - v_t)}{h_s}, \qquad c = -\frac{1}{\sigma} v_{\theta}.$$
(98)

Corollary 3.10. The Cartesian time derivative of a scalar is

$$\partial_t f = \partial_\tau f - \frac{(v_t - \sigma \alpha')}{h_s} \nabla_s f - v_\sigma \partial_\sigma f - \frac{(v_\theta + \sigma \gamma')}{\sigma} \partial_\theta f.$$
⁽⁹⁹⁾

Corollary 3.11. The Cartesian time derivative of a vector is

$$\partial_t u = (\partial_t u_s - a u_\sigma - b u_\theta) \,\widehat{t}_s + (\partial_t u_\sigma + a u_s - c u_\theta) \,\widehat{t}_\sigma + (\partial_t u_\theta + b u_s + c u_\sigma) \,\widehat{t}_\theta. \tag{100}$$

Corollary 3.12. The time derivative of the torsion satisfies

$$\partial_{\tau}\omega = \frac{\omega^2 v_b \nabla_s \kappa}{\kappa^2} - \frac{\nabla_s \kappa \nabla_s^2 v_b}{\kappa^2} - \frac{\omega^2 \nabla_s v_b}{\kappa} - \frac{2\omega v_b \nabla_s \omega}{\kappa} + \kappa \nabla_s v_b + \frac{\nabla_s^3 v_b}{\kappa} - \frac{2\omega \nabla_s \kappa \nabla_s v_n}{\kappa^2} - \frac{v_n \nabla_s \kappa \nabla_s \omega}{\kappa^2} + \frac{2\omega \nabla_s^2 v_n}{\kappa} + \frac{3\nabla_s \omega \nabla_s v_n}{\kappa} + \frac{v_n \nabla_s^2 \omega}{\kappa} + v_t \nabla_s \omega + 2\kappa \omega v_n$$
(101)

Proof. This follows from enforcing that the commutator $\partial_t \nabla \theta - \nabla \partial_t \theta$ is identically zero. \Box

3.5 Application: Curve Boundary Layers

This geometric machinery allows us to describe all vector calculus near moving curves. Similar to the surface case, we rescale our signed-distance coordinate by ε

$$\sigma = \varepsilon \xi, \qquad \qquad h_s^{-1} = \left(\sum_{k=0}^{\infty} (\varepsilon \xi \, \mathrm{c} \, \kappa)^k \nabla_s\right). \tag{102}$$

Remark 3.3. For convenience in the remainder of the section we will abbreviate

$$\cos(\theta + \phi) = c, \qquad \sin(\theta + \phi) = s. \qquad (103)$$

From this rescaling, the spatial and temporal derivatives are rescaled by

$$\nabla = \hat{t}_s \left(\sum_{k=0}^{\infty} (\varepsilon \xi \kappa c)^k \right) \nabla_s + \frac{\hat{t}_\sigma}{\varepsilon} \partial_{\xi} + \frac{\hat{t}_\theta}{\varepsilon \xi} \partial_{\theta},$$
(104)

$$\partial_t = \partial_\tau - \left(\sum_{k=0}^{\infty} (\varepsilon \xi \kappa c)^k \right) (v_t - \varepsilon \xi \alpha') \nabla_s - \frac{v_\sigma}{\varepsilon} \partial_\xi - \frac{(v_\theta + \varepsilon \xi \gamma')}{\varepsilon \xi} \partial_\theta \tag{105}$$

The remaining operators result from applying or contracting these operators, using connection coefficients to determine values for higher rank tensors, and solving order-by-order in ε .

$$\nabla f = \left(\sum_{k=0}^{\infty} (\varepsilon \xi \kappa c)^k \nabla_s f\right) \hat{t}_s + \frac{\partial_{\xi} f}{\varepsilon} \hat{t}_{\sigma} + \frac{\partial_{\theta} f}{\varepsilon \xi} \hat{t}_{\theta}, \tag{106}$$

$$\nabla u = \left(\sum_{k=0}^{\infty} (\varepsilon \xi \kappa c)^{\kappa}\right) t_{s} \otimes \left(\left(\nabla_{s} u_{s} - \kappa \left(c u_{\sigma} - s u_{\theta}\right)\right) t_{s} + \left(c \kappa u_{s} + \nabla_{s} u_{\sigma}\right) t_{\sigma} - \left(\kappa s u_{s} + \nabla_{s} u_{\theta}\right) t_{\theta}\right) \\
+ \left(\frac{\partial_{\xi} u_{s}}{\varepsilon}\right) \hat{t}_{\sigma} \otimes \hat{t}_{s} + \left(\frac{\partial_{\xi} u_{\sigma}}{\varepsilon}\right) \hat{t}_{\sigma} \otimes \hat{t}_{\sigma} + \left(\frac{\partial_{\xi} u_{\theta}}{\varepsilon}\right) \hat{t}_{\sigma} \otimes \hat{t}_{\theta} \\
+ \left(\frac{\partial_{\theta} u_{s}}{\varepsilon \xi}\right) \hat{t}_{\theta} \otimes \hat{t}_{s} + \left(\frac{\partial_{\theta} u_{\sigma} - u_{\theta}}{\varepsilon \xi}\right) \hat{t}_{\theta} \otimes \hat{t}_{\sigma} + \left(\frac{\partial_{\theta} u_{\theta} + u_{\sigma}}{\varepsilon \xi}\right) \hat{t}_{\theta} \otimes \hat{t}_{\theta},$$
(107)

$$\nabla \cdot u = \left(\sum_{k=0}^{\infty} (\varepsilon \xi \kappa c)^k\right) \left(\nabla_s u_s - \kappa \left(c u_\sigma - s u_\theta\right)\right) + \frac{\partial_\xi u_\sigma}{\varepsilon} + \frac{u_\sigma + \partial_\theta u_\theta}{\varepsilon \xi},\tag{108}$$

$$\Delta f = \frac{\frac{\partial_{\xi}^{2}f}{\varepsilon^{2}} + \frac{\partial_{\xi}f}{\varepsilon} + \partial_{\xi}^{2}f}{\varepsilon^{2}} + \frac{\frac{\kappa s \partial_{\theta}f}{\varepsilon} - c \kappa \partial_{\xi}f}{\varepsilon} + \left(\nabla_{s}^{2}f - c^{2}\kappa^{2}\xi\partial_{\xi}f + c \kappa^{2} s \partial_{\theta}f\right) + O(\varepsilon), \quad (109)$$

$$\Delta u = \left(\Delta u_{s} - \kappa \left(2 c \nabla_{s}u_{\sigma} - 2 s \nabla_{s}u_{\theta} + \omega \left(c u_{\theta} + s u_{\sigma}\right)\right) + \nabla_{s}\kappa \left(s u_{\theta} - c u_{\sigma}\right) + \kappa^{2} \left(-u_{s}\right)\right)\hat{t}_{s}$$

$$+ \left(\Delta u_{\sigma} - \frac{2\partial_{\theta}u_{\theta} + u_{\sigma}}{\varepsilon^{2}\xi^{2}} - \frac{\kappa s u_{\theta}}{\varepsilon\xi} + \left(-c^{2}\kappa^{2}u_{\sigma} + \kappa \left(2 c \nabla_{s}u_{s} + s \omega u_{s}\right) + c u_{s}\nabla_{s}\kappa\right)\right)\hat{t}_{\sigma}$$

$$+ \left(\Delta u_{\theta} + \frac{2\partial_{\theta}u_{\sigma} - u_{\theta}}{\varepsilon^{2}\xi^{2}} + \frac{\kappa s u_{\sigma}}{\varepsilon\xi} + \left(\kappa \left(c \omega u_{s} - 2 s \nabla_{s}u_{s}\right) - s u_{s}\nabla_{s}\kappa + \kappa^{2} \left(2 s c u_{\sigma} - s^{2} u_{\theta}\right)\right)\right)\hat{t}_{\theta} + O(\varepsilon), \quad (110)$$

$$\nabla \times u = \left(\frac{\zeta \partial_{\xi} u_{\theta} - \partial_{\theta} u_{\sigma} + u_{\theta}}{\varepsilon \xi}\right) \hat{t}_{s} + \left(\frac{\partial_{\theta} u_{s}}{\varepsilon \xi} + (\kappa \, \mathrm{s} \, u_{s} - \nabla_{s} u_{\theta}) + \varepsilon \left(\mathrm{c} \, \kappa^{2} \xi \, \mathrm{s} \, u_{s} - \mathrm{c} \, \kappa \xi \nabla_{s} u_{\theta}\right)\right) \hat{t}_{\sigma} + \left(-\frac{\partial_{\xi} u_{s}}{\varepsilon} + (\mathrm{c} \, \kappa u_{s} + \nabla_{s} u_{\sigma}) + \varepsilon \left(\mathrm{c}^{2} \, \kappa^{2} \xi \, u_{s} + \mathrm{c} \, \kappa \xi \nabla_{s} u_{\sigma}\right)\right) \hat{t}_{\theta} + O\left(\varepsilon^{2}\right),$$
(111)

$$\partial_t f = -\frac{v_\sigma \partial_\xi f + \xi^{-1} v_\theta \partial_\theta f}{\varepsilon} + \partial_\tau f - \gamma' \partial_\theta f - \left(\sum_{k=0}^\infty (\varepsilon \xi \kappa c)^k\right) (v_t - \varepsilon \xi \alpha') \nabla_s f, \tag{112}$$

$$\partial_{t}u = \left(\left(u_{\sigma}\left(\mathcal{A}'v_{t}-\alpha'\right)+u_{\theta}\left(\mathcal{B}'v_{t}-\beta'\right)\right)-\varepsilon\xi\left(\mathcal{A}'u_{\sigma}+\mathcal{B}'u_{\theta}\right)\left(\alpha'-c\,\kappa v_{t}\right)\right)\widehat{t}_{s} + \left(\frac{u_{\theta}v_{\theta}}{\varepsilon\xi}+u_{s}\left(\alpha'-\mathcal{A}'v_{t}\right)+\mathcal{A}'\varepsilon\xi u_{s}\left(\alpha'-c\,\kappa v_{t}\right)\right)\widehat{t}_{\sigma} + \left(-\frac{u_{\sigma}v_{\theta}}{\varepsilon\xi}+u_{s}\left(\beta'-\mathcal{B}'v_{t}\right)+\mathcal{B}'\varepsilon\xi u_{s}\left(\alpha'-c\,\kappa v_{t}\right)\right)\widehat{t}_{\theta}+O\left(\varepsilon^{2}\right)$$
(113)

where we defined $\mathcal{A}' = h_s \mathcal{A} = \cos(\theta + \phi)\kappa$, $\mathcal{B}' = h_s \mathcal{B} = -\sin(\theta + \phi)\kappa$.

4 Conclusion

We provide an elementary derivation of an orthogonal coordinate system for neighbourhoods of evolving smooth surfaces and curves based on the signed-distance function. We go beyond previous works on the signed-distance function to provide proofs and a computational algebra framework¹ for a wide range of useful vector calculus identities. Our results thereby enable consistent accounting of geometric effects in the derivation of boundary layer asymptotics for a wide range of physical systems.

5 Acknowledgements

Eric Hester wishes to acknowledge support from the American Mathematical Society and the Simons Foundations through the AMS-Simons Travel Grant. We thank Alexander Morozov for helpful comments.

References

 L. AMBROSIO, Geometric Evolution Problems, Distance Function and Viscosity Solutions, Springer Berlin Heidelberg, Berlin, Heidelberg, 2000, pp. 5–93.

¹Available at github.com/ericwhester/signed-distance-code.

- [2] G. BATCHELOR, An Introduction to Fluid Dynamics, no. chr in Cambridge Mathematical Library, Cambridge University Press, 2000.
- [3] C. M. BENDER AND S. A. ORSZAG, Advanced Mathematical Methods for Scientists and Engineers I: Asymptotic Methods and Perturbation Theory, Bender, C.M.; Orszag, S.A.: Adv.Math.Methods Scientists, Eng., Springer-Verlag, New York, 1999.
- [4] M. V. BERRY AND J. H. HANNAY, Umbilic points on Gaussian random surfaces, Journal of Physics A: Mathematical and General, 10 (1977), pp. 1809–1821.
- [5] R. L. BISHOP, There is More than One Way to Frame a Curve, The American Mathematical Monthly, 82 (1975), pp. 246–251.
- [6] É. CARTAN, Sur certaines expressions différentielles et le problème de Pfaff, Annales scientifiques de l'École Normale Supérieure, 16 (1899), pp. 239–332.
- [7] E. CARTAN, La déformation des hypersurfaces dans l'espace conforme réel à \$n \ge 5\$ dimensions, Bulletin de la Société Mathématique de France, 45 (1917), pp. 57–121.
- [8] E. B. CHRISTOFFEL, Ueber die Transformation der homogenen Differentialausdrücke zweiten Grades., Journal für die reine und angewandte Mathematik, 70 (1869), pp. 46–70.
- [9] P. G. CIARLET, An Introduction to Differential Geometry with Applications to Elasticity, Springer, Dordrecht, 2005.
- [10] J. C. COOKE AND M. G. HALL, Boundary layers in three dimensions, Progress in Aerospace Sciences, 2 (1962), pp. 222–282.
- [11] S. DAI AND K. PROMISLOW, Competitive Geometric Evolution of Amphiphilic Interfaces, SIAM Journal on Mathematical Analysis, 47 (2015), pp. 347–380.
- [12] G. DARBOUX, Leçons sur la théorie générale des surfaces et les applications géométriques du calcul infinitésimal, American Mathematical Soc., Apr. 2001.
- [13] K. DECKELNICK, G. DZIUK, AND C. M. ELLIOTT, Computation of geometric partial differential equations and mean curvature flow, Acta Numerica, 14 (2005), pp. 139–232.
- [14] M. P. DO CARMO, Differential Geometry of Curves and Surfaces, Prentice-Hall, Englewood Cliffs, N.J, 1976.
- [15] M. V. DYKE, Perturbation Methods in Fluid Mechanics, Academic Press, 1964.
- [16] W. ECKHAUS, Boundary Layers in Linear Elliptic Singular Perturbation Problems, SIAM Review, 14 (1972), pp. 225–270.
- [17] E. A. EICHELBRENNER, Three-Dimensional Boundary Layers, Annual Review of Fluid Mechanics, 5 (1973), pp. 339–360.
- [18] L. EULER, Recherches sur la courbure des surfaces, Mémoires de l'Académie des Sciences de Berlin, 16 (1767), pp. 119–143.
- [19] H. FEDERER, Curvature measures, Transactions of the American Mathematical Society, 93 (1959), pp. 418–418.
- [20] F. FRENET, Sur les courbes à double courbure., Journal de Mathématiques Pures et Appliquées, (1852), pp. 437–447.

- [21] C. F. GAUSS, Disquisitiones generales circa superficies curvas, Typis Dieterichianis, 1828.
- [22] G.-M. GIE, M. HAMOUDA, AND R. TEMAM, Asymptotic analysis of the Stokes problem on general bounded domains: The case of a characteristic boundary, Applicable Analysis, 89 (2010), pp. 49–66.
- [23] G.-M. GIE, C.-Y. JUNG, AND R. TEMAM, Recent progresses in boundary layer theory, Discrete and Continuous Dynamical Systems, 36 (Wed Sep 30 20:00:00 EDT 2015), pp. 2521–2583.
- [24] G.-M. GIE AND J. P. KELLIHER, Boundary layer analysis of the Navier–Stokes equations with generalized Navier boundary conditions, Journal of Differential Equations, 253 (2012), pp. 1862–1892.
- [25] Y. GIGA, Surface Evolution Equations: A Level Set Approach, no. v. 99 in Monographs in Mathematics, Birkhäuser Verlag, Basel, Switzerland; Boston [Mass.], 2006.
- [26] D. GILBARG AND N. S. TRUDINGER, Elliptic Partial Differential Equations of Second Order, Springer, Mar. 2015.
- [27] A. GRAY, *Tubes*, Springer, Basel, 2004.
- [28] P. M. GRESHO AND R. L. SANI, On pressure boundary conditions for the incompressible Navier-Stokes equations, International Journal for Numerical Methods in Fluids, 7 (1987), pp. 1111–1145.
- [29] W. D. HAYES, The Three-dimensional Boundary Layer, U.S. Naval Ordinance Test Station, Inyokern, 1951.
- [30] E. W. HESTER, L.-A. COUSTON, B. FAVIER, K. J. BURNS, AND G. M. VASIL, Improved phase-field models of melting and dissolution in multi-component flows, Proceedings of the Royal Society A: Mathematical, Physical and Engineering Sciences, 476 (2020), p. 20200508.
- [31] E. W. HESTER, G. M. VASIL, AND K. J. BURNS, Improving accuracy of volume penalised fluid-solid interactions, Journal of Computational Physics, 430 (2021), p. 110043.
- [32] M. H. HOLMES, Introduction to Perturbation Methods, no. 20 in Texts in Applied Mathematics, Springer, New York, 2nd ed ed., 2013.
- [33] H. HOTELLING, Tubes and Spheres in n-Spaces, and a Class of Statistical Problems, American Journal of Mathematics, 61 (1939), pp. 440–460.
- [34] L. HOWARTH, XXV. The boundary layer in three dimensional flow.—Part I. Derivation of the equations for flow along a general curved surface, The London, Edinburgh, and Dublin Philosophical Magazine and Journal of Science, 42 (1951), pp. 239–243.
- [35] J. KEVORKIAN AND J. D. COLE, *Perturbation Methods in Applied Mathematics*, Applied Mathematical Sciences, Springer-Verlag, New York, 1981.
- [36] M. LE BARS AND M. G. WORSTER, Interfacial conditions between a pure fluid and a porous medium: Implications for binary alloy solidification, Journal of Fluid Mechanics; Cambridge, 550 (2006), pp. 149–173.

- [37] X. LI, J. LOWENGRUB, A. RATZ, AND A. VOIGT, Solving PDEs in complex geometries: A diffuse domain approach, Communications in mathematical sciences, 7 (2009), pp. 81– 107.
- [38] A. MAGER, Three-Dimensional Laminar Boundary Layer with Small Cross-Flow, Journal of the Aeronautical Sciences, 21 (1954), pp. 835–845.
- [39] D. MAYOST, Applications of the Signed Distance Function to Surface Geometry, PhD thesis, University of Toronto, 2014.
- [40] F. K. MOORE, Three-dimensional boundary layer theory, in Advances in Applied Mechanics, Elsevier, 1956, pp. 159–228.
- [41] S. OSHER AND R. P. FEDKIW, Level Set Methods: An Overview and Some Recent Results, Journal of Computational Physics, 169 (2001), pp. 463–502.
- [42] S. OSHER AND R. P. FEDKIW, Level Set Methods and Dynamic Implicit Surfaces, Applied Mathematical Sciences, Springer, 2003.
- [43] S. OSHER AND J. A. SETHIAN, Fronts propagating with curvature-dependent speed: Algorithms based on Hamilton-Jacobi formulations, Journal of Computational Physics, 79 (1988), pp. 12–49.
- [44] S. PANDA, *The Dynamics of Viscous Fibers*, PhD thesis, Technische Universität Kaiserslautern, 2006.
- [45] S. PANDA, N. MARHEINEKE, AND R. WEGENER, Systematic derivation of an asymptotic model for the dynamics of curved viscous fibers, Mathematical Methods in the Applied Sciences, 31 (2008), pp. 1153–1173.
- [46] M. PLAPP, *Phase-Field Models*, in Multiphase Microfluidics: The Diffuse Interface Model, R. Mauri, ed., CISM Courses and Lectures, Springer, Vienna, 2012, pp. 129–175.
- [47] L. PRANDTL, Verhandlungen Des Dritten Internationalen Mathematikerkongresses in Heidelberg: Vom 8. Bis 13. August 1904, in Verhandlungen Des Dritten Internationalen Mathematikerkongresses in Heidelberg: Vom 8. Bis 13. August 1904, Teubner, Leipzig, Germany, 1905, p. 770.
- [48] M. M. G. RICCI AND T. LEVI-CIVITA, Méthodes de calcul différentiel absolu et leurs applications, Mathematische Annalen, 54 (1900), pp. 125–201.
- [49] R. SEDNEY, Some Aspects of Three-Dimensional Boundary Layer Flows, Quarterly of Applied Mathematics, 15 (1957), pp. 113–122.
- [50] J.-A. SERRET, Sur quelques formules relatives à la théorie des courbes à double courbure., Journal de Mathématiques Pures et Appliquées, (1851), pp. 193–207.
- [51] J. SERRIN AND W. K. HAYMAN, The problem of dirichlet for quasilinear elliptic differential equations with many independent variables, Philosophical Transactions of the Royal Society of London. Series A, Mathematical and Physical Sciences, 264 (1969), pp. 413–496.
- [52] Y. D. SHIKHMURZAEV AND G. M. SISOEV, Spiralling liquid jets: Verifiable mathematical framework, trajectories and peristaltic waves, Journal of Fluid Mechanics, 819 (2017), pp. 352–400.

- [53] M. SPIVAK, A Comprehensive Introduction to Differential Geometry, Publish or Perish, Inc., 3rd ed., 1999.
- [54] K. STEWARTSON, On Asymptotic Expansions in the Theory of Boundary Layers, Journal of Mathematics and Physics, 36 (1957), pp. 173–191.
- [55] G. M. VASIL, K. J. BURNS, D. LECOANET, S. OLVER, B. P. BROWN, AND J. S. OISHI, *Tensor calculus in polar coordinates using Jacobi polynomials*, Journal of Computational Physics, 325 (2016), pp. 53–73.
- [56] G. M. VASIL, D. LECOANET, K. J. BURNS, J. S. OISHI, AND B. P. BROWN, Tensor calculus in spherical coordinates using Jacobi polynomials. Part-I: Mathematical analysis and derivations, Journal of Computational Physics: X, 3 (2019), p. 100013.
- [57] G. M. VASIL AND M. R. E. PROCTOR, Dynamic bifurcations and pattern formation in melting-boundary convection, Journal of Fluid Mechanics, 686 (2011), pp. 77–108.
- [58] H. WEYL, On the Volume of Tubes, American Journal of Mathematics, 61 (1939), pp. 461– 472.
- [59] E. B. WILSON AND J. W. GIBBS, Vector Analysis: A Text-book for the Use of Students of Mathematics & Physics: Founded Upon the Lectures of J. W. Gibbs, Scribner, 1901.