Feed-Forward Blocks Control Contextualization in Masked Language Models

Goro Kobayashi^{1,2} **Tatsuki Kuribayashi**^{1,3} **Sho Yokoi**^{1,2} **Kentaro Inui**^{1,2} ¹ Tohoku University ² RIKEN ³ Langsmith Inc.

qoro.koba@dc.tohoku.ac.jp

{kuribayashi, yokoi, inui}@tohoku.ac.jp

Abstract

Understanding the inner workings of neural network models is a crucial step for rationalizing their output and refining their architecture. Transformer-based models are the core of recent natural language processing and have been analyzed typically with attention patterns as their epoch-making feature is contextualizing surrounding input words via attention mechanisms. In this study, we analyze their inner contextualization by considering all the components, including the feed-forward block (i.e., a feedforward layer and its surrounding residual and normalization layers) as well as the attention. Our experiments with masked language models show that each of the previously overlooked components did modify the degree of the contextualization in case of processing special word-word pairs (e.g., consisting of named entities). Furthermore, we find that some components cancel each other's effects. Our results could update the typical view about each component's roles (e.g., attention performs contextualization, and the other components serve different roles) in the Transformer layer.

1 Introduction

Transformer-based models (Vaswani et al., 2017) have improved state of the art in a variety of natural language processing (NLP) tasks (Devlin et al., 2019; Liu et al., 2019; Lan et al., 2020). To rationalize their output and explore better architectures, substantial research has developed analysis methods and interpreted their inner workings (Rogers et al., 2020). Having started from limited analyses such as observing only the attention weight patterns (Clark et al., 2019; Kovaleva et al., 2019; Mareček and Rosa, 2019, etc.), recent studies have broadened the target scope to the entire attention module, its surrounding residual layer, and normalization layer (Abnar and Zuidema, 2020; Kobayashi et al., 2021). Still, they typically ignored the interactions between the attention and feed-forward (FF) modules, even though FF has many parameters and can also overwrite the contextualization processed by attention. Thus, studies analyzing the input contextualization with FF out of scope might have provided incomplete conclusions. Workings of FF has been analyzed from a different perspective: FF can be seen as an attention-like mechanism (key-value memories), accessing the information stored in its weight parameters (Geva et al., 2021; Dai et al., 2022).

In this study, we bridge the gap in our understanding of the workings of the FF modules by empirically investigating their role from a typical contextualization perspective. Technically, we expanded the norm-based analysis of the contextualization (Kobayashi et al., 2020, 2021) to additionally consider the FF modules and observe how they change the inner contextualization in the Transformer layer. Specifically, we review the typical view that attention and FF play different roles to each other (i.e., attention controls contextualization among input tokens, and FF controls storing/accessing knowledge in parameters).

Our experiments with masked language models revealed that FF modules did overwrite the attention modules' contextualization effect. They boosted the interaction of specific token-to-token pairs, such as subwords from the same word and/or named entities. This highlights the importance of considering FF when interpreting/visualizing the model's input contextualization mechanism. In addition, we discovered that even the components surrounding the FF network (e.g., residual and normalization layer) tend to cancel out their contextualization effects on each other, suggesting the redundancy of the Transformer layer's processing.

2 Background

2.1 Transformer layer and attribution map

A Transformer consists of a stack of layers. Each layer is generally composed of four types of components: multi-head attention (ATTN), residual connection (RES), layer normalization (LN), and feed-forward network (FF), as shown in Figure 1. That is, a single Transformer layer¹ can be written as the following composite function:

$$\begin{aligned} \boldsymbol{y}_i &= \operatorname{Layer}(\boldsymbol{x}_i; \boldsymbol{X}) \\ &= (\operatorname{LN2} \circ \operatorname{RES2} \circ \operatorname{FF} \\ &\circ \operatorname{LN1} \circ \operatorname{RES1} \circ \operatorname{ATTN})(\boldsymbol{x}_i; \boldsymbol{X}) \\ &= (\operatorname{FFB} \circ \operatorname{ATB})(\boldsymbol{x}_i; \boldsymbol{X}), \end{aligned} \tag{1}$$

where *i*-th input $\boldsymbol{x}_i \in \mathbb{R}^d$ in context $\boldsymbol{X} := [\boldsymbol{x}_1^\top, \dots, \boldsymbol{x}_n^\top]^\top \in \mathbb{R}^{n \times d}$ is updated to $\boldsymbol{y}_i \in \mathbb{R}^d$. Boldface letters such as \boldsymbol{x} denote row vectors, and \circ denotes the composition of the function. We call the composite function $(\text{LN1} \circ \text{RES1} \circ \text{ATTN})(\cdot)$ attention block; ATB, and the function $(\text{LN2} \circ \text{RES2} \circ \text{FF})(\cdot)$ feed-forward block; FFBs.

Our interest lies in how strongly each input $x_j \in X$ affects the computation of a particular output y_i . Such attributions are typically visualized as **attribution maps**, whose (i, j) cell represents the degree of the contribution of x_j to the computation of y_i . In short, we study the dynamic "growth" of the attribution maps throughout the layer in order to elucidate the exact role of each component (right part of Figure 1).

2.2 Components in the FF block

We briefly review each function in the FFBs. We will denote the input to the FF block by $x'_i := (\text{LN1} \circ \text{RES1} \circ \text{ATTN})(x_i; X) \in \mathbb{R}^d$.

Feed-forward network (FF): FF updates each token representation x'_i via a two-layered fully connected network:

$$FF(\boldsymbol{x}'_i) = g(\boldsymbol{x}'_i \boldsymbol{W}_1 + \boldsymbol{b}_1) \boldsymbol{W}_2 + \boldsymbol{b}_2 \in \mathbb{R}^d, \quad (2)$$

where $W_1 \in \mathbb{R}^{d \times d'}$ and $W_2 \in \mathbb{R}^{d' \times d}$ are the weight matrices, and $b_1 \in \mathbb{R}^{d'}$ and $b_2 \in \mathbb{R}^{d}$ are the bias vectors. Between the two transformations, a nonlinear activation function $g(\cdot)$, e.g., GELU (Hendrycks and Gimpel, 2016), is applied.

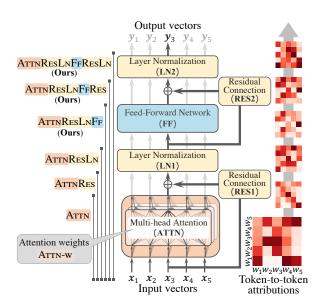


Figure 1: The left block diagram presents Transformer later and analysis scopes adopted in this study. The right part illustrates the component-bycomponent change of the attribution maps. Here, the cell colors represent the degree of the corresponding attribution.

Residual connection (RES): RES2 adds a vector that bypasses FF:

$$(\text{RES2} \circ \text{FF})(\boldsymbol{x}'_i) = \text{FF}(\boldsymbol{x}'_i) + \boldsymbol{x}'_i \in \mathbb{R}^d.$$
 (3)

Layer normalization (LN): LN2 modifies each token representation $x_i'' := (\text{RES2} \circ \text{FF})(x_i')$ in a context-independent manner. Specifically, LN first normalizes the vector; subsequently it applies a transformation with learnable parameters $\gamma \in \mathbb{R}^d$ and $\beta \in \mathbb{R}^d$:

$$\operatorname{LN}(\boldsymbol{x}_{i}'') = \frac{\boldsymbol{x}_{i}'' - m(\boldsymbol{x}_{i}'')}{s(\boldsymbol{x}_{i}'')} \odot \boldsymbol{\gamma} + \boldsymbol{\beta} \in \mathbb{R}^{d}, \quad (4)$$

where $m(\mathbf{x}_i'')$ and $s(\mathbf{x}_i'') \in \mathbb{R}$ denote the elementwise mean and standard deviation, respectively. Further, \odot denotes element-wise multiplication.

2.3 Norm-based analysis of contextualization

Kobayashi et al. (2020, 2021) analyzed the contextualization performed in the ATBs using vector norms. There, they proved that the operation of ATBs, $\boldsymbol{y}_i^{\text{ATB}} = \text{ATB}(\boldsymbol{x}_i)$, could be rewritten into the sum of transformed inputs (i.e., intermediate representations of context tokens):

$$\boldsymbol{y}_{i}^{\mathrm{ATB}} = \sum_{j} F_{i}^{\mathrm{ATB}}(\boldsymbol{x}_{j}; \boldsymbol{X}).$$
 (5)

¹We focus on the post-LN, encoder layer of the Transformer. We name the first residual/normalization RES1/LN1, and the second RES2/LN2.

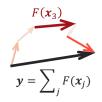


Figure 2: An illustration of the sum of the decomposed vectors. The intuition is that the longer the vector is, the more it contributes to the output y.

Then, the norm $||F_i^{\text{ATB}}(\boldsymbol{x}_j)||$ is considered as the degree of the attribution of input context token representation \boldsymbol{x}_j to the output \boldsymbol{y}_i (see Figure 2).

One of the advantages of this norm-based analysis is explicitly considering the impact of input \boldsymbol{x} (see Kobayashi et al. (2020)). Suppose that an output vector is computed by weighted sum $\boldsymbol{y}_i = \alpha_{i,1}\boldsymbol{x}_1 + \alpha_{i,2}\boldsymbol{x}_2$, and the interest lies in the attribution of \boldsymbol{x}_2 to \boldsymbol{y}_i . Observing $\|\alpha_{i,2}\boldsymbol{x}_2\|$ has an advantage over merely observing the weight $\alpha_{i,2}$, such as raw attention weights and simple gradients in the case, for example, \boldsymbol{x}_2 is zero vector. In addition, the norm-based analysis is computationally friendly; this requires only forward computation of the model and calculating the norm of the transformed input.

3 Proposal: Analyzing contextualization by FFBs

Expanding on the analyses of ATBs (ATTN, RES1, and LN1), this study further broadens the analysis scope to include FFBs (FF, RES2, and LN2 layers).

Intuition: Although FFBs are applied to each input (token) representation independently, FFBs can manipulate the token-to-token interactions already computed in the attention block. For example, if the FF simply expands/shrinks specific directions in the embedding space, the attributions (i.e., the norm of specific decomposed input vectors $||F(x_j)||$) can be changed after application of the FF (Figure 3). In addition, the attributions can be modified by RES and LN (Kobayashi et al., 2021; Modarressi et al., 2022). That is, FFBs have the potential to update the token-to-token attribution maps.

3.1 Expanding norm-based analysis

Problem: We expand the norm-based analysis (introduced in Section 2.3) to incorporate FFB.

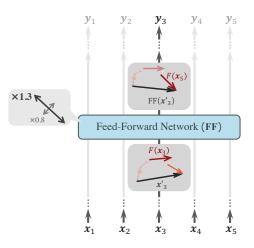


Figure 3: An illustration of the contextualization effect by FF. Here, output y_3 is computed based on $[x_1, \dots, x_5]$. Based on the vector norm, the most influential input seems to be x_3 before FF; however, after the FF's transformation, x_5 becomes the most influential input considering FF's effect.

This cannot be achieved naively because FF involves a nonlinear activation function $g(\cdot)$ (e.g., GELU). In general, a nonlinear function cannot be additively decomposed as a linear function can because the distributive law is not applicable.

Solution: We decomposed the activation function $g(\cdot)$ by applying *Integrated Gradients* (IG, Sundararajan et al., 2017). Let us denote the input vector to g by $z \in \mathbb{R}^d$. Suppose z is additively decomposed as $z = \sum_j z_j$, i.e., the k-th element in z is $z^{(k)} = \sum_j z_j^{(k)}$. Then, $g(z^{(k)})$ and g(z)could be decomposed as follows using IG²:

$$g(z^{(k)}) = g(\sum_{j} z_{j}^{(k)}) = \sum_{j} \mathrm{IG}_{j}(g, z^{(k)})$$
$$\mathrm{IG}_{j}(g, z^{(k)}) \coloneqq z_{j}^{(k)} \int_{\alpha=0}^{1} \frac{\partial g(\alpha \sum_{h} z_{h}^{(h)})}{\partial z_{j}^{(k)}} \mathrm{d}\alpha$$
$$\therefore g(\boldsymbol{z}) = \sum_{j} F^{g}(\boldsymbol{z}_{j}) \coloneqq \sum_{j} \left[\mathrm{IG}_{j}(g, z^{(1)}), \cdots \right].$$
(6)

Here, by convention, symbol g (e.g. GELU) is overloaded: $g(z) = [g(z^{(1)}), ...]$. Then, FF can be decomposed as

$$FF(\sum_{j} \boldsymbol{z}_{j}) = \left(\sum_{j} F^{g}(\boldsymbol{z}_{j} \boldsymbol{W}_{1}) \boldsymbol{W}_{2}\right) + \boldsymbol{b}^{FF},$$
(7)

²We used the zero vector as the baseline for applying IG.

where $\boldsymbol{b}^{\mathrm{FF}}$ is a vector derived from biases.

Using the above decomposition of FF and the exact decomposition of ATTN, RES, and LN shown by Kobayashi et al. (2020, 2021), the entire Transformer layer can be written as the sum of vector-valued functions with each input vector $x_i \in X$ as an argument:

$$\begin{aligned} \boldsymbol{y}_{i} &= \operatorname{Layer}(\boldsymbol{x}_{i}; \boldsymbol{X}) \\ &= (\operatorname{LN2} \circ \operatorname{RES2} \circ \operatorname{FF})(\sum_{j} F_{i}^{\operatorname{ATB}}(\boldsymbol{x}_{j})) + \boldsymbol{b}^{\operatorname{Layer}} \\ &= \left(\sum_{j} F_{i}^{\operatorname{Layer}}(\boldsymbol{x}_{j})\right) + \boldsymbol{b}^{\operatorname{Layer}}. \end{aligned}$$
(8)

Here, the norm $||F_i^{\text{Layer}}(x_j)||$ is interpreted as the contribution of x_j to y_i .

Notably, IG has an ideal property when used together with the norm-based analysis: the total value should not change before and after decomposition ("Completeness"). In other words, IG ensures the equivalence in Equation 6.

On the other hand, IG requires multiple backward computations while norm-based analysis with simple decomposition requires one forward computation. Our approach of applying IG only for the decomposition of the non-linear part and applying simple decomposition for the other parts is reasonable in terms of computational cost. An alternative approach will be to apply other methods such as *Shapley Value* (Lloyd S., 1953) instead of IG, but this was very computationally expensive and could not be adopted, at least within the academia budget. Comparing the results obtained by such an approach with ours can be our future work.

3.2 Quantifying the attribution changes

We quantified the difference of contextualization effects observed by different scopes/methods (e.g., whether FFBs are included or not).

Creating attribution map: For each layer, we computed a token-to-token attribution map $(\mathbb{R}^{n \times n})$ for a particular input sequence of length n. We created the attribution maps by each of the following seven methods (Figure 1):

- ATTN-W: Analyzing ATTN with attention weights (Clark et al., 2019, etc.).
- ATTN-N: Analyzing ATTN using vector norms (Kobayashi et al., 2020). Unlike ATTN-W, this method considers value vectors as well.

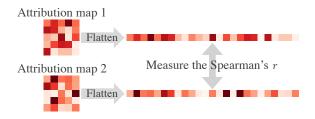


Figure 4: Procedures of comparing given two attribution maps. First, the maps are flatted to vectors. Then, the similarity of the two vectors is measured with Spearman's r.

- ATTNRES-N: Analyzing ATTN and RES1 using vector norms (Kobayashi et al., 2021).
- ATTNRESLN-N: Analyzing the attention block (i.e., ATTN, RES1, and LN1) using vector norms (Kobayashi et al., 2021)
- ATTNRESLNFF-N (proposed): Analyzing components up to FF using vector norms.
- ATTNRESLNFFRES-N (**proposed**): Analyzing components up to RES2 using vector norms.
- ATTNRESLNFFRESLN-N (**proposed**): Analyzing the whole layer (all components) using vector norms.

The (i, j) element of the created map represents the contribution of one input x_j to the output y_i . For example, when we use ATTN-W, the (i, j) element is attention weight $\alpha_{i,j}$.

Comparing attribution maps: For two specific analysis scopes/methods (e.g., whether FFBs are included or not), the similarity between two tokento-token maps obtained by each method was quantified. We followed some procedure of representational similarity analysis (Kriegeskorte et al., 2008). That is, given two attribution maps, each matrix ($\mathbb{R}^{n \times n}$) was flattened into a vector (\mathbb{R}^{n^2}), and the Spearman's rank correlation coefficient between the two vectors was calculated (Figure 4). The similarity scores are computed for each layer and input sequence, and the average is reported.

4 Experiment 1: Contextualization by FF, RES2, and LN2

Does expanding the analysis scope yield a different token-to-token contextualization map? Considering the attention weights (ATTN-W) as the simplest baseline, we provide an overview of the contextualization changes from this baseline by adding components. To sum up, previously ig-

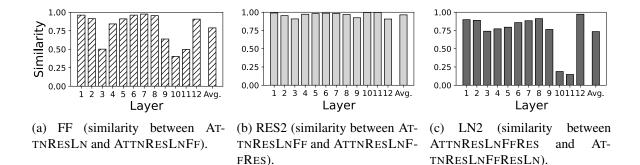


Figure 5: Similarities between the attribution maps computed before and after each component in FFBs (FF, RES2, and LN2). The lower the bar, the more drastically the attribution maps change due to the target component.

Scope (analysis method)	Similarity with the previous scope
Attn-W	-
Attn-N	0.48
AttnRes-N	0.41
AttnResLn-N	0.91
AttnResLnFf-N	0.79
ATTNRESLNFFRES-N	0.96
ATTNRESLNFFRESLN-N	0.73

Table 1: Similarity scores between the attribution maps computed with two scopes that differ by only one step. For example, the ATTN-N row denotes the similarity score between ATTN-W and ATTN-N. The values are averaged over all layers.

nored FFBs indeed affect contextualization.

Models: We used 11 variants of the masked language models (BERT and RoBERTa with different sizes or seeds).³ Note that owing to space limitation, we discuss the results only for the BERTbase. However, we found similar results for the other models, and our findings in this section generalize across the wide masked language models.

Data: We experimented with Wikipedia excerpts (992 sequences) (Clark et al., 2019)⁴ and the Stanford Sentiment Treebank v2 dataset (872 sequences from validation set) (SST-2, Socher et al., 2013). Note that owing to space limitation, we discuss the results only on the Wikipedia. However, we found similar results for SST-2, and

our findings in this section generalize across the input domains. Each sequence were fed into the models with masking 12% tokens as done in the case of the BERT training procedure⁵. The input was segmented by each model's pre-trained tok-enizers; analysis was conducted at the subword level.

Components increasingly change the contextualization: Table 1 lists the similarity scores between the token-to-token maps computed with each pair of two scopes that differ by only one step. The results suggest the general trends that broadening analysis scope with considering an additional component changes the mixing trend more or less (i.e., similarity score is not 1.0).

FF does modify contextualization: Figure 5a shows that the similarities between the token-to-token maps computed with and without FF (ATTNRESLNFF v.s. ATTNRESLN) vary from 0.40 to 0.98, and the average is 0.79. This result reveals that FFs especially in certain layers (e.g., the 3rd and 9th–11th layers in the BERT-base) play substantial roles in controlling the contextualization.

RES2 modifies contextualization slightly: Figure 5b shows that the similarities between the token-to-token maps computed with and without RES2 (ATTNRESLNFFRES v.s. ATTNRESLNFF) vary from 0.91 to 1.00, and the average is 0.96. This result suggests that RES2s made relatively slight changes to the contextualization.

LN2 does modify contextualization: Figure 5c shows that the similarities between the token-to-token maps computed with and without LN2 (ATTNRESLNFFRESLN v.s. AT-

³Six BERTs (uncased) with different sizes (large, base, medium, small, mini, and tiny) (Devlin et al., 2019; Turc et al., 2019), plus three BERTs-base with different seeds (Sellam et al., 2022), plus two RoBERTas with different sizes (large and base) (Liu et al., 2019).

⁴Published at https://github.com/clarkkev/ attention-analysis.

 $^{^{5}15\%}$ randomly selected tokens were replaced with $[{\tt MASK}]$ for 80% of the time.

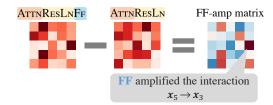


Figure 6: FF-amp matrix is computed by subtracting the attribution map before FF (ATTNRESLN) from that after FF (ATTNRESLNFF).

TNRESLNFFRES) vary from 0.14 to 0.97, and the average is 0.73. This result reveals that LN2s also change the contextualization—this finding is consistent with Modarressi et al. (2022). In particular, LN2s in certain layers (the 10th–11th layers) play substantial roles in controlling contextualization.

5 Experiment 2: Effects by FF

The role of FFs in the Transformer layer is still debated (Geva et al., 2021; Dai et al., 2022). In addition, FFs occupy the largest number of parameters in the Transformer layer. These facts motivated us to further investigate the effect of FF on input contextualization.

Specifically, we analyzed the difference between attribution maps before and after FFs (ATTNRESLN-N v.s. ATTNRESLNFF-N), as illustrated in Figure 6.⁶ We call this difference map **FF-amp matrix** and the values in each cell **FFamp score**. A larger FF-amp score of the (i, j) cell in the matrix presents that the contribution of input x_j to output y_i is more amplified by FF. We aggregated the average FF-amp score amp (w_j, w_i) for each subword type pair $(w_j, w_i)^7$.

5.1 Qualitative analysis

What specific modifications to contextualization does FF make? As an exploratory analysis to answer this question, we started by observing the token-to-token interactions amplified by FFs.

Settings: We experimented with BERT-base for model and the Wikipedia excerpts for data. Each sequence were fed into the models without masking tokens.

FFs amplify interactions between related tokens: Table 2 lists a subset of the top 10

Layer	Amplified token-pairs
1	(opera, soap), (##night, week)
3	(toys, ##hop), (', t)
6	(with, charged), (fleming, colin)
9	(but, difficulty), (she, teacher)
11	(tiny, tiny), (highway, highway)

Table 2: Token pairs sampled from the top 10 most-amplified subword pairs by FF in each layer. See the FF rows in Table 3 for the full list.

pairs (w_j, w_i) having the largest FF-amp score amp (w_j, w_i) in each layer. We observed that FFs did not modify the token-to-token interactions randomly, but rather modified interactions associated with some linguistic relationships. For example, in the early layers, it seems that FF amplified the contributions between adjacent tokens having idioms (e.g., *soap* and *opera*) and subwords forming one word (e.g., *week* and *##night*). In the middle layers, words forming phrasal verbs (e.g., *charged* and *with*), named entities (e.g., *colin* and *fleming*), and having semantic connections (e.g., *teacher* and *she*) were amplified. In the later layers, the interactions between the same words occurring at different positions were amplified.

5.2 Quantitative analysis

Regarding the quantitative analysis, we especially focused on the subword pairs sharing (i) the same original token (e.g., *week* and *##night*) and (ii) named entity unit (e.g., *colin* and *fleming*).

We analyzed whether the target subword pairs (e.g., forming the same token) got greater amplification by FF (i.e., larger $amp(w_j, w_i)$) than the other pairs on average. Specifically, we compared the average FF-amp score $amp(w_j, w_i)$ for the following two groups of subword pairs:

Target pairs: in the word-split experiment, subword pairs originally forming the same token (e.g., *week* and *##night*). In the named entity experiment, those originally forming the same entity unit (e.g., *colin* and *fleming*).

Other pairs: subword pairs not satisfying the criteria of the **target pairs** group. Note that these pairs were sampled so as to make the subwordto-subword distance distributions the same as the **target pairs** group. This removes the possibility that the difference simply stems from positional biases.

⁶Before the subtraction, the two maps were normalized so that the sum of the values of each column was 1; this normalization facilitates the inter-method comparison.

⁷Pairs consisting of the same subword (w_j, w_j) and/or pairs occurring only once were excluded from the analysis.

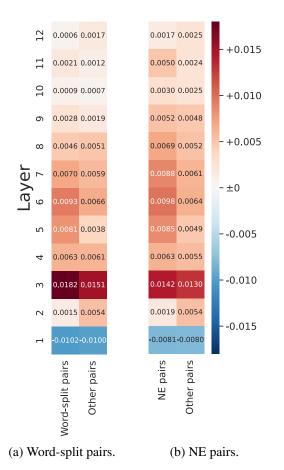


Figure 7: Average attribution change (FF-amp scores) of certain subword pairs due to the FF's effect. The results are from each layer of BERT.

5.2.1 Subwords from the same token

Settings: We experimented with BERT-base for model and the Wikipedia excerpts for data. Each sequence were fed into the models without masking tokens.

Results: Figure 7a shows the average $s(w_j, w_i)$ in each layer. In the middle and later layers, the target (**word-split pairs**) group had a larger FF-amp score than the **other pairs** group. Figure 8 also shows that the targeted subword pairs have larger FF-amp scores than the other pairs from the perspective of distributional differences. This difference of the average FF-amp value was significant at the 3rd-7th and 9th-11th layers with the unpaired bootstrap test (p = 0.05).

5.2.2 Named entities

Settings: We experimented with BERT-base for model and the standard CoNLL-2003 Named Entity Recognition dataset (1,000 sequences from validation set) (CoNLL'03, Tjong Kim Sang and De Meulder, 2003) for data. Each sequence were

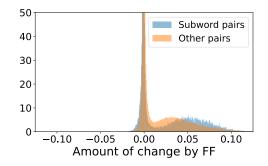


Figure 8: The contrast of the histograms of attribution changes by FF (FF-amp scores) between the word-split pairs and the other pairs. This shows the results in the 3rd layer of BERT.

fed into the models without masking tokens, and named entities (NE) in each sequence were identified from its annotation labels.

Results: We also analyzed whether subword pairs from the same named entity expression have a larger FF-amp score than the other pairs. Figure 7b shows that in most layers, FF tends to amplify the interactions between the tokens forming named entities (i.e., NE pairs) more than the other pairs. The bootstrap test also revealed that the amplification for the NE pairs by FF was significantly larger than the other pairs at the 3rd–11th layers.

6 Analysis: Layer dynamics

In this section, we analyze the interaction between the components in the Transformer layer. Specifically, we investigated how FF's contextualization effect is overwritten by the immediate RES2 and LN2. The results revealed that they tend to weaken the FF's effect, although distinctive trends shown in Section 5 still remain.

Models: We investigated 11 variants of the masked language models described in Section 4. However, in Section 6.3, we experimented only with BERT-base because it needs to refers to the results in Section 5.2.

Data: We experimented with Wikipedia and SST-2 described in Section 4. However, in Section 6.3, we also used CoNLL'03 because it needs to refers to the results in Section 5.2.

6.1 RES2 and FF

Regarding the report that RES1 overwrites the contextualization of ATTN (Kobayashi et al.,

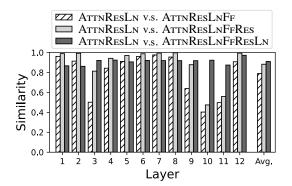


Figure 9: Similarities between attribution maps computed before FFB (ATTNRESLN) and those with more extended scopes. The higher the bar, the maps with the extended scope are more similar to those computed immediately before FFBs.

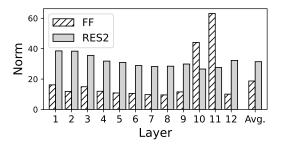


Figure 10: Averaged norm of the output vectors from FF and the bypassed vectors via RES2, calculated on the Wikipedia data.

2021), we analyze whether the RES2 has the same characteristics as the RES1.

RES2 cancels the FF's effect: Figure 9 shows the similarity between the attribution maps computed just before the FFBs (ATTNRESLN) and those computed within the FFBs (ATTNRESLNFF, ATTNRESLNFFRES, and ATTNRESLNFFRESLN). In all the layers, ATTNRESLN (before FFBs) is more similar to ATTNRESLNFFRES than to ATTNRESLNFF (ATTNRESLNFFRES > ATTNRESLNFF in Figure 9). This suggests that RES2 dilutes the contextualization effect caused by FF.

Mechanism of cancellation: RES2 bypasses the FF input vectors to the output of FF (Equation 3). Suppose that the bypassed vector is larger (in the sense of norm) than the FF's output, the transformation by FF could be diluted. We observed that this is truly the case; the vectors before FF (i.e., vectors bypassed via RES2) are larger than those after FF (i.e., vectors via FF) in the L2 norm in most layers (Figure 10). Notably, Figure 10 shows that the 10th–11th layers have oppo-

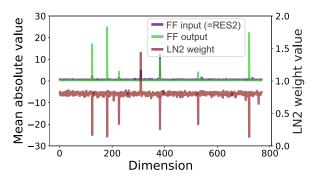


Figure 11: Mean absolute value in each dimension of the input/output vectors of FF. Wikipedia data was used, and the LN2 weight values at the 10th layer were shown.

site trends; the output from FF has a larger norm than the bypassed vector.

6.2 LN2 and FF

We also analyzed the interaction between FF and LN2.

LN2 cancels the FF's effects in certain layers: Figure 9 also shows the similarity between attribution map immediately before the FFBs (ATTNRESLNFFRES) and after FF, RES, and LN2 (ATTNRESLNFFRESLN). In the 10th–11th layers, where residual did not strongly cancel the FF's effect, LN2 complements this canceling effect. LN2 makes the attribution maps similar to those before the FFBs (ATTNRESLNFFRESLN>ATTNRESLNFFRES). As a result, the FFBs tend to cancel the FF's contextualization effect in all the layers.

Mechanism of cancellation: How did LN2 cancel the FF's effect at the 10th-11th layers? We first observed that the output vectors of FF had outliers in some specific dimensions. Then, we also found that the weight γ of LN2 shrinks these special dimensions (Figure 11). Based on these observations, when removing the special dimensions (bottom 1% with the lowest value of γ) of the output vector of FF and re-calculating the attribution map (ATTNRESLNFF), the re-calculated maps become quite similar to those before FFBs (from 0.40 to 0.88 in the similarity score at the 10th layer, and from 0.50 to 0.94 at the 11th layer). Thus, FF's contextualization effect is realized using very specific dimensions, and LN2 cancels the effect by shrinking these special dimensions. Note that a related phenomenon was discovered by Modarressi et al. (2022): LN2 and LN1 cancel




Figure 12: Similarity scores between the attribution maps computed with different analysis scopes. Values are averaged over layers.

each other out by outliers in their weights. Taken together, LN2 cancels both LN1 and FF.

6.3 All the scopes

Finally, we compared the attribution maps produced from all the seven methods/scopes described in Section 3.2. Similarity scores for each attribution maps pair, averaged over layers/input sequences, are shown in Figure 12. A notable result is the surprisingly high similarity between ATTNRES and ATTNRESLNFFRESLN (0.99, the red frame in the figure). That is, at least from the perspective of contextualization, the Transformer layer appears as if the block of LN1, FF, RES2, and LN2 do not work as significantly as expected from the number of their parameters, suggesting the redundancy of Transformers. This may support the existing reports that FFs perform other than contextualization or imply that such workings are also minuscule. Clarifying which is real is an interesting future direction.

Distinctive effects of FF remains: Does the surprisingly high similarity between ATTNRES and ATTNRESLNFFRESLN entail that our observed effect by FF (Section 5) disappears when considering LN1? We qualitatively observed the survived attribution changes through LN1, FF, RES2, and LN2. Table 3 shows top-ten word pairs whose interaction is amplified the most by LN1, FF, RES2, and LN2. The bold pairs are overlapped

in the top-ten list based on the FF's effect alone. We found similar trends remain even when the LN1 is included; for example, word pairs forming idioms (e.g., *cell* and *phones*), subword pairs forming one word (e.g., *det* and *##our*), and word pairs having semantic connections (e.g., *teacher* and *her*) remained particularly amplified. This indicates that the block of LN1, FF, RES2, and LN2 indeed has a little linguistic effect on the contextualization in the Transformer layer.

7 Related work

7.1 Inner workings of Transformers

Motivated by the black-box nature of neural-based models, numerous studies have attempted to interpret their, especially Transformers', inner workings (Carvalho et al., 2019; Rogers et al., 2020; Braşoveanu and Andonie, 2020). Such studies range from, for example, observing attention weights (Clark et al., 2019; Kovaleva et al., 2019; Reif et al., 2019; Lin et al., 2019; Mareček and Rosa, 2019; Htut et al., 2019; Raganato and Tiedemann, 2018), gradients (Brunner et al., 2020), and value-weighted vector norms (Kobayashi et al., 2020). The analysis scope has been further extended from attention only to including RES1 (Abnar and Zuidema, 2020), RES1 and LN1 (Kobayashi et al., 2021), and RES1, LN1, and LN2 (Modarressi et al., 2022). These show, for example, RES1 largely cancels the effects of ATTN (Kobayashi et al., 2021). This study newly incorporated all the component including FF and analyzed their component-by-component dynamics of the input contextualization.

The norm-based analysis we follow has several advantages that the decomposition is exact except in the non-linear part, that the impact of input $(||\boldsymbol{x}||)$ is considered unlike the vanilla gradient, and that only the forward computation is required. We take the advantage of this norm-based analysis and gradient-based method that is applicable to non-linear part.

7.2 Feed-forward network in Transformers

FFs occupy a large portion of parameters in Transformers; analyzing their underlying roles gains attention. Oba et al. (2021) revealed that the neurons in BERT's FF are activated when specific phrases are fed into; this finding may be related to our results that the FF in certain layers amplifies interactions between closely related tokens. Geva et al. (2021) and Dai et al. (2022) examined the knowledge stored in FFs through viewing them as keyvalue memories. These approaches are orthogonal to ours since they focus on what information is stored in FFs' parameters, while we are interested in how FFs interact with input contextualization. Our results on the sensitivity of FFs to the named entity suggest that FFs, more or less, have knowledge about named entities, this may be connected to the view that FF could be considered as a sort of knowledge base. Notably, from a theoretical viewpoint, Dong et al. (2021) argues that FFs work as to avoid the degeneration of the representations computed within the Transformer layer.

8 Conclusions

We have incorporated all the components of the Transformer layer into the analysis of the model's contextualization mechanism. Our experiments using masked language models have shown that FFs did modify the degree of contextualization in specific (e.g., words consisting of named entities) word-word pairs. This could update the typical view about the role of each component in the Transformer layer (e.g., ATTN performs contextualization, and FF plays different roles) and highlight the importance of analyzing FF in studying the input contextualization mechanism. We also implied the redundancy of the processing within the Transformer layer; specific components (e.g., FF and LN2) tend to weaken each other's contextualization effects. Extending our analysis into other variants of Transformers (e.g., unidirectional LMs) and analyzing inter-layer dynamics could be fascinating future directions.

Acknowledgements

We would like to thank the members of the Tohoku NLP Lab for their insightful comments. This work was supported by JSPS KAKENHI Grant Number JP22J21492, JP22H05106, and JP22H03654. In addition, this work was supported by JST ACT-X Grant Number JPMJAX200S and JST CREST Grant Number JPMJCR20D2, Japan.

Layer	Modules	Top amplified token-pairs
1	FF	(##ili, ##our, det), (##iques, ##mun), (##cend, trans), (outer, space), (res), (##ific, honor), (##nate, ##imi), (opera, soap), (deco, art), (##night, week)
	LnFfResLn	(##iques, ##mun), (##our, det), (opera, soap), (outer, space), (##nate, ##imi), (##cend, trans), (##ific, honor), (deco, art), (cell, phones), (hop, hip)
2	FF	(##roy, con), (guard, national), (america, latin), (easily, could), (##oy, f), (marshall, islands), (##ite, rec), (channel, english), (finance, finance), (##ert, rev)
	LnFfResLn	(##roy, con), (marshall, islands), (guard, national), (##oy, f), (bari, [SEP]), (pumped, [SEP]), (aggregate, [SEP]), (##unt, br), (##ran, k), (healthcare, [SEP])
3	FF	(', t), (##mel, ##ons), (hut, ##chin), (water, ##man), (paso, ##k), (avoid, ##ant), (toys, ##hop), (competitive, ##ness), (##la, ##p), (##tree, ##t)
	LnFfResLn	(##mel, ##ons), (paso, ##k), (hut, ##chin), (##tree, ##t), (##ga, ##ble), (##em, ##bling), (##nga, ##nd), (water, ##man), (##lot, ##ons), (##la, ##p)
4	FF	(##l, ds), (##l, ##tera), (##cz, ##ave), (##r, ##lea), (##e, beth), (##ent, ##ili), (##er, ##burn), (##et, mn), (##ve, wai), (##rana, ke)
	LnFfResLn	(##l, ds), (##l, ##tera), (##ve, wai), (##t, scan), (##cz, ##ave), (##led, ##ru), (##et, mn), (##ious, ##car), (##ps, ##rip), (##ot, ##tri)
5	FF	(##ent, ##ili), (##ious, ##car), (##on, ##ath), (##l, ds), (##r, ##ense), (##ence, ##ili), (res, ##ili), (##rative, ##jo), (##ci, ##pres), (##able, ##vor)
5	LnFfResLn	(##ent, ##ili), (res, ##ili), (##ence, ##ili), (##ious, ##car), (##bling, ##em), (inn, ##ova), (##ci, ##pres), (##l, ds), (pre, ##car), (##ment, ##ear)
6	FF	(on, clay), (with, charged), (##ci, ##pres), (be, considers), (on, behalf), (fleming, colin), (##r, ##lea), (-, clock), (##ur, nam), (by, denoted)
	LnFfResLn	(with, charged), (press, associated), (on, clay), (-, clock), (be, considers), (##ci, ##pres), (with, tasked), (##under, there), (on, behalf), (##me, ##oso)
7	FF	(##ons, ##mel), (vi, saint), (vi, st), (##l, ##ife), (##ti, jon), (##i, wii), (##en, ##chel), (##son, bis), (vessels, among), (##her, ##rn)
	LnFfResLn	(##ons, ##mel), (located, seat), (does, rarely), (en, ##rcle), (vi, saint), (##l, ##ife), (vi, st), (on, seat), (en, ##qui), (have, respect)
8	FF	(##ano, ##lz), (bo, ##lz), (nathan, or), (arabia, against), (sant, ##ini), (previous, unlike), (saudi, against), (##ia, ##uring), (he, gave), (tnt, equivalent)
	LnFfResLn	(##ano, ##lz), (bo, ##lz), (an, step), (cal, ##ssi), (##vo, ##ssi), (sant, ##ini), (previous, unlike), (##core, ##ssi), (benito, mussolini), (ho, ##bb)
9	FF	(no, situation), (##ek, czech), (according, situation), (decided, year), (v, classification), (eventually, year), (but, difficulty), (##ference, track), (she, teacher), (might, concerned)
	LnFfResLn	(no, situation), (according, situation), (decided, year), (eventually, year), (give, situation) (she, teacher), (if, situation), (that, ##rized), (her, teacher), (empty, paris)
10	FF	(jan, ##nen), (hee, ## 1), (primary, stellar), (crete, crete), (nuclear, 1991), (inspector, police), (##tu, ##nen), (quote, quote), (f, stellar), (v, stellar)
	LnFfResLn	(jan, ##nen), (##en, cork), (##tu, ##nen), (##ds, dutch), (classification, stellar), (currently, agent), (inspector, police), (marko, ##nen), (v, stellar), (link, ##oping)
11	FF	(tiny, tiny), (##water, ##water), (hem, hem), (suddenly, suddenly), (fine, singer), (henley, henley), (highway, highway), (moving, moving), (dug, dug), (farmers, agricultural)
	LnFfResLn	(on, photographer), (serra, catalonia), (##tu, ##nen), (de, catalonia), (jan, ##nen), (th, greenland), (##ll, catalonia), (classification, stellar), (##ron, stars), (##k, khmer)
12	FF	(luis, luis), (tong, 同), (board, judicial), (##i, index), (一, 一), (four, fifty), (cloud, thunder), (located, transmitter), (##ota, ##ɔ), (##ss, analysis)
	LnFfResLn	(##i, index), (tong, 同), (four, fifty), (##ota, ##ɔ), (##ss, analysis), (atlantic, atlantic), (nine, eight), (1966, 1965), (##er, rural), (high, uhf)

Table 3: Word pairs for which FF or LN1–LN2 amplified the interaction the most. Overlapping pairs in FF and LN1–LN2 are in bold.

References

- Samira Abnar and Willem Zuidema. 2020. Quantifying Attention Flow in Transformers. In Proceedings of the 58th Annual Meeting of the Association for Computational Linguistics (ACL), pages 4190–4197.
- Adrian M. P. Braşoveanu and Răzvan Andonie. 2020. Visualizing Transformers for NLP: A Brief Survey. In 24th International Conference Information Visualisation (IV), pages 270–279.
- Gino Brunner, Yang Liu, Damián Pascual, Oliver Richter, Massimiliano Ciaramita, and Roger Wattenhofer. 2020. On Identifiability in Transformers. In 8th International Conference on Learning Representations (ICLR).
- Diogo V Carvalho, Eduardo M Pereira, and Jaime S Cardoso. 2019. Machine Learning Interpretability: A Survey on Methods and Metrics. *Electronics*, 8(8), 832.
- Kevin Clark, Urvashi Khandelwal, Omer Levy, and Christopher D Manning. 2019. What Does BERT Look At? An Analysis of BERT's Attention. In *Proceedings of the 2019 ACL Workshop BlackboxNLP: Analyzing and Interpreting Neural Networks for NLP*, pages 276–286.
- Damai Dai, Li Dong, Yaru Hao, Zhifang Sui, Baobao Chang, and Furu Wei. 2022. Knowledge Neurons in Pretrained Transformers. In Proceedings of the 60th Annual Meeting of the Association for Computational Linguistics (ACL), pages 8493–8502.
- Jacob Devlin, Ming-Wei Chang, Kenton Lee, and Kristina Toutanova. 2019. BERT: Pretraining of Deep Bidirectional Transformers for Language Understanding. In Proceedings of the 2019 Conference of the North American Chapter of the Association for Computational Linguistics: Human Language Technologies (NAACL-HLT), pages 4171–4186.
- Yihe Dong, Jean-Baptiste Cordonnier, and Andreas Loukas. 2021. Attention is not all you need: pure attention loses rank doubly exponentially with depth. In *Proceedings of the 38th International Conference on Machine Learning (ICML)*, *PMLR*, volume 139, pages 2793–2803.

- Mor Geva, Roei Schuster, Jonathan Berant, and Omer Levy. 2021. Transformer Feed-Forward Layers Are Key-Value Memories. In Proceedings of the 2021 Conference on Empirical Methods in Natural Language Processing (EMNLP), pages 5484–5495.
- Dan Hendrycks and Kevin Gimpel. 2016. Gaussian Error Linear Units (GELUs). *arXiv preprint*, cs.LG/1606.08415v4.
- Phu Mon Htut, Jason Phang, Shikha Bordia, and Samuel R. Bowman. 2019. Do Attention Heads in BERT Track Syntactic Dependencies? *arXiv preprint*, cs.CL/1911.12246v1.
- Goro Kobayashi, Tatsuki Kuribayashi, Sho Yokoi, and Kentaro Inui. 2020. Attention is Not Only a Weight: Analyzing Transformers with Vector Norms. In Proceedings of the 2020 Conference on Empirical Methods in Natural Language Processing (EMNLP), pages 7057–7075.
- Goro Kobayashi, Tatsuki Kuribayashi, Sho Yokoi, and Kentaro Inui. 2021. Incorporating Residual and Normalization Layers into Analysis of Masked Language Models. In Proceedings of the 2021 Conference on Empirical Methods in Natural Language Processing (EMNLP), pages 4547–4568.
- Olga Kovaleva, Alexey Romanov, Anna Rogers, and Anna Rumshisky. 2019. Revealing the Dark Secrets of BERT. In Proceedings of the 2019 Conference on Empirical Methods in Natural Language Processing and the 9th International Joint Conference on Natural Language Processing (EMNLP-IJCNLP), pages 4364– 4373.
- Nikolaus Kriegeskorte, Marieke Mur, and Peter Bandettini. 2008. Representational similarity analysis - connecting the branches of systems neuroscience. *Frontiers in Systems Neuroscience*, 2:4.
- Zhenzhong Lan, Mingda Chen, Sebastian Goodman, Kevin Gimpel, Piyush Sharma, and Radu Soricut. 2020. ALBERT: A Lite BERT for Self-supervised Learning of Language Representations. In 8th International Conference on Learning Representations (ICLR).
- Yongjie Lin, Yi Chern Tan, and Robert Frank. 2019. Open Sesame: Getting Inside BERT's

Linguistic Knowledge. Proceedings of the 2019 ACL Workshop BlackboxNLP: Analyzing and Interpreting Neural Networks for NLP, pages 241–253.

- Yinhan Liu, Myle Ott, Naman Goyal, Jingfei Du, Mandar Joshi, Danqi Chen, Omer Levy, Mike Lewis, Luke Zettlemoyer, and Veselin Stoyanov. 2019. RoBERTa: A Robustly Optimized BERT Pretraining Approach. arXiv preprint, cs.CL/1907.11692v1.
- Shapley Lloyd S. 1953. A Value for n-person Games. Contributions to the Theory of Games (AM-28), Volume II, pages 307–318.
- David Mareček and Rudolf Rosa. 2019. From Balustrades to Pierre Vinken: Looking for Syntax in Transformer Self-Attentions. In Proceedings of the 2019 ACL Workshop BlackboxNLP: Analyzing and Interpreting Neural Networks for NLP, pages 263–275.
- Ali Modarressi, Mohsen Fayyaz, Yadollah Yaghoobzadeh, and Mohammad Taher Pilehvar. 2022. GlobEnc: Quantifying global token attribution by incorporating the whole encoder layer in transformers. In Proceedings of the 2022 Conference of the North American Chapter of the Association for Computational Linguistics: Human Language Technologies (NAACL-HLT), pages 258–271.
- Daisuke Oba, Naoki Yoshinaga, and Masashi Toyoda. 2021. Exploratory Model Analysis Using Data-Driven Neuron Representations. In Proceedings of the Fourth BlackboxNLP Workshop on Analyzing and Interpreting Neural Networks for NLP, pages 518–528.
- Alessandro Raganato and Jörg Tiedemann. 2018. An Analysis of Encoder Representations in Transformer-Based Machine Translation. In Proceedings of the 2018 EMNLP Workshop BlackboxNLP: Analyzing and Interpreting Neural Networks for NLP, pages 287–297.
- Emily Reif, Ann Yuan, Martin Wattenberg, Fernanda B Viegas, Andy Coenen, Adam Pearce, and Been Kim. 2019. Visualizing and Measuring the Geometry of BERT. In Advances in Neural Information Processing Systems 32 (NeurIPS), pages 8594–8603.

- Anna Rogers, Olga Kovaleva, and Anna Rumshisky. 2020. A Primer in BERTology: What We Know About How BERT Works. Transactions of the Association for Computational Linguistics (TACL), 8:842–866.
- Thibault Sellam, Steve Yadlowsky, Ian Tenney, Jason Wei, Naomi Saphra, Alexander D'Amour, Tal Linzen, Jasmijn Bastings, Iulia Raluca Turc, Jacob Eisenstein, Dipanjan Das, and Ellie Pavlick. 2022. The multiBERTs: BERT reproductions for robustness analysis. In 10th International Conference on Learning Representations (ICLR).
- Richard Socher, Alex Perelygin, Jean Wu, Jason Chuang, Christopher D. Manning, Andrew Ng, and Christopher Potts. 2013. Recursive Deep Models for Semantic Compositionality Over a Sentiment Treebank. In *Proceedings of the 2013 Conference on Empirical Methods in Natural Language Processing (EMNLP)*, pages 1631–1642.
- Mukund Sundararajan, Ankur Taly, and Qiqi Yan. 2017. Axiomatic Attribution for Deep Networks. In *Proceedings of the 34th International Conference on Machine Learning* (*ICML*), *PMLR*, volume 70, pages 3319–3328.
- Erik F. Tjong Kim Sang and Fien De Meulder. 2003. Introduction to the CoNLL-2003 shared task: Language-independent named entity recognition. In *Proceedings of the Seventh Conference on Natural Language Learning at HLT-NAACL 2003*, pages 142–147.
- Iulia Turc, Ming-Wei Chang, Kenton Lee, and Kristina Toutanova. 2019. Well-Read Students Learn Better: On the Importance of Pre-training Compact Models. arXiv preprint, cs.CL/1908.08962v2.
- Ashish Vaswani, Noam Shazeer, Niki Parmar, Jakob Uszkoreit, Llion Jones, Aidan N Gomez, Lukasz Kaiser, and Illia Polosukhin. 2017. Attention is All you Need. In Advances in Neural Information Processing Systems 30 (NIPS), pages 5998–6008.