## Nonadiabatic transitions in non-Hermitian $\mathcal{PT}$ -symmetric two-level systems

Jian-Song Pan<sup>1,2,\*</sup> and Fan Wu<sup>3,†</sup>

<sup>1</sup>College of Physics, Sichuan University, Chengdu 610065, China

<sup>2</sup>Key Laboratory of High Energy Density Physics and Technology of

Ministry of Education, Sichuan University, Chengdu 610065, China

 $^{3}$ Fujian Key Laboratory of Quantum Information and Quantum

Optics, College of Physics and Information Engineering,

Fuzhou University, Fuzhou, Fujian, 350108, China

(Dated: November 16, 2023)

We systematically characterize the dynamical evolution of time-parity  $(\mathcal{PT})$ -symmetric two-level systems with spin-dependent dissipations. When the energy-gap control parameters are tuned, a section of imaginary spectra ended with exceptional points (EP) appears in the regimes where the dissipation term is dominant. If the parameters are linearly tuned with time, the dynamical evolution can be characterized with the parabolic cylinder equations, which can be analytically solved. We find that the asymptotic behaviors of particle probability on the two levels show initial-state-independent redistribution in the slow-tuning-speed limit when the system is nonadiabatically driven across EPs. Equal distributions appear when the non-dissipative Hamiltonian shows gap closing. So long as the non-dissipative Hamiltonian displays level anti-crossing, the final distribution becomes unbalanced. The ratios between the occupation probabilities are given analytically. These results are confirmed with numerical simulations. The predicted equal-distribution phenomenon may be employed to identify gap closing from anti-crossing between two energy bands.

#### I. INTRODUCTION

Past decades witness the quick growth of research interest on non-Hermitian systems with parity-time  $(\mathcal{PT})$ symmetry [1–25]. These systems possess real (conjugate complex) spectra in the  $\mathcal{PT}$ -symmetric (breaking) phases [1–3]. The spontaneous breaking of  $\mathcal{PT}$  symmetry by spin-dependent dissipation (or gain and loss in optics) leads to the emergence of exceptional point (EP) with the coalescence of eigenstates, which has been experimentally checked in different platforms [4–17]. The singular character of EPs is not only useful for sensing [26-28], but has profound impact on the system dynamics, exemplified by the phenomenon of chiral state transfer in the dynamical evolution encircling EPs [19, 22–25, 29]. In a recent study, it is shown that when nonadiabatically crossing the EPs, the information of the initial states may be completely lost, which leads to the equal occupations of the eigenstates in the slow-tuning-speed limit [30]. However, the problems where are boundaries for observing the equal-distribution asymptotic behaviors and why these phenomena are initial-state-independent are still unclear.

In this work, we systematically characterize the nonadiabatic dynamics of  $\mathcal{PT}$ -symmetric non-Hermitian twolevel systems with spin-dependent dissipations, where the impact of EPs on the dynamical evolution is focused. For comparison, the cases with and without  $\mathcal{PT}$  symmetries are all addressed. The non-dissipative Hamiltonian shows gap closing or anti-crossing when it possesses  $\mathcal{PT}$  symmetry, and shows level anti-crossing when the  $\mathcal{PT}$  symmetry is absent. The  $\mathcal{PT}$ -symmetry-breaking

bubble (a section of imaginary spectra ended with EPs) emerges so long as the  $\mathcal{PT}$  symmetry exists. When the energy-gap control parameter is tuned to cross the EPs, the particle probabilities of nonadiabatic evolution are shown to re-distribute on the two levels in the slowtuning-speed limit. The probability ratio between the two levels is a constant determined by the Hamiltonian parameters, which is independent of the initial states. We find the equal-distribution asymptotic behavior only exists when the non-dissipative Hamiltonian displays gap closing. The re-distribution becomes unbalanced if the non-dissipative Hamiltonian displays level anti-crossing. These analytical results are confirmed in numerical simulations. It is worth to emphasize that, the redistribution asymptotic behavior is in sharp contrast to the Landau-Zener-Stückelberg interference in a common Hermitian system, where the final state sensitively depends on the initial condition.

Many interesting physical processes, such as first-order quantum phase transitions, are signaled by the closing of the energy gap between the ground and the first excited states [31]. Based on the unique dynamic consequence of EPs discovered here, we propose to detect the gapclosing transition of the non-dissipative system through a Landau-Zener-Stückelberg-like process: the system parameters (i.e., the quasi-momentum driven by static force for an energy band [30]) are ramped across the  $\mathcal{PT}$ symmetry-breaking bubble and then back to the original values. The final state subsequently features an equal population of the two eigenstates when the original Hermitian Hamiltonian has gap closing, regardless of the initial state.

The rest part is organized as follows. In Sec. II, we present the analysis on the energy spectra of two-level systems in the presence of spin-dependent dissipations.

<sup>\*</sup> panjsong@scu.edu.cn

<sup>&</sup>lt;sup>†</sup> T21060@fzu.edu.cn

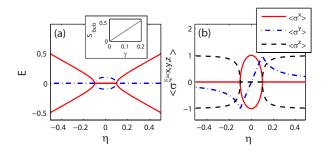


FIG. 1. Illustration of  $\mathcal{PT}$ -symmetry breaking in single-spin system  $H_0$ . (a)(b): The spectra (a) and spin structure (b) of a single-spin system with  $\mathcal{PT}$ -symmetry breaking. The red solid (blue dash-dotted) curves in (a) denote the real (imaginary) parts of the spectra. The variation of bubble size (horizontal diameter) with  $\gamma$  is shown in the inset of (a).

In Sec. III, we discuss the analytical solutions of the time evolution equations. The numerical simulations of analytical results in terms of the identification of gap closing are given in Sec. IV. Some discussions and a brief summary are given in Sec. V.

# II. SPECTRA OF TWO-LEVEL SYSTEMS WITH $\mathcal{PT}$ -SYMMETRIC DISSIPATIONS

We mainly consider a two-level system  $H = H_0 + H_p$ with the non-dissipative model  $H_0 = \eta \sigma_z + \delta_x \sigma_x + \delta_y \sigma_y$ and the spin-dependent dissipation  $H_p = i\gamma\sigma_x$ , where  $\eta$ ,  $\gamma$ ,  $\delta_x$  and  $\delta_y$  are real numbers. With the spin rotation around axis y:  $\sigma_{x,z} \to \pm \sigma_{z,x}$ , the perturbation term becomes proportional to  $\sigma_z$  and can be implemented with state-dependent loss, which has been realized on different platforms [25, 32–34]. The  $\mathcal{PT}$  symmetry is defined as the product of parity symmetry  $\mathcal{P} = \sigma_x$  and time-reversal symmetry  $\mathcal{T} = i\mathcal{K}\sigma_y$  with Hermitian conjugate operator  $\mathcal{K}$ , i.e.,  $\mathcal{PT} = -\mathcal{K}\sigma_z$ . When  $\delta_x = 0$ , H,  $H_0$  and  $H_p$ all possess the  $\mathcal{PT}$  symmetry. The non-dissipative twolevel model  $H_0 = \eta \sigma_z$  displays a gap-closing transition at  $\eta = 0$  when tuning  $\eta$  across the zero point. When the  $\sigma_x$  and  $\sigma_y$  terms are opened, the non-dissipative model shows level anti-crossing. The corresponding symmetries and spectral features are summarized in Tab. I.

As predicted by the perturbation analysis presented in Appendix A, by fixing  $\gamma$  and tuning  $\eta$ , the transitions of  $\mathcal{PT}$  symmetry in the eigenstates are observed once  $H_0$ also possesses the  $\mathcal{PT}$  symmetry, reflected in the transitions between real and imaginary spectra as exemplified in Fig. 1(a) with  $\delta_x = \delta_y = 0$ . As discussed in below, the spectral transition also emerges in another case with  $\mathcal{PT}$ symmetry:  $\delta_x = 0$  and  $\delta_y \neq 0$ , but which gives rise to anticrossing rather than gap closing when the dissipative perturbation is absent.

As shown in Fig. 1(a), a  $\mathcal{PT}$ -symmetry-breaking bubble is observed at around  $\eta = 0$  in the case where  $\delta_x = \delta_y = 0$  (also in the case with  $\delta_x = 0$  and  $\delta_y \neq 0$ ). The expectations of Pauli matrix  $\sigma^z$  ( $\sigma^x$ ) are vanishing when  $\gamma < |\eta|$  ( $\gamma > |\eta|$ ), accompanying the closing of real spectra, although that of  $\sigma^y$  is always finite across the phase transition [Fig. 1(b)]. It implies the threshold for trigging the  $\mathcal{PT}$ -symmetry breaking should be determined by the comparison between the energy gap between two eigenstates with opposite spin polarizations of  $H_0$  (associated with  $\langle \sigma_x \rangle$ ) and the imaginary perturbation (associated with  $\langle \sigma_x \rangle$ ). This point is consistent with the linear dependence of bubble size with  $\gamma$ , as shown in the inset of Fig. 1(a).

The emergence of the  $\mathcal{PT}$ -symmetry-breaking bubble can be formally understood with the perturbation theory discussed in Appendix A. The total Hamiltonian  $H = H_0 + H_p$  possesses the  $\mathcal{PT}$  symmetry  $\mathcal{PT} = \mathcal{K}\sigma^z$ . For the Hermitian single-spin system  $H_0$ , if we set the imaginary  $\sigma^x$  term as a perturbation when  $\gamma \ll \eta$ , it leads to a second-order correction  $\gamma^2/(2\eta) \left[-\gamma^2/(2\eta)\right]$  for the lower (upper) non-perturbation eigenvalues of  $H_0$ , as we discussed in the above section. On the other hand, when  $\eta \ll \gamma$ , a second-order correction  $i\eta^2/(2\gamma)$  [- $i\eta^2/(2\gamma)$ ] is added to the lower (upper) non-perturbation imaginary eigenvalues of  $H_p$  by the real  $\sigma^z$  term, as a perturbation instead. Approaching the EP points, the energy gap monotonously decreases, and finally close at the EP points in order to smoothly connect the real and imaginary spectra, although the perturbation conditions gradually becomes invalid. We would like to note that again, this is completely different from the conventional Hermitian systems, where a perturbation coupling between two energy levels usually opens/enlarges a gap rather than leads to gap closing. Here we mainly focus on the microscopic mechanism for the emergence of EPs and imaginary-spectrum bubbles from the point of perturbation theory. In contrast, the symmetry protection and topological properties of nodal line ended with EPs (the  $\mathcal{PT}$ -symmetry-breaking bubble in high dimension) on energy bands has been densely discussed [35–39].

#### **III. NONADIABATIC TRANSITIONS**

We are mainly interested in the nonadiabatic transitions when linearly tuning the gap-control parameter  $\eta(t) = \alpha t$ . The dissipations open a  $\mathcal{PT}$ -breaking bubble when  $\delta_x = 0$ , as discussed above. Such a evolution process can be implemented with the linear driving of atom on a two-band model [30]. We mainly concern the asymptotic behaviors in the slow-tuning-speed limit (i.e., the adiabatic limit  $\alpha \to 0$ ) of the time evolution. Since the gap closing at exceptional points, the evolution process is actually always nonadiabatic.

In one previous work [30], the authors predicted that the asymptotic behaviors of particle probability shows equal distributions on the two levels in the adiabatic limit  $\alpha \to \infty$  in the case  $\delta_x = \delta_y = 0$ . This initialstate-independent equal-distribution phenomenon was attributed to the loss of initial-state information when

	$\delta_x = \delta_y = 0$	$\delta_x = 0,  \delta_y \neq 0$	$\delta_x \neq 0,  \delta_y = 0$	$\delta_x \neq 0,  \delta_y \neq 0$
$\mathcal{PT}$	Yes	Yes	No	No
energy gap of $H_0$ varies with $\eta$	gap closing	anticrossing	anticrossing	anticrossing

TABLE I. The  $\mathcal{PT}$  symmetry and the evolution of energy gap when tuning the parameter  $\eta$  of the single-spin Hamiltonian under different parametric setting.

crossing EPs. As shown below, the qual-distribution asymptotic behavior is absent when  $\delta_y \neq 0$  and  $\delta_x = 0$ , although the  $\mathcal{PT}$  symmetry is preserved and EPs also exist. So long as EPs are present, the ratio between the final occupation probabilities of the two levels is independent on the initial states. Besides, while the independence of initial states was observed numerically in the Ref. [30], the analytical proof is still lacked. Our analytical analysis clearly demonstrates this point.

In the following, we will discuss the case  $\delta_y \neq 0$ ,  $\delta_x = 0$  with  $\mathcal{PT}$  symmetry first, and further discuss the complete case  $\delta_x$  and  $\delta_x$  without  $\mathcal{PT}$  symmetry for comparison.

# A. $\delta_y \neq 0$ and $\delta_x = 0$

In this case,  $H = \eta(t)\sigma_z + \delta_y\sigma_y + i\gamma\sigma_x$ , which possesses the  $\mathcal{PT}$  symmetry. As shown in Tab. I, the energy gap of  $H_0 = \eta(t)\sigma_z + \delta_y\sigma_y$  is closing only when  $\delta_y = 0$ . The level anti-crossing appears when  $\delta_y \neq 0$  for  $H_0$ , although the  $\mathcal{PT}$  is also preserved. But no matter  $\delta_y$  equates zero or not, the loss of initial-state information all appears in the presence of dissipative perturbation due to the presence of EPs. For the two-component wave function  $\Psi = (\psi_1, \psi_2)^T$ , the time evolution equation is given by

$$i\partial_t \begin{pmatrix} \psi_1 \\ \psi_2 \end{pmatrix} = \begin{pmatrix} -\alpha t & i(\gamma - \delta_y) \\ i(\gamma + \delta_y) & \alpha t \end{pmatrix} \begin{pmatrix} \psi_1 \\ \psi_2 \end{pmatrix}. \quad (1)$$

The second-order differential equation is given by  $i\partial_t^2 \Psi = (\partial_t H - iH^2)\Psi$ , which leads to two decoupled second-order equations for the two components,

$$i\partial_t^2\psi_{1,2} = \{\mp \alpha - i[(\alpha t)^2 - (\gamma^2 - \delta_x^2 - \delta_y^2) + 2i\delta_x\gamma]\}\psi_{1,2}.$$
 (2)

These equations become the standard forms of the parabolic cylinder equations (Weber equations) [40]

$$\frac{d^2\psi_{\nu}^2}{dz^2} - (\frac{1}{4}z^2 + a_{\nu})\psi_{\nu} = 0, \quad \nu = 1, 2, \tag{3}$$

by defining the new argument  $z = e^{-i\pi/4}\sqrt{2\alpha}t$  and constants

$$a_{1,2} = \frac{i(\gamma^2 - \delta_y^2)}{2\alpha} \mp \frac{1}{2}.$$
 (4)

We can find only the forms of  $a_{j=1,2}$  are modified when  $\delta_y \neq 0$ . According to the derivation in the previous work [30], it implies the nonadiabatic transitions also

show equal-distribution asymptotic behavior. We will show below that the equal-distribution asymptotic behavior actually is absent in this case. These equations all have two exact symmetric particular solutions, i.e., the even-parity solution,

$$y_{\nu 1} = e^{-\frac{1}{4}z^2} M(\frac{1}{2}a_{\nu} + \frac{1}{4}, \frac{1}{2}, \frac{1}{2}z^2)$$
  
=  $e^{-\frac{1}{4}z^2} \{1 + (a_{\nu} + \frac{1}{2})\frac{z^2}{2!} + (a_{\nu} + \frac{1}{2})(a_{\nu} + \frac{5}{2})\frac{z^2}{2!} + \cdots \},$   
(5)

and the odd-parity solution,

$$y_{\nu 2} = z e^{-\frac{1}{4}z^2} M(\frac{1}{2}a_{\nu} + \frac{3}{4}, \frac{3}{2}, \frac{1}{2}z^2)$$
  
=  $e^{-\frac{1}{4}z^2} \{ z + (a_{\nu} + \frac{3}{2})\frac{z^3}{3!} + (a_{\nu} + \frac{3}{2})(a_{\nu} + \frac{7}{2})\frac{z^5}{5!} + \cdots \},$   
(6)

where M functions are the confluent hypergeometric functions (Kummer's functions).

Any general solutions of Eq. (1) are the superpositions of the two particular solutions, i.e.,

$$\begin{pmatrix} \psi_1 \\ \psi_2 \end{pmatrix} = \begin{pmatrix} \alpha_{11}y_{11} + \alpha_{12}y_{12} \\ \alpha_{21}y_{21} + \alpha_{22}y_{22} \end{pmatrix}.$$
 (7)

We need to fix the coefficients  $\alpha_{ij}$  with initial conditions. The systems are assumed to be prepared on an arbitrary initial state at t = 0,

$$\Psi(0) = \begin{pmatrix} \psi_1(0) \\ \psi_2(0) \end{pmatrix} = \begin{pmatrix} A \\ B \end{pmatrix}.$$
 (8)

Considering  $y_1(0) = 1$  and  $y_2(0) = 0$ , we have  $\alpha_{11} = A$  and  $\alpha_{21} = B$ . The initial conditions of first-order differential equations give rise to

$$\frac{d}{dz}\Psi(z)\Big|_{z=0} = \frac{e^{i\pi/4}}{\sqrt{2\alpha}} \begin{pmatrix} 0 & \gamma - \delta_y \\ \gamma + \delta_y & 0 \end{pmatrix} \begin{pmatrix} A \\ B \end{pmatrix}.$$
 (9)

It is easy to confirm that  $dy_1(0)/dz = 0$  and  $dy_2(0)/dz = 1$  from the expansion series in Eq. (5) and Eq. (6). With these conditions, we have

$$\begin{pmatrix} \alpha_{12} \\ \alpha_{22} \end{pmatrix} = \begin{pmatrix} \frac{e^{i\pi/4}}{\sqrt{2\alpha}} (\gamma - \delta_y) B \\ \frac{e^{i\pi/4}}{\sqrt{2\alpha}} (\gamma + \delta_y) A \end{pmatrix}.$$
 (10)

Therefore, the solutions of the time evolution equations (1) are given by

$$\Psi = \begin{pmatrix} Ay_{11} + \frac{e^{i\pi/4}}{\sqrt{2\alpha}} (\gamma - \delta_y) By_{12} \\ By_{21} + \frac{e^{i\pi/4}}{\sqrt{2\alpha}} (\gamma + \delta_y) Ay_{22} \end{pmatrix}.$$
 (11)

We mainly concern the asymptotic behavior in the large t limit. The confluent hypergeometric functions have the asymptotic behaviors

$$\frac{M(a,b,x)}{\Gamma(b)} = \frac{e^{\pm i\pi a} x^{-a}}{\Gamma(b-a)} \left\{ \sum_{n=0}^{R-1} \frac{(a)_n (1+a-b)_n}{n!} (-x)^{-n} + \mathcal{O}(|x|^{-R}) \right\} + \frac{e^x x^{a-b}}{\Gamma(a)} \left\{ \sum_{n=0}^{S-1} \frac{(b-a)_n (1-a)_n}{n!} x^{-n} \right\} \\
\mathcal{O}(|x|^{-S}) \left\},$$
(12)

when  $|x| \to \infty$ , where

$$(f)_n = f(f+1)(f+2)\dots(f+n-1), (f)_0 = 1.$$
 (13)

The signs  $\pm$  correspond to the argument of x in the ranges  $-\frac{1}{2}\pi < \arg(x) < \frac{3}{2}\pi$  and  $-\frac{3}{2}\pi < \arg(x) \leq -\frac{1}{2}\pi$ , respectively.

Our target is to employ the asymptotic behaviors of M functions to analyze the asymptotic behaviors of  $\Psi$ . From Eqs. (5) and (6), we can find  $y_1$  and  $y_2$  involves different coefficients a and b, but the same argument  $x = z^2/2$  appearing in Eq. (12). Since  $\arg(z^2/2) = -\pi/2$ , we always need take - sign in Eq. (12). The leading order terms of y functions are mainly determined by the magnitudes of -a and (a - b), since only the zero-order terms of the expansion series in Eq. (12) needs to be considered. The values of -a and (a - b) are listed in Tab. II. It's shown that, for  $y_{11}$  and  $y_{12}$  ( $y_{21}$  and  $y_{22}$ ), the first terms with power -a (the second terms with power (a - b)) in Eq. (12) are dominant. Relative to  $y_{11}$  and  $y_{21}$ , although  $y_{12}$  and  $y_{22}$  have additional x before the Mfunction from Eqs (5) and (6), they are counteracted by the real part of -a and (a-b). Therefore, the asymptotic behaviors of y functions are all proportional zero-order term of z, which are given by

$$y_{11} \sim e^{-\frac{1}{4}x^2} \frac{\Gamma(\frac{1}{2})e^{\pi(\gamma^2 - \delta_y^2)/4\alpha}}{\Gamma(\frac{1}{2} - \frac{i(\gamma^2 - \delta_y^2)}{4\alpha})} (\frac{x^2}{2})^{-i(\gamma^2 - \delta_y^2)/4\alpha},$$
  

$$y_{12} \sim -ie^{-\frac{1}{4}x^2} \frac{\sqrt{2}\Gamma(\frac{3}{2})e^{\pi(\gamma^2 - \delta_y^2)/4\alpha}}{\Gamma(1 - \frac{i(\gamma^2 - \delta_y^2)}{4\alpha})} (\frac{x^2}{2})^{-i(\gamma^2 - \delta_y^2)/4\alpha},$$
  

$$y_{21} \sim e^{\frac{1}{4}x^2} \frac{\Gamma(\frac{1}{2})}{\Gamma(\frac{1}{2} + \frac{i(\gamma^2 - \delta_y^2)}{4\alpha})} (\frac{x^2}{2})^{i(\gamma^2 - \delta_y^2)/4\alpha},$$
  

$$y_{22} \sim e^{\frac{1}{4}x^2} \frac{\sqrt{2}\Gamma(\frac{3}{2})}{\Gamma(1 + \frac{i(\gamma^2 - \delta_y^2)}{4\alpha})} (\frac{x^2}{2})^{i(\gamma^2 - \delta_y^2)/4\alpha}.$$
  
(14)

Substituting the expressions in Eq (14) into Eq. (11), we yield

$$\frac{\psi_1}{\psi_2} \sim e^{\pi(\gamma^2 - \delta_y^2)/4\alpha} \left(\frac{z^2}{2}\right)^{-\frac{i(\gamma^2 - \delta_y^2)}{2\alpha}} \left[A \frac{\Gamma(\frac{1}{2})}{\Gamma(\frac{1}{2} - \frac{i(\gamma^2 - \delta_y^2)}{4\alpha})} + Be^{-i\pi/4} \frac{\gamma - \delta_y}{\sqrt{\alpha}} \frac{\Gamma(\frac{3}{2})}{\Gamma(1 - \frac{i(\gamma^2 - \delta_y^2)}{4\alpha})}\right] \\
/ \left[B \frac{\Gamma(\frac{1}{2})}{\Gamma(\frac{1}{2} + \frac{i(\gamma^2 - \delta_y^2)}{4\alpha})} + Ae^{i\pi/4} \frac{\gamma + \delta_y}{\sqrt{\alpha}} \frac{\Gamma(\frac{3}{2})}{\Gamma(1 + \frac{i(\gamma^2 - \delta_y^2)}{4\alpha})}\right].$$
(15)

By defining  $\tilde{\gamma}^2 = (\gamma^2 - \delta_y)^2 / \alpha$  and considering  $\Gamma(1/2) = 2\Gamma(3/2)$ , we have

$$\begin{aligned} \left|\frac{\psi_1}{\psi_2}\right| &\sim \frac{e^{\pi\frac{\tilde{\gamma}^2}{4}} \left|\left(\frac{z^2}{2}\right)^{-\frac{i\tilde{\gamma}^2}{2}}\right| \cdot \left|\frac{2A}{\Gamma(\frac{1}{2}-\frac{i\tilde{\gamma}^2}{4})} + \frac{\gamma-\delta_y}{\sqrt{\alpha}}\frac{e^{-i\pi/4}B}{\Gamma(1-\frac{i\tilde{\gamma}^2}{4})}\right| \\ &\left|\frac{2B}{\Gamma(\frac{1}{2}+\frac{i\tilde{\gamma}^2}{4})} + \frac{\gamma+\delta_y}{\sqrt{\alpha}}\frac{e^{i\pi/4}A}{\Gamma(1+\frac{i\tilde{\gamma}^2}{4})}\right| \\ &= \left|\frac{2\sqrt{\alpha}\Gamma(1+\frac{i\tilde{\gamma}^2}{4})e^{\pi\frac{\tilde{\gamma}^2}{4}}(\frac{z^2}{2})^{-\frac{i\tilde{\gamma}^2}{2}}}{(\gamma+\delta_y)\Gamma(\frac{1}{2}-\frac{i\tilde{\gamma}^2}{4})}\right| \\ &\times \left|\frac{A+Be^{-i\pi/4}\frac{\gamma-\delta_y}{2\sqrt{\alpha}}\frac{\Gamma(\frac{1}{2}-\frac{i\tilde{\gamma}^2}{4})}{\Gamma(1-\frac{i\tilde{\gamma}^2}{4})}}{A+Be^{-i\pi/4}\frac{2\sqrt{\alpha}}{\gamma+\delta_y}\frac{\Gamma(1+\frac{i\tilde{\gamma}^2}{4})}{\Gamma(\frac{1}{2}+\frac{i\tilde{\gamma}^2}{4})}}\right|. \end{aligned}$$
(16)

Since  $\Gamma(\xi) = \int_0^\infty d\tau \tau^{\xi-1} e^{-\tau}$ ,  $\Gamma(\xi)^* = \Gamma(\xi^*)$ , and then the ratio between the coefficients before *B* in the above equation is given by

$$\frac{\tilde{\gamma}^2}{4} \frac{\Gamma(\frac{1}{2} - \frac{i\tilde{\gamma}^2}{4})\Gamma(\frac{1}{2} + \frac{i\tilde{\gamma}^2}{4})}{\Gamma(1 - \frac{i\tilde{\gamma}^2}{4})\Gamma(1 + \frac{i\tilde{\gamma}^2}{4})} = \frac{\tilde{\gamma}^2}{4} \frac{\left|\Gamma(\frac{1}{2} + \frac{i\tilde{\gamma}^2}{4})\right|^2}{\left|\Gamma(1 + \frac{i\tilde{\gamma}^2}{4})\right|^2}.$$
 (17)

Further, by employing the properties of Gamma function,

$$\left|\Gamma(\frac{1}{2} + \lambda i)\right|^2 = \frac{\pi}{\cosh(\pi\lambda)}, \quad |\Gamma(1 + \lambda i)|^2 = \frac{\pi\lambda}{\sinh(\pi\lambda)},$$
(18)

	a	b	-a	a-b
$y_{11}$	$\frac{1}{2}a_1 + \frac{1}{4}$	$\frac{1}{2}$	$-rac{i(\gamma^2-\delta_y^2)}{4lpha}$	$\frac{i(\gamma^2 - \delta_y^2)}{4\alpha} - \frac{1}{2}$
$y_{12}$	$\frac{1}{2}a_1 + \frac{3}{4}$	$\frac{3}{2}$	$-\frac{i(\gamma^2-\delta_y^2)}{4\alpha}-\frac{1}{2}$	$\frac{i(\gamma^2 - \delta_y^2)}{4\alpha} - 1$
$y_{21}$	$\frac{1}{2}a_2 + \frac{1}{4}$	$\frac{1}{2}$	$-\frac{i(\gamma^2 - \delta_y^2)}{4\alpha} - \frac{1}{2}$	$\frac{i(\gamma^2 - \delta_y^2)}{4\alpha}$
$y_{22}$	$\frac{1}{2}a_2 + \frac{3}{4}$	$\frac{3}{2}$	$-\frac{i(\gamma^2-\delta_y^2)}{4\alpha}-1$	$\frac{i(\gamma^2 - \delta_y^2)}{4\alpha} - \frac{1}{2}$

TABLE II. The values of -a and (a - b) for different y functions.

the above equation can be rewritten as

$$\frac{\tilde{\gamma}^2}{4} \frac{\left|\Gamma(\frac{1}{2} + \frac{i\tilde{\gamma}^2}{4})\right|^2}{\left|\Gamma(1 + \frac{i\tilde{\gamma}^2}{4})\right|^2} = \tanh(\pi \frac{\tilde{\gamma}^2}{4}).$$
(19)

In the adiabatic limit  $\tilde{\gamma}^2 \to \infty$ , this ratio becomes 1. Thus, we finally have

$$\lim_{\tilde{\gamma}\to\infty} \left| \frac{\psi_1}{\psi_2} \right| \sim \lim_{\tilde{\gamma}\to\infty} \left| \frac{2\sqrt{\alpha}\Gamma(1+\frac{i\tilde{\gamma}^2}{4})e^{\pi\frac{\tilde{\gamma}^2}{4}}(\frac{z^2}{2})^{-\frac{i\tilde{\gamma}^2}{2}}}{(\gamma+\delta_y)\Gamma(\frac{1}{2}-\frac{i\tilde{\gamma}^2}{4})} \right| \\
= \lim_{\tilde{\gamma}\to\infty} \left| \frac{2\sqrt{\alpha}}{\gamma+\delta_y} e^{\pi\frac{\tilde{\gamma}^2}{4}} (e^{-i\frac{\pi}{2}}\frac{|z|^2}{2})^{-\frac{i\tilde{\gamma}^2}{2}} \right| \cdot \left| \frac{\tilde{\gamma}^2}{4\tanh(\pi\tilde{\gamma}^2/4)} \right|^{1/2} \\
= \left| \frac{\gamma-\delta_y}{\gamma+\delta_y} \right|^{1/2}.$$
(20)

It proves that the ratio between the occupation probabilities of the two states is a constant  $r_p = |(\gamma - \delta_y)/(\gamma + \delta_y)|$ , which is independent of the initial states. Besides, only when  $\delta_y = 0$ ,  $r_p = 1$ , which proves the equal-distribution asymptotic behavior elaborated at the beginning of this section. Although the  $\mathcal{PT}$ -symmetry-breaking bubble also emerges for finite  $\delta_y$ , the equal-distribution asymptotic behavior does not exist in this case.

## **B.** $\delta_y \neq 0$ and $\delta_x \neq 0$

When  $\delta_x \neq 0$ , no matter  $\delta_y$  is finite or not, the  $\mathcal{PT}$  symmetry is absent. We study this case just for comparison. In this case, the time evolution equation is given by

$$i\partial_t \begin{pmatrix} \psi_1 \\ \psi_2 \end{pmatrix} = \begin{pmatrix} -\alpha t & \delta_x + i(\gamma - \delta_y) \\ \delta_x + i(\gamma + \delta_y) & \alpha t \end{pmatrix} \begin{pmatrix} \psi_1 \\ \psi_2 \end{pmatrix}$$
(21)

The second-order differential equation takes the form

$$i\partial_t^2 \psi_{1,2} = \{ \mp \alpha - i[(\alpha t)^2 - (\gamma^2 - \delta_x^2 - \delta_y^2) + 2i\delta_x \gamma] \} \psi_{1,2},$$
(22)

which corresponds to the parabolic cylinder equation

$$\frac{d^2\psi_{\xi}^2}{dz^2} - (\frac{1}{4}z^2 + a_{\xi})\psi_{\xi} = 0, \quad \xi = 1, 2,$$
(23)

with

$$a_{1,2} = \frac{i(\gamma^2 - \delta_x^2 - \delta_y^2) + 2\delta_x \gamma}{2\alpha} \mp \frac{1}{2}.$$
 (24)

For simplicity, we take a special initial state  $\Psi(0) = (0 \ 1)^T$  as an example. Similar to the above subsection, with this initial conditions, it gives rise to the solution

$$\Psi = \begin{pmatrix} e^{-i\pi/4} \frac{\delta_x + i(\gamma - \delta_y)}{\sqrt{2\alpha}} y_{12} \\ y_{21} \end{pmatrix}$$
$$= e^{-\frac{1}{4}z^2} \begin{pmatrix} e^{-i\pi/4} \frac{\delta_x + i(\gamma - \delta_y)}{\sqrt{2\alpha}} z M(\frac{1}{2}a_1 + \frac{3}{4}, \frac{3}{2}, \frac{1}{2}z^2) \\ M(\frac{1}{2}a_2 + \frac{1}{4}, \frac{1}{2}, \frac{1}{2}z^2) \end{pmatrix}.$$
(25)

In the limit  $z \to \infty$ , for  $\psi_1$ , because

$$-a = -\left(\frac{a_1}{2} + \frac{3}{4}\right) = -\frac{1}{2} - \frac{i(\gamma^2 - \delta_y^2 - \delta_x^2) + 2\delta_x \delta_y}{4\alpha}$$
$$a - b = \frac{a_1}{2} - \frac{3}{4} = -1 + \frac{i(\gamma^2 - \delta_y^2 - \delta_x^2) + 2\delta_x \delta_y}{4\alpha},$$
(26)

all have large real parts  $\delta_x \delta_y / \alpha$  in the adiabatic limit, we need to compare their real parts in order to determine the dominant terms in the asymptotic expansion of Mfunctions [see Eq. (12)]. It can be divided into two cases, when  $\delta_y \delta_x / \alpha < 0.5$ , the first term in Eq. (12) is dominant; when  $\delta_y \delta_x / \alpha > 0.5$ , the second term becomes dominant. For  $\psi_2$ , similarly, we have

$$-a = -\left(\frac{a_2}{2} + \frac{1}{4}\right) = -\frac{1}{2} - \frac{i(\gamma^2 - \delta_y^2 - \delta_x^2) + 2\delta_x \delta_y}{4\alpha}$$
$$a - b = \frac{a_2}{2} - \frac{1}{4} = \frac{i(\gamma^2 - \delta_y^2 - \delta_x^2) + 2\delta_x \delta_y}{4\alpha}.$$
(27)

When  $\delta_y \delta_x / \alpha < -0.5$ , the first term in the asymptotic expansion is dominant, but when  $\delta_y \delta_x / \alpha > -0.5$ , the second term becomes dominant. These results are reasonable, because the EPs are absent when  $\delta_x \neq 0$  and the two levels are always gapped when tuning  $\eta$ , and thus the time evolution becomes adiabatic in the slow-tuning-speed limit.

In summary, when  $\delta_y \delta_x / \alpha < -0.5$ , by defining

$$\epsilon = \frac{i(\gamma^2 - \delta_y^2 - \delta_x^2) + 2\delta_x \delta_y}{4\alpha},\tag{28}$$

we have

$$M(\frac{1}{2}a_{1} + \frac{3}{4}, \frac{3}{2}, \frac{1}{2}z^{2}) = \frac{\Gamma(\frac{3}{2})e^{-i\pi(\frac{1}{2}+\epsilon)}(\frac{z^{2}}{2})^{-(\frac{1}{2}+\epsilon)}}{\Gamma(1-\epsilon)}$$

$$M(\frac{1}{2}a_{2} + \frac{1}{4}, \frac{1}{2}, \frac{1}{2}z^{2}) = \frac{\Gamma(\frac{1}{2})e^{-i\pi(\frac{1}{2}+\epsilon)}(\frac{z^{2}}{2})^{-(\frac{1}{2}+\epsilon)}}{\Gamma(-\epsilon)},$$
(29)

which implies  $\psi_1 \propto z^{-2\epsilon}$  and  $\psi_1 \propto z^{-1-2\epsilon}$  and thus  $\left|\frac{\psi_1}{\psi_2}\right|^2 \propto z^2 \to \infty$ . Similarly, when  $-0.5 < \delta_y \delta_x / \alpha < 0.5$ ,

 $\psi_1 \propto z^{-2\epsilon}$  and  $\psi_1 \propto z^{-2\epsilon}$ , which implies only when  $\delta_y \delta_z = 0$ , it is possible to get  $\left| \frac{\psi_1}{\psi_2} \right|^2 \to 1$ . As we shown in the above subsection, actually, only when  $\delta_y = \delta_z = 0$ , we have this result, i.e., the equal-distribution asymptotic behavior. For the case  $\delta_y \delta_x / \alpha > 0.5$ , we have  $\psi_1 \propto z^{-2-2\epsilon}$  and  $\psi_1 \propto z^{2\epsilon}$ ,  $\left| \frac{\psi_1}{\psi_2} \right|^2$  also can not give rise to the equal-distribution asymptotic behavior.

Therefore, although when  $\delta_y \neq 0$ , the  $\mathcal{PT}$  symmetry and the initial-state-independent asymptotic behavior are all preserved, the equal-distribution asymptotic behavior disappears. In contrast, only when  $\delta_x = \delta_y = 0$ , the nonadiabatic transitions show the equal-distribution asymptotic behavior. When  $\delta_x \neq 0$ , we have adiabatic transitions because the EPs are absent. These are the main conclusions of this article.

Since for  $H_0$ , only when  $\delta_x = \delta_y = 0$ , the variation of  $\eta$  gives rise to gap closing transition. For  $\delta_x$  or  $\delta_y$  becomes finite, the gap closing is replaced by an anti-crossing of the two levels. Therefore, the equal-distribution asymptotic behavior may be employed to be an identification of gap closing. We will show the numerical simulations in terms of this application below.

### IV. IDENTIFICATION OF GAP CLOSING WITH DYNAMICAL METHOD

As shown above, we find the equal-distribution behaviour is present when the non-dissipative Hamiltonian has a gap-closing transition, and becomes absent when the non-dissipative Hamiltonian displays level anticrossing even when the  $\mathcal{PT}$  symmetry and thus EPs are still present. By employing these unique properties, we propose to identify the energy gap closing in the nondissipative Hamiltonian with a cyclic time evolution covering the the  $\mathcal{PT}$ -symmetry-breaking bubble, as a mimic of Landau-Zener-Stückelberg interference [42]. It can be implemented by driving particles on the Bloch bands through a static force [30, 42]. Specifically, we propose to start from a parametric point, e.g.,  $\eta = -1$ , and tune  $\eta$ across the the  $\mathcal{PT}$ -symmetry-breaking bubble at around  $\eta = 0$  and back to the start point  $\eta = -1$ . By observing the projection probabilities of final state for the instantaneous ground and excited states, which are connected with the states that coalesces at the EPs, we can gain the signature of gap closing. So long as the tuning speed is slow enough, we can observe almost equal projection probabilities when  $H_0$  indeed experiences a gap-closing transition.

The instantaneous projection probabilities and spectra (insets) of a cyclic time evolution  $(\eta(t) = -1 + \alpha t \text{ when } t < t_f \text{ and } \eta(t) = 1 - \alpha t \text{ when } t > t_f \text{ with } \alpha = 1/15)$ are shown in Fig. 2 for different parameters (all with arbitrary units in this paper). The upper and lower rows of subfigures show the cases without and with dissipative perturbations. The three sub-figures from left to right correspond to the Hamiltonians  $H_0 = \eta(t)\sigma_z$ ,

 $\eta(t)\sigma_z + \delta_x\sigma_x$  and  $\eta(t)\sigma_z + \delta_y\sigma_y$  (i.e.,  $H = \eta(t)\sigma_z + i\gamma\sigma_x$ ,  $\eta(t)\sigma_z + \delta_x\sigma_x + i\gamma\sigma_x$  and  $\eta(t)\sigma_z + \delta_y\sigma_y + i\gamma\sigma_x$ , respectively. The initial state is prepared as an arbitrary superposition of the eigenstates of the lower and higher levels at t = 0. As shown in Fig. 2(a), where  $H = H_0 = \eta(t)\sigma_z$ , the instantaneous state has invariant projection probabilities for the eigenstates, although the spectra show a gap closing. It is because there is no any coupling between the ground and excited states. When the imaginary perturbation is present, i.e.,  $H = H_0 + H_p = \eta(t)\sigma_z + i\gamma H_p$ , where a the  $\mathcal{PT}\text{-symmetry-breaking}$  bubble emerges at around the gap-closing point [see the inset of Fig. 2(d)], the instantaneous projection probabilities for the two levels take almost the same instantaneous values after passing the EPs [see Fig. 2(d)]. This is a good signature for probing the gap-closing transition in the original Hamiltonian  $H_0$ .

Let us further discuss the cases where the gap closing in  $H_0$  is absent. Upon (a) and (d), a real spin term  $\delta_x \sigma^x$ is introduced to (b) and (e). This real spin term prevents the gap closing at  $\eta = 0$  and leads to anticrossing at around  $\eta = 0$ . Besides, it also breaks the  $\mathcal{PT}$  symmetry, because  $\mathcal{K}\sigma^z\sigma^x\sigma^z\mathcal{K}^{\dagger} = -\sigma^x$  as discussed above. In Fig. 2 (b), where the imaginary perturbation is not turned on, it is shown the spectra indeed has a finite gap when  $\eta = 0$  [see the inset]. The finite real energy gap allows the Landau-Zener tunneling from lower level to the higher level and the instantaneous projection probabilities unequally distributes. When the time evolution tends to the adiabatic limit  $\delta_x^2/\alpha \gg 1$  (here  $\delta_x^2/\alpha \sim 0.34$ ), the projection probabilities should keep constant as the energy gap completely suppresses the tunneling. Due to the absence of  $\mathcal{PT}$  symmetry, the spectra in the case with imaginary perturbation [see inset of (e)] always have imaginary parts, and the instantaneous projection probability of the level with positive imaginary spectra is amplified after long-time evolution and becomes dominant.

In Fig. 2 (c) and (f), another kind of real term  $\delta_{y}\sigma^{y}$ is introduced into  $H_0$  to break the gap closing. This perturbation also opens a finite gap at  $\eta = 0$  and thus leads to anticrossing as well. But unlike (b) and (e), the  $\mathcal{PT}$  symmetry is still preserved in this case, since  $\mathcal{K}\sigma^z\sigma^y\sigma^z\mathcal{K}^{\dagger}=\sigma^y$ . The behaviours of the time evolution in the case without imaginary perturbation look like the case with  $\delta_x$  term [see (c)]. When the time evolution tends to the adiabatic limit  $\delta_y^2/\alpha \gg 1$ , the projection probabilities should also keep constant, while it is not in this limit here because  $\delta_y^2/\alpha \sim 0.34$ . The fluctuations in the projection probabilities in the figure is due to the Landau-zener tunneling for non-adiabatic evolution. What we want to emphasize is that, although the energy gap closes and a  $\mathcal{PT}$ -symmetry-breaking bubble emerges when the imaginary perturbation is tuned on and is large enough, i.e.,  $\gamma > \delta_y$  [see the inset of (f); note that the gap is still open when  $\gamma < \delta_y$ , owing to the  $\mathcal{PT}$  symmetry is preserved in both  $H_0$  and H, the projection probabilities do not show the equality like the case with gap closing like (d). This observation has not

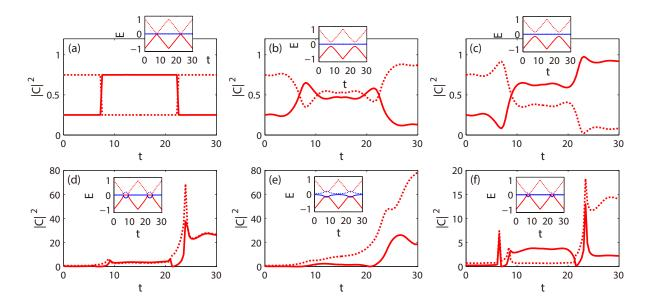


FIG. 2. The illustration of instantaneous spectra (upper row) and projection properties (lower row) for different perturbation parameters in a cyclic time evolution, where  $\eta(t) = -1 + \alpha t$  when  $t < t_f$  and  $\eta(t) = 1 - \alpha t$  when  $t > t_f$  with the one-way evolution time  $t_f = 15$  and tuning speed  $\alpha = 0.025$ . The initial states are taken as  $|\Psi(0)\rangle = \cos(\theta)|\Psi_1(0)\rangle + e^{i\varphi}\sin(\theta)|\Psi_2(0)\rangle$  with  $\theta = \pi/3$  and  $\varphi = \pi/6$ , where  $|\Psi_{1,2}(0)\rangle$  are the instantaneous eigenstates at moment t = 0. The spectra of real-time Hamiltonian  $H = \eta(t)\sigma_z + \delta_x\sigma_x + \delta_y\sigma_y + i\gamma\sigma_x$  (insets) and the projection probabilities of instantaneous states when  $\gamma = \delta_x = \delta_y = 0$  (a)  $|\delta_y = \delta_x = 0, \gamma = 0.2$  (d)],  $\gamma = \delta_y = 0, \delta_x = 0.15$  (b)  $|\delta_y = 0, \delta_x = 0.15, \gamma = 0.2$  (e)], and  $\gamma = \delta_x = 0, \delta_y = 0.15$  (c)  $|\delta_x = 0, \delta_y = 0.15, \gamma = 0.2$  (e)], are shown. The red (blue) curves in the insets represent the real (imaginary) parts of the spectra. The solid (dotted) curves in the sub-figures show the projection probabilities for the corresponding levels in the insets. The projection probabilities  $|C_{\xi=1,2}|^2$  are defined as  $C_{1,2} = \langle \tilde{\Psi}_{1,2}(t)|\Psi(t)\rangle/|\langle \tilde{\Psi}_{1,2}|\Psi_{1,2}\rangle|$  with the instantaneous state  $|\Psi(t)\rangle$  and the instantaneous right (left) eigenstates  $|\Psi_{1,2}(t)\rangle$  (  $|\tilde{\Psi}_{1,2}(t)\rangle$ ) [41]. We would like to note that the coefficients  $C_{1,2}$  are not the spin components directly. However, because at  $t = t_f \eta$  is far larger than other coefficients in the Hamiltonian,  $\Psi_{1,2}$  approach the eigenstate of  $\sigma_z$ . Therefore, the asymptotic behaviors of  $C_{1,2}$  approach those of  $\psi_{1,2}$  given in the above section. The introduce of  $C_{1,2}$  is just for the convenience of experimental observation.

been reported previously, since only the cases without  $\sigma_y$  term has been discussed [30]. Therefore, the equality of asymptotic instantaneous projection probabilities only can be observed in the case where  $H_0$  has a gap-closing transition when the dissipative perturbation is turned on, and can be employed as a unique signature of gap closing in  $H_0$ .

Although, the analysis in Ref. [30] shows that the equality of projection probabilities survive under the adiabatic condition  $\gamma^2/\alpha \gg 1$  for the model  $H = \eta \sigma_z + i \gamma \sigma_x$ , where  $\alpha$  is the tuning speed of  $\eta$ , the same with our model in Fig. 2 (d). In order to mimic the realistic situation, where the adiabaticity may be hard to be satisfied, we take  $t_f = 15$  and thus  $\gamma^2/\alpha \sim 0.6$  here. We would like to note that, even in this case, as shown in Fig. 2, it shows almost perfect coincidence in the projection probabilities of the final instantaneous states for the two levels. It implies this phenomenon is not strongly dependent on the adiabatic condition. Another point needs to be denoted is that, our models actually have neglected the background loss term which usually exist in experiment and thus the probabilities become larger than one. The background loss term is proportional to  $\gamma$  and leads to a scaling of  $\exp(-2\gamma t_f) \sim 1/400$  in the final probabilities. It means

the effective final probabilities is about 20/400 = 5% in Fig. 2 (d). We will lose about 95% of particles in the experiment.

The presence of equal redistribution is also independent on the preparation of initial state. In Fig. 3, the differences between the instantaneous projection amplitudes are shown for different initial states. From this figure, we can find the differences between the instantaneous projection probabilities are almost absent for any initial states in the case with gap closing. In contrast, the final probability differences are not vanishing and varies for different initial states in all other cases (including the case with both anticrossing and  $\mathcal{PT}$  symmetry and that with anticrossing but without  $\mathcal{PT}$  symmetry) as discussed in Fig. 2. This implies we do not need to elaborate a special initial state to identify the gap-closing transition in the experiment.

From the above discussions, the proposed scheme can be expanded into following steps. In order to identify the gap closing in a system, we first need to introduce a dissipative perturbation that is noncommutative with the original (zeroth-order) Hermitian Hamiltonian. Second, we need to tune the parameter which may lead to gap closing or anticrossing along a cyclic trajectory cov-

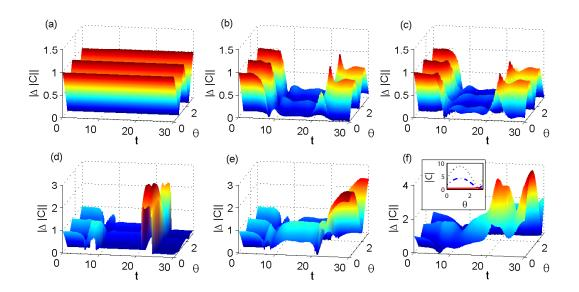


FIG. 3. The difference between the probability amplitudes  $|\Delta|C|| = ||C_2| - |C_1||$  for different initial states in cyclic evolution. The initial states are taken as  $|\Psi(0)\rangle = \cos(\theta)|\Psi_1(0)\rangle + e^{i\varphi}\sin(\theta)|\Psi_2(0)\rangle$ , where  $\varphi$  is arbitrarily fixed at  $\pi/6$  and  $\theta$  is scanned. These sub-figures have the same parameters as the corresponding sub-figures in Fig. 2. The inset of (d) shows  $|C_1|$  (blue dash-dotted line),  $|C_2|$  (black dotted line) and their ratio  $|C_2|/|C_1|$  (red solid line) at  $t = t_f$ . The ratio keeps constant except at around the zero point of C, which confirms the analytical result that the independence of initial states is preserved so long as the system crosses EPs.

ering the possible critical point and observe the projection probabilities of the final states to check if the equal redistribution occurs. If the system always has a small gap, i.e., shows the anticrossing behaviour, rather than true gap closing, the equal redistribution will be broken. With these steps, we can identify the information if the system indeed has a gap-closing transition. We do not need to tune the parameter precisely to the gap-closing point, and elaborate the initial states, which are usually required in a conventional scheme. This provides us a paradigm for using dissipation in metrology.

## V. DISCUSSIONS AND CONCLUSION

In summary, we systematically characterize the nonadiabatic transitions of a non-Hermitian two-level system with spin-dependent dissipations. The  $\mathcal{PT}$ -breaking bubbles with imaginary spectra emerge at around the gap-closing or anticrossing points in presence of spindependent dissipative perturbation. The time evolution crossing the EPs shows initial-state-independent asymptotic behaviors. Particularly, only when the nondissipative Hamiltonian shows gap closing, the asymptotic probabilities of particle on the two level are the same in the slow-tuning-speed limit. The equal redistribution is absent when the non-dissipative Hamiltonian displays level anti-crossing. So long as crossing EPs, the ratio between the asymptotic probabilities is initial-state independent. We thus further propose to identify gap closing with dissipative dynamics in Hermitian systems. Our

proposal should be able to be checked with techniques shown in current experiments [25, 32–34]. For example, the extension of the dynamical evolution encircling EPs in atomic gases to that crossing EPs is possible [25]. It is also worthwhile to note that, the idea presented here is also essentially different from the proposal to identify exceptional points with quench dynamics [43].

Acknowledgements.—The authors wish to thank Profs. Wei Yi, Zhen-Biao Yang and Shi-Biao Zheng for very helpful discussions (also for the suggestions of Prof. Wei Yi on writing). J.-S. P. is supported by the National Natural Science Foundation of China (Grant No. 11904228) and the Science Specialty Program of Sichuan University (Grand No. 2020SCUNL210), F. W is supported by National Youth Science Foundation of China (CN) (Grand No. 12204105), Educational Research Project for Young and Middle-Aged Teachers of Fujian Province (CN) (Grand No. JAT210041) and Natural Science Foundation of Fujian Province (CN) (Grand No. 2022J05116).

#### Appendix A: Dissipative perturbation

We present the perturbation analysis of the impact of dissipative perturbation on a gap-closing transition or level anti-crossing in this appendix. Gap closing or anticrossing typically involves two states, the ground state  $|\Psi_g\rangle$  and the excited state  $|\Psi_e\rangle$ , which approach and leave away each other when tuning a coupling strength  $\eta$ . We assume the original Hamitonian  $H_0(\eta)$  is perturbed by a dissipative perturbation  $H_p = i\lambda V_p$  with Hermitian Hamiltonian  $V_p$  and small parameter  $\lambda$ , which generally can be implemented with state-dependent loss in experiment [25, 32]. We assume  $H_0$ ,  $H_p$  and then total Hamiltonian  $H = H_0 + H_p$  possess the product of parity ( $\mathcal{P}$ ) and time-reversal ( $\mathcal{T}$ ) symmetries, i.e., the so-called  $\mathcal{PT}$ symmetry:  $\mathcal{PT}H_0(\mathcal{PT})^{-1} = H_0$ ,  $\mathcal{PT}H_p(\mathcal{PT})^{-1} = H_p$ and  $\mathcal{PT}H(\mathcal{PT})^{-1} = H$ . Without loss of generality, we also assume  $H_0$  is not commutating with  $H_p$  and thus  $H_p$ perturbatively mix the eigenstates of  $H_0$ .

Let us employ the perturbation theory to analyze the impact of  $H_p$  on the spectra of  $H_0$ . Specifically, for the zero-order eigenstates  $|\Psi_{\xi}\rangle$  and eigenvalues  $E_{\xi}$ , which satisfy  $H_0|\Psi_{\xi}\rangle = E_{\xi}|\Psi_{\xi}\rangle$ , the perturbation expansion of Schrodinger equation is given by

$$(H_0 + i\lambda V_p)(|\Psi_{\xi}\rangle + |\Psi_{\xi}^{(1)}\rangle + \cdots) =$$

$$(E_{\lambda} + E_{\xi}^{(1)} + \cdots)(|\Psi_{\xi}\rangle + |\Psi_{\xi}^{(1)}\rangle + \cdots),$$
(A1)

where  $|\Psi_{\xi}^{(n)}\rangle$  and  $E_{\xi}^{(n)}$  are the *n*-th order corrections of the eigenstates and eigenenergies. It's worth noting that our unperturbed Hamiltonian is Hermitian. It is essentially different from the perturbation theory of non-Hermitian Hamiltonian [44], where the zero-order basis is defined in the framework of biorthogonal theory [41]. By matching order by order, we derive

$$H_0 |\Psi_{\xi}\rangle = E_{\xi} |\Psi_{\xi}\rangle,$$
  

$$H_0 |\Psi_{\xi}^{(1)}\rangle + i\lambda V_p |\Psi_{\xi}\rangle = E_{\xi} |\Psi_{\xi}^{(1)}\rangle + E_{\xi}^{(1)} |\Psi_{\xi}\rangle, \quad (A2)$$
  
...

Multiplying  $\langle \Psi_{\xi} |$  from left, we derive  $E_{\xi}^{(1)} = i\lambda \langle \Psi_{\xi} | V_p | \Psi_{\xi} \rangle$ , as  $\langle \Psi_{\xi} | \Psi_{\xi}^{(1)} \rangle = 0$ .

By noting that  $\mathcal{PT}iV_p(\mathcal{PT})^{-1} = -i\mathcal{PT}V_p(\mathcal{PT})^{-1} = iV_p$ , then we derive  $\mathcal{PT}V_p(\mathcal{PT})^{-1} = -V_p$ . On the other hand,  $\mathcal{PT}H_0(\mathcal{PT})^{-1} = H_0$ , and thus  $\mathcal{PT}H_0|\Psi_{\xi}\rangle = H_0(\mathcal{PT}|\Psi_{\xi}\rangle = E(\mathcal{PT}|\Psi_{\xi}\rangle)$ . It follows that  $\mathcal{PT}|\Psi_{\xi}\rangle = e^{i\phi}|\Psi_{\xi}\rangle$  with certain a phase  $\phi$ , and  $E_{\xi}^{(1)} =$   $i\lambda \langle \Psi_{\xi} | (\mathcal{PT})^{-1} (\mathcal{PT}) V_{p} (\mathcal{PT})^{-1} (\mathcal{PT}) | \Psi_{\xi} \rangle = -E_{\xi}^{(1)}, \text{ pro$  $vided } | \Psi_{\xi} \rangle \text{ is not degenerate. It implies } E_{\xi}^{(1)} = 0.$ 

The second-order corrections of energy,  $E_{\xi}^{(2)} = -\lambda^2 \sum_{\bar{\xi} \neq \xi} |\langle \Psi_{\xi} | V_p | \Psi_{\bar{\xi}} \rangle|^2 / (E_{\xi} - E_{\bar{\xi}})$ , thus becomes dominant. We assume that the energy gap between the two states  $|\Psi_{\xi=e,g}\rangle$  becomes small (anti-crossing) and even close when tuning  $\eta$ . In the regime where the energy gap is small, we can assume other levels are relatively far from  $|\Psi_g\rangle$  and  $|\Psi_e\rangle$ . The above expression of  $E_{\xi}^{(2)}$  implies the dissipative perturbation leads to the higher eigenvalue  $E_e$  tend to be decreased and lower one  $E_g$  is increased. Then an energy gap tends to be closed by an dissipative perturbation, in contrast to the case of Hermitian perturbation, which usually opens an energy gap or enhances the anti-crossing effect.

Assuming the two levels whose energy gap is to be considered are  $|\Psi_g\rangle$  and  $|\Psi_e\rangle$  with  $E_e > E_g$ , when the perturbation strength  $\lambda \ll \Delta E \equiv (E_e - E_g)$ , the energy gap becomes small but is still real and finite. The spectra are still real and the  $\mathcal{PT}$  symmetry is unbroken. When  $\Delta E \ll \lambda$ , the dissipative perturbation becomes dominant, and degenerate perturbation can be approximately applicable. Since the perturbation matrix,

$$M = i\lambda \left( \begin{array}{cc} \langle \Psi_e | V_p | \Psi_e \rangle & \langle \Psi_e | V_p | \Psi_g \rangle \\ \langle \Psi_g | V_p | \Psi_e \rangle & \langle \Psi_g | V_p | \Psi_g \rangle \end{array} \right), \qquad (A3)$$

is a skew-Hermitian matrix satisfying  $M^{\dagger} = -M$  and thus has purely imaginary spectra. The  $\mathcal{PT}$  symmetry is broken in this regime.

Although the critical value of  $\lambda$  corresponding to the EPs that connect the  $\mathcal{PT}$ -symmetry broken and unbroken regimes can not be fixed in the perturbation analysis, the form of  $E_{\xi}^{(2)}$  indicates it should occur when  $\lambda$  is comparable with the zero-order energy gap  $\Delta E$ . Since  $\lambda$  is small, the breaking of  $\mathcal{PT}$  symmetry will only happen in the small gap regime of  $H_0$ . Therefore, a  $\mathcal{PT}$ -symmetry-breaking bubble, with imaginary spectra inside and two EPs at the ends, will emerge when tuning the coupling strength  $\eta$  across the gap-closing points or anticrossing points with small minimum gap of  $H_0$ .

- C. M. Bender and S. Boettcher, Physical Review Letters 80, 5243 (1998).
- [2] R. El-Ganainy, K. G. Makris, M. Khajavikhan, Z. H. Musslimani, S. Rotter, and D. N. Christodoulides, Nature Physics 14, 11 (2018).
- [3] C. M. Bender, R. Tateo, P. E. Dorey, T. C. Dunning, G. Levai, S. Kuzhel, H. F. Jones, A. Fring, and D. W. Hook, *PT symmetry: In quantum and classical physics* (World Scientific Publishing, 2018).
- [4] N. Moiseyev, Non-Hermitian quantum mechanics (Cambridge University Press, 2011).
- [5] L. Feng, R. El-Ganainy, and L. Ge, Nature Photonics 11, 752 (2017).

- [6] F. P. D. Pile, Nature Photonics 11, 742 (2017).
- [7] M. F. Limonov, M. V. Rybin, A. N. Poddubny, and Y. S. Kivshar, Nature Photonics 11, 543 (2017).
- [8] N. Horiuchi, Nature Photonics 11, 271 (2017).
- [9] L. Xiao, K. Wang, X. Zhan, Z. Bian, K. Kawabata, M. Ueda, W. Yi, and P. Xue, Physical Review Letters 123, 230401 (2019).
- [10] F. Klauck, L. Teuber, M. Ornigotti, M. Heinrich, S. Scheel, and A. Szameit, Nature Photonics 13, 883 (2019).
- [11] A. Szameit, M. C. Rechtsman, O. Bahat-Treidel, and M. Segev, Physical Review A 84, 021806(R) (2011).
- [12] A. Regensburger, C. Bersch, M.-A. Miri, G. On-

ishchukov, D. N. Christodoulides, and U. Peschel, Nature **488**, 167 (2012).

- [13] B. Zhen, C. W. Hsu, Y. Igarashi, L. Lu, I. Kaminer, A. Pick, S.-L. Chua, J. D. Joannopoulos, and M. Soljačić, Nature 525, 354 (2015).
- [14] S. Weimann, M. Kremer, Y. Plotnik, Y. Lumer, S. Nolte, K. G. Makris, M. Segev, M. C. Rechtsman, and A. Szameit, Nature Materials 16, 433 (2017).
- [15] K.-H. Kim, M.-S. Hwang, H.-R. Kim, J.-H. Choi, Y.-S. No, and H.-G. Park, Nature Communications 7, 1 (2016).
- [16] A. Cerjan, A. Raman, and S. Fan, Physical Review Letters 116, 203902 (2016).
- [17] A. V. Poshakinskiy, A. N. Poddubny, and A. Fainstein, Physical Review Letters 117, 224302 (2016).
- [18] C. Dembowski, H.-D. Gräf, H. L. Harney, A. Heine, W. D. Heiss, H. Rehfeld, and A. Richter, Physical Review Letters 86, 787 (2001).
- [19] C. Dembowski, B. Dietz, H.-D. Gräf, H. L. Harney, A. Heine, W. D. Heiss, and A. Richter, Physical Review E 69, 056216 (2004).
- [20] A. A. Mailybaev, O. N. Kirillov, and A. P. Seyranian, Physical Review A 72, 014104 (2005).
- [21] J. Doppler, A. A. Mailybaev, J. Böhm, U. Kuhl, A. Girschik, F. Libisch, T. J. Milburn, P. Rabl, N. Moiseyev, and S. Rotter, Nature 537, 76 (2016).
- [22] A. U. Hassan, G. L. Galmiche, G. Harari, P. LiKamWa, M. Khajavikhan, M. Segev, and D. N. Christodoulides, Physical Review A 96, 052129 (2017).
- [23] A. U. Hassan, B. Zhen, M. Soljačić, M. Khajavikhan, and D. N. Christodoulides, Physical Review Letters 118, 093002 (2017).
- [24] X.-L. Zhang, S. Wang, B. Hou, and C. T. Chan, Physical Review X 8, 021066 (2018).
- [25] Z. Ren, D. Liu, E. Zhao, C. He, K. K. Pak, J. Li, and G.-B. Jo, Nature Physics 18, 385 (2022).

- [26] J. Wiersig, Physical Review A 93, 033809 (2016).
- [27] J. Wiersig, Physical Review Letters 112, 203901 (2014).
- [28] J. Wiersig, Photonics Research 8, 1457 (2020).
- [29] H. Wang, L.-J. Lang, and Y. D. Chong, Physical Review A 98, 012119 (2018).
- [30] B. Longstaff and E.-M. Graefe, Physical Review A 100, 052119 (2019).
- [31] S. Sachdev, Handbook of Magnetism and Advanced Magnetic Materials (2007).
- [32] J. Li, A. K. Harter, J. Liu, L. de Melo, Y. N. Joglekar, and L. Luo, Nature Communications 10, 1 (2019).
- [33] Y. Wu, W. Liu, J. Geng, X. Song, X. Ye, C.-K. Duan, X. Rong, and J. Du, Science **364**, 878 (2019).
- [34] M. Naghiloo, M. Abbasi, Y. N. Joglekar, and K. Murch, Nature Physics 15, 1232 (2019).
- [35] J. C. Budich, J. Carlström, F. K. Kunst, and E. J. Bergholtz, Physical Review B 99, 041406 (2019).
- [36] E. J. Bergholtz, J. C. Budich, and F. K. Kunst, Reviews of Modern Physics 93, 015005 (2021).
- [37] M. Stålhammar and E. J. Bergholtz, Physical Review B 104, L201104 (2021).
- [38] P. Delplace, T. Yoshida, and Y. Hatsugai, Physical Review Letters 127, 186602 (2021).
- [39] I. Mandal and E. J. Bergholtz, Physical review letters 127, 186601 (2021).
- [40] M. Abramowitz, I. A. Stegun, and R. H. Romer, Handbook of mathematical functions with formulas, graphs, and mathematical tables (American Association of Physics Teachers, 1988).
- [41] D. C. Brody, Journal of Physics A: Mathematical and Theoretical 47, 035305 (2013).
- [42] X. Shen, F. Wang, Z. Li, and Z. Wu, Physical Review A 100, 062514 (2019).
- [43] K. D. Agarwal, T. K. Konar, L. G. C. Lakkaraju, and A. S. De, arXiv preprint arXiv:2212.12403 (2022).
- [44] M. M. Sternheim and J. F. Walker, Physical Review C 6, 114 (1972).