Proximity superconductivity in atom-by-atom crafted quantum dots

Lucas Schneider^{1,*}, Khai That Ton¹, Ioannis Ioannidis^{2,3}, Jannis Neuhaus-Steinmetz¹, Thore Posske^{2,3}, Roland Wiesendanger¹, and Jens Wiebe¹

¹Department of Physics, University of Hamburg, D-20355 Hamburg, Germany.

²I. Institute for Theoretical Physics, University of Hamburg, D-20355 Hamburg, Germany.

³Centre for Ultrafast Imaging, Luruper Chaussee 149, D-22761 Hamburg, Germany.

*E-mail: lucas.schneider@physnet.uni-hamburg.de

Abstract

Gapless materials in electronic contact with superconductors acquire proximity-induced superconductivity in a region near the interface^{1,2}. Numerous proposals build on this addition of electron pairing to originally non-superconducting systems like ferromagnets and predict intriguing quantum phases of matter, including topological-³⁻⁷, odd-frequency-⁸, or nodal-point⁹ superconductivity. However, atomic-scale experimental investigations of the microscopic mechanisms leading to proximity-induced Cooper pairing in surface or interface states are missing. Here, we investigate the most miniature example of the proximity effect on only a single quantum level of a surface state confined in a quantum corral^{10,11} on a superconducting substrate, built atom-by-atom by a scanning tunneling microscope. Whenever an eigenmode of the corral is pitched close to the Fermi energy by adjusting the corral's size, a pair of particle-hole symmetric states enters the superconductor's gap. We identify the in-gap states as scattering resonances theoretically predicted 50 years ago by Machida and Shibata¹², which had so far eluded detection. We further show that the observed anticrossings of the in-gap states indicate proximity-induced pairing in the quantum corral's eigenmodes. Our results have direct consequences on the interpretation of in-gap states in unconventional or topological superconductors, corroborate concepts to induce superconductivity into a single quantum level and further pave the way towards superconducting artificial lattices.

Main

Combining the individual properties of different quantum materials in hybrid structures offers a seemingly inexhaustible variety of exotic phases of matter¹³, including strongly correlated electron systems¹⁴, topologically non-trivial spin textures¹⁵, quantum anomalous Hall effects¹⁶, or unconventional superconductivity^{4,6–8}. Particularly interesting states are formed when superconductivity (SC) is induced into intrinsically non-superconducting materials by the proximity effect^{1,2}, giving rise to topological-^{3–7}, spin-triplet-⁸, nodal-point-⁹ or Fulde–Ferrell–Larkin–Ovchinnikov-SC¹⁷. A good understanding and control of the proximity effect in metallic nanostructures is crucial for the development of such novel heterostructures. Pairing in the normal metal is induced via Andreev reflection processes at the interface with the superconductor. If the transparency of the interface between a normal metal in the clean limit and the superconductor is high, SC is induced over a length scale which can exceed dozens of nanometers¹⁸. However, for many of the exciting heterostructures, SC has to be induced through interface states or into surface states^{6,19–22}. These are typically well decoupled from

the bulk bands and thus it is unclear a priori whether they will acquire sufficient pairing if their distance to the superconductor is larger than a few nanometers^{18,22}. To study this effect in detail, we downscale the problem as much as possible by investigating only a single resonance mode of a surface state. This is achieved by laterally confining the surface state in a quantum corral, forming a particular quantum dot (QD). These can naturally occur in nanoscopic islands^{23,24} or, in a more tunable platform, in artificially designed adsorbate arrays^{10,25,26} where the QD walls are built atom-by-atom using the tip of a scanning tunneling microscope as a tool. Although the surface states are typically well decoupled from metallic bulk states in the direction perpendicular to the surface plane, scattering at step edges or the adsorbates is known to introduce a measurable coupling to the bulk electronic states leading to a lifetime broadening of the QD's eigenmodes Γ on the order of several meV^{27,28}. Notably, in contrast to the more widely studied semiconductor or molecular QDs²⁹, the electron density screening the metallic QDs investigated here is by orders of magnitude larger, which leads to largely suppressed electron-electron interactions, i.e., the QD charging energy U is negligible, and thereby, the QD can be described by spin-degenerate single-particle eigenmodes. Recently, coupled arrays of such QDs with tunable interactions between adjacent sites have evolved as an exciting platform for the simulation of quantum materials^{30,31}. However, while there has been progress in choosing different material templates for incorporating more complex phenomena like, e.g., Rashba spin-orbit coupling into these QDs³², pathways for inducing SC into their individual eigenmodes have not been studied so far. To this end, artificial lattices including SC pairing terms are among the most promising platforms for the realization and control of topological superconductivity and in particular of Majorana zero modes^{33,34}.

Here, we study artificial QDs defined by a cage of Ag atoms on thin Ag(111) islands (see Figs. 1a and b, Methods, and Supplementary Note 1) grown on superconducting Nb(110) using scanning tunneling microscopy (STM) and -spectroscopy (STS). We employ superconducting Nb tips for enhanced energy resolution in the STS experiments. The use of Nb tips leads to a shift of spectral features to higher energies by the value of the tip's superconducting gap Δ_t , i.e., states at the sample's Fermi energy E_F are found at bias voltages of $e \cdot V = \pm \Delta_t$. The proximity to Nb(110) opens a superconducting gap of $2\Delta_s$ in the bulk states of Ag(111) for island thicknesses well below $d_{\rm Ag}$ = 100 nm^{18,35}. We measure a value of $\Delta_{\rm s}$ = 1.35 meV (Supplementary Note 2), which is similar to the gap of elemental Nb, Δ_{Nb} = 1.50 meV^{3,36}, indicating a high interface quality between Nb and Ag. The outline of the experiment is shown in Fig. 1b: the scattered Ag(111) surface state electrons visible as wavy patterns at the surface of Ag islands (Fig. 1a) are confined within a couple of lattice constants in the direction perpendicular to the surface³⁷ but still have a finite coupling $V \propto \sqrt{\Gamma}$ to the superconducting Ag bulk electrons^{28,38}. We further confine these electrons laterally within QDs built of walls of Ag atoms resulting in spin-degenerate eigenmodes of energies E_r which can be pitched to the Fermi energy $E_{\rm F}$ by adjusting the width $L_{\rm x}$ of the QD. We then investigate the proximity effect of the bulk electrons onto these QD eigenmodes.

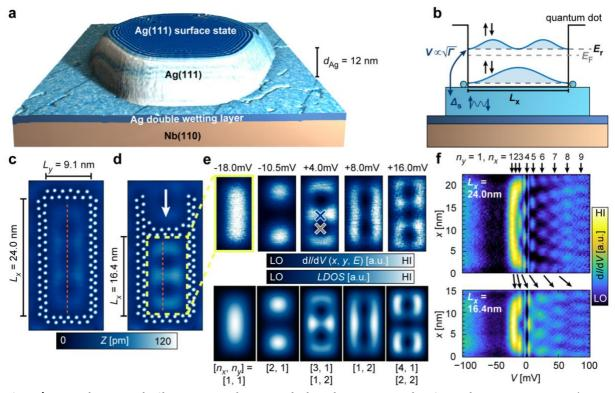


Fig. 1 | Atom-by-atom built quantum dots coupled to the superconducting substrate. a, 3D rendering of the constant-current STM topography of a Ag island with a thickness of 12 nm. The simultaneously measured dI/dV signal is used as the 3D model's texture, showing quasiparticle interference patterns of the surface state electrons on the Ag(111) surface termination. The island grows on top of a pseudomorphic Ag double layer on Nb(110) (sketched profile, see Supplementary Note 1 for details). b, Sketch of the experimental setup with the QD having walls built of single atoms, laterally confining the surface state electrons such that spin-degenerate QD eigenmodes of energies E_r are formed. The QD eigenmodes couple to the gapped superconducting substrate (Δ_s) with a strength $V \propto \sqrt{\Gamma}$. E_r can be pitched with respect to the Fermi energy $E_{\rm F}$ by adjusting the width $L_{\rm x}$ of the QD. **c**, Constant-current STM image of a rectangular QD with side-lengths L_x and L_y consisting of 44 non-magnetic Ag atoms. L_x and L_{y} are defined as the distance between the Ag atoms in the inner ring. The QD is surrounded by another 44 Ag atoms preventing surface state modes located outside the QD from leaking into the structure. d, Constant-current STM image of the same structure with one of the QD walls moved to the lower end as indicated by the white arrow. \mathbf{e} , Upper panels: Constant-height d//dV maps at bias voltages indicated in the respective panels measured in the interior of the QD in panel d (area marked by the yellow dashed lines). All panels are 15 x 7.5 nm² in size. Lower panels: Simulation of a rectangular box with infinitely high potential walls and dimensions $L_x = 16.4$ nm, $L_y = 9.1$ nm assuming a parabolic dispersion of the quasiparticles in 2D with $m_{\rm eff}$ = 0.51 m_0 and E_0 = -30.3meV (see Supplementary Note 4 for details). The quantum numbers $[n_x, n_y]$ of the dominant eigenmodes at the energies of the experimental maps are given below each simulated map. Note, that some maps are a mixture of two eigenmodes because of energy level broadening. f, dI/dV line profiles along the dashed orange vertical lines of the two QDs marked in panels c and d obtained in constant height mode. QD eigenmodes with $n_y = 1$ and n_x as indicated by the arrows above the panel are observed. Their respective energy is shifted when the length L_x is altered as illustrated by the black arrows. Parameters: V = 50 mV, I = 1 nA, $V_{mod} = 5$ mV for panel a; V = 5 mV, I = 1 nA for panels c and d; $V_{stab} = -100$ mV, $I_{stab} = 2$ nA, $V_{mod} = 2$ mV for e and f.

Design and pitching of quantum dot states

As shown by Limot *et al.* ³⁹, individual Ag atoms can be reproducibly gathered by approaching the STM tip close to the Ag(111) surface (see Supplementary Note 3 for details). These can be

arranged to form rectangular artificial QDs of tunable sizes (Figs. 1c, d) using lateral atom manipulation techniques (see Methods). Since the Ag walls of the QDs have a finite transparency for the surface state electrons, a second wall of Ag atoms is constructed around the central QD wall in order to screen the interior from surface state modes located outside of the structure. The spatial structure of the QD's eigenmodes can be mapped by measuring the differential conductance dI/dV(x, y, E) at a particular bias voltage eV = E. The resulting patterns (Fig. 1e, upper panels) closely resemble the eigenmodes of a two-dimensional rectangular box potential with infinite walls having a well-defined number of antinodes in x and y direction $[n_x, n_y]$ (Fig. 1e, lower panels, see Supplementary Note 4 for details). In the following, the width L_{y} of the QD is kept fixed while the length L_{x} is tuned by moving the upper Ag wall laterally (see Fig. 1d). This leads to a change in the confinement conditions such that the eigenenergies of the QD states are shifted. Experimentally, this can be verified by measuring dI/dV line profiles along lines close to the central axis of a given QD (Fig. 1f, upper panel): the eigenmodes with $n_y = 1$ and $n_x = 1, 2, 3, ...$ can be identified and are marked by black arrows. When the QD length L_x is changed from 24.0 nm to 16.4 nm (lower panel), a shift of the individual states to higher energies can be observed (black arrows)²⁶. Note that it can be already seen by comparison of the top and bottom panels of Fig. 1f that, decreasing the length L_x of the QD, the linewidth Γ of the eigenmodes and thereby their coupling $V \propto \sqrt{\Gamma}$ to the bulk superconducting electrons increases, which is a well-known effect due to increased surface-bulk scattering^{28,38}. These effects will be used in the following to continuously pitch QD eigenmodes with different couplings V through E_F by accordingly tuning L_x .

Emergence of in-gap states

We now focus on the low-energy properties of the QDs in the region of the superconducting gap. dI/dV spectroscopy of the QD presented in Fig. 1d shows clean superconductor-insulatorsuperconductor (SIS) tunneling without any in-gap states at spatial locations where no QD eigenmodes are present (gray curve in Fig. 2a and gray cross in Fig. 1e): sharp and prominent peaks appear at bias voltages corresponding to $e \cdot V = \pm (\Delta_t + \Delta_s)$, indicating tunneling between the coherence peaks of tip and sample. Only a weaker thermal resonance peak at $e \cdot V = \pm (\Delta_t - \Delta_t)$ Δ_s), i.e., at roughly zero bias, is observed (the bias range $|e \cdot V| < \Delta_t$ is left out in Figs. 2a,c, see Supplementary Note 2 for more details). This confirms that the bulk gap of Ag(111) is fully developed for the given island thickness. In contrast, when measuring on a maximum of the QD eigenmode closest to E_F , we find a pair of sharp electronic states at particle-hole symmetric energies $\pm(\Delta_t + \varepsilon_{\pm})$ within the gap (blue curve in Fig. 2a and blue cross in Fig. 1e). When mapping the spatial distribution of these states (Fig. 2b), we find that they closely resemble the shape of the expected QD eigenmode at $E \approx E_F$ as obtained from particle-in-a-box simulations (rightmost panel). Similar sharp, individual in-gap states are also observed in naturally occurring Ag(111) regions exhibiting strong 2D confinement on the sample (see Supplementary Note 5). To gain more insight into the nature of these in-gap states, we tune the QD's length L_x and study the evolution of both the eigenmodes outside and inside the gap (Fig. 2c). As expected, the eigenmodes with quantum numbers $[n_x, 1]$ outside the gap move in energy following the well-known L_x^{-2} behavior (white dashed lines, see also Supplementary Note 4). Moreover, it can be seen that the peaks at $\pm (\Delta_t + \Delta_s)$ (white vertical dashed lines) remain at the same energy for all QD sizes, indicating that they stem from the proximitized Ag bulk states. Most notably, it can be observed that the in-gap states at varying energies $\pm(\Delta_t +$ ε_{\pm}) appear whenever a QD eigenmode energy E_r approaches E_F . The absolute value for ε_{\pm} is lowest when the QD's length L_x is such that the E_r would cross E_F if extrapolated from outside the superconducting gap to the energetical region inside the gap (see dashed lines in Fig. 2c).

We evaluate this minimum value ε_{\min} for different eigenmodes of the QC and compare the results with their estimated energetic broadening Γ at energies outside of the gap (see Supplementary Note 4 for details on the analysis). The energetic broadening is known to be predominantly related to the inverse lifetime of quasiparticles in the respective QD eigenmode for energies close to $E_{\rm F}$. Furthermore, as noted above, Γ of the eigenmodes close to $E_{\rm F}$ decreases with increased QD size^{28,38}. Indeed, this trend can be seen in Fig. 2d for the eigenmodes with increasing n_x , i.e., for wider QDs. As a main result of this work, there is a clear correlation between ε_{\min} and $\Gamma \propto V^2$: For increased couplings Γ of a zero-energy QD eigenmode to the substrate superconductor, ε_{\min} is shifted from the Fermi energy towards the substrate's gap edge $\Delta_{\rm s}$, i.e., the QD eigenmode's gap is gradually getting wider (see Fig. 2d). In the following, the origin of the in-gap states will be theoretically investigated and the link to the superconducting proximity effect will be substantiated.

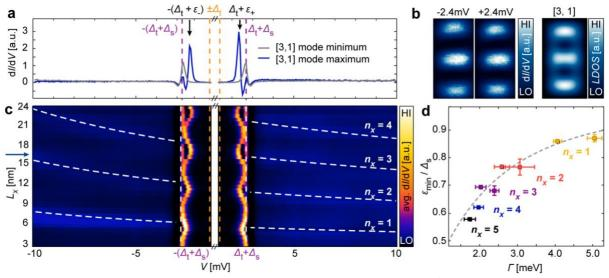


Fig. 2 | In-gap states of near-zero-energy pitched QD eigenmodes. a, dl/dV spectra measured at two different positions in the QD with $L_x = 16.4$ nm, $L_y = 9.1$ nm shown in Figs. 1d-f. The respective positions are marked by gray and blue crosses in Fig. 1e. Both spectra were acquired at the same tip height. The values of the tip's superconducting gap $eV = \pm \Delta_t$ and the sum $eV = \pm (\Delta_t + \Delta_s)$ of the tip gap and the proximity induced Ag bulk gap Δ_s are marked by dashed orange and purple lines, respectively. The bias range $|e \cdot V| < \Delta_t$ is left out in a and c, see Supplementary Note 2 for examples of spectra over the full voltage range. In-gap states appear at particle-hole symmetric energies $\pm(\Delta_t + \varepsilon_{\pm})$, which are marked by black arrows. **b**, Left: Constant-height dI/dV maps measured at the energies of the in-gap state peaks in the same area as in Fig. 1e. Right: Particle-in-a-box simulation evaluated at zero energy with dominant contribution of the eigenmode with $[n_x, n_y] = [3, 1]$. c, Evolution of averaged dI/dV spectra from dI/dV line-profiles measured along the central vertical axis of different QDs (see, e.g., dashed orange vertical lines in Figs. 1c and d) as a function of the QD length L_x . The white dashed lines mark the evolution of the eigenmodes with $n_v = 1$ and $n_x = \{1, 2, 3, 4\}$ obtained from fitting the dI/dV spectra at energies outside of the gap in Supplementary Note 4. The length of the QD presented in panels a and b is marked by the blue arrow on the left side. d, Linewidths Γ of different QD eigenmodes extracted from fitting data from different QDs to Lorentzian peaks at energies outside of the gap. These are compared to the minimal energies of the in-gap states found when $E_{\rm r} \approx 0$ (see Supplementary Note 4 for details of the fitting). The gray dashed line is the expected theoretical relation between ε_{min} and Γ for a spin-degenerate level coupled to a superconducting bath¹². Parameters: $V_{\text{stab}} = -15 \text{ mV}$, I_{stab} = 4 nA, V_{mod} = 50 μ V for panels a and c; V_{stab} = -15 mV, I_{stab} = 4 nA, V_{mod} = 100 μ V for panel b. Note, that further QDs constructed and analyzed as described in Supplementary Note 5 are included in panel d.

Theoretical model of a spin-degenerate level coupled to a superconducting bath

The observation of in-gap states is a surprising result, since particle-hole-symmetric states inside the gap of an *s*-wave superconductor are commonly believed to only appear for magnetic impurities^{40,41}. In-gap states emerging around non-magnetic impurities are mostly considered to be evidence for unconventional SC^{42,43}. In our samples, we exclude that magnetism plays a role on the pure and well-characterized noble-metal surface with only non-magnetic adatoms. Furthermore, Nb is a conventional *s*-wave superconductor and the proximity effect induced in a normal metal with negligible spin-orbit coupling is not expected to induce considerable unconventional pairing. However, as shown theoretically 50 years ago by Machida and Shibata¹², there is always a sub-gap solution for the problem of a localized spin-degenerate level, as present in the QDs in our samples, coupled to a superconducting bath due to resonance scattering^{12,40}. We consider the Hamiltonian of Machida and Shibata in Ref. ¹², i.e.,

$$\mathcal{H} = \sum_{k,\sigma} \epsilon_k c^{\dagger}_{k,\sigma} c_{k,\sigma} + \sum_{k,\sigma} V (c^{\dagger}_{k,\sigma} d_{\sigma} + d^{\dagger}_{\sigma} c_{k,\sigma}) + \sum_{\sigma} E_r d^{\dagger}_{\sigma} d_{\sigma} - \Delta_s \sum_k (c^{\dagger}_{k,\uparrow} c^{\dagger}_{-k,\downarrow} + c_{-k,\downarrow} c_{k,\uparrow}), \quad (1)$$

where $c_{k,\sigma}$ ($c_{k,\sigma}^{\dagger}$) and d_{σ} (d_{σ}^{\dagger}) refer to the annihilation (creation) operators of superconducting bath electrons and the localized level, respectively. ϵ_k denotes the superconductor's normal electronic dispersion, $V \propto \sqrt{\Gamma}$ is the coupling strength of the localized level at energy $E_{\rm r}$ to the bath and Δ_s is the order parameter of *s*-wave superconductivity in the bath. Calculating the local density of states (LDOS) of the localized level (see Methods) confirms that there is always a pair of bound states at in-gap energies¹² for all nonvanishing V. In the following, we will refer to these states as Machida-Shibata-States (MSSs). We depict the energy evolution of MSSs as a function of the localized level's energy E_r in the normal state for different choices of Γ in Fig. 3. For $\Gamma/\Delta_s \ll 1$ (Fig. 3a), the localized level couples only weakly to the superconductor and its energy ε evolves mostly continuously through the gap while its particle-hole-symmetric partner state at - ε features negligible spectral weight in the LDOS. As Γ/Δ_s is increased (Fig. 3b), the states with ε_{\pm} show a pronounced anti-crossing behavior as $E_{\rm r}$ approaches zero. Moreover, both states at ε_{\pm} acquire a finite spectral weight in the LDOS, indicating that the superconductor mixes particle- and hole-like states. This situation is closely reminiscent of the experimental data in Fig. 2c. For strong coupling $\Gamma/\Delta_s >> 1$, the in-gap states shift close to $\Delta_{\rm s}$ irrespective of $E_{\rm r}$, consistent with the regular proximity effect being induced into the localized resonance level leading to a full superconducting gap. We observe a similar effect in a tight-binding description of a QD weakly coupled to a superconducting surface layer (Supplementary Note 6), corroborating that the simplified description of the QD's eigenmode as a single localized quantum level E_r shown in Fig. 3 is appropriate. The predicted shift of the MSSs' minimal energy with increasing Γ is included as a grey dashed line in Fig. 2d. Its good quantitative agreement with the experimental data without additional fitting parameters suggests that the resonances found experimentally are indeed the previously unobserved MSSs.

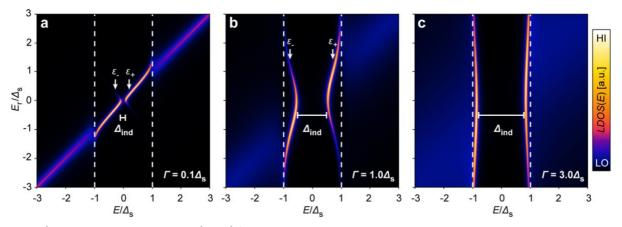


Fig. 3 | Machida-Shibata states (MSS) from resonance scattering at a spin-degenerate localized level. a, Energy dependent local electron density of states LDOS(E) of a single localized level at energy E_r coupled to a superconducting bath with the parameter Δ_s . The coupling strength $\Gamma \propto V^2$ (see Methods) equals $0.1\Delta_s$. The induced gap Δ_{ind} and the energies of the in-gap states ε_{\pm} are marked. **b**, Same as panel a but for $\Gamma = 1.0\Delta_s$. **c**, Same as panel a but for $\Gamma = 3.0\Delta_s$. An energetic broadening of $\delta E = 0.03\Delta_s$ has been added in all panels (see Methods).

While these results demonstrate that the lowest-energy quasiparticle excitations of the local level become gradually gapped out with increasing coupling to the superconducting bath, it is not *a prior* i clear whether the local level experiences proximity superconductivity. To this end, we perform a Schrieffer-Wolff transformation of Eq. (1) to obtain the effective low-energy theory of the level when E_r lies within the superconductor's gap (see Supplementary Note 7 for details). The resulting Hamiltonian reads

$$\mathcal{H}_{\rm D}' = \sum_{\sigma} E_{\rm r} (1 + \Delta_{\rm ind} / \Delta_{\rm s}) d_{\sigma}^{\dagger} d_{\sigma} - (\Delta_{\rm ind} d_{\uparrow} d_{\downarrow} + {\rm h.\,c.\,}).$$
(2)

Indeed, it includes a term for the induced pairing energy Δ_{ind} of the level's quasiparticles, resembling the BCS-like mean-field-expression for superconductivity. Based on Eq. (2), it can be seen that, for $E_r = 0$, the lowest energy eigenstates of the system are energetically located at $\varepsilon_{\pm} = \pm \Delta_{ind}$. Thereby, the values of ε_{min} we measured for the different QD eigenmodes (Fig. 2d) can indeed be identified with the proximity gap magnitudes Δ_{ind} , which approach Δ_s for strong coupling Γ .

Visualization of particle-hole-mixing

Notably, the observed in-gap states at ε_+ and ε_- are not symmetric in intensity. Their peak asymmetry in spectral weight can be analyzed in terms of the Bogoliubov mixing angle

$$\theta_{\rm B} = \operatorname{ArcTan}\left(\sqrt{|u|^2/|v|^2}\right) = \operatorname{ArcTan}\left(\sqrt{A_{\varepsilon_+}/A_{\varepsilon_-}}\right).$$
(3)

Here, u and v are the respective particle- and hole-amplitudes of the Bogoliubov quasiparticles, which are related to the peak heights $A_{\varepsilon_{\pm}}$ at positive and negative peak energies ε_{\pm} measured in tunneling spectroscopy⁴⁴. The results are shown in Fig. 4. For maximal particle-hole mixing ($|u|^2 = |v|^2$), the angle $\theta_{\rm B}$ equals $\pi/4$. For Bogoliubov quasiparticles, this case is expected when their energy approaches the pairing energy $\varepsilon_{\pm} \approx \pm \Delta_{\rm ind}$. In the

experimental data, we find a value of $\theta_{\rm B} \approx \pi/4$ whenever $\bar{\varepsilon} \approx \varepsilon_{\rm min}$ ($E_{\rm r} \approx 0$, see Supplementary Note 4). This finding further supports the above conjecture that $\varepsilon_{\rm min}$ can be interpreted as a proximity-induced superconducting pairing $\Delta_{\rm ind}$ in the QD resonance level. When moving to larger in-gap state energies, $\theta_{\rm B}$ either increases (for $E_{\rm r} > 0$) or decreases (for $E_{\rm r} < 0$). This trend is found consistently for all eigenmodes and qualitatively agrees well with the expectations for Bogoliubov excitation solutions of Eq. (2) (dashed gray line in Fig. 4).

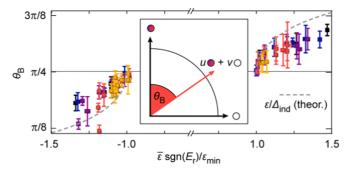


Fig. 4 | **Particle-hole mixture of the in-gap states.** Bogoliubov angle θ_B of the in-gap states with different energies $\bar{\varepsilon}$ normalized to their minimal energies ε_{\min} . The gray dashed line represents the expected relation for Bogoliubov quasiparticles with an induced gap of $\Delta_{ind} = \varepsilon_{\min}$ as derived from the effective Hamiltonian in Eq. (2) (see Supplementary Note 7 for details). Inset: Bogoliubov quasiparticles are coherent combinations of electrons (filled circle) and holes (empty circle). The Bogoliubov angle θ_B of a quasiparticle quantifies the amount of particle-hole mixing.

Discussion

The appearance of sharp in-gap states in STM experiments on superconductors is typically considered to be a fingerprint of either a local magnetic moment^{40,41} or unconventional superconducting pairing^{42,43}. Our experimental observation of MSSs clearly challenges this conclusion. The energy of the MSSs critically depends on the ratio of the resonance level linewidth Γ measured outside of the superconducting gap and the superconducting pairing energy Δ_s present in the bath. For typical localized levels residing on single atomic impurities, this ratio is $\Gamma/\Delta_s >> 1$ and thus the bound states are located at energies very close to the coherence peaks of the bath superconductor. Therefore, these resonances were previously neither studied extensively theoretically nor experimentally observed. However, the linewidths of the eigenmodes of the QDs studied here are of similar magnitude as the superconducting gap, which leads to the low-energy in-gap states depicted in Fig. 2c that are well split off from the coherence peaks. It should be noted that the spectral function displays two main features (see Fig. 3): the MSSs, which are - in theory - infinitely sharp in-gap states for all values of Γ and the Lorentzian resonance level of linewidth Γ outside of the gap. The measured linewidth of the MSSs is $80\mu eV$, which is just at the border of our experimental resolution, so the intrinsic linewidth γ of the MSS is even smaller, $\gamma < 80 \mu eV$. In turn this implies that the lifetime of Bogoliubov quasiparticles in the MSSs exceeds $\hbar/\gamma = \tau > 8$ ps at T = 4.5K. The sharpness of the in-gap states can be understood as a consequence of negligible scattering into the gapped bulk states, unlike in the metallic state at $E > \Delta_s$ where the level obtains a broadening $\Gamma >> \gamma$.

As we have shown, the continuous shift of the MSSs to energies $\pm \Delta_s$ as the level's coupling to a superconductor is increased can be interpreted as the most miniature version of the proximity effect being induced into a single quantum level. The strongest coupling Γ is observed for the narrowest investigated quantum dot ($n_x = 1$ in Fig. 2d), resulting in a comparably large gap Δ_{ind} of up to 85% of Δ_s induced into the QD eigenmode. This strongly suggests that the proximity effect originates from scattering of the surface state at the QDs walls, which is maximal for the narrowest QDs, as also speculated by recent works^{19,22}. Since the coupling Γ is controlled by the QD size, the induced gap Δ_{ind} is found to be tunable as well (see Fig. 2d). Moreover, as demonstrated in Fig. 4, the experimentally observed resonance peaks behave like Bogoliubov excitations, which are expected to carry an energy dependent fractional charge⁴⁵ of $(|u|^2 - |v|^2)e$. This could potentially be directly probed by STM-based shot-noise measurements⁴⁶, opening avenues for studying quasiparticles with tunable fractional charge on the atomic-scale.

We anticipate that the concept of impurity-supported proximity-induced Cooper pairing in atom-by-atom designed quantum corrals could be helpful in general to induce SC into arbitrary surface states, potentially also combined with non-trivial topology. Amongst others, the latter presents a pathway for the creation of unconventional SC and Majorana bound states^{5,6,19,22,47,48}. Moreover, patterning the surface states of (111) noble metal surfaces by precisely positioned scattering centers has evolved to one of the most promising platforms in the direction of artificial lattices. These have been shown to host Dirac fermions^{49,50}, flat bands^{51–53}, wavefunctions in fractal geometries⁵⁴ or topologically non-trivial states^{53,55}. Eventually, our results facilitate studying the interaction of these exotic phenomena with superconducting pairing in a simple and tunable platform. Notably, while Coulomb interactions inside the noble metal QDs we study here are typically screened well by the charge carriers in the system's bulk, it would be interesting to extend this platform towards reduced screening, potentially enabling atomic scale studies of the crossover from spin-degenerate to spinful quantum dots coupled to superconductors⁵⁶.

References

- 1. de Gennes, P. G. Boundary Effects in Superconductors. *Rev. Mod. Phys.* **36**, 225–237 (1964).
- 2. Buzdin, A. I. Proximity effects in a superconductor/ferromagnet junction. *J. Phys. Chem. Solids* **69**, 3257–3260 (2008).
- 3. Schneider, L. *et al.* Topological Shiba bands in artificial spin chains on superconductors. *Nat. Phys.* **17**, 943–948 (2021).
- 4. Kezilebieke, S. *et al.* Topological superconductivity in a van der Waals heterostructure. *Nature* **588**, 424–428 (2020).
- 5. Jäck, B. *et al.* Observation of a Majorana zero mode in a topologically protected edge channel. *Science* **364**, 1255–1259 (2019).
- 6. Fu, L. & Kane, C. L. Superconducting Proximity Effect and Majorana Fermions at the Surface of a Topological Insulator. *Phys. Rev. Lett.* **100**, 096407 (2008).
- 7. Palacio-Morales, A. *et al.* Atomic-scale interface engineering of Majorana edge modes in a 2D magnet-superconductor hybrid system. *Sci. Adv.* **5**, eaav6600 (2019).
- 8. Bergeret, F. S., Volkov, A. F. & Efetov, K. B. Odd triplet superconductivity and related phenomena in superconductor-ferromagnet structures. *Rev. Mod. Phys.* **77**, 1321–1373 (2005).
- 9. Zhang, R.-X., Cole, W. S., Wu, X. & Das Sarma, S. Higher-Order Topology and Nodal Topological Superconductivity in Fe(Se,Te) Heterostructures. *Phys. Rev. Lett.* **123**,

167001 (2019).

- 10. Crommie, M. F., Lutz, C. P. & Eigler, D. M. Confinement of Electrons to Quantum Corrals on a Metal Surface. *Science* **262**, 218–220 (1993).
- 11. Manoharan, H. C., Lutz, C. P. & Eigler, D. M. Quantum mirages formed by coherent projection of electronic structure. *Nature* **403**, 512–515 (2000).
- 12. Machida, K. & Shibata, F. Bound States Due to Resonance Scattering in Superconductor. *Prog. Theor. Phys.* **47**, 1817–1823 (1972).
- 13. Novoselov, K. S., Mishchenko, A., Carvalho, A. & Castro Neto, A. H. 2D materials and van der Waals heterostructures. *Science* **353**, (2016).
- 14. Vaňo, V. *et al.* Artificial heavy fermions in a van der Waals heterostructure. *Nature* **599**, 582–586 (2021).
- 15. Romming, N. *et al.* Writing and Deleting Single Magnetic Skyrmions. *Science* **341**, 636–639 (2013).
- 16. Liu, C.-X., Zhang, S.-C. & Qi, X.-L. The Quantum Anomalous Hall Effect: Theory and Experiment. *Annu. Rev. Condens. Matter Phys.* **7**, 301–321 (2016).
- 17. Eschrig, M. Spin-polarized supercurrents for spintronics: a review of current progress. *Reports Prog. Phys.* **78**, 104501 (2015).
- 18. Tomanic, T., Schackert, M., Wulfhekel, W., Sürgers, C. & Löhneysen, H. V. Two-band superconductivity of bulk and surface states in Ag thin films on Nb. *Phys. Rev. B* **94**, 220503 (2016).
- 19. Potter, A. C. & Lee, P. A. Topological superconductivity and Majorana fermions in metallic surface states. *Phys. Rev. B* **85**, 094516 (2012).
- 20. Manna, S. *et al.* Signature of a pair of Majorana zero modes in superconducting gold surface states. *Proc. Natl. Acad. Sci. U. S. A.* **117**, 8775–8782 (2020).
- 21. Hasan, M. Z. & Kane, C. L. Colloquium : Topological insulators. *Rev. Mod. Phys.* 82, 3045–3067 (2010).
- Wei, P., Manna, S., Eich, M., Lee, P. & Moodera, J. Superconductivity in the Surface State of Noble Metal Gold and its Fermi Level Tuning by EuS Dielectric. *Phys. Rev. Lett.* 122, 247002 (2019).
- 23. Chen, M. *et al.* Selective trapping of hexagonally warped topological surface states in a triangular quantum corral. *Sci. Adv.* **5**, eaaw3988 (2019).
- 24. Li, J., Schneider, W.-D., Berndt, R. & Crampin, S. Electron Confinement to Nanoscale Ag Islands on Ag(111): A Quantitative Study. *Phys. Rev. Lett.* **80**, 3332–3335 (1998).
- 25. Stilp, F. *et al.* Very weak bonds to artificial atoms formed by quantum corrals. *Science* **372**, 1196–1200 (2021).
- 26. Freeney, S., Borman, S. T. P., Harteveld, J. W. & Swart, I. Coupling quantum corrals to form artificial molecules. *SciPost Phys.* **9**, 085 (2020).
- 27. Eiguren, A. *et al.* Role of Bulk and Surface Phonons in the Decay of Metal Surface States. *Phys. Rev. Lett.* **88**, 066805 (2002).
- 28. Heers, S., Mavropoulos, P., Lounis, S., Zeller, R. & Blügel, S. Lifetime reduction of surface states at Cu, Ag, and Au(111) caused by impurity scattering. *Phys. Rev. B* **86**, 125444 (2012).
- 29. De Franceschi, S., Kouwenhoven, L., Schönenberger, C. & Wernsdorfer, W. Hybrid superconductor-quantum dot devices. *Nat. Nanotechnol.* **5**, 703–711 (2010).
- Freeney, S. E., Slot, M. R., Gardenier, T. S., Swart, I. & Vanmaekelbergh, D. Electronic Quantum Materials Simulated with Artificial Model Lattices. ACS Nanosci. Au 2, 198– 224 (2022).
- 31. Khajetoorians, A. A., Wegner, D., Otte, A. F. & Swart, I. Creating designer quantum

states of matter atom-by-atom. Nat. Rev. Phys. 1, 703–715 (2019).

- 32. Jolie, W. *et al.* Creating Tunable Quantum Corrals on a Rashba Surface Alloy. *ACS Nano* **16**, 4876–4883 (2022).
- 33. Dvir, T. *et al.* Realization of a minimal Kitaev chain in coupled quantum dots. *arXiv:2206.08045* 1–35 (2022).
- 34. Schneider, L. *et al.* Precursors of Majorana modes and their length-dependent energy oscillations probed at both ends of atomic Shiba chains. *Nat. Nanotechnol.* **17**, 384–389 (2022).
- 35. Stalzer, H., Cosceev, A., Sürgers, C. & Löhneysen, H. V. Field-screening properties of proximity-coupled Nb/Ag double layers. *Europhys. Lett.* **76**, 121–127 (2006).
- 36. Odobesko, A. B. *et al.* Preparation and electronic properties of clean superconducting Nb(110) surfaces. *Phys. Rev. B* **99**, 115437 (2019).
- 37. Kevan, S. D. & Gaylord, R. H. High-resolution photoemission study of the electronic structure of the noble-metal (111) surfaces. *Phys. Rev. B* **36**, 5809–5818 (1987).
- 38. Crampin, S., Jensen, H., Kröger, J., Limot, L. & Berndt, R. Resonator design for use in scanning tunneling spectroscopy studies of surface electron lifetimes. *Phys. Rev. B* **72**, 035443 (2005).
- 39. Limot, L., Kröger, J., Berndt, R., Garcia-Lekue, A. & Hofer, W. A. Atom Transfer and Single-Adatom Contacts. *Phys. Rev. Lett.* **94**, 126102 (2005).
- 40. Balatsky, A. V., Vekhter, I. & Zhu, J. X. Impurity-induced states in conventional and unconventional superconductors. *Rev. Mod. Phys.* **78**, 373–433 (2006).
- 41. Heinrich, B. W., Pascual, J. I. & Franke, K. J. Single magnetic adsorbates on s -wave superconductors. *Prog. Surf. Sci.* **93**, 1–19 (2018).
- 42. Pan, S. H. *et al.* Imaging the effects of individual zinc impurity atoms on superconductivity in Bi₂Sr₂CaCu₂O_{8+δ}. *Nature* **403**, 746–750 (2000).
- Yazdani, A., Howald, C. M., Lutz, C. P., Kapitulnik, A. & Eigler, D. M. Impurity-Induced Bound Excitations on the Surface of Bi₂Sr₂CaCu₂O₈. *Phys. Rev. Lett.* 83, 176–179 (1999).
- 44. Fujita, K. *et al.* Bogoliubov angle and visualization of particle-hole mixture in superconductors. *Phys. Rev. B* **78**, 054510 (2008).
- 45. Ronen, Y. *et al.* Charge of a quasiparticle in a superconductor. *Proc. Natl. Acad. Sci.* **113**, 1743–1748 (2016).
- 46. Massee, F., Dong, Q., Cavanna, A., Jin, Y. & Aprili, M. Atomic scale shot-noise using cryogenic MHz circuitry. *Rev. Sci. Instrum.* **89**, 093708 (2018).
- 47. Lüpke, F. *et al.* Proximity-induced superconducting gap in the quantum spin Hall edge state of monolayer WTe₂. *Nat. Phys.* **16**, 526–530 (2020).
- 48. Hart, S. *et al.* Induced superconductivity in the quantum spin Hall edge. *Nat. Phys.* **10**, 638–643 (2014).
- 49. Gomes, K. K., Mar, W., Ko, W., Guinea, F. & Manoharan, H. C. Designer Dirac fermions and topological phases in molecular graphene. *Nature* **483**, 306–310 (2012).
- 50. Gardenier, T. S. *et al.* p Orbital Flat Band and Dirac Cone in the Electronic Honeycomb Lattice. *ACS Nano* **14**, 13638–13644 (2020).
- 51. Slot, M. R. *et al.* Experimental realization and characterization of an electronic Lieb lattice. *Nat. Phys.* **13**, 672–676 (2017).
- 52. Drost, R., Ojanen, T., Harju, A. & Liljeroth, P. Topological states in engineered atomic lattices. *Nat. Phys.* **13**, 668–671 (2017).
- 53. Kempkes, S. N. *et al.* Robust zero-energy modes in an electronic higher-order topological insulator. *Nat. Mater.* **18**, 1292–1297 (2019).

- 54. Kempkes, S. N. *et al.* Design and characterization of electrons in a fractal geometry. *Nat. Phys.* **15**, 127–131 (2019).
- 55. Freeney, S. E., van den Broeke, J. J., Harsveld van der Veen, A. J. J., Swart, I. & Morais Smith, C. Edge-Dependent Topology in Kekulé Lattices. *Phys. Rev. Lett.* **124**, 236404 (2020).
- Yoshioka, T. & Ohashi, Y. Numerical Renormalization Group Studies on Single Impurity Anderson Model in Superconductivity: A Unified Treatment of Magnetic, Nonmagnetic Impurities, and Resonance Scattering. J. Phys. Soc. Japan 69, 1812–1823 (2000).

Methods

Experimental procedures

The experiments were performed in a commercially purchased SPECS STM system operated at T = 4.5 K which is equipped with home-built UHV chambers for sample preparation⁵⁷. A Nb(110) single crystal was used as a substrate and cleaned by high temperature flashes to $T \approx 2000$ K with an e-beam heater. As shown previously³⁶, this method yields an ordered but oxygen-reconstructed Nb(110) surface. Ag was deposited from an e-beam evaporator using a high-purity rod at a deposition rate of about 0.1 monolayers (ML)/min. In agreement with previous studies, evaporation of Ag at elevated temperatures leads to the formation of two pseudomorphic monolayers of Ag followed by Stranski-Krastanov growth of large Ag(111) islands (see Supplementary Note 1). In order to get preferably small and thin islands, we grew Ag islands in a three-step process, starting with the deposition of 2MLs at $T \approx 600$ K creating two closed wetting layers. In a second step, the temperature was reduced to $T \approx 400$ K to limit the lateral diffusion of Ag on the surface and to create more nucleation centers for the Stranski-Krastanov islands. Under these conditions, another 2MLs of Ag were deposited, followed by three additional MLs grown at $T \approx 600$ K again to guarantee a well annealed surface of the topmost layers. STM images were obtained by regulating the tunneling current Istab to a constant value with a feedback loop while applying a constant bias voltage V_{stab} across the tunneling junction. For measurements of differential tunneling conductance (dI/dV)spectra, the tip was stabilized at bias voltage V_{stab} and current I_{stab} as individually noted in the figure captions. In a next step, the feedback loop was switched off and the bias voltage was swept from $-V_{\text{stab}}$ to $+V_{\text{stab}}$. The dI/dV signal was measured using standard lock-in techniques with a small modulation voltage V_{mod} (RMS) of frequency f = 1097.1Hz added to V_{stab} . dI/dVline-profiles were acquired recording multiple dI/dV spectra along a one-dimensional line of lateral positions on the sample, respectively. Note that the tip was not stabilized again after each individual spectrum was acquired but the line-profiles were measured in constant-height mode. This avoids artifacts stemming from a modulated stabilization height. At the chosen stabilization parameters, the contribution of multiple Andreev reflections and direct Cooper pair tunneling to the superconducting tip can be neglected (see Supplementary Note 2). Throughout this work, we use Nb tips made from a mechanically cut and sharpened highpurity Nb wire. The tips were flashed in situ to about 1500 K to remove residual contaminants or oxide layers. The use of superconducting tips increases the effective energy resolution of the experiment beyond the Fermi-Dirac limit⁵⁸ but requires careful interpretation of the acquired dI/dV spectra. These are proportional to the convolution of the sample's LDOS, the superconducting tip DOS and the difference of the Fermi-Dirac distributions of tip and sample. Notably, the latter can play a large role when measuring at T = 4.5 K. Details on the interpretation of SIS tunneling spectra and on the determination of the tip's superconducting gap $\Delta_{\rm t}$ can be found in Supplementary Note 2. Ag atoms were reproducibly extracted out of

the Ag(111) surface by approaching the tip to the surface as shown in Ref. ³⁹ and Supplementary Note 3. Ag QDs were constructed by lateral atom manipulation^{59,60} at low tunneling resistances of $R \approx 100 \text{ k}\Omega$.

Theoretical model for resonance scattering at a spin-degenerate level coupled to a superconducting bath

We consider a system of a single spin-degenerate local level coupled to an *s*-wave superconducting 3D bath, following the model introduced in Ref. ¹² and the Hamiltonian given in Eq. (1). We calculate the LDOS at the local level. For that, we use the Green functions' equations of motion in energy space⁶¹

$$EG_{ij}(E) = \delta_{ij} + \langle \langle [o_i, \mathcal{H}]; o_j^{\dagger} \rangle \rangle, \qquad (4)$$

where o_i (o_i^{\dagger}) is an electron annihilation (creation) operator and $G_{ij}(E) = \langle \langle o_i; o_j^{\dagger} \rangle \rangle$ is the shorthand notation for the usual retarded Green's function⁶¹. The LDOS at the local level is

$$LDOS(E) = -\frac{1}{\pi} Im \left[\left(G_{d_{\uparrow}, d_{\uparrow}^{\dagger}}(\omega) + G_{d_{\downarrow}, d_{\downarrow}^{\dagger}}(\omega) \right) / 2 \right],$$
(5)

where $\omega = E + i \cdot \delta E$ and δE is a small and positive real number. By solving the system of equations of motion Eq. (4) for the Hamiltonian in Eq. (1), we find

$$G_{d_{\sigma},d_{\sigma}^{\dagger}}(\omega) = \frac{\omega + E_{\rm r} + \frac{\Gamma\omega}{\sqrt{\Delta_{\rm s}^{2} - \omega^{2}}}}{\omega^{2} \left(1 + \frac{2\Gamma}{\sqrt{\Delta_{\rm s}^{2} - \omega^{2}}}\right) - E_{\rm r}^{2} - \Gamma^{2}},\tag{6}$$

where $\Gamma = \pi V^2 D$, $D = k_F^2 W/(2\pi^2 v_F)$ is the density of states per spin species of the substrate above the critical temperature at the Fermi level, and W is its volume. Furthermore, σ represents the spin up and down contribution, respectively, and the standard approximation of linearizing $\epsilon_k = v_F (k - k_F)$ around the Fermi energy has been used, with v_F and k_F being the Fermi velocity and momentum, respectively. The LDOS is given by

$$LDOS(E) = -\frac{1}{\pi} Im \left[\frac{\omega + E_{\rm r} + \frac{\Gamma\omega}{\sqrt{\Delta_{\rm s}^2 - \omega^2}}}{\omega^2 \left(1 + \frac{2\Gamma}{\sqrt{\Delta_{\rm s}^2 - \omega^2}} \right) - E_{\rm r}^2 - \Gamma^2} \right].$$
(7)

We note the emergence of in-gap states as found in Ref. ¹². In contrast to a metallic bath, where the scattering results in a spectral broadening of the local level, the superconducting

bath induces superconductivity by proximity to the local level. Hence, when E_r lies within the superconductor's gap, the state at E_r splits into two particle-hole symmetric ones around E_F . Notably, for energy scales much larger than Δ_s , Eq.(7) reduces to a typical Lorentzian LDOS of width Γ at position E_r , as observed in the experiment.

The obtained spin-degenerate single-level Hamiltonian with proximity induced pairing (Eq. (2)) is equivalent to the Green's function approach above to second order in the coupling constant $V \propto \sqrt{\Gamma}$. Assuming a spherical Fermi surface, we derive the explicit form of the induced superconducting term and the correction to the chemical potential of the quantum level in Supplementary Note 7.

Data availability

The authors declare that the data supporting the findings of this study are available within the paper and its supplementary information files.

Code availability

The analysis codes that support the findings of the study are available from the corresponding authors on reasonable request.

Acknowledgements

L.S., I.I., J.N-S., J.W., and R.W. gratefully acknowledge funding by the Cluster of Excellence 'Advanced Imaging of Matter' (EXC 2056 - project ID 390715994) of the Deutsche Forschungsgemeinschaft (DFG). K.T.T, J.W. and R.W. acknowledge support by the DFG – SFB-925 – project 170620586. T.P. acknowledges support by the DFG (project no. 420120155). R.W. acknowledges funding of the European Union via the ERC Advanced Grant ADMIRE (project No. 786020). We thank Philip Beck, Howon Kim, Roberto Lo Conte, Tim Wehling, Michael Potthoff and Alexander Weismann for helpful discussions.

Author contributions

L.S. and J.W. conceived the experiments. L.S. and K.T.T. performed the measurements and analyzed the experimental data. L.S. simulated the QD eigenmodes using the hard-wall model. I.I. derived the resonance scattering model and J.N.S. performed the numerical tight-binding simulations, both under the supervision of T.P.. T.P. derived the low-energy model. L.S. prepared the figures, L.S. and J.W. wrote the manuscript. All authors contributed to the discussions and to correcting the manuscript.

Competing interests

The authors declare no competing interests.

References

- 57. Löptien, P., Zhou, L., Khajetoorians, A. A., Wiebe, J. & Wiesendanger, R. Superconductivity of lanthanum revisited: Enhanced critical temperature in the clean limit. *J. Phys. Condens. Matter* **26**, (2014).
- 58. Pan, S. H., Hudson, E. W. & Davis, J. C. Vacuum tunneling of superconducting quasiparticles from atomically sharp scanning tunneling microscope tips. *Appl. Phys.*

Lett. 73, 2992–2994 (1998).

- 59. Eigler, D. M. & Schweizer, E. K. Positioning single atoms with a scanning tunnelling microscope. *Nature* **344**, 524–526 (1990).
- 60. Stroscio, J. A. & Eigler, D. M. Atomic and Molecular Manipulation with the Scanning Tunneling Microscope. *Science* **254**, 1319–1326 (1991).
- 61. Odashima, M. M., Prado, B. G. & Vernek, E. Pedagogical introduction to equilibrium Green's functions: condensed-matter examples with numerical implementations. *Rev. Bras. Ensino Física* **39**, (2016).