Ab initio investigations of A=8 nuclei: $\alpha-\alpha$ scattering, deformation in ⁸He, radiative capture of protons on ⁷Be and ⁷Li and the X17 boson

P. Navrátil

TRIUMF, Vancouver, British Columbia V6T 2A3, Canada

K. Kravvaris

Lawrence Livermore National Laboratory, P.O. Box 808, L-414, Livermore, CA 94551, USA

P. Gysbers

TRIUMF, Vancouver, British Columbia V6T 2A3, Canada Department of Physics and Astronomy, University of British Columbia, Vancouver, British Columbia, V6T 1Z1, Canada

C. Hebborn

Facility for Rare Isotope Beams, East Lansing, MI 48824, USA Lawrence Livermore National Laboratory, P.O. Box 808, L-414, Livermore, CA 94551, USA

G. Hupin

Université Paris-Saclay, CNRS/IN2P3, IJCLab, 91405 Orsay, France

S. Quaglioni

Lawrence Livermore National Laboratory, P.O. Box 808, L-414, Livermore, CA 94551, USA

E-mail: navratil@triumf.ca

Abstract. We apply the No-Core Shell Model with Continuum (NCSMC) that is capable of describing both bound and unbound states in light nuclei in a unified way with chiral two- and three-nucleon interactions as the only input. The NCSMC can predict structure and dynamics of light nuclei and, by comparing to available experimental data, test the quality of chiral nuclear forces. We discuss applications of NCSMC to the $\alpha - \alpha$ scattering and the structure of ⁸Be, the p+⁷Be and p+⁷Li radiative capture and the production of the hypothetical X17 boson claimed in ATOMKI experiments. The ⁷Be(p, γ)⁸B reaction plays a role in Solar nucleosynthesis and Solar neutrino physics and has been subject of numerous experimental investigations. We also highlight our investigation of the neutron rich exotic ⁸He that has been recently studied experimentally at TRIUMF with an unexpected deformation reported.

1. Introduction

The no-core shell model with continuum (NCSMC), first introduced in Refs. [1, 2], is a firstprinciples technique that has been successful in delivering predictive calculations of nuclear properties of light nuclei by combining bound and dynamic descriptions of an A-nucleon system (see Ref. [3] for a review). In the NCSMC, the A-body Schrödinger equation is solved for both bound and scattering boundary conditions with a trial wave function consisting of two parts: one describing the aggregate system when all nucleons are close together and the other considering explicitly sub-clusters that can completely separate. The input for these calculations are chiral Effective Field Theory (EFT) nucleon-nucleon (NN) and three-nucleon (3N) interactions.

2. Many-body calculation of $\alpha - \alpha$ scattering

A major milestone in our *ab initio* reaction theory has been achieved recently by the development of a new formalism that takes full advantage of powerful second-quantization techniques, enabling the description of $\alpha - \alpha$ scattering and an exploration of clustering in exotic nuclei such as ¹²Be [4]. Unlike in the original NCSMC formulation [2, 3], the cluster-cluster part now treats both the target and the composite projectile on the same footing utilizing the second quantization for constructing the reaction channels and evaluating their full matrix elements. The calculations are facilitated by the technique of the boost of the center-of-mass quanta described in Refs. [5, 6]. In Fig. 1, we compare the $\alpha - \alpha$ differential cross sections obtained with the NN interaction only and with NN+3N interactions contrasting two different 3N models. The best agreement with experimental data in particular in the region impacted by the 2⁺₁ resonance in ⁸Be is achieved with the NN+3N_{Inl} model [7, 8].

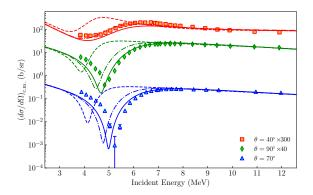


Figure 1. The $\alpha - \alpha$ scattering differential cross section at c.m. angle $\theta = 40^{\circ}, 90^{\circ}, 70^{\circ}$. The NN+3N_{lnl} Hamiltonian yields the overall best agreement with the data (symbols) from (a) Ref. [9] and (b) Ref. [10]. Further details are given in Ref. [4].

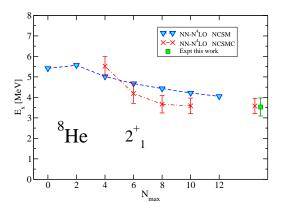


Figure 2. ⁸He 2_1^+ excitation energy dependence on the NCSM and NCSMC basis size. Extrapolated values and the experimental result [11] are shown on the right. The vertical bars represent resonance widths. Further details are given in Ref. [11].

3. The 2^+ resonance of the exotic ⁸He

The ⁸He is an exotic nucleus with an extreme neutron to proton ratio N/Z=3. It is the drip line nucleus of the helium isotopic chain and its stronger binding suggests a possible closed sub-shell at N=6 which would make ⁸He a doubly closed shell nucleus. Properties of this exotic system were investigate at TRIUMF ISAC facility. Proton inelastic scattering of ⁸He in inverse kinametics have been performed at the IRIS station [11]. A resonance at 3.54(6) MeV with a width of 0.89(11) MeV was found. A coupled-channel and DWBA analysis identifies the resonance as a 2^+ state in ⁸He.

Ab initio NCSM and NCSMC calculations describe successfully the observed resonance [11]. We employed the same Hamiltonian as in our recent investigation of ⁹He [12]. The NN interaction, denoted here as NN-N⁴LO [13], was renormalized by the SRG approach [14] with an evolution parameter $\lambda_{\text{SRG}}=2.4 \text{ fm}^{-1}$. The NCSM and NCSMC convergence of the ⁸He 2⁺₁ excitation energy on the basis size characterized by N_{max} is shown in Fig. 2. The NCSM calculations yield a large quadrupole neutron moment $Q_n = 6.15 \ e \ \text{fm}^2$ and a small proton quadrupole moment, $Q_p = 0.60 \ e \ \text{fm}^2$ for the 2⁺₁ state. For ¹²C we predict $Q_n \approx Q_p \sim 6 \ e \ \text{fm}^2$. Thus, the neutron deformation in ⁸He is similar to that in ¹²C and qualitatively consistent with the experimental observations.

As the ⁷He $3/2^-$ ground state resonance is experimentally rather narrow (150 keV [15]), it is reasonable to use the ⁷He(gs)+n cluster to perform NCSMC calculations that extend the ⁸He NCSM basis. The resonance position and width were determined by analyzing the 2⁺ eigenphase shifts. The 2⁺ resonance appears in the ⁵P₂ partial wave. In the eigenphase shift, there is also a significant admixture of the ³P₂ partial wave. The calculated 2⁺₁ excitation energy of 3.58(6) MeV and the width to be 750(50) keV is in an excellent agreement with the present experimental measurement.

4. Radiative proton capture on ⁷Be

Occurring at the tail end of the proton-proton chain, the radiative capture of a proton by a ⁷Be nucleus to produce an ⁸B nucleus (or ⁷Be(p, γ)⁸B reaction) is key in determining the solar neutrino flux measured in terrestrial observatories. Given its importance, it has been measured multiple times over the years with various techniques. However, due to Coulomb repulsion between the proton and the ⁷Be nucleus, a direct measurement at the astrophysically relevant energies is still missing, and theory calculations are used to extrapolate from higher energy experimental data. As a result of this extrapolation process, the uncertainty in the currently recommended [16] value of the zero-energy S-factor, $S_{17}(0) = 20.8 \pm 0.7(\text{expt}) \pm 1.4(\text{theory})$ eV-barn, is dominated by theoretical contributions.

In Ref. [17], we presented first-principle calculations of the ⁷Be+p system, including the ⁷Be(p, γ)⁸B reaction, using NN and 3N interactions derived from chiral EFT. We used the NN interactions at 4th order of the chiral expansion defined in Ref. [7], denoted N³LO^{*}, and those at 3rd, 4th and 5th (N⁴LO) order of Ref. [13]. These NN interactions were supplemented by the 3N interaction of Ref. [18] with both local (3N_{loc}) [19, 20] and local plus non-local (3N_{lnl}) regulators [8, 21]. Finally, a 3N interaction with an added sub-leading contact term enhancing the strength of the spin-orbit interaction [22] was also employed (3N^{*}_{lnl}).

As an example of obtained results, the ⁷Be+p phase shifts are presented in Fig. 3 together with the astrophysical S factor obtained using the chiral NN N³LO^{*}+3N_{lnl} and NN N⁴LO+3N^{*}_{lnl} interactions. The positive parity eigenphase shifts show the well-established 1⁺₁ and 3⁺₁ resonances as well as predictions of several other broader resonances. The calculated astrophysical S-factor reproduces well the resonance contributions due to the M1 and to a smaller extent to the E2 transitions from the 1⁺ resonance (the sharp peak at ~ 0.6 MeV) and 3⁺ resonance (the bump at ~ 2.2 MeV) to the weakly bound 2⁺ ground state of ⁸B. The calculated S-factor is in a reasonble agreement with the Junghans direct measurement data [23]. Overall, the new NCSMC calculations [17] suggest value for the ⁷Be(p, γ)⁸B S-factor at zero energy of 19.8±0.3 eV·b which is consistent with the latest recommended value [16] with the theoretical uncertainty significantly reduced.

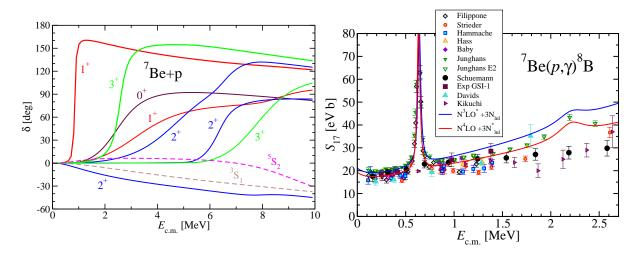


Figure 3. Left panel: ⁷Be+p eigenphase shifts (solid lines) and ³S₁ and ⁵S₂ diagonal phase shifts (dashed lines) obtained from the NCSMC approach with the N⁴LO+3N^{*}_{lnl} interaction. Right panel: Astrophysical S-factor of the ⁷Be(p, γ)⁸B radiative capture obtained from the NCSMC approach with the N³LO^{*}+3N_{lnl} (blue line) and the N⁴LO+3N^{*}_{lnl} (red line) interactions compared to experimental data. Details are given in Ref. [17].

5. Proton capture on ⁷Li and the X17 boson

Anomalies in ⁸Be and ⁴He decay, in particular in the electron-positron pair production from the proton capture on ⁷Li and ³H were reported by the ATOMKI collaboration and interpreted by the decay of a new boson called X17 with the mass ~ 17 MeV [24, 25, 26, 27].

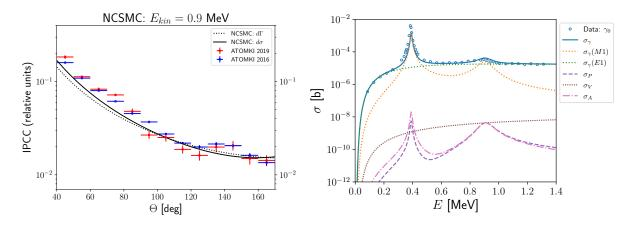


Figure 4. Left panel: Calculated internal pair conversion dependence on the angle between e^+ and e^- matched to ATOMKI data at 105° The dotted line shows results summing up the E1, M1, and E2 electromagnetic contributions. The solid line includes interference between the partial waves. Right panel: The proton capture cross section on ⁷Li dependence on the center-of-mass energy. The calculated γ emission cross section is compared to experimental data from Ref. [28] and to the calculated hypothetical X17 boson emissions considering the E1 vector, pseudoscalar (axion), and axial vector boson candidates. All transitions are to the ⁸Be 0⁺ ground state. Calculations are preliminary, details will be given in Ref. [29].

We embarked on an in-depth approach to the $p+^7$ Li capture reaction within the *ab initio* NCSMC approach that allows us to describe simultaneously the structure of ⁸Be, the elastic

and inelastic ⁷Li(p, p) scattering, the charge exchange reaction ⁷Li(p, n)⁷Be, the γ capture ⁷Li $(p, \gamma)^8$ Be, the internal pair conversion ⁷Li $(p, e^+e^-)^8$ Be as well as the X17 boson production $^{7}\text{Li}(p, X)^{8}\text{Be}$ and decay for a variety of candidates for the hypothetical boson [29]. Preliminary NCSMC ⁷Li $(p, e^+e^-)^8$ Be internal pair conversion correlation and integrated cross section results are shown in Fig. 4. Summing up the E1, M1, and E2 electromagnetic (EM) contributions using the formalism of Ref. [30] we obtain the dotted line shown in left panel. Including interference of the partial waves following the formalism of Ref. [31] we obtain a better agreement with the ATOMKI EM background data. The calculated integrated ${}^{7}\text{Li}(p,\gamma)^{8}\text{Be}$ radiative capture cross section compares well with the data from Ref. [28]. The E1 and M1 contributions are shown separately. The two peaks dominated by the M1 contributions are due to the two 1⁺ resonances in ⁸Be with the lower one predominantly isospin T=1 while the higher one predominantly T=0with a suppressed M1 decay to the ⁸Be 0^+ T=0 ground state. Cross sections for the emission of the X17 boson lower by several orders of magnitude are also shown. Three X17 candidates were considered, a pseudo scalar (axion), axial vector, and E1 vector using operators from Refs. [32, 33, 34, 35]. The electron-positron pair production cross section (not shown in the figure) has a shape basically identical to the γ capture cross section with its magnitude scaled by a factor of $\sim \alpha/2\pi \sim 10^{-3}$. One could understand then that an anomaly would be hardly observed in the first resonance with the very high electromagnetic M1 rate. An effect from the hypothetical boson can be expected in the second 1^+ resonance where both the pseudoscalar and the axial vector boson candidate cross sections peak. An anomaly between the 1^+ resonances would be consistent with the E1 vector. The latter is the preferred candidate according to the latest ATOMKI publications [26, 27].

6. Conclusions

We presented several recent results in A=8 nuclei that demonstrate capabilities of the *ab initio* NCSMC. With high-precision chiral NN+3N interactions as the input, one is able to predict with confidence properties of light nuclei even with a large neutron or proton excess. The method is capable to address issues of interest such as the evaluation of cross sections of reactions important for astrophysics or the X17 anomaly.

Acknowledgments

Prepared in part by LLNL under Contract DE-AC52-07NA27344.cSupport by the U.S. Department of Energy, Office of Science, Office of Nuclear Physics, under Work Proposal No. SCW0498, LLNL LDRD Project No. 20-LW-046, by the FRIB Theory Alliance award no. DE-SC0013617, and by the NSERC Grants SAPIN-2022-00019 and SAPPJ-2019-00039 is acknowledged.TRIUMF receives federal funding via a contribution agreement with the National Research Council of Canada. Computing support came from an INCITE Award on the Summit supercomputer of the OLCF at ORNL, from the LLNL institutional Computing Grand Challenge program, and the Digital Research Alliance of Canada.

References

- Baroni S, Navrátil P and Quaglioni S 2013 Phys. Rev. Lett. 110(2) 022505 URL http://link.aps.org/doi/ 10.1103/PhysRevLett.110.022505
- [2] Baroni S, Navrátil P and Quaglioni S 2013 Phys. Rev. C 87(3) 034326 URL http://link.aps.org/doi/10. 1103/PhysRevC.87.034326
- [3] Navrátil P, Quaglioni S, Hupin G, Romero-Redondo C and Calci A 2016 Physica Scripta 91 053002 URL http://stacks.iop.org/1402-4896/91/i=5/a=053002
- [4] Kravvaris K, Quaglioni S, Hupin G and Navrátil P 2020 (Preprint 2012.00228)
- [5] Kravvaris K and Volya A 2017 Phys. Rev. Lett. 119(6) 062501 URL https://link.aps.org/doi/10.1103/ PhysRevLett.119.062501

- [6] Kravvaris K and Volya A 2019 Phys. Rev. C 100(3) 034321 URL https://link.aps.org/doi/10.1103/ PhysRevC.100.034321
- [7] Entem D R and Machleidt R 2003 Phys. Rev. C 68 041001
- Somà V, Navrátil P, Raimondi F, Barbieri C and Duguet T 2020 Phys. Rev. C 101(1) 014318 URL https://link.aps.org/doi/10.1103/PhysRevC.101.014318
- [9] Afzal S A, Ahmad A A Z and Ali S 1969 Rev. Mod. Phys. 41(1) 247-273 URL https://link.aps.org/doi/ 10.1103/RevModPhys.41.247
- [10] Tombrello T A and Senhouse L S 1963 Phys. Rev. 129(5) 2252-2258 URL https://link.aps.org/doi/10.
 1103/PhysRev.129.2252
- [11] Holl M et al. 2021 Physics Letters B 822 136710 ISSN 0370-2693 URL https://www.sciencedirect.com/ science/article/pii/S037026932100650X
- [12] Vorabbi M, Calci A, Navrátil P, Kruse M K G, Quaglioni S and Hupin G 2018 Phys. Rev. C 97(3) 034314 URL https://link.aps.org/doi/10.1103/PhysRevC.97.034314
- [13] Entem D R, Machleidt R and Nosyk Y 2017 Phys. Rev. C 96(2) 024004 URL https://link.aps.org/doi/ 10.1103/PhysRevC.96.024004
- [14] Bogner S K, Furnstahl R J and Perry R J 2007 Phys. Rev. C 75 061001
- [15] Tilley D, Cheves C, Godwin J, Hale G, Hofmann H, Kelley J, Sheu C and Weller H 2002 Nuclear Physics A 708 3 - 163 ISSN 0375-9474 URL http://www.sciencedirect.com/science/article/pii/ S0375947402005973
- [16] Adelberger E G et al. 2011 Rev. Mod. Phys. 83(1) 195-245 URL http://link.aps.org/doi/10.1103/ RevModPhys.83.195
- [17] Kravvaris K, Navrátil P, Quaglioni S, Hebborn C and Hupin G 2022 Ab initio informed evaluation of the radiative capture of protons on ⁷be (*Preprint* 2202.11759)
- [18] van Kolck U 1994 Phys. Rev. C 49 2932–2941
- [19] Navrátil P 2007 Few-Body Syst. 41 117-140 ISSN 0177-7963 URL http://www.springerlink.com/index/ 10.1007/s00601-007-0193-3
- [20] Gazit D, Quaglioni S and Navrátil P 2019 Phys. Rev. Lett. 122(2) 029901 URL https://link.aps.org/ doi/10.1103/PhysRevLett.122.029901
- [21] Kravvaris K, Quinlan K R, Quaglioni S, Wendt K A and Navrátil P 2020 Phys. Rev. C 102(2) 024616 URL https://link.aps.org/doi/10.1103/PhysRevC.102.024616
- [22] Girlanda L, Kievsky A and Viviani M 2011 Phys. Rev. C 84(1) 014001 URL https://link.aps.org/doi/ 10.1103/PhysRevC.84.014001
- [23] Junghans A R, Mohrmann E C, Snover K A, Steiger T D, Adelberger E G, Casandjian J M, Swanson H E, Buchmann L, Park S H, Zyuzin A and Laird A M 2003 Phys. Rev. C 68(6) 065803 URL http://link.aps.org/doi/10.1103/PhysRevC.68.065803
- [24] Krasznahorkay A J et al. 2016 Phys. Rev. Lett. 116(4) 042501 URL https://link.aps.org/doi/10.1103/ PhysRevLett.116.042501
- [25] Firak, D S et al. 2020 EPJ Web Conf. 232 04005 URL https://doi.org/10.1051/epjconf/202023204005
- [26] Krasznahorkay A J, Csatlós M, Csige L, Gulyás J, Krasznahorkay A, Nyakó B M, Rajta I, Timár J, Vajda I and Sas N J 2021 Phys. Rev. C 104(4) 044003 URL https://link.aps.org/doi/10.1103/PhysRevC. 104.044003
- [27] Sas N J, Krasznahorkay A J, Csatlós M, Gulyás J, Kertész B, Krasznahorkay A, Molnár J, Rajta I, Timár J, Vajda I and Harakeh M N 2022 Observation of the x17 anomaly in the 7 li $(p,e^{+}e^{-})^{8}$ be direct proton-capture reaction URL https://arxiv.org/abs/2205.07744
- [28] Zahnow D, Angulo C, Rolfs C, Schmidt S, Schulte W H and Somorjai E 1995 Zeitschrift für Physik A Hadrons and Nuclei 351 229–236 URL https://doi.org/10.1007/BF01289534
- [29] Gysbers P, Navrátil P, Kravvaris K, Hupin G and Quaglioni S 2022 in preparation
- [30] Hayes A C, Friar J, Hale G M and Garvey G T 2022 Phys. Rev. C 105(5) 055502 URL https://link.aps. org/doi/10.1103/PhysRevC.105.055502
- [31] Viviani M, Filandri E, Girlanda L, Gustavino C, Kievsky A, Marcucci L E and Schiavilla R 2022 Phys. Rev. C 105(1) 014001 URL https://link.aps.org/doi/10.1103/PhysRevC.105.014001
- [32] Kozaczuk J, Morrissey D E and Stroberg S R 2017 Phys. Rev. D 95(11) 115024 URL https://link.aps. org/doi/10.1103/PhysRevD.95.115024
- [33] Donnelly T W, Freedman S J, Lytel R S, Peccei R D and Schwartz M 1978 Phys. Rev. D 18(5) 1607-1620 URL https://link.aps.org/doi/10.1103/PhysRevD.18.1607
- [34] Zhang X and Miller G A 2021 Physics Letters B 813 136061 ISSN 0370-2693 URL https://www. sciencedirect.com/science/article/pii/S0370269321000010
- [35] Backens J and Vanderhaeghen M 2022 Phys. Rev. Lett. 128(9) 091802 URL https://link.aps.org/doi/ 10.1103/PhysRevLett.128.091802