High-performance non-Fermi-liquid metallic thermoelectric materials

Zirui Dong^{1,7}, Yubo Zhang^{2,3,7}, Jun Luo^{1,4*}, Ying Jiang⁴, Zhiyang Yu⁵, Nan Zhao³, Liusuo Wu³, Yurong Ruan², Fang Zhang², Kai Guo⁶, Jiye Zhang¹, Wenqing Zhang^{2,3*}

- ¹ School of Materials Science and Engineering, Shanghai University, Shanghai 200444, China
- ² Department of Materials Science and Engineering, Department of Physics, and Shenzhen Institute for Quantum Science and Engineering, Southern University of Science and Technology, Shenzhen 518055, China
- ³ Shenzhen Municipal Key-Lab for Advanced Quantum Materials and Devices, and Guangdong Provincial Key Lab for Computational Science and Materials Design, Southern University of Science and Technology, Shenzhen 518055, China
- ⁴ Materials Genome Institute, Shanghai University, Shanghai 200444, China
- ⁵ State Key Laboratory of Photocatalysis on Energy and Environment, College of Chemistry, Fuzhou University, Fuzhou 350002, China
- ⁶ School of Physics and Materials Science, Guangzhou University, Guangzhou 510006, China

Abstract

Searching for high-performance thermoelectric (TE) materials in the paradigm of narrow-bandgap semiconductors has lasted for nearly 70 years and is obviously hampered by a bottleneck of research now¹. Here we report on the discovery of a few metallic compounds, $TiFe_xCu_{2x-1}Sb$ (x=0.70,0,75,0.80) and $TiFe_{1.33}Sb$, showing the thermopower exceeding many TE semiconductors and the dimensionless figure of merits zTs comparable with the state-of-the-art TE materials. A quasi-linear temperature (T) dependence of electrical resistivity in 2 K - 700 K and the logarithmic T-dependent electronic specific heat at low temperature are also observed to coexist with the high thermopower, highlighting

⁷ These authors contributed equally: Zirui Dong, Yubo Zhang.

^{*} Correspondence to: junluo@shu.edu.cn (J.L.); zhangwq@sustech.edu.cn (W.Z.)

the strong intercoupling of the non-Fermi-liquid (NFL) quantum critical behavior² of electrons with TE transports. Electronic structure analysis reveals the existence of fluctuating Fe- e_g -related local magnetic moments, Fe-Fe antiferromagnetic (AFM) interaction at the nearest 4c-4d sites, and two-fold degenerate e_g orbitals antiferromagnetically coupled with the dual-type itinerant electrons close to the Fermi level, all of which infer to a competition between the AFM ordering and Kondo-like spin compensation as well as a parallel twochannel Kondo effect. These effects are both strongly meditated by the structural disorder due to the random filling of Fe/Cu at the equivalent 4c/4d sites of the Heusler crystal lattice. The temperature dependence of magnetic susceptibility deviates from ideal antiferromagnetism but can be fitted well by x(T) = $1/(\theta + BT^{\alpha})$, seemingly being consistent with the quantum critical scenario of strong local correlation as discussed before³⁻⁵. Our work not only breaks the dilemma that the promising TE materials should be heavily-doped semiconductors, but also demonstrates the correlation among high TE performance, NFL quantum criticality, and magnetic fluctuation, which opens up new directions for future research.

TE materials have been researched and developed for 200 years since the Seebeck effect was discovered in 1821. Due to the promising applications of TE materials in waste heat power generation and solid-state refrigeration, persistent efforts have been made to improve TE performance. Metals were studied as TE materials firstly, but they are no longer considered as good TE materials because of their small Seebeck coefficients and low zT values ($zT = S^2\sigma T/\kappa$, where S, σ , T, and κ are the Seebeck coefficient or thermopower, electrical conductivity, absolute temperature, and total thermal conductivity, respectively). Instead, the best TE materials at present, such as Bi_2Te_3^6 , PbTe^7 , GeTe^8 , and CoSb_3^9 , are all heavily-doped narrow-bandgap semiconductors. Thus, the currently common consensus in the TE field is that the first-rank TE material should be a heavily-doped narrow-bandgap semiconductor¹⁰, which

can achieve the optimal power factor $S^2\sigma$ by balancing the Seebeck coefficient and electrical conductivity¹¹. As a result, an optimized zT, which determines the TE conversion efficiency, is realized.

After about 70 years of development, the only commercialized TE material is the Bi₂Te₃-based material with a peak zT around the unity. In addition, reliably reproducible zT is around 2.0, the reported zT values above 2.0 are often in debate, and all belong to heavily-doped narrow-bandgap semiconductors^{1,12,13}. It seems desperately needed to break through the limitation of narrow-bandgap semiconductors for discovering novel TE materials. Many attempts have been made to explore non-semiconductor TE materials. High spin entropy was once believed to enhance the TE performance of a few lamellar cobalt oxides¹⁴⁻¹⁶. For instance, Na_xCo₂O₄ with Co³⁺/Co⁴⁺-determined spin entropy achieves Seebeck coefficients about 100 and 200 μ V K⁻¹ at 300 K and 800 K, repectively^{17,18}. Up to now, the maximum zT value of this type of oxide approaches ~1.0 at 800 K after a long-time endeavor¹⁹, halted in thermodynamics by the spin entropy limit from d-band degeneracy.

Over the years, a few rare-earth 4f-electron-based heavy-fermion systems were found to show metallic electrical conductivities and relatively large Seebeck coefficients²⁰ at extremely low temperatures. There also exist a few exceptions to the recognized heavy-fermions as YbAl₃²¹ and CePd₃²², showing thermopower as high as ~100 μ V K⁻¹ at room temperature. Arguably, this was also considered as hybridizing f electrons with conduction band, resulting in a resonant peak near the Fermi surface^{23,24} as in normal materials. The peak zT values of CePt₃²² and YbAl₃²¹ reach about 0.2 and 0.3 at 300 K, respectively. Nevertheless, the optimal Seebeck coefficients for both systems reach only < 110 μ V K⁻¹ and impede further enhancement of their TE performance. Very recently, the spin fluctuation was reported to enhance the thermopower of weak itinerant ferromagnetic alloys Fe₂V_{0.9}Cr_{0.1}Al_{0.9}Si_{0.1} and Fe_{2.2}V_{0.8}Al_{0.6}Si_{0.4}²⁵ around the Curie temperature T_C . A broad shoulder-like hump on the $S(T) \sim T$ curve was observed around T_C , leading to only a 15% to 20% enhancement of the Seebeck coefficient at T_C . The well-known NFL superconducting oxides, such as YBa₂Cu₄O₈²⁶ and La_{2-x}SrCuO₄²⁷,

also show certain intriguing TE behavior, but these oxides always have negligible zT values, several orders of magnitude lower than the state-of-the-art TE semiconductors.

Conceptually, there is no substantial breakthrough in the search for non-semiconductor TE materials. In this work, we find that a few Heusler-like materials, TiFe_xCu_{2x-1}Sb (x = 0.70, 0.75, 0.80) and TiFe_{1.33}Sb with excess Fe/Cu occupying the vacant sites of the half-Heusler lattice, show peculiar NFL metallic transport together with excellent TE performance. A high power factor of 20.8 μ Wcm⁻¹K⁻² and a zT value of 0.75 are achieved in TiFe_{0.7}Cu_{0.4}Sb at 973 K, and the other systems also show zTs higher than 0.3, all comparable with the best half-Heusler TE semiconductors.

Unconventional metallic transport properties

Figure 1 plots the resistivity $\rho(T)$ of TiFe_xCu_{2x-1}Sb and TiFe_{1.33}Sb. They all show quasi-linear dependence in the range from near-zero temperature up to 500 K, indicating that both materials are unconventional metals. Another typical characteristic of metallicity is the vanishing small Seebeck coefficients, S(T), when approaching 0 K (the inset of Fig. 1). The Seebeck coefficients of the TiFe_xCu_{2x-1}Sb and TiFe_{1.33}Sb gradually increase and become comparable to those of heavily-doped narrow-bandgap semiconductors at 300 K and higher. Moreover, the quasi-linear- or linear-T dependence of $\rho(T)$ in the above materials is valid in a wide temperature range (0 – 500 K in Fig. 1; see also Supplementary Fig. 1a for a wider range of 0 – 973 K) while stably keeping the thermopower as high as approaching 200 uV K⁻¹. By fitting to the low-temperature resistivity with the Bloch-Grüneisen model²⁸ (Supplementary Information section 1 and Supplementary Fig. 2 and Table 1), the parameter of Debye-temperature term is estimated to be as low as ~40 K, much lower than the phonon-mediated Debye temperature of 389 K estimated from the measured sound velocity (Supplementary Information section 2 and Supplementary Table 2). X-ray photoemission spectroscopy (XPS) experiments reveal that the Fe element in both TiFe_{0.7}Cu_{0.4}Sb and TiFe_{1.33}Sb has a valence of zero, and their Fe-2p XPS spectra are almost identical to the metallic Fe, FeSe and FeTe but are obviously different from FeO and Fe₂O₃ (Supplementary Fig. 3).

The resistivity of normal or conventional metals shows the $\rho(T) \sim T^2$ dependence in Landau-Fermi-liquid paradigm, in contrast, the linear and quasi-linear temperature dependence of resistivity [i.e., $\rho(T) \sim T$] is usually considered as a canonical signature of the NFL metals. Notice also that the resistivities of the above materials, $\rho(T) \sim 10^{-6} - 10^{-5} \Omega$ m, are one to two orders of magnitude higher than the constantan²⁹ (Cu_{0.6}Ni_{0.4}, an alloy of copper and nickel), the best TE metal. The electrical mean-free paths could be estimated to be as low as 0.47 nm in TiFe_{0.7}Cu_{0.4}Sb and 0.73 nm in TiFe_{1.33}Sb (Supplementary Information section 3 and Supplementary Table 3), which are close to or even smaller than the lattice constants. All the above observations point to the bad metallicity and unconventional metallic transport in TiFe_{0.7}Cu_{0.4}Sb and TiFe_{1.33}Sb.

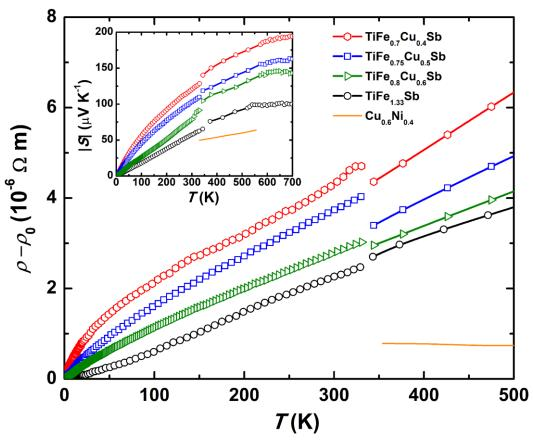


Fig. 1 Temperature-dependent electrical resistivities and Seebeck coefficients of TiFe_xCu_{2x-1}Sb and TiFe_{1.33}Sb samples. The data of the Cu_{0.6}Ni_{0.4} alloy (solid orange line) are included for comparison²⁹. ρ_0 is the resistivity at 0 K, which is obtained by fitting to the low-temperature resistivity using the Bloch–Grüneisen model (Supplementary Information section 1 and Supplementary Fig. 2 and Table 1). The resistivity of Cu_{0.6}Ni_{0.4} shown in this figure is the raw resistivity without eliminating the ρ_0 part.

Exceptional thermopower and TE performance

Despite the metallicity, the above materials exhibit excellent TE properties (Fig. 2). The thermopower increases continuously with the rising of temperature up to 600 K. The Seebeck coefficient of TiFe_{0.7}Cu_{0.4}Sb reaches 194 μV K⁻¹ at 700 K, the highest among all known TE metals, with the reported peak value of ~60 μV K⁻¹ for constantan²⁹, ~-110 μV K⁻¹ for YbAl₃²¹, and ~110 μV K⁻¹ for CePd₃²². There appears to be a nonlinear turnover above 600 K, which could be ascribed to the structural transition (Supplementary Fig. 4), but all the materials still maintain high values of thermopower (Supplementary Fig. 1b) while simultaneously a reasonably low resistivity (Supplementary Fig. 1a) at a temperature close to 1000 K. Coupled with the very low thermal conductivity (Supplementary Fig. 5), the metallic TiFe_xCu_{2x-1}Sb and TiFe_{1.33}Sb show remarkable TE performances, and the TiFe_{0.7}Cu_{0.4}Sb reaches a *zT* value of 0.75 at 973 K, comparable with or even better than those of typical half-Heusler TE semiconductors³⁰⁻³⁴. This value of *zT* is recognized to be the highest one among all the ternary Heusler or Heusler-like materials including those half-Heusler TE semiconductors optimized only at the transition metal (Fe/Co/Ni) site³¹⁻³⁴.

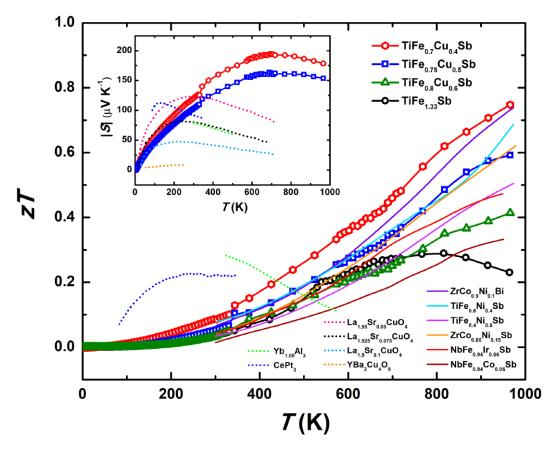


Fig. 2 Temperature-dependent zT values and Seebeck coefficients of TiFe_xCu_{2x-1}Sb and TiFe_{1.33}Sb, all in lines with symbols. The zT values of CePt₃, Yb_{1.05}Al₃, ZrCo_{0.9}Ni_{0.1}Bi, TiFe_{0.6}Ni_{0.4}Sb, TiFe_{0.4}Ni_{0.6}Sb, ZrCo_{0.85}Ni_{0.15}Sb, NbFe_{0.94}Ir_{0.06}Sb, and NbFe_{0.94}Co_{0.06}Sb, and the Seebeck coefficients of CePt₃, Yb_{1.05}Al₃, La_{1.95}Sr_{0.05}CuO₄, La_{1.925}Sr_{0.075}CuO₄, La_{1.9}Sr_{0.1}CuO₄, and YBa₂Cu₄O₈ are taken from the literature for comparison^{21,22,26,27,30-34}, all in lines without symbols.

Logarithmic temperature-dependent electronic specific heat

To elucidate the origin of the exceptional TE properties of the metallic TiFe_xCu_{2x-1}Sb and TiFe_{1.33}Sb materials, low-temperature specific heat and resistivity were also measured (Fig. 3). Interestingly, the temperature-dependent electronic specific heat $C_{\rm el}$ of both TiFe_{0.7}Cu_{0.4}Sb and TiFe_{1.33}Sb follow the relationship $C_{\rm el}/T \sim -\ln T$ (see Supplementary Information section 4 and Supplementary Fig. 6 and Table 4 for details of $C_{\rm el}$ extraction), while the resistivities of those systems still show nearly linear dependence on the temperature. The observed coexistence of the quasi-linear temperature dependence of resistivities and the logarithmic temperature-dependent specific heats strongly hints at the typical features of NFL bahavior^{35,36} and quantum critical phenomenon as will be discussed later.

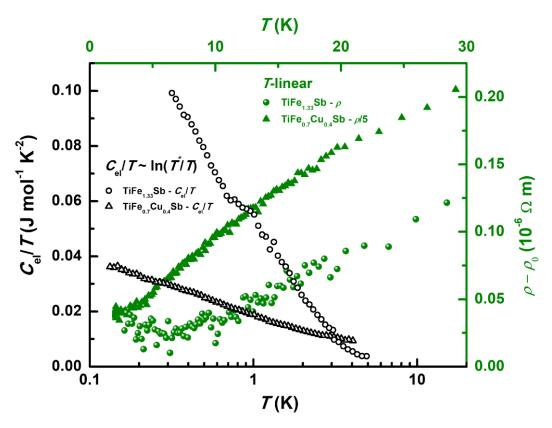


Fig. 3 Temperature-dependent electronic specific heat capacities and resistivities of the TiFe_{0.7}Cu_{0.4}Sb and TiFe_{1.33}Sb samples. Note that the electronic specific heat coefficients are at least one order-of-magnitude higher than those of pure metals (for example, Cu³⁷and CuNi³⁸ and even approach those of rare-earth-related heavy Fermi systems³⁹.)

Random distribution of Fe/Cu

All the TiFe_xCu_{2x-1}Sb and TiFe_{1.33}Sb samples crystallize in a single-phase Heusler-like structure with the space group $F\overline{4}3m$ even with excess Fe/Cu atoms as revealed by the X-ray powder diffraction (XRD) patterns (Supplementary Fig. 7 and 8). The structure of TiFe_{1.33}Sb agrees with that of Tavassoli et al⁴⁰. who reported the phase relation and TE properties of Ti_{1+x}Fe_{1.33-x}Sb. Both the high-angle annular dark-field scanning transmission electron microscopy (HAADF-STEM) image and energy dispersive X-ray spectroscopy (EDS) maps (Fig. 4a) clarify a uniform distribution of compositions in the samples. The aberration-corrected high-resolution HAADF image along the [110] direction reveals that both the 4c and 4d Wyckoff sites in the half-Heusler lattice are partially occupied for TiFe_{0.7}Cu_{0.4}Sb and TiFe_{1.33}Sb (left panels of Fig. 4b and 4c), and the corresponding intensity profiles of HAADF reveal no obvious

difference in the atomic occupancies of the 4c or 4d sites (right panels of Fig. 4b and 4c). The integrated differential phase contrast (iDPC) image also indicates that the 4c and 4d sites of TiFe_{0.7}Cu_{0.4}Sb are nearly randomly occupied (Fig. 4d). All the above observations about structures clearly conclude that the 4c and 4d sites in the Heusler lattice are nearly randomly occupied by the Fe/Cu atoms without noticeable preference. This is reasonable because the 4c and 4d sites in a Heusler lattice could be considered to be equivalent to each other from a pure crystallography point of view, with identical both the nearest neighbors and cubic symmetry.

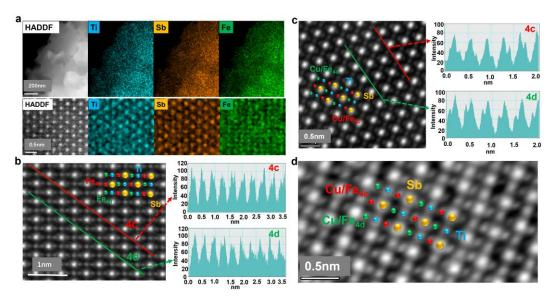


Fig. 4 Microstructures of TiFe_{0.7}Cu_{0.4}Sb and TiFe_{1.33}Sb. a, HAADF-STEM image and corresponding EDS maps for TiFe_{1.33}Sb. b, c, Aberration correction high-resolution HAADF image along a [110] direction and the corresponding intensity profiles across the horizontal lines for TiFe_{1.33}Sb and TiFe_{0.7}Cu_{0.4}Sb, respectively. d, iDPC image along a [110] direction of the TiFe_{0.7}Cu_{0.4}Sb sample.

Origin of the bad-metallicity and quantum criticality

The TiFe_xCu_{2x-1}Sb and TiFe_{1.33}Sb samples show a canonical signature of the NFL metals, i.e., the linear temperature dependence of resistivity [$\rho(T) \sim T$]. While the measured electrical transport implies a breakdown of the quasiparticle-based Fermiliquid picture, it would be more exciting for the discovery of the NFL TE metals with high zTs at (or above) room temperature and its proximity to a quantum critical point with logarithmic-in-T specific heat, which may provide a basis for a possible paradigm

shift of research. To get insight into the origin of the exotic physical properties, density-functional-theory (DFT) calculations are carried out to understand the electronic structures of the materials. To include the 4c-4d random occupation, the Fe^{4c}-Fe^{4d} disordering is simulated in a superstructure for TiFe_{1.33}Sb, in which 216 tetrahedral sites (108 4c and 108 4d) are randomly occupied by 144 Fe ions (Supplementary Fig. S9) based on the above experimental observations. It should also be addressed that different configurations of the superstructure with quasi-random occupancy of the Fe sites lead to almost identical conclusions (Supplementary Fig. 10).

The calculated electronic structures predict TiFe_{1.33}Sb as a metal, and the band-edge states around the Fermi level $(E_{\rm F})$ show a mixture of Fe-3d, Ti-3d, and noticeable Sb-5p electrons (Fig. 5a). This is understandable because the current materials could be considered as embedding Fe/Cu atoms into the closely packed Ti-Sb matrix. While the interaction in the Ti-Sb matrix is determined by Ti-3d and Sb-5p orbitals, Fe atoms at the 4c-4d sites bond through Fe-3d-orbitals with both Ti-3d and Sb-5p orbitals in the matrix. Due to the well-kept cubic symmetry, the Fe-3d states close to the $E_{\rm F}$ are dominantly the $e_{\rm g}$ states with 2-fold degeneracy and partially unfilled. Spin-polarized calculations reveal that Fe atoms have a strong magnetic instability (Fig. 5b) to save considerable energies (> 40 meV/Fe atom) compared with the spin-unpolarized case. The Fe-3d-based local magnetic moments are relatively diverse, covering from \sim zero to values as high as $\sim 1.0 \,\mu B$ or even higher (Fig.5b), and fluctuate from site to site. The nominally empty Ti-3d orbitals have small electron occupation and are passively polarized through the hybridization with the Fe-3d orbitals, and show relatively small magnetic moments fluctuating around $0 \sim \pm 0.4 \mu_B$. It should also be addressed that the band-edge Ti-3d electrons in TE HH semiconductors with Ti-Sb matrix are dominantly itinerant as understood before^{33,40}. Sb-5p electrons show itinerant characteristics and are nearly uniformly distributed. Figures 5b and 5c depict the whole picture of the distributions of both fluctuating local magnetic moments and dual-type itinerant electrons around the $E_{\rm F.}$

There are a few specific aspects that make the current materials intriguing and

interesting. Firstly, it is the Fe-3d- e_g -states with fluctuating local magnetic moments that embed in a metallic environment. The bandwidth of the e_g -states close to E_F is found to be substantially narrow, only about ~1.5 eV, due to the much expanded nearestneighboring Fe-Fe distance (~3 Å in TiFe_{1.33}Sb, compared with 2.48 Å in the BCC Fe) with the constraint from the Ti-Sb matrix. The on-site Coulomb interaction U for the $e_{\rm g}$ electrons is evaluated by the constraint-random-phase-approximation (CRPA) and is around 1.7 eV, clearly implying the role of strong electron correlation. They point to the special role of the localized Fe-3d- e_g electrons, and naturally refer to the fact of magnetic impurities in an itinerant electron environment. This has been studied for a long time that the localized states, Fe-3d-e_g in the current case, with magnetic moment introduce strong correlation effects and Kondo effect into itinerant electron system and thus the NFL behavior^{41,42}. Secondly, there exist symmetry-enforced 2-fold degenerate Fe-3d- e_g states coupled with the dual-type itinerant electrons, mixing of the Sb-5p and Ti-3d, close to the $E_{\rm F}$. This is also a strong indication of the multi-channel Kondo effect that has also been investigated early for multiple-orbital magnetic impurities in a metallic environment^{43,44}. Both points could lead to quantum criticality. Thus, the magnetic quantum criticality, suggested by the logarithmic-in-T specific heat, also finds microscopic signatures from the simulated electronic properties.

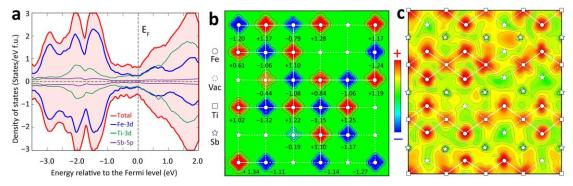


Fig. 5 Bad metallicity, antiferromagnetism, transport networks of itinerant electrons, and spin fluctuations in TiFe_{1.33}Sb from theoretical simulations. a, Electronic density of states. b, Spin density of a (001) plane containing Fe^{4c} and Fe^{4d}atoms with the local magnetic moments denoted by the number below the atoms. A redder (bluer) color denotes a more positive (negative) value, and the rule also applies to subplots c. c, Electron density on a (110) plane from E_F - 0.1 to E_F + 0.1, where E_F is the Fermi level (spin-up channel only, See Supplementary Fig. 9 for spin-down channel).

These materials show two types of AFM interactions, i.e., Fe^{4c}-Fe^{4d} AFM at the nearest-neighbor 4c-4d sites and Fe-Ti AFM, unaffected by the structural complexity due to the 4c/4d occupation disordering. The Fe^{4c}-Fe^{4d} AFM (Fig. 5b) tends to form a checkerboard-like magnetic ordering, although being constantly disrupted by the disordered vacancies. Calculations prove that Ti-3d orbitals always develop the opposite spin densities around the nearby Fe-3d ions, providing antiferromagnetically-polarized electrons to form a spontaneous spin compensation. The two AFM interactions also frustrate each other in a Fe^{4c}-Fe^{4d}-Ti triangular local geometry. The effective Fe-Ti exchange interaction has a relatively strong strength of 30 meV or even higher due to the effective overlap between the itinerant Ti-3d orbitals and the Fe-3d states. Because of the good itinerancy of Ti-3d states, the discussion about the multichannel Kondo effect takes Ti-3d electrons as heavy itinerant ones, which is considered to be reasonable based on the transport data from many Co-based HH semiconductors⁴⁵⁻⁴⁹.

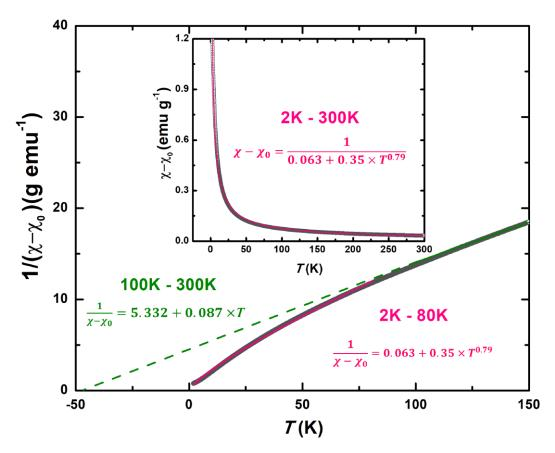


Fig. 6 Temperature-dependent magnetic susceptibility of TiFe_{1.33}Sb.

Notice that both TiFe_xCu_{2x-1}Sb and TiFe_{1.33}Sb contains strong disordering of the magnetic atoms, which significantly enhances the fluctuations of the local magnetic moments of Fe atoms. It is thus reasonable to infer that the observed NFL and quantum criticality come from the integrated effects of magnetic-impurity-induced scattering, Fe^{4c}-Fe^{4d} AFM ordering at the nearest-neighbor sites, and the multi-channel Kondo effect, and all are strongly mediated by the random distribution of magnetic atoms. It is therefore expected that the NFL and quantum criticality should manifest localization character to some extent, even hardly quantified for now. Low-temperature magnetic susceptibility indicates that the TiFe_{1.33}Sb sample is AFM coupling with a Curie-Weiss temperature $T_{\rm CW}$ of -56 K by fitting with the Curie-Weiss law (Supplementary Information section 5 and Supplementary Fig. 11). Nevertheless, the magnetic susceptibility below 100 K offsets from the fitting curve, implying that the normal Curie-Weiss law is not applicable to the sample and unique magnetic and spin fluctuations may exist. Interesting, the magnetic susceptibility of the sample can be well described in the temperature ranges of both 2 K - 100 K and 2 K - 300 K (Fig. 6) by the model $x(T) = 1/(\theta + BT^{\alpha})$ established for the system with local quantum criticality³. The power index α , reflecting the dependence of the magnetic susceptibility on the temperature, is 0.79, agreeing surprisingly well with the value of 0.75 as theoretically derived in the literature³.

In summary, we discover that the NFL metal showing a quantum critical behavior may be a new type of high-performance TE material. The random filling of Fe/Cu atoms on the equivalent 4c/4d sites of the Heusler metals TiFe_xCu_{2x-1}Sb and TiFe_{1.33}Sb, leads to the structure disorder, strong magnetic fluctuation, and quantum critical behavior of these non-conventional metals. The Seebeck coefficient of TiFe_xCu_{2x-1}Sb and TiFe_{1.33}Sb increases continuously with the increase of temperature, while a low resistivity is maintained at the same time. Combined with the very low thermal conductivity due to the disordered structure, the TiFe_xCu_{2x-1}Sb and TiFe_{1.33}Sb samples achieve the TE performance comparable to or even better than the traditional TE

semiconductors. The TiFe_{0.7}Cu_{0.4}Sb sample shows a Seebeck coefficient of 194 μ V/K at 700 K and a zT value of 0.75 at 973 K, demonstrating the potential to search for high-performance TE materials along this direction.

- 1. He, J., Tritt, T. M. Advances in thermoelectric materials research: Looking back and moving forward. *Science*. **357**, eaak9997 (2017).
- 2. Yang, C. *et al.* Signatures of a strange metal in a bosonic system. *Nature.* **601**, 205-210 (2021).
- 3. Si, Q. M., Rabello, S., Ingersent, K., Smith, J. L. Locally critical quantum phase transitions in strongly correlated metals. *Nature* **413**, 804-808 (2001).
- 4. Miranda, E., Dobrosavljevic, V., Kotliar, G. Disorder-driven non-Fermi-liquid behavior in Kondo alloys. *Phys. Rev. Lett.* **78**, 290-293 (1997).
- 5. Jarrell, M., Pang, H. B., Cox, D. L., Luk, K. H. Two-channel Kondo lattice: An incoherent metal. *Phys. Rev. Lett.* **77**, 1612-1615 (1996).
- 6. Witting, I. T. *et al.* The Thermoelectric Properties of Bismuth Telluride. *Adv. Electron. Mater.* **5**, 1800904 (2019).
- 7. You, L. *et al.* Realization of higher thermoelectric performance by dynamic doping of copper in n-type PbTe. *Energy. Environ. Sci.* **12**, 3089-3098 (2019).
- 8. Liu, Z. H. *et al.* High power factor and enhanced thermoelectric performance in Sc and Bi codoped GeTe: Insights into the hidden role of rhombohedral distortion degree. *Adv. Funct. Mater.* **10**, 2002588 (2020).
- 9. Shi, X. *et al.* Multiple-filled Skutterudites: high thermoelectric figure of merit through separately optimizing electrical and thermal transports. *J. Am. Chem. Soc.* **133**, 7837-7846 (2011).
- 10. Mao, J. *et al.* High thermoelectric cooling performance of n-type Mg₃Bi₂-based materials. *Science*. **365**, 495–498 (2019).
- 11. Qin, B. C. *et al.* Power generation and thermoelectric cooling enabled by momentum and energy multiband alignments. *Science*. **373**, 556–561 (2021).
- 12. Tan, G. J., Zhao, L. D., Kanatzidis, M. G. Rationally designing high-performance bulk thermoelectric materials. *Chem. Rev.* **116**, 12123–12149 (2016).
- 13. Mao, J. et al. Advances in thermoelectrics. Adv. Phys. 67, 69-147 (2018).
- 14. Wang, Y, Y., Rogado, N, S., Cava, R, J., Ong, N, P. Spin entropy as the likely source of enhanced thermopower in Na_xCo₂O₄. *Nature*. **423**, 425 (2003).
- 15. Zhao, B. C., Sun, Y. P., Lu, W. J., Zhu, X. B., Song, W. H. Enhanced spin fluctuations in Ca₃Co_{4-x}Ti_xO₉ single crystals. *Phys. Rev. B.* **74**, 144417 (2006).
- 16. Asahi, R., Sugiyama, J., Tani, T. Electronic structure of misfit-layered calcium cobaltite. *Phys. Rev. B.* **66**, 155103 (2002).
- 17. Terasaki, I., Sasago, Y., Uchinokura, K. Large thermoelectric power in NaCo₂O₄ single crystals. *Phys. Rev. B.* **56**, 12685-12687 (1997).
- 18. Haerter, J, O., Peterson, M, R., Shastry, B, S., Strong correlations produce the

- Curie-Weiss phase of Na_xCoO₂. Phys. Rev. Lett. 97, 226402 (2006).
- 19. Fujita, K., Mochida, T., Nakamura, K. High-temperature thermoelectric properties of Na_xCoO₂-δ single crystals. *Jpn. J. Appl. Phys.* **40**, 4644 (2001).
- 20. Cheng, J. G. *et al.* Enhanced thermoelectric power near the quantum phase transition in the itinerant-electron ferromagnet MnSi. *Phys. Rev. B.* **82**, 214402 (2010).
- 21. Katsuyama, S., Suzuki, M., Tanaka, T. Effect of addition of B or C on thermoelectric properties of heavy fermion intermetallic compound YbAl₃. *J. Alloys. Compd.* **513**, 189-192 (2012).
- 22. Boona, S. R., Morelli, D. T. Enhanced thermoelectric properties of CePd_{3-x}Pt_x. *Appl. Phys. Lett.* **101**, 101909 (2012).
- 23. Alami-Yadri, K., Wilhelm, H., Jaccard, D. Transport properties of Yb-compounds at high pressur. *Physica B* **259-61**, 157-158 (1999).
- 24. Mahan, GD., Sofo, JO. The best thermoelectric. *PNAS.* **93**,7436-7439 (1996).
- 25. Tsujii N., Nishide A., Hayakawa J., Mori T. Observation of enhanced thermopower due to spin fluctuation in weak itinerant ferromagnet. *Sci. Adv.* 5, eaat5935 (2019).
- 26. Chatterjee, S. *et al.* Contributions of CuO₂ planes and CuO chains on the transport properties of YBa₂Cu₄O₈. *Physica*. *C* **312**, 55-60 (1999).
- 27. Park, Y. W., Kim, B. H., Kim, J. S., Kim, D. C., Kim, B. High-temperature thermoelectric power of the metal oxides: La_{2-x}SrCuO₄ and Bi_{1-x}SrMnO₃. *J. Supercond. Nov. Magn.* **18**, 743-748 (2005).
- 28. Nagpal, V., Patnaik, S. Breakdown of Ohm's law and nontrivial Berry phase in magnetic Weyl semimetal Co₃Sn₂S₂. *J. Phys. Condens. Matter.* **32**, 405602 (2020).
- 29. Wu, C. A. *et al.* Low thermal conductivity and enhanced zT values of porous and nanostructured Cu_{1-x}Ni_x alloys. *Chem. Eng. J.* **368**, 409-416 (2019).
- 30. He, R. *et al.* Achieving high power factor and output power density in p-type half-Heuslers Nb_{1-x}Ti_xFeSb. *PNAS.* **113**, 13576-13581 (2016).
- 31. Shen, J. *et al.* Enhanced thermoelectric performance in the n-type NbFeSb half-Heusler compound with heavy element Ir doping. *Mater. Today Phys.* **8**, 62-70 (2019).
- 32. Zhu, H. T. *et al.* Understanding the asymmetrical thermoelectric performance for discovering promising thermoelectric materials. *Sci. Adv.* **5**, eaav5813 (2019).
- 33. Liu, Z. H. *et al.* Design of high-Performance disordered half-Heusler thermoelectric materials using 18-electron rule. *Adv. Funct. Mater.* **29**, 1905044 (2019).
- 34. He, R. *et al.* Improved thermoelectric performance of n-type half-Heusler $MCo_{1-x}Ni_xSb$ (M = Hf, Zr). *Mater. Today Phys.* **1**, 24-30 (2017).
- 35. Shen, B. *et al.* Strange-metal behaviour in a pure ferromagnetic Kondo lattice. *Nature* **579**, 51 (2020).
- 36. Weng, Z. F., Smidman, M., Jiao, L., Lu, Xin., Yuan, H.Q. Multiple quantum phase transitions and superconductivity in Ce-based heavy fermions. *Prog.*

- Phys. 79, 094503 (2016).
- 37. Greene, GA., Finfrock, CC. Measurements of the specific heat of high-purity copper at temperatures below 8 K by a modified pulse-heating technique. *Exp. Therm.* **27**, 111-119 (2002).
- 38. Yee, R., Zimmerman, G.O. Low-Temperature Magnetic Susceptibility and Specific Heat of Constantan. *JAP*. **37**, 3577 (1966).
- 39. Tsujii, N., Kontani, H., Yoshimura, K. Universality in heavy fermion systems with general degeneracy. *Phys. Rev. Lett.* **94**, 057201 (2005).
- 40. Tavassoli, A. *et al.* The half Heusler system Ti_{1+x}Fe_{1.33-x}Sb-TiCoSb with Sb/Sn substitution: phase relations, crystal structures and thermoelectric properties. *Dalton. Trans.* **47**, 879-897 (2018).
- 41. Anderson, P.W. Localized magnetic states in metals. *Phys. Rev.* **124**, 41 (1996).
- 42. Kondo, J. Resistance minimum in dilute magnetic alloys. *Prog. Theor. Phys.* **32**, 37 (1964).
- 43. Jérome, D., Mazaud, A., Ribault. M. Superconductivity in a synthetic organic conductor (TMTSF)₂PF₆. *J Physique* **41**,193 (1980).
- 44. Cox, D. L., Jarrell, M. The two-channel Kondo route to non-Fermi-liquid metals. *J. Phys. Condens. Matter.* **8**, 9825 (1996).
- 45. Xia, Y. *et al.* Electrical transport properties of TiCoSb half-Heusler phases that exhibit high resistivity. *J. Phys. Condens. Matter.***13**, 77-89 (2001).
- 46. Nanda, BRK., Dasgupta, I. Electronic structure and magnetism in half-Heusler compounds. *J. Phys. Condens. Matter.***15**, 7307-7323 (2003).
- 47. Tobola, J., Pierre, J., Kaprzyk, S., Skolozdra, R. V., Kouacou, M. A. Crossover from semiconductor to magnetic metal in semi-Heusler phases as a function of valence electron concentration. *J. Phys. Condens. Matter.* **10**, 1013-1032 (1998).
- 48. Kroth, K. *et al.* Diluted magnetic semiconductors with high Curie temperature based on C1(b) compounds: CoTi_{1-x}Fe_xSb. *Appl. Phys. Lett.* **89**, 202509 (2006).
- 49. Harrington, S. D. *et al.* Growth, electrical, structural, and magnetic properties of half-Heusler CoTi_{1-x}Fe_xSb. *Phys. Rev. Mater.* **2**, 014406 (2018).

Methods

Sample synthesis. Polycrystalline TiFe_xCu_{2x-1}Sb samples (x = 0.7, 0.75 and 0.8) and TiFe_{1.33}Sb were prepared by high-energy ball milling and spark plasma sintering (SPS). The starting materials (Ti shots 99.6%, Fe pieces 99.99%, Cu shots 99.99%, and Sb shots 99.99%) were weighed according to the nominal composition of the sample and loaded into the Ar-protected stainless-steel jar, which were ball-milled for 30 h using the SPEX 8000M Mixer/Mill. Then, the ball-milled powders were put into a graphite

die with an inner diameter of 12.7 mm and consolidated into pellets under 60 MPa by SPS at 973K for 20 min. The relative mass densities of the samples are between 94% and 98% (Supplementary Table 5).

Structure Characterization. Phase identification and crystal structure analysis were carried out with high-resolution powder XRD patterns collected by a Rigaku SmartLab-II diffractometer with Cu- K_{α} radiation. The microstructures of the samples were examined by a high-resolution TEM (JEM-F200, JEOL, Japan) and a probe Cs-corrected TEM (Themis ETEM, Thermo Fisher Scientific, USA). TEM specimens were prepared by mechanical slicing, polishing, and dimpling, followed by ion-milling. Energy-dispersive X-ray spectroscopy was used to determine the distribution of elements at the nanoscale.

Transport properties measurements. High-temperature electrical and low-temperature thermal transport properties were performed on a rod-like sample cut directly from the SPS particle. Electrical conductivity (σ) and Seebeck coefficient (S) above room temperature were measured by a four-probe method using a ZEM-3 system (ULVAC-RIKO, Japan). Low-temperature TE properties (5 - 350 K) including σ , S, and κ were measured using a physical property measurement system (PPMS, Quantum Design, USA) with the thermal transport option (TTO). The thermal conductivity at high temperature is calculated by $\kappa = \lambda \rho_{\rm d} C_{\rm P}$, where λ is the thermal diffusivity, $\rho_{\rm d}$ is the density of the sample, and $C_{\rm P}$ is the specific heat capacity. λ was tested by a laser flash method (LFA 467, NETZSCH, Germany), $C_{\rm P}$ was estimated by Dulong-Petit law, and $\rho_{\rm d}$ was measured by the Archimedes method. Room temperature sound velocity measurement by the ultrasonic material characterization System (UMS-100, TECLAB, France). Low-temperature specific heat capacity ($C_{\rm P}$) was measured by the PPMS with a dilution refrigerator option (PPMS-DR, Quantum Design, USA).

Density functional theory simulation methods. The vacancy disordering effect is considered in a 3×3×3 superstructure, in which 216 atomic sites are randomly occupied by 144 Fe ions. Crystal structures are fully relaxed. The DFT calculations are carried out using the SCAN (Strongly Constrained and Appropriately Normed) meta-GGA⁵⁰.

The implementation in the VASP^{51,52} and FHI-aims⁵³ codes are crossly checked, and both codes give very similar results. For the VASP simulations, the energy cutoff is 500 eV, and a mesh of $2\times2\times2$ is used for the Brillouin zone integration.

Data availability

The data supporting the findings of this study are available from the corresponding author (Jun Luo) upon reasonable request. Source data are provided with this paper.

- 50. Sun, J. W., Ruzsinszky, A., Perdew, J. P. Strongly constrained and appropriately normed semilocal density functional. *Phys. Rev. Lett.* **115**, 036402 (2015).
- 51. Kresse, G., Furthmüller, J. Efficiency of ab-initio total energy calculations for metals and semiconductors using a plane-wave basis set. *Comput. Mat. Sci.* **6**, 15-50 (1996).
- 52. Kresse, G., Furthmüller, J. Efficient iterative schemes for ab initio total-energy calculations using a plane-wave basis set. *Phys. Rev. B* **54**, 11169 (1996).
- 53. Blum, V. *et al.* Ab initio molecular simulations with numeric atom-centered orbitals. *Comput. Phys. Commun.* **180**, 2175-2196 (2009).

Acknowledgments

This work was supported by the National Key Research and Development Program of China (Nos. 2018YFA0702100 and 2019YFA0704901) and National Natural Science Foundation of China (Grant Nos. 92163212, 51632005, U21A2054, 52072234, and 51772186), and W.Z. also acknowledges the support from the Guangdong Innovation Research Team Project (No. 2017ZT07C062), Guangdong Provincial Key-Lab program (No. 2019B030301001), Shenzhen Municipal Key-Lab program (ZDSYS20190902092905285), and the Centers for Mechanical Engineering Research

and Education at MIT and Southern University of Science and Technology, China. Computing resources were supported by the Center for Computational Science and Engineering at the Southern University of Science and Technology. We thank Dr. D.C. Wu at Thermo Fisher Scientific Company for assistance in performing atom-resolved EDS maps.

Author contributions

J.L. and W.-Q.Z. conceived and designed the study. Z.-R.D. prepared the samples. Y.-B.Z., Y.-R.R. and F.Z. performed theoretical calculations and physical analysis. Y.J. and Z.-Y.Y. performed the microstructure analysis on TEM. K.G analyzed the crystal structure. Z.-R.D., J.-Y.Z. and J.L. measured and analyzed the electrical and thermal transport properties. Z.-R.D., W.-Q.Z. and J.L. measured and analyzed the low-temperature specific heat capacities. Z.-R.D., N.Z. and L.-S.W. measured and analyzed the magnetic properties. Z.-R.D., Y.-B.Z., J.L. and W.-Q.Z. analyzed the experimental results systemically and co-wrote the paper.

Competing interests

The authors declare no competing interests.