Charmonium, B_c and X(3872) Transport at the LHC

Biaogang Wu^{1,*}, Zhanduo Tang^{1,**}, Min He^{2,***}, and Ralf Rapp^{1,****}

¹Cyclotron Institute and Department of Physics and Astronomy, Texas A&M University, College Station, TX 77843-3366, USA

²Department of Applied Physics, Nanjing University of Science and Technology, Nanjing 210094, China

Abstract. We deploy a kinetic-rate equation to evaluate the transport of J/ψ , $\psi(2S)$, B_c and X(3872) in ultrarelativistic heavy-ion collisions and compare their production yields to experimental data from the Large Hadron Collider. The rate equation has two main transport parameters, *i.e.*, the equilibrium limit and reaction rate for each state. The temperature-dependent equilibrium limits include charm- and bottom-quark fugacities based on their initial production. The reaction rates for charmonia, bottomonia and B_c rely on charm- and bottom-quark masses as well as binding energies from a thermodynamic *T*-matrix approach. For the *X*(3872) particle, its internal structure information is encoded in reaction rates and initial conditions in the hadronic phase via two different scenarios: a loosely bound hadronic molecule vs. a compact diquark-antidiquark tetraquark.

1 Introduction

The production of charm and bottom hadrons in ultrarelativistic heavy-ion collisions (URHICs) has been intensely studied for several decades to help unravel the structure of the strongly-interacting matter at high temperature. Recent data on heavy quarkonia, *i.e.*, charmonia and bottomonia, as well as B_c and exotic particles have further fueled these efforts [1–3]. In addition, the internal structure of X (3872) particle – a compact tetraquark with cq anti/-diquark components vs. a loosely bound hadronic molecule D and D^* meson – has been conjectured to affect its yields in URHICs [4]. Here, we report comprehensive results for the nuclear modification factor for various quarkonia using our rate-equation approach [5–7], as function of both centrality and transverse momentum (p_T) and compare to pertinent data from the Large Hadron Collider (LHC).

2 Transport Approach in Thermal Medium

We focus on Pb-Pb collisions at 5 TeV, simulating the medium evolution via a cylindrically expanding fireball with a transverse flow of blastwave type [5–7]. In this background, we

^{*}e-mail: bgwu@tamu.edu

^{**}e-mail: zhanduotang@tamu.edu

^{***}e-mail: minhephys@gmail.com

^{*****}e-mail: rapp@comp.tamu.edu

solve rate equations including dissociation and regeneration for each quarkonium state, Q,

$$\frac{dN_Q(\tau)}{d\tau} = -\Gamma(T(\tau)) \left[N_Q(\tau) - N_Q^{eq}(T(\tau)) \right] \,. \tag{1}$$

This equation is governed by two transport parameters. The first one is the equilibrium limit,

$$N_Q^{\rm eq}(T(\tau)) = V_{\rm FB} d_Q \gamma_{Q_1} \gamma_{Q_2} \int \frac{d^3 k}{(2\pi)^3} \exp(-\sqrt{k^2 + m_Q^2}/T) , \qquad (2)$$

with the fireball volume, V_{FB} , and the quarkonium degeneracy, d_Q . The heavy-quark (HQ) fugacities, γ_{Q_i} ($Q_i = b, c$), are calculated assuming heavy-flavor conservation within the thermal statistical model,

$$N_{Q\bar{Q}} = \frac{1}{2} \gamma_Q n_{\rm op} V_{\rm FB} \frac{I_1(\gamma_Q n_{\rm op} V_{\rm FB})}{I_0(\gamma_Q n_{\rm op} V_{\rm FB})} + \gamma_Q^2 n_{\rm hid} V_{\rm FB} , \qquad (3)$$

where $N_{Q\bar{Q}}$ is the total number of charm-anticharm (or bottom-antibottom) pairs in the fireball, determined by hard production in primordial *NN* collisions at given collision centrality, and I_0 and I_1 are the modified Bessel functions of zeroth and first order.

The inelastic reaction rates, Γ_Q , for charmonia, bottomonia and B_c are computed in quasifree approximation [8], with HQ masses, m_Q , and binding energies taken from in-medium *T*-matrix calculations [9]. For the X (3872), we employ a schematic parameterization [10]

$$\Gamma(T) = \Gamma_0 \left(\frac{T}{T_0}\right)^n , \qquad (4)$$

akin to hadronic reaction rates for charmonia [7] and focusing on n=3. With the guidance from existing literature [11–13], Γ_0 at initial temperature of $T_0=180 \text{ MeV}$ are taken as $\Gamma_0^{\text{mol}} \simeq (400 \pm 100) \text{ MeV}$ and $\Gamma_0^{\text{tet}} \simeq 50-80 \text{ MeV}$ for molecule and tetraquark, respectively, representing a hierarchy where the latter can survive in the QGP phase while the former cannot. This leads to an natural assumption for the initial conditions where the X (3872) abundance is at its chemical-equilibrium value for the tetraquark and zero for the molecule scenario [10].

3 Time Evolution and Observables

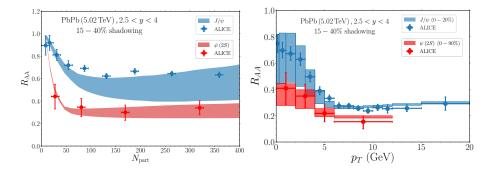


Figure 1. Centrality (left) and p_T (right) dependence for J/ψ (blue) and ψ (2S) (red bands) production in forward-rapidity 5.02 TeV Pb-Pb collisions, compared to ALICE data [14]. The bands represent the uncertainty due to the input $c\bar{c}$ cross section, $d\sigma_{c\bar{r}}^{p\bar{r}}/dy=0.72\pm0.7$ mb and 15-40% shadowing.

Let us start with our calculations for charmonia using the most recent input charm/onium production cross sections from pp collisions and shadowing estimates, cf. Fig. 1. The p_T -dependent R_{AA} for both charmonia show the characteristic signature of the maximum at low p_T . The centrality, and also the p_T dependence show fair agreement with the most recent ALICE data, in particular given that the $\psi(2S)$ results were theoretical predictions [14].

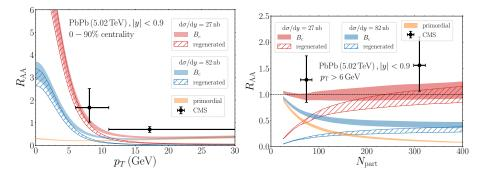


Figure 2. Inclusive- $B_c p_T$ spectra (left) and centrality dependence (right, with $p_T > 6 \text{ GeV}$) in 0-90% central Pb-Pb (5.02 TeV) collisions, compared to CMS data [3]. The red (blue) curves correspond to a pp cross section of $d\sigma/dy=27$ (82) nb; the primordial B_c component (orange curves) is independent of the cross section in pp collisions. The band widths reflect 10-30% nuclear shadowing.

Next, we turn to our results for B_c production, cf. Fig. 2. The input pp cross section (figuring in the denominator of the R_{AA}) is currently not well known; we have estimated it following Ref. [15] at $d\sigma^{pp}/dy=27$ -82 nb, with p_T spectra extrapolated from 8 TeV forward-rapidity data [16]. We first compute the centrality dependence of the inclusive yields and then obtain the p_T spectra for the regeneration contribution from recombining *b*- and *c*-quark spectra from Langevin transport calculations [17], at average formation temperatures for $B_c(1S)$ and $B_c(1P)$ of T=220 MeV and T_c , respectively (the suppressed primordial spectra are obtained from Boltzmann simulations). The regenerated B_c dominate the spectra up to $p_T \simeq 2m_{B_c}$. The comparison to CMS data [3], especially for the centrality dependence with a $p_T > 6$ GeV cut, shows better agreement for smaller pp cross sections.

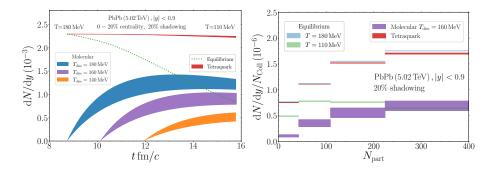


Figure 3. *X* (3872) production in 0-20% Pb-Pb (5.02 TeV) collisions. Left: time evolution in hadronic matter for the molecule (lower 3 bands), tetraquark (red) and the equilibrium limit (green line). Right: centrality dependence for molecule (purple), tetraquark (red) and equilibriums limit at chemical (blue) and thermal freezeout (green); band widths reflect rates of Γ_0^{mol} =300-500 MeV and Γ_0^{tet} =50-80 MeV.

Turning to X(3872) production, the time evolution of its yield in the hadronic phase (cf. left panel of Fig. 3) shows little variation for the tetraquark scenario, remaining near its level at chemical freezeout. On the other hand, for the loosely bound hadronic molecule, assumed to come into existence only in the hadronic phase, appreciable regeneration occurs, quantitatively depending on its dissociation temperature. In any case, its final yield is significantly lower than for the tetraquark scenario. The calculated centrality dependencies (normalized to the number of binary nucleon-nucleon collisions), displayed in right panel of Fig. 3, show a rising trend for both scenarios – a clear-cut signature of regeneration, which, however, is a factor of 2-5 larger for the (early produced) tetraquark compared to the (later produced) molecule.

4 Conclusions

We have conducted transport calculations of J/ψ , $\psi(2S)$, B_c and X(3872) production in URHICs within a well-tested kinetic rate-equation approach. Our predictions for the $\psi(2S)$ turn out to be in good agreement with recent ALICE data. For B_c production we find regeneration to dominate while pertinent R_{AA} 's show a strong sensitivity to the (currently uncertain) input cross section from pp collisions. For the X(3872), we encoded different structure scenarios in a scale hierarchy of the reaction rates, $\Gamma^{mol} \gtrsim T_c \ge \Gamma^{tet}$. The resulting yields for the tetraquark scenario are 2-5 times higher than for the molecule scenario, which differs from most coalescence model predictions.

Acknowledgments. This work is supported by the U.S. NSF under grant nos. PHY-1913286 and PHY-2209335.

References

- [1] S. Acharya et al. (ALICE), JHEP 02, 041 (2020), 1909.03158
- [2] A.M. Sirunyan et al. (CMS), Phys. Rev. Lett. 128, 032001 (2022), 2102.13048
- [3] A. Tumasyan et al. (CMS), Phys. Rev. Lett. 128, 252301 (2022), 2201.02659
- [4] A. Esposito, A. Pilloni, A. Polosa, Phys. Rept. 668, 1 (2017)
- [5] L. Grandchamp, R. Rapp, G.E. Brown, Phys. Rev. Lett. 92, 212301 (2004)
- [6] X. Zhao, R. Rapp, Nucl. Phys. A 859, 114 (2011)
- [7] X. Du, R. Rapp, Nucl. Phys. A 943, 147 (2015)
- [8] L. Grandchamp, R. Rapp, Phys. Lett. B 523, 60 (2001)
- [9] S.Y.F. Liu, R. Rapp, Phys. Rev. C 97, 034918 (2018)
- [10] B. Wu, X. Du, M. Sibila, R. Rapp, Eur. Phys. J. A 57, 122 (2021), [Erratum: Eur.Phys.J.A 57, 314 (2021)], 2006.09945
- [11] M. Cleven, V.K. Magas, A. Ramos, Phys. Lett. B 799, 135050 (2019)
- [12] F. Brazzi, B. Grinstein, F. Piccinini, A.D. Polosa, C. Sabelli, Phys. Rev. D 84, 014003 (2011)
- [13] E.G. Ferreiro, J.P. Lansberg, JHEP 10, 094 (2018), [Erratum: JHEP 03, 063 (2019)]
- [14] H. Hushnud, Overview of quarkonium production with ALICE at the LHC (2022), 2208.14757
- [15] R. Aaij et al. (LHCb), Phys. Rev. D 100, 112006 (2019), 1910.13404
- [16] R. Aaij et al. (LHCb), Phys. Rev. Lett. 114, 132001 (2015), 1411.2943
- [17] M. He, R.J. Fries, R. Rapp, Nucl. Phys. A 910-911, 409 (2013), 1208.0256