Monopoles, Strings and Gravitational Waves in Non-minimal Inflation

Rinku Maji,¹ Qaisar Shafi²

¹ Theoretical Physics Division, Physical Research Laboratory, Navarangpura, Ahmedabad 380009, India

² Bartol Research Institute, Department of Physics and Astronomy, University of Delaware, Newark, DE 19716, USA

Abstract

We discuss how in SO(10) grand unification an observable number density of topologically stable intermediate mass (~ 10^{14} GeV) monopoles survive inflation driven by a Coleman-Weinberg potential and non-minimal coupling of the inflaton field to gravity. The scalar spectral index n_s is in excellent agreement with the current observations, and the tensor to scalar ratio $r \gtrsim 0.003$. The model also predicts the presence of intermediate scale topologically stable cosmic strings, and their gravitational wave spectrum reflects the amount of cosmic inflation experienced by the associated symmetry breaking. The discovery of these primordial monopoles and the stochastic gravitational wave background from the strings would provide important new insights regarding the symmetry breaking patterns in the early universe.

1 Introduction

An early successful model of inflation based on a grand unified theory (GUT) employed a Coleman-Weinberg potential [1] for a GUT singlet scalar inflaton field with minimal coupling to gravity [2,3]. It was soon followed by models which showed how topologically stable cosmic strings [4,5] and intermediate scale monopoles [6–9] in GUTs such as SO(10) may survive an inflationary epoch. We do not include dimensionful parameters in the potential following the philosophy of Coleman-Weinberg potential as in [2]. Coleman-Weinberg potential provides a nice framework for implementing a consistent inflationary scenario in grand unified theories. It allows us to implement non-minimal inflation starting with an unbroken GUT symmetry, and intermediate scale symmetries can be broken as the inflation rolls towards its minimum.

Clearly, the experimental observations of monopoles and strings would have far reaching consequences for both particle physics and cosmology. For instance, if cosmic strings experience a significant amount of inflation without being inflated away, their subsequent emission of gravitational waves would be modified relative to the standard scenario without any impact from inflation [10-12].

Our main goal in this paper is to consider the impact on intermediate scale cosmic strings and monopoles from inflation driven by a GUT singlet scalar inflaton field with a Coleman-Weinberg potential and non-minimal coupling to gravity [13–29]. To simplify things, we focus on an SO(10) model with two distinct symmetry breaking patterns that yield topologically stable monopoles and strings. The intermediate scales are determined by requiring unification of the standard model (SM) gauge couplings, which are then used to study the impact of partial inflation on the observability of monopoles and strings associated with these scales.

We highlight the parameter space that yields a monopole number density that varies between the MACRO bound [30] and a few orders of magnitude lower. If the cosmic strings have comparable mass we show the corresponding gravitational wave spectra as a function of frequency. We also discuss the case where the string mass scale is lighter than the monopole scale.

This paper is organized as follows. In Sec. 2 we discuss the predictions for an inflationary scenario driven by a real GUT singlet scalar with a Coleman-Weinberg potential and non-minimal coupling to gravity. Sec. 3 discusses spontaneous symmetry breaking, formation and evolution of topological defects in this inflationary scenario, and their observational imprints including monopole flux and gravitational waves. In Sec. 4 we provide examples of two realistic SO(10)models which predict topologically stable monopoles and cosmic strings, and our conclusions are summarized in Sec. 5.

2 Coleman-Weinberg Inflation with Non-minimal Coupling to Gravity

We focus here on inflation driven by a real GUT singlet scalar, ϕ , with non-minimal coupling to gravity. The relevant part of the Lagrangian in Jordan frame is given by [1, 31-33]

$$\frac{\mathcal{L}_J}{\sqrt{-g}} = \frac{1}{2} f(\phi) R - \frac{1}{2} g^{\mu\nu} \partial_\mu \phi \partial_\nu \phi - V_J(\phi) .$$
(1)

Here, we use units with the reduced Planck mass $m_{\rm Pl} = 1/\sqrt{8\pi G} = 2.44 \times 10^{18}$ GeV (G is the gravitational constant) set equal to one.

$$V_J(\phi) = A\phi^4 \left(\log\left(\frac{\phi}{M}\right) - \frac{1}{4} \right) + \frac{AM^4}{4} , \qquad (2)$$

and

$$f(\phi) = 1 + \xi(\phi^2 - M^2), \tag{3}$$

such that $f(\phi) \to 1$ as ϕ rolls to its minimum M after inflation.

We apply Weyl rescaling $g^{\mu\nu} \rightarrow g_E^{\mu\nu} = f(\phi)g^{\mu\nu}$ to switch to the Einstein frame, and the Lagrangian in the Einstein frame reads [34]

$$\frac{\mathcal{L}_J}{\sqrt{-g_E}} = \frac{1}{2}R_E - \frac{1}{2}g_E^{\mu\nu} \left(\frac{1}{f(\phi)} + \frac{3}{2}\frac{f'(\phi)^2}{f(\phi)^2}\right)\partial_\mu\phi\partial_\nu\phi - V(\phi)$$
(4)

where

$$V(\phi) = \frac{V_J(\phi)}{f(\phi)^2} \tag{5}$$

is the Einstein frame potential. We redefine the field as

$$\left(\frac{d\sigma}{d\phi}\right)^2 = \frac{1}{f(\phi)} + \frac{3}{2} \frac{f'(\phi)^2}{f(\phi)^2} = \frac{1 + \xi(\phi^2 - M^2) + 6\xi^2 \phi^2}{(1 + \xi(\phi^2 - M^2))^2},\tag{6}$$

and obtain a Lagrangian for a scalar σ minimally coupled to gravity with a canonical kinetic term. We can define the slow-roll parameters as follows (see Ref. [35] and the references therein for a review):

$$\epsilon = \frac{1}{2} \left(\frac{V_{\sigma}}{V} \right)^2, \quad \eta = \frac{V_{\sigma\sigma}}{V}, \quad \zeta = \frac{V_{\sigma}V_{\sigma\sigma\sigma}}{V^2} \tag{7}$$

where the subscripts denote derivatives with respect to σ .

The inflationary predictions scalar spectral index (n_s) , tensor to scalar ratio (r), and the running of the spectral index $(\alpha = dn_s/d \ln k)$ are expressed as

$$n_s = 1 - 6\epsilon + 2\eta, \quad r = 16\epsilon, \quad \alpha = 16\epsilon\eta - 24\epsilon^2 - 2\zeta . \tag{8}$$

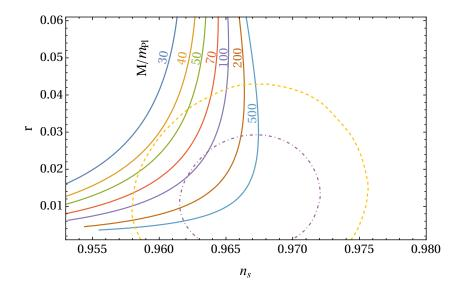


Figure 1: Predictions for the scalar spectral index (n_s) and tensor to scalar ratio (r) in an inflationary scenario driven by the Coleman-Weinberg potential of a real GUT-singlet scalar with non-minimal coupling to gravity for different choices of M. We have set $T_r = 10^7$ GeV and $\omega_r = 0$. The dot-dashed and dashed contours are the 68% and 95% confidence level contours of Planck TT, TE, EE + lowE + lensing + BK18 + BAO [37, 38]. Values of r can range between 0.04 and 0.004.

Parameter	68% limits
Δ_R^2	$(2.1 \pm 0.1) \times 10^{-9}$
n_s	0.9669 ± 0.0037
r	$0.0163\substack{+0.0061\\-0.013}$

Table 1: Experimental values [37] of inflation parameters at 68% confidence level at the pivot scale $k_* = 0.05 \text{ Mpc}^{-1}$.

The curvature perturbation is given by,

$$\Delta_R^2 = \left. \frac{V}{24\pi^2 \epsilon} \right|_{k=k_*} \tag{9}$$

where k_* is the pivot scale. The experimental values at 68% confidence level at the pivot scale $k_* = 0.05 \text{ Mpc}^{-1}$ [36, 37] are given in Table 1.

The number of *e*-folds is given by,

$$N_* = \frac{1}{\sqrt{2}} \operatorname{sgn}(\mathbf{V}') \int_{\phi_e}^{\phi_*} d\phi \frac{\sigma'}{\sqrt{\epsilon(\phi)}}$$
(10)

where the prime denotes the derivative with respect to ϕ and the end of inflation occurs at ϕ_e with $\max(|\eta|, \epsilon) \simeq 1$.

The number of e-foldings corresponding to the pivot scale $k_* = 0.05 \text{ Mpc}^{-1}$ obtained by

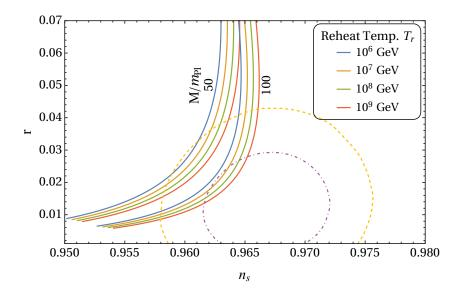


Figure 2: Variation in the predictions for the scalar spectral index (n_s) and tensor to scalar ratio (r) with the reheat temperature (T_r) for two choices $M = 50m_{\rm Pl}$ and $M = 100m_{\rm Pl}$. The dot-dashed and dashed contours are the 68% and 95% confidence level contours of Planck TT, TE, EE + lowE + lensing + BK18 + BAO.

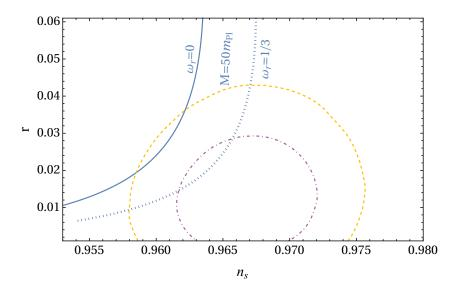


Figure 3: Predictions for the scalar spectral index (n_s) and tensor to scalar ratio (r) with $M = 50m_{\rm Pl}$ for the effective state parameter $w_r = 0$ (solid line) and $w_r = 1/3$ (dotted line). We have set $T_r = 10^7$ GeV. The dot-dashed and dashed contours are the 68% and 95% confidence level contours of Planck TT, TE, EE + lowE + lensing + BK18 + BAO.

assuming a standard thermal history after inflation is given by [39],

$$N_* \simeq 61.5 + \frac{1}{2} \ln \frac{\rho_*}{m_{\rm Pl}^4} - \frac{1}{3(1+\omega_r)} \ln \frac{\rho_e}{m_{\rm Pl}^4} + \left(\frac{1}{3(1+\omega_r)} - \frac{1}{4}\right) \ln \frac{\rho_r}{m_{\rm Pl}^4} \,. \tag{11}$$

Here $\rho_* = V(\phi_*)$, $\rho_e = V(\phi_e)$, and $\rho_r = (\pi^2/30)g_*T_r^4$ are the energy densities at the pivot scale, end of inflation, and at reheating temperature, respectively, ω_r is the effective equation-of-state

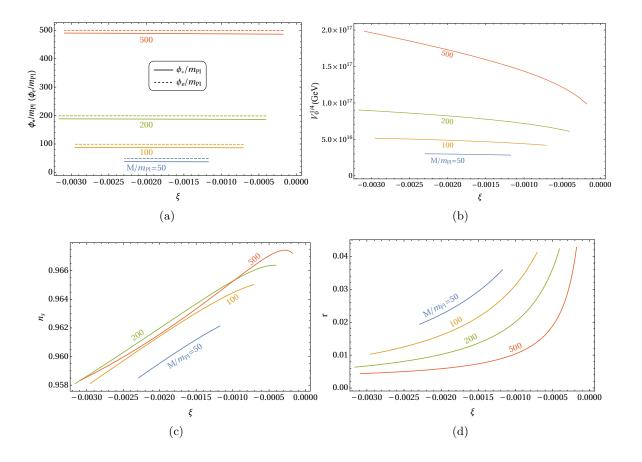


Figure 4: Variation of different parameters in the inflaton potential as a function of ξ for different values of M for successful inflation compatible with Planck TT, TE, EE + lowE + lensing + BK18 + BAO. We have set $T_r = 10^7$ GeV and $\omega_r = 0$.

parameter from the end of inflation until reheating, and g_* is the effective number of relativistic degrees of freedom which is 106.75 after reheating for the SM particles. The values of N_* from Eqs. (10) and (11) should agree, and the predicted values of Δ_R^2 , n_s , r and α must satisfy the experimental data for successful inflation.

Fig. 1 shows the predictions for n_s and r for various choices of the parameters ξ and M, and we have taken $\omega_r = 0$ and $T_r = 10^7$ GeV. The predictions for n_s and r change as we vary the reheat temperature T_r and the effective state parameter ω_r . In Fig. 2 we show this for various values of $T_r = \{10^6, 10^7, 10^8, 10^9\}$ GeV, $\omega_r = 0$ and $M = \{50, 100\}m_{\rm Pl}$. In Fig. 3 we have compared the n_S -r predictions for $\omega_r = 0$ (mid-N) and $\omega_r = 1/3$ (high-N) cases. Fig. 4 displays the variation of the inflaton field ϕ_* (ϕ_e) at the pivot scale (end of inflation when max[ϵ, η] = 1), $V_0 = AM^4/4$, n_s , and r as a function of ξ for different choices of M for successful inflation compatible with Planck TT, TE, EE + lowE + lensing + BK18 + BAO [37].

Table 2 lists the prediction of different parameters for successful inflation. Here we have taken $\omega_r = 0$ and $T_r = 10^7$ GeV. Whereas, the CW potential with minimal coupling to gravity is in tension with the latest data, we have identified a perfectly compatible window below the

ξ	$\frac{M}{m_{\rm Pl}}$	$\log_{10}\frac{V_0^{1/4}}{\rm GeV}$	$-\log_{10}A$	$\phi_*/m_{\rm Pl}$	$\phi_e/m_{\rm Pl}$	n_s	r	$-10^4 \alpha$	$\frac{10^{-13}H_*}{\text{GeV}}$	N_*
-0.001	50	16.45	13.96	37.42	48.71	0.9626	0.040	6.51	4.99	50.6
	70	16.54	14.17	57.09	68.73	0.9637	0.037	6.46	4.78	50.5
	100	16.64	14.37	86.90	98.77	0.9644	0.031	6.40	4.39	50.4
Ţ	200	16.86	14.73	186.90	198.90	0.9653	0.020	6.31	3.52	50.2
	500	17.16	15.12	487.40	499.20	0.9652	0.010	6.40	2.53	49.9
5	50	16.47	13.84	37.90	48.79	0.9595	0.022	6.23	3.71	50.3
	70	16.58	14.02	57.64	68.84	0.9607	0.020	6.21	3.47	50.2
-0.002	100	16.69	14.19	87.52	98.92	0.9614	0.016	6.21	3.14	50.1
Ţ	200	16.92	14.49	187.70	199.10	0.9620	0.010	6.28	2.51	49.9
	500	17.24	14.79	488.80	499.50	0.9616	0.006	6.62	1.90	49.7
	50	16.49	13.79	38.35	48.86	0.9559	0.014	6.06	2.95	50.1
3	70	16.60	13.94	58.13	68.93	0.9571	0.012	6.08	2.75	50.1
-0.003	100	16.71	14.09	88.07	99.04	0.9579	0.010	6.12	2.49	50.0
-	200	16.95	14.35	188.40	199.30	0.9586	0.007	6.30	2.03	49.8
	500	17.29	14.57	490.00	499.60	0.9586	0.004	6.77	1.65	49.7

Table 2: Typical parameter values for inflation with the Coleman-Weinberg potential of a real singlet scalar with non-minimal coupling to gravity. We have set $T_r = 10^7$ GeV and $\omega_r = 0$.

vacuum expectation value (VEV) for $M >> m_{\rm Pl}$ and $|\xi|$ around 10^{-3} . This is close to the results obtained for inflation with a quadratic potential and non-minimal coupling to gravity, see [21].

3 Symmetry Breaking, Topological Defects and Non-minimal Inflation

The part of the potential that dictates the interaction of the inflaton ϕ with some gauge symmetry breaking scalar χ_D is given by

$$V_J(\phi, \chi_D) = -\frac{1}{2}\beta_D^2 \phi^2 \chi_D^2 + \frac{\lambda_D}{4} \chi_D^4,$$
(12)

where, for simplicity, χ_D is a canonically normalized real scalar field in *D*-dimensional representation of the gauge group. Bare mass parameters are not allowed in our scenario by invoking scale invariance for both the gauge singlet and gauge-charged fields. By excluding such terms we are able to arrange the number of *e*-foldings experienced by a specific symmetry breaking. The potential in Eq. (12) induces a vacuum expectation value (VEV) for χ_D given by

$$\langle \chi_D \rangle = (\beta_D / \sqrt{\lambda_D}) M,$$
 (13)

when the inflaton reaches its minimum at M. The coefficient $A = \beta_D^4 D/16\pi^2$ [9] in Eq. ((1)) is dominated by the coupling of the GUT-breaking scalar and the unification scale is $M_U =$

 $\sqrt{\frac{8\pi}{\lambda_D}} \left(\frac{AM^4}{D}\right)^{1/4}.$

During inflation, the scalar χ_D has an effective mass squared given by

$$m_{\rm eff}^2 = 2(\beta_D^2 \phi^2 - \sigma_{\chi_D} T_H^2),$$
(14)

where $T_H = H/2\pi$ is the Hawking temperature and we take $\sigma_{\chi_D} \sim 1$. The Ginzburg criterion [40] which governs the onset of the phase transition is given by,

$$\xi_G^3 \Delta V > T_H,\tag{15}$$

where $\xi_G \sim \min[H^{-1}, m_{\text{eff}}^{-1}]$ is the correlation length and $\Delta V = m_{\text{eff}}^4/(16\lambda_D)$ is the difference between the potential at $\chi_D = 0$ and $\langle \chi_D \rangle$. From Eqs. (13), (14) and (15) we can write the symmetry breaking scale as

$$M_{I} \sim \langle \chi_{D} \rangle = \begin{cases} \sqrt{\left(128\lambda_{D}^{2} + \sigma_{\chi_{D}}\right)} \frac{M}{\sqrt{\lambda_{D}}\phi_{I}} \frac{H_{I}}{2\pi}, & \text{for } m_{\text{eff}}^{-1} \leq H^{-1}, \\ \sqrt{\left(4\pi\sqrt{2\pi\lambda_{D}} + \sigma_{\chi_{D}}\right)} \frac{M}{\sqrt{\lambda_{D}}\phi_{I}} \frac{H_{I}}{2\pi}, & \text{for } m_{\text{eff}}^{-1} \geq H^{-1}, \end{cases}$$
(16)

with the subscript I denotes the appropriate intermediate scale values.

The number density of monopoles at formation is of order ξ_G^{-3} which will be diluted by a factor of $\exp(-3N_I)$ during inflation, and by another factor of $(\tau/t_r)^2$ during the inflaton oscillation from the end of inflation at time τ till the reheat time $t_r \simeq \Gamma_{\phi}^{-1}$ (Γ_{ϕ} is the decay width of ϕ). The comoving number density the so-called yield of the monopoles after the reheating is given by

$$Y_M \simeq \frac{\xi_G^{-3} \exp(-3N_I) \left(\frac{\tau}{t_r}\right)^2}{\frac{2\pi^2}{45} g_* T_r^3},$$
(17)

where N_I is obtained from Eq. (10) with ϕ_* replaced by ϕ_I . From the Klein-Gordon (KG) equation for the inflaton field σ (σ is defined in Eq. (6))

$$3H\dot{\sigma} + \frac{\partial V}{\partial \sigma} \simeq 0 , \qquad (18)$$

we estimate the cosmic time at the end of inflation as

$$\tau \simeq \int_{\phi_e}^{\phi_*} \frac{3H(\phi)}{V'} \left(\frac{d\sigma}{d\phi}\right)^2 d\phi \ . \tag{19}$$

Grand unified theories based on SU(5) [41], SO(10) [42] or E(6) [43] predict the existence of topologically stable magnetic monopoles with masses about an order of magnitude larger than the unification scale [6,44–46]. The inflationary scenario we have discussed inflates away these GUT monopoles entirely. In SO(10) and E(6), topologically stable monopoles appear during the spontaneous breaking of the intermediate symmetry if the relevant homotopy group $\pi_2(\mathcal{M})$ of the vacuum manifold \mathcal{M} is non-trivial. The MACRO experiment [30] puts an upper bound $2.8 \times 10^{-16} \text{ cm}^{-2} \text{s}^{-1} \text{sr}^{-1}$ on the monopole flux for monopole mass $m_M \sim 10^{14}$ GeV. This bound

ξ	$\frac{M}{m_{\rm Pl}}$	$\phi_+/m_{\rm Pl}$	$\phi/m_{ m Pl}$	H_+ (10 ¹³ GeV)	H_{-} (10 ¹³ GeV)	M_{I+} (10 ¹³ GeV)	M_{I-} (10 ¹³ GeV)	N_+	<i>N</i> _
-0.001	50	43.62	42.16	3.74	4.15	5.58	6.40	10.9	17.1
	70	63.57	62.07	3.67	4.04	5.27	5.93	10.9	17.1
	100	93.57	92.04	3.51	3.81	4.89	5.39	10.8	17.1
	200	193.71	192.16	3.03	3.21	4.08	4.35	10.8	17.0
	500	494.33	492.79	2.33	2.40	3.07	3.18	10.7	16.9
5	50	43.75	42.33	3.08	3.31	4.58	5.09	10.8	17.0
	70	63.74	62.29	2.95	3.14	4.23	4.60	10.8	17.0
-0.002	100	93.81	92.33	2.75	2.90	3.82	4.09	10.8	17.0
	200	194.18	192.68	2.30	2.38	3.09	3.22	10.7	16.9
	500	495.31	493.87	1.80	1.84	2.37	2.43	10.6	16.8
	50	43.88	42.51	2.58	2.72	3.83	4.17	10.7	16.9
-0.003	70	63.93	62.51	2.45	2.57	3.49	3.74	10.7	16.9
	100	94.06	92.62	2.27	2.36	3.14	3.31	10.7	16.9
	200	194.62	193.17	1.91	1.96	2.55	2.64	10.7	16.8
	500	496.08	494.74	1.58	1.61	2.08	2.12	10.6	16.8

Table 3: Intermediate symmetry breaking at scale M_I which generates monopoles with the yield $(Y_M = n_M/s)$ corresponding to the MACRO bound $Y_M^+ \simeq 10^{-27}$ (corresponding parameters are depicted with subscript '+'), and an adopted threshold for observability $Y_M^- = 10^{-35}$ (corresponding parameters are shown with subscript '-'). Inflation is driven by a real GUT singlet scalar with a Coleman-Weinberg potential and non-minimal coupling to gravity for different values of ξ and M. We have shown the corresponding values of the inflaton field (ϕ), Hubble parameter (H), and the number of *e*-foldings (N) experienced by the monopoles. We have set $T_r = 10^7$ GeV.

on the monopole flux implies that the upper bound on the comoving number density, the socalled yield, $Y_M^+ = n_M/s \simeq 10^{-27}$ [47], with n_M being the monopole number density and sthe entropy density. We assume a lower bound for the threshold for observability $Y_M^- \approx 10^{-35}$, corresponding to a monopole flux of 10^{-24} cm⁻²s⁻¹sr⁻¹. Table 3 shows the number of *e*-folds corresponding to the monopole yields Y_M^+ and Y_M^- along with the corresponding values of the inflaton field, Hubble parameter and the symmetry breaking scale for typical choices of the parameters ξ and M for successful inflation.

Topologically stable cosmic strings are produced if the fundamental homotopy group $(\pi_1(\mathcal{M}))$ of the vacuum manifold \mathcal{M} is non-trivial. The string tension corresponding to a spontaneous symmetry breaking achieved by a VEV $\langle \chi_{str} \rangle$ is expressed as [48,49]

$$G\mu \simeq \frac{1}{8}B(\frac{\lambda_{\rm str}}{g^2})\left(\frac{\langle \chi_{\rm str} \rangle}{m_{\rm Pl}}\right)^2,$$
 (20)

where g is the effective gauge coupling constant and the function B(x) is given by

$$B(x) = \begin{cases} 1.04 \ x^{0.195} & \text{for } 10^{-2} \lesssim x \lesssim 10^2 \\ 2.4/\ln(2/x) & \text{for } x \lesssim 0.01. \end{cases}$$
(21)

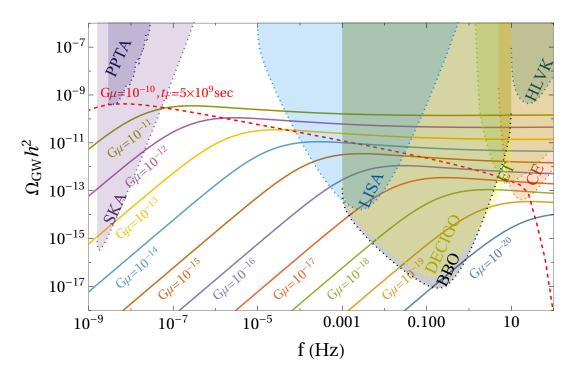


Figure 5: Gravitational wave spectra from topologically stable cosmic strings for different values of the dimensionless string tension $G\mu$. We have shown the gravitational wave spectra for $G\mu$ varying from $10^{-20} - 10^{-10}$. The gravitational wave background from strings with $G\mu \leq$ 4.6×10^{-11} that can form loops from a very early time ($t_F \sim 10^{-20}$ sec) satisfies the present PPTA exclusion limit [50]. We have depicted the sensitivity curves [51, 52] for proposed experiments, namely, SKA [53, 54], CE [55], ET [56], LISA [57, 58], DECIGO [59], BBO [60, 61], HLVK [62]. The solid lines represent the stochastic gravitation wave backgrounds from topologically stable strings with $G\mu$ ranging from 10^{-20} to 10^{-11} and horizon reentry time $t_F \sim 10^{-20}$ sec. The red dashed line shows the gravitational wave background from cosmic strings with $G\mu = 10^{-10}$ and horizon reentry time $t_F \simeq 5 \times 10^9$ sec.

The mean inter-string separation at the time of formation is $p \xi_G$, where $p \simeq 2$ is a geometric factor [9, 11]. This distance increases by a factor $\exp(N_{\text{str}})$ during inflation, where N_{str} is the number of *e*-foldings experienced by the strings. The latter can reenter the post-inflationary horizon at time t_F when the mean inter-string separation becomes equal to the particle horizon $d_{\text{hor}} = 2t_F (3t_F)$ in the radiation (matter) dominated universe. More specifically, the strings reenter the horizon at a time t_F after reheating for

$$d_{\rm hor} = p \,\xi(\phi_{\rm str}) \exp(N_{\rm str}) \left(\frac{t_r}{\tau}\right)^{\frac{2}{3}} \frac{T_r}{T},\tag{22}$$

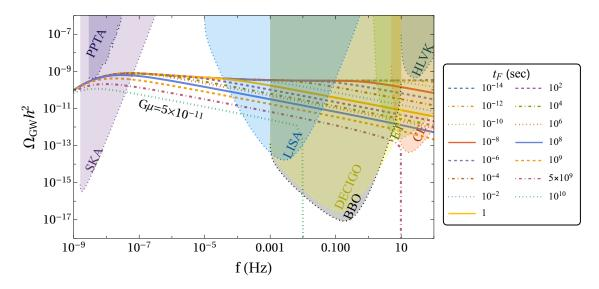


Figure 6: Gravitational wave spectra from topologically stable cosmic strings with typical dimensionless string tension $G\mu = 5 \times 10^{-11}$, for different values of the horizon reentry time t_F .

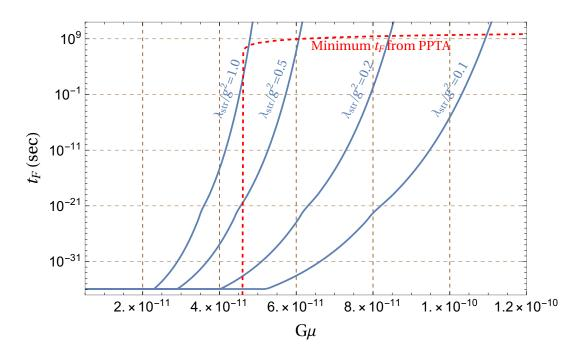


Figure 7: Horizon reentry time t_F of cosmic strings as a function of $G\mu$ for different choices of λ_{str}/g^2 (blue curves). The red dashed line shows the minimum t_F values that satisfy the PPTA bound.

where the temperature T at t_F during the radiation dominated universe is given by

$$T^{2} = \sqrt{\frac{45}{2\pi^{2}g_{*}}} \frac{m_{\rm Pl}}{t_{F}}.$$
(23)

The strings intercommute and form loops soon after their horizon reentry, which subse-

quently decay via gravitational wave radiation. Fig. 5 shows the stochastic gravitational wave background radiated by the string loops with $G\mu$ varying between $10^{-20} - 10^{-10}$. We have depicted the sensitivity curves [51, 52] for some of the proposed experiments, namely, SKA [53, 54], CE [55], ET [56], LISA [57, 58], DECIGO [59], BBO [60, 61], HLVK [62], which could detect this gravitational wave background. We have computed the gravitational wave spectra following Ref. [63] and Refs. [10, 64-67] therein. Gravitational waves from cosmic strings and from various hybrid defects have also been studied Refs. [67–90]. The gravitational wave background from strings with $G\mu \lesssim 4.6 \times 10^{-11}$ that can form loops from a very early time $(t_F \sim 10^{-20})$ satisfies the present PPTA exclusion limit [12,50]. The stochastic gravitation wave backgrounds from topologically stable strings with $G\mu$ ranging from 10^{-20} to 10^{-11} are computed assuming a horizon reentry time $t_F \sim 10^{-20}$ sec without loss of generality. The red dashed line in Fig. 5 shows the gravitational wave background from cosmic strings with $G\mu = 10^{-10}$ and $t_F \simeq 5 \times 10^9$ sec which is consistent with the PPTA bound. This is because strings reentering the particle horizon at time t_F mostly populate loops of size αt_i ($\alpha \sim 0.1$ and $t_i \gtrsim t_F$), and the formation of smaller loops will be less probable [66, 67]. Therefore, the contribution to the gravitational wave background in the higher frequency region will be reduced. Fig. 6 shows the variation of the gravitational wave background for different choices of t_F starting from 10^{-14} sec to 10^{10} sec and a typical value of $G\mu = 5 \times 10^{-11}$. Needless to say, the sharp fall at the highest frequency in the spectrum for a specific t_F is because the gravitational wave bursts beyond this frequency are too infrequent to form an unresolved gravitational wave background, namely, the burst-rate becomes lower than the frequency [10]. Fig. 7 depicts the minimum t_F required for the gravitational wave spectra to satisfy the PPTA bound and the horizon reentry time (t_F) of the cosmic strings in our inflationary model for typical choices of $\lambda_{\rm str}/g^2 = 1, 0.5, 0.2$ and 0.1 as a function of $G\mu$.

4 Topologically Stable Monopoles and Cosmic Strings in SO(10)

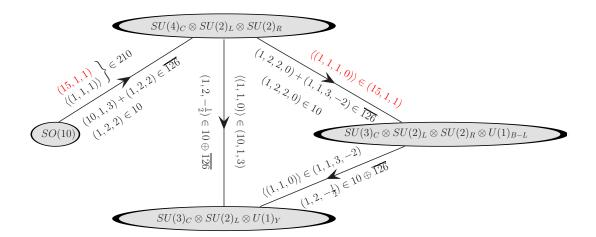


Figure 8: Breaking patterns of SO(10) and the relevant scalar multiplets.

In this section we discuss two realistic symmetry breaking patterns of SO(10) which predict the formation of topologically stable monopoles and cosmic strings at the intermediate scale. The VEV of 210 breaks SO(10) to the gauge symmetry, $SU(4)_C \times SU(2)_L \times SU(2)_R$ [91]. This breaking produces topologically stable GUT scale monopoles [6, 9] which are inflated away in our inflationary scenario. A non-zero VEV for (10, 1, 3) in $\overline{126}$ spontaneously breaks $SU(4)_C \times$ $SU(2)_L \times SU(2)_R$ group to the SM. In this case, topologically stable monopoles and cosmic strings are formed at the same intermediate scale. In the second case, a VEV for $(15, 1, 1) \in$ 210 breaks $SU(4)_C \times SU(2)_L \times SU(2)_R$ to $SU(3)_C \times SU(2)_L \times SU(2)_R \times U(1)_{B-L}$, generates intermediate scale monopoles with mass related to M_I . The latter group is then broken to the SM via the VEV of $(1, 1, 3, -2) \in (10, 1, 3)$ of $\overline{126}$, and topologically stable strings with mass scale related to M_{II} are formed during this phase transition. The SM gauge symmetry is broken by the VEV of the Higgs doublet which comes from a combination of the bi-doublets in $\overline{126}$ and 10-dimensional scalars.

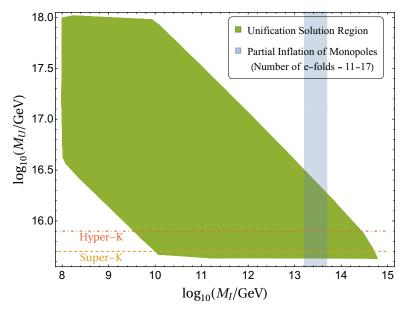
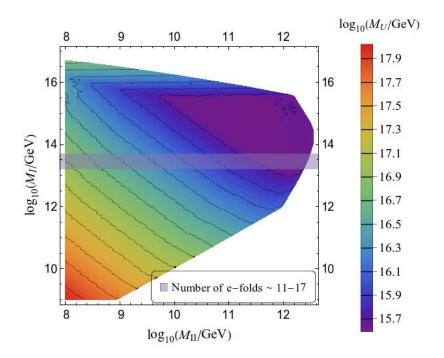


Figure 9: Unification solutions for the breaking chain $SO(10) \xrightarrow{M_U} SU(4)_C \times SU(2)_L \times SU(2)_R \xrightarrow{M_I} SU(3)_C \times SU(2)_L \times U(1)_Y$. We have set $R \in [1/2, 2]$. The horizontal dashed and dot-dashed lines depict the Super-Kamiokande exclusion limit and Hyper-Kamiokande sensitivity on the unification scale M_U . The vertical shaded region shows the intermediate scale M_I associated with the monopoles which undergo around 11 to 17 *e*-foldings. In this range the monopole flux satisfies the MACRO bound and is within the adopted threshold for observation (see Table 3).

The light scalar multiplets which contribute to the renormalization group evolution of the gauge couplings are the ones acquiring VEVs during the associated and subsequent gauge symmetry breakings in accordance with the *extended survival hypothesis*. Fig. 8 shows two breaking patterns along with the scalar multiplets. To obtain the unification solutions we assume that the heavy scalars in a parent multiplet have masses within the ratio R with respect to the masses of



(a) Contour plot of M_U as a function of M_I and M_{II} .

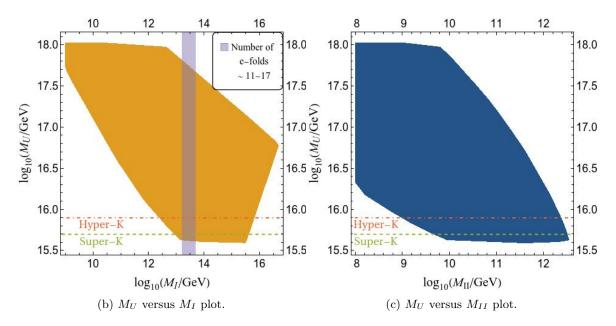


Figure 10: Unification solutions for the breaking chain $SO(10) \xrightarrow{M_U} SU(4)_C \times SU(2)_L \times SU(2)_R \xrightarrow{M_I} SU(3)_C \times SU(2)_L \times SU(2)_R \times U(1)_{B-L} \xrightarrow{M_{II}} SU(3)_C \times SU(2)_L \times U(1)_Y$. $R \in [1/2, 2]$ in this case. The horizontal dashed and dot-dashed lines in (b) and (c) depict the Super-Kamiokande exclusion limit and Hyper-Kamiokande sensitivity on the unification scale M_U . The horizontal and vertical shaded regions in (a) and (b) respectively, show the intermediate scale M_I associated with the monopoles which undergo around 11 to 17 *e*-foldings. In this range the monopole flux satisfies the MACRO bound and is within the adopted threshold for observation (see Table 3).

heavy gauge bosons [92–94]. We have followed Ref. [95] to compute the two loop β -coefficients, Refs. [96, 97] to obtain the matching conditions, and Refs. [93, 98] and the references therein to obtain the unification solutions compatible with the electroweak observables.

Fig. 9 shows the unification scale M_U as function of the intermediate scale M_I for $R \in [1/5, 5]$ for the single intermediate scale breaking pattern. We have taken M_U upto 10^{18} GeV and M_I starting from 10^8 GeV. The solution regions are obtained within $\log_{10}(M_I/\text{GeV}) \in [8.0, 14.8]$, $\log_{10}(M_U/\text{GeV}) \in [15.6, 18.0]$ and the unified coupling $g_U \in [0.56, 0.71]$. The constraint $\tau(p \rightarrow e^+\pi^0) \geq 2.4 \times 10^{34}$ from the Super-Kamiokande (Super-K) experiment [99] implies that the unification scale $\log_{10}(M_U/\text{GeV}) \gtrsim 15.7$. The Hyper-Kamiokade (Hyper-K) experiment, on the other hand, will probe $\tau(p \rightarrow e^+\pi^0)$ upto 10^{35} yrs within 3σ confidence level [100], which corresponds to the unification scale $\log_{10}(M_U/\text{GeV}) \simeq 15.9$. We have shown the Super-K exclusion limit and the Hyper-K sensitivity in Figs. 9 and 10.

For the case with two intermediate symmetry breaking scales, we have set $R \in [1/2, 2]$. Fig. 10 shows a plot of M_U as a function of the intermediate scales M_I and M_{II} , and separate plots of M_U versus M_I and M_U versus M_{II} . We have again varied M_U upto 10^{18} GeV, with M_I starting from 10^9 GeV and M_{II} from 10^8 GeV. The solution regions are within $\log_{10}(M_{II}/\text{GeV}) \in$ $[8.0, 12.6], \log_{10}(M_I/\text{GeV}) \in [9.0, 16.7], \log_{10}(M_U/\text{GeV}) \in [15.6, 18.0]$ and the unified coupling $g_U \in [0.522, 0.694]$. The primordial monopole flux is consistent with the MACRO bound if the corresponding symmetry breaking during inflation undergoes at least 11 *e*-foldings, and it could be within the adopted threshold for observability if the *e*-folding number is less than 17 (see Table 3). The relevant intermediate scale lies within $13.2 \leq \log_{10}(M_I/\text{GeV}) \leq 13.7$ as can be seen in Table 3. We have highlighted this region in Figs. 9 and 10. It is exciting that there are solution regions that will be probed by Hyper-K and also provide partially inflated monopoles within the adopted threshold for observability.

5 Conclusions

We have explored the implications for topologically stable magnetic monopoles and cosmic strings associated with symmetry breaking phase transitions that encountered a limited number of *e*-foldings during inflation. The latter is driven by a Coleman-Weinberg potential and the GUT singlet scalar inflaton field has non-minimal coupling to gravity. The predicted scalar spectral index n_s lies within the one sigma region determined by Planck 2018 + BICEP2/Keck Array (BK18) experiments + BAO, and the prediction $r \gtrsim 0.003$ for the tensor to scalar ratio is within the reach of ongoing and planned experiments [101, 102]. We provide two realistic examples based on SO(10) that yield both monopoles and cosmic strings in the observable range. The impact of partial inflation on the gravitational wave spectrum emitted by strings is discussed. The observations of monopoles and gravitational waves from strings would shed light on the symmetry breakings that took place in the early universe.

Our discussion can be extended to composite topological structures such as monopoles con-

nected to strings and walls bounded by strings that experience a limited number of e-foldings during inflation. A good example is provided by the domain walls bounded by strings in axion models in which the axion strings experience some inflation before combining with the domain walls. Such extended structures may provide additional seeds for galaxy formation [3].

6 Acknowledgment

We thank Vedat Nefer Şenoğuz for a careful reading of our manuscript and helpful suggestions for improvement.

References

- S.R. Coleman and E.J. Weinberg, Radiative Corrections as the Origin of Spontaneous Symmetry Breaking, Phys. Rev. D 7 (1973) 1888.
- [2] Q. Shafi and A. Vilenkin, Inflation with SU(5), Phys. Rev. Lett. **52** (1984) 691.
- [3] G. Lazarides and Q. Shafi, Extended Structures at Intermediate Scales in an Inflationary Cosmology, Phys. Lett. B 148 (1984) 35.
- [4] T.W.B. Kibble, G. Lazarides and Q. Shafi, Strings in SO(10), Phys. Lett. B 113 (1982) 237.
- Q. Shafi and A. Vilenkin, Spontaneously Broken Global Symmetries and Cosmology, Phys. Rev. D 29 (1984) 1870.
- [6] G. Lazarides, M. Magg and Q. Shafi, Phase Transitions and Magnetic Monopoles in SO(10), Phys. Lett. B 97 (1980) 87.
- [7] M.U. Rehman, Q. Shafi and J.R. Wickman, GUT Inflation and Proton Decay after WMAP5, Phys. Rev. D 78 (2008) 123516 [0810.3625].
- [8] V.N. Şenoğuz and Q. Shafi, Primordial monopoles, proton decay, gravity waves and GUT inflation, Phys. Lett. B 752 (2016) 169 [1510.04442].
- [9] G. Lazarides and Q. Shafi, Monopoles, Strings, and Necklaces in SO(10) and E_6 , JHEP 10 (2019) 193 [1904.06880].
- [10] Y. Cui, M. Lewicki and D.E. Morrissey, Gravitational Wave Bursts as Harbingers of Cosmic Strings Diluted by Inflation, Phys. Rev. Lett. 125 (2020) 211302 [1912.08832].
- [11] J. Chakrabortty, G. Lazarides, R. Maji and Q. Shafi, Primordial Monopoles and Strings, Inflation, and Gravity Waves, JHEP 02 (2021) 114 [2011.01838].

- [12] G. Lazarides, R. Maji and Q. Shafi, Cosmic strings, inflation, and gravity waves, Phys. Rev. D 104 (2021) 095004 [2104.02016].
- [13] B.L. Spokoiny, Inflation and generation of perturbations in broken-symmetric theory of gravity, Phys. Lett. B 147 (1984) 39.
- [14] F.L. Bezrukov and M. Shaposhnikov, The Standard Model Higgs boson as the inflaton, Phys. Lett. B 659 (2008) 703 [0710.3755].
- [15] N. Okada, M.U. Rehman and Q. Shafi, Tensor to Scalar Ratio in Non-Minimal ϕ^4 Inflation, Phys. Rev. D 82 (2010) 043502 [1005.5161].
- [16] A. Linde, M. Noorbala and A. Westphal, Observational consequences of chaotic inflation with nonminimal coupling to gravity, JCAP 03 (2011) 013 [1101.2652].
- [17] J. Martin, C. Ringeval and V. Vennin, Encyclopædia Inflationaris, Phys. Dark Univ. 5-6 (2014) 75 [1303.3787].
- [18] S. Iso, K. Kohri and K. Shimada, Small field Coleman-Weinberg inflation driven by a fermion condensate, Phys. Rev. D 91 (2015) 044006 [1408.2339].
- [19] M. Galante, R. Kallosh, A. Linde and D. Roest, Unity of Cosmological Inflation Attractors, Phys. Rev. Lett. 114 (2015) 141302 [1412.3797].
- [20] M. Campista, M. Benetti and J. Alcaniz, Testing non-minimally coupled inflation with CMB data: a Bayesian analysis, JCAP 09 (2017) 010 [1705.08877].
- [21] T. Tenkanen, Resurrecting Quadratic Inflation with a non-minimal coupling to gravity, JCAP 12 (2017) 001 [1710.02758].
- [22] S. Oda, N. Okada, D. Raut and D.-s. Takahashi, Nonminimal quartic inflation in classically conformal U(1)_X extended standard model, Phys. Rev. D 97 (2018) 055001 [1711.09850].
- [23] N. Bostan, O. Güleryüz and V.N. Şenoğuz, Inflationary predictions of double-well, Coleman-Weinberg, and hilltop potentials with non-minimal coupling, JCAP 05 (2018) 046 [1802.04160].
- [24] N. Bostan, Non-minimally coupled quartic inflation with Coleman-Weinberg one-loop corrections in the Palatini formulation, Phys. Lett. B 811 (2020) 135954 [1907.13235].
- [25] N. Bostan and V.N. Şenoğuz, Quartic inflation and radiative corrections with non-minimal coupling, JCAP 10 (2019) 028 [1907.06215].
- [26] N. Bostan, Palatini double-well and Coleman-Weinberg potentials with non-minimal coupling, JCAP 04 (2021) 042 [2009.04406].

- [27] J. Kubo, J. Kuntz, M. Lindner, J. Rezacek, P. Saake and A. Trautner, Unified emergence of energy scales and cosmic inflation, JHEP 08 (2021) 016 [2012.09706].
- [28] A. Ghoshal, D. Mukherjee and M. Rinaldi, Inflation and primordial gravitational waves in scale-invariant quadratic gravity, 2205.06475.
- [29] N. Okada, D. Raut and Q. Shafi, Axions, WIMPs, proton decay and observable r in SO(10), 2207.10538.
- [30] MACRO collaboration, Final results of magnetic monopole searches with the MACRO experiment, Eur. Phys. J. C 25 (2002) 511 [hep-ex/0207020].
- [31] C.G. Callan, Jr., S.R. Coleman and R. Jackiw, A New improved energy momentum tensor, Annals Phys. 59 (1970) 42.
- [32] R. Jackiw, Functional evaluation of the effective potential, Phys. Rev. D 9 (1974) 1686.
- [33] D.Z. Freedman and E.J. Weinberg, The Energy-Momentum Tensor in Scalar and Gauge Field Theories, Annals Phys. 87 (1974) 354.
- [34] Y. Fujii and K. Maeda, The scalar-tensor theory of gravitation, Cambridge Monographs on Mathematical Physics, Cambridge University Press (7, 2007), 10.1017/CBO9780511535093.
- [35] D.H. Lyth and A.R. Liddle, *The primordial density perturbation: Cosmology, inflation and the origin of structure*, Cambridge University Press (2009).
- [36] PLANCK collaboration, Planck 2018 results. X. Constraints on inflation, Astron. Astrophys. 641 (2020) A10 [1807.06211].
- [37] BICEP, KECK collaboration, Improved Constraints on Primordial Gravitational Waves using Planck, WMAP, and BICEP/Keck Observations through the 2018 Observing Season, Phys. Rev. Lett. 127 (2021) 151301 [2110.00483].
- [38] M. Tristram et al., Improved limits on the tensor-to-scalar ratio using BICEP and Planck data, Phys. Rev. D 105 (2022) 083524 [2112.07961].
- [39] A.R. Liddle and S.M. Leach, How long before the end of inflation were observable perturbations produced?, Phys. Rev. D 68 (2003) 103503 [astro-ph/0305263].
- [40] V.L. Ginzburg, Some Remarks on Phase Transitions of the Second Kind and the Microscopic theory of Ferroelectric Materials, Soviet Phys. Solid State 2 (1961) 1824.
- [41] H. Georgi and S.L. Glashow, Unity of All Elementary Particle Forces, Phys. Rev. Lett. 32 (1974) 438.
- [42] H. Fritzsch and P. Minkowski, Unified Interactions of Leptons and Hadrons, Annals Phys. 93 (1975) 193.

- [43] Q. Shafi, E(6) as a Unifying Gauge Symmetry, Phys. Lett. B 79 (1978) 301.
- [44] G. 't Hooft, Magnetic Monopoles in Unified Gauge Theories, Nucl. Phys. B 79 (1974) 276.
- [45] A.M. Polyakov, Particle Spectrum in the Quantum Field Theory, JETP Lett. 20 (1974) 194.
- [46] Q. Shafi and C. Wetterich, Magnetic Monopoles in Grand Unified and Kaluza-Klein Theories, NATO Sci. Ser. B 111 (1984) 47.
- [47] E.W. Kolb and M.S. Turner, The Early Universe, Front. Phys. 69 (1990) 1.
- [48] C.T. Hill, H.M. Hodges and M.S. Turner, Bosonic Superconducting Cosmic Strings, Phys. Rev. D 37 (1988) 263.
- [49] M. Hindmarsh, Signals of Inflationary Models with Cosmic Strings, Prog. Theor. Phys. Suppl. 190 (2011) 197 [1106.0391].
- [50] R. Shannon et al., Gravitational waves from binary supermassive black holes missing in pulsar observations, Science 349 (2015) 1522 [1509.07320].
- [51] E. Thrane and J.D. Romano, Sensitivity curves for searches for gravitational-wave backgrounds, Phys. Rev. D 88 (2013) 124032 [1310.5300].
- [52] K. Schmitz, New Sensitivity Curves for Gravitational-Wave Signals from Cosmological Phase Transitions, JHEP 01 (2021) 097 [2002.04615].
- [53] P.E. Dewdney, P.J. Hall, R.T. Schilizzi and T.J.L.W. Lazio, The square kilometre array, Proceedings of the IEEE 97 (2009) 1482.
- [54] G. Janssen et al., Gravitational wave astronomy with the SKA, PoS AASKA14 (2015) 037 [1501.00127].
- [55] T. Regimbau, M. Evans, N. Christensen, E. Katsavounidis, B. Sathyaprakash and S. Vitale, Digging deeper: Observing primordial gravitational waves below the binary-black-hole-produced stochastic background, Phys. Rev. Lett. 118 (2017) 151105.
- [56] G. Mentasti and M. Peloso, ET sensitivity to the anisotropic Stochastic Gravitational Wave Background, JCAP 03 (2021) 080 [2010.00486].
- [57] N. Bartolo et al., Science with the space-based interferometer LISA. IV: Probing inflation with gravitational waves, JCAP 12 (2016) 026 [1610.06481].
- [58] P. Amaro-Seoane et al., Laser interferometer space antenna, 1702.00786.
- [59] S. Sato et al., The status of DECIGO, Journal of Physics: Conference Series 840 (2017) 012010.

- [60] J. Crowder and N.J. Cornish, Beyond LISA: Exploring future gravitational wave missions, Phys. Rev. D 72 (2005) 083005 [gr-qc/0506015].
- [61] V. Corbin and N.J. Cornish, Detecting the cosmic gravitational wave background with the big bang observer, Class. Quant. Grav. 23 (2006) 2435 [gr-qc/0512039].
- [62] KAGRA, LIGO SCIENTIFIC, VIRGO, VIRGO collaboration, Prospects for observing and localizing gravitational-wave transients with Advanced LIGO, Advanced Virgo and KAGRA, Living Rev. Rel. 21 (2018) 3 [1304.0670].
- [63] G. Lazarides, R. Maji, R. Roshan and Q. Shafi, Heavier W-boson, dark matter and gravitational waves from strings in an SO(10) axion model, 2205.04824.
- [64] S. Olmez, V. Mandic and X. Siemens, Gravitational-Wave Stochastic Background from Kinks and Cusps on Cosmic Strings, Phys. Rev. D 81 (2010) 104028 [1004.0890].
- [65] P. Auclair et al., Probing the gravitational wave background from cosmic strings with LISA, JCAP **04** (2020) 034 [1909.00819].
- [66] J.J. Blanco-Pillado, K.D. Olum and B. Shlaer, *The number of cosmic string loops*, *Phys. Rev. D* 89 (2014) 023512 [1309.6637].
- [67] J.J. Blanco-Pillado and K.D. Olum, Stochastic gravitational wave background from smoothed cosmic string loops, Phys. Rev. D 96 (2017) 104046 [1709.02693].
- [68] T. Vachaspati and A. Vilenkin, Gravitational Radiation from Cosmic Strings, Phys. Rev. D 31 (1985) 3052.
- [69] X. Martin and A. Vilenkin, Gravitational wave background from hybrid topological defects, Phys. Rev. Lett. 77 (1996) 2879 [astro-ph/9606022].
- [70] X. Martin and A. Vilenkin, Gravitational radiation from monopoles connected by strings, Phys. Rev. D 55 (1997) 6054 [gr-qc/9612008].
- [71] A. Vilenkin and E.P.S. Shellard, Cosmic Strings and Other Topological Defects, Cambridge University Press (7, 2000).
- [72] L. Leblond, B. Shlaer and X. Siemens, Gravitational Waves from Broken Cosmic Strings: The Bursts and the Beads, Phys. Rev. D 79 (2009) 123519 [0903.4686].
- [73] L. Sousa and P.P. Avelino, Stochastic Gravitational Wave Background generated by Cosmic String Networks: Velocity-Dependent One-Scale model versus Scale-Invariant Evolution, Phys. Rev. D 88 (2013) 023516 [1304.2445].
- [74] Y. Cui, M. Lewicki, D.E. Morrissey and J.D. Wells, Cosmic Archaeology with Gravitational Waves from Cosmic Strings, Phys. Rev. D 97 (2018) 123505 [1711.03104].

- [75] Y. Cui, M. Lewicki, D.E. Morrissey and J.D. Wells, Probing the pre-BBN universe with gravitational waves from cosmic strings, JHEP 01 (2019) 081 [1808.08968].
- [76] G.S.F. Guedes, P.P. Avelino and L. Sousa, Signature of inflation in the stochastic gravitational wave background generated by cosmic string networks, Phys. Rev. D 98 (2018) 123505 [1809.10802].
- [77] Y. Gouttenoire, G. Servant and P. Simakachorn, Beyond the Standard Models with Cosmic Strings, JCAP 07 (2020) 032 [1912.02569].
- [78] W. Buchmuller, V. Domcke, H. Murayama and K. Schmitz, Probing the scale of grand unification with gravitational waves, Phys. Lett. B 809 (2020) 135764 [1912.03695].
- [79] S.F. King, S. Pascoli, J. Turner and Y.-L. Zhou, Gravitational Waves and Proton Decay: Complementary Windows into Grand Unified Theories, Phys. Rev. Lett. 126 (2021) 021802 [2005.13549].
- [80] J. Ellis and M. Lewicki, Cosmic String Interpretation of NANOGrav Pulsar Timing Data, Phys. Rev. Lett. 126 (2021) 041304 [2009.06555].
- [81] W. Buchmuller, V. Domcke and K. Schmitz, From NANOGrav to LIGO with metastable cosmic strings, Phys. Lett. B 811 (2020) 135914 [2009.10649].
- [82] S.F. King, S. Pascoli, J. Turner and Y.-L. Zhou, Confronting SO(10) GUTs with proton decay and gravitational waves, JHEP 10 (2021) 225 [2106.15634].
- [83] W. Buchmuller, Metastable strings and dumbbells in supersymmetric hybrid inflation, JHEP 04 (2021) 168 [2102.08923].
- [84] W. Buchmuller, V. Domcke and K. Schmitz, Stochastic gravitational-wave background from metastable cosmic strings, JCAP 12 (2021) 006 [2107.04578].
- [85] M.A. Masoud, M.U. Rehman and Q. Shafi, Sneutrino tribrid inflation, metastable cosmic strings and gravitational waves, JCAP 11 (2021) 022 [2107.09689].
- [86] D.I. Dunsky, A. Ghoshal, H. Murayama, Y. Sakakihara and G. White, *Gravitational Wave Gastronomy*, 2111.08750.
- [87] E.J. Chun and L. Velasco-Sevilla, Tracking down the route to the SM with inflation and gravitational waves, Phys. Rev. D 106 (2022) 035008 [2112.14483].
- [88] A. Afzal, W. Ahmed, M.U. Rehman and Q. Shafi, μ-hybrid Inflation, Gravitino Dark Matter and Stochastic Gravitational Wave Background from Cosmic Strings, 2202.07386.
- [89] W. Ahmed, M. Junaid, S. Nasri and U. Zubair, Constraining the Cosmic Strings Gravitational Wave Spectra in No Scale Inflation with Viable Gravitino Dark matter and Non Thermal Leptogenesis, 2202.06216.

- [90] G. Lazarides, R. Maji and Q. Shafi, Gravitational Waves from Quasi-stable Strings, 2203.11204.
- [91] J.C. Pati and A. Salam, Lepton Number as the Fourth Color, Phys. Rev. D 10 (1974) 275.
- [92] K.S. Babu and S. Khan, Minimal nonsupersymmetric SO(10) model: Gauge coupling unification, proton decay, and fermion masses, Phys. Rev. D 92 (2015) 075018
 [1507.06712].
- [93] J. Chakrabortty, R. Maji and S.F. King, Unification, Proton Decay and Topological Defects in non-SUSY GUTs with Thresholds, Phys. Rev. D 99 (2019) 095008 [1901.05867].
- [94] D. Meloni, T. Ohlsson and M. Pernow, Threshold effects in SO(10) models with one intermediate breaking scale, Eur. Phys. J. C 80 (2020) 840 [1911.11411].
- [95] D.R.T. Jones, The Two Loop β Function for a $G_1 \times G_2$ Gauge Theory, Phys. Rev. D 25 (1982) 581.
- [96] S. Weinberg, Effective gauge theories, Phys. Lett. B 91 (1980) 51.
- [97] L.J. Hall, Grand Unification of Effective Gauge Theories, Nucl. Phys. B 178 (1981) 75.
- [98] J. Chakrabortty, R. Maji, S.K. Patra, T. Srivastava and S. Mohanty, Roadmap of left-right models based on GUTs, Phys. Rev. D 97 (2018) 095010 [1711.11391].
- [99] SUPER-KAMIOKANDE collaboration, Search for proton decay via $p \rightarrow e^+\pi^0$ and $p \rightarrow \mu^+\pi^0$ with an enlarged fiducial volume in Super-Kamiokande I-IV, Phys. Rev. D **102** (2020) 112011 [2010.16098].
- [100] HYPER-KAMIOKANDE collaboration, Hyper-Kamiokande, in Prospects in Neutrino Physics, 4, 2019 [1904.10206].
- [101] SIMONS OBSERVATORY collaboration, The Simons Observatory: Science goals and forecasts, JCAP 02 (2019) 056 [1808.07445].
- [102] K. Abazajian et al., CMB-S4 Science Case, Reference Design, and Project Plan, 1907.04473.