Synthesis and Electrochemical Study of Multi-Phase, Multi-Species Ion Conductor Sodium β "-Alumina (BASE) + 20SDC Using a Vapor-Phase Process

Pooya Elahi, Jude A. Horsley, Taylor D. Sparks

Materials Science and Engineering, University of Utah, UT 84112, USA

Abstract

The recent emergence of multi-species multi-phase materials provides intriguing opportunities to maximize electrochemical performance in various electrochemical devices. This work summarizes the current understanding of the coupled transport reactions in multi-phase multi-species ionic conductors. We also provide experimental results of fabrication of multiphases $Na - \beta'' - alumina + 20 mol\%$ Scandia Doped Ceria (20SDC) as a simultaneous Na^+ and O^{2-} ion conductor by a cost-effective vapor phase process demonstrating higher conductivity achieve in a much shorter time, as compared to other published results. In this study, two-phase contiguous composites of $\alpha - Al_2O_3 + 20SDC$ are fabricated by conventional ceramic processing and sintering in air at 1400 °C, 1500 °C, and 1600 °C for 3 hours. The samples are heat-treated exposed to a Na_2O vapor source at different time lengths. The conversion mechanism involves coupled transport of sodium ions through newly formed $Na - \beta'' - alumina$ and oxygen ions through SDC. The experimental data are analyzed using diffraction and spectroscopy methods. The samples with finer grains show faster kinetics compared to coarse microstructures due to the presence of more extended triple-phase boundaries (TPB). As a result, the total conductivity of the multi-phase sample compared to that of pure 20SDC is improved by three times, while fabrication time is decreased by 60% comparing to $Na - \beta'' - alumina + YSZ$.

Keywords: Solid-state electrolytes, $Na - \beta'' - alumina$, 20*SDC*, multi-phase multi-species ionic conductors, sodium-ion batteries.

Introduction

The vast majority of solid-state ionic conductors studied in the literature are typically capable of single species transport only. For example, yttria-stabilized zirconia (YSZ) [1–3]; rareearth oxide-doped ceria [4–6] such as samaria-doped ceria (SDC), scandia-doped ceria (ScDC), or gadolinia-doped ceria (GDC); yttria-doped bismuth oxide (YDB) [7], and magnesium-doped lanthanum gallate (LSGM) [8,9] are all excellent oxygen ion conductors. Lithium lanthanum zirconium oxide (LLZO) and LiSICON are lithium superionic conductors [10]. Sodium beta and beta double prime alumina ($Na - \beta/\beta'' - alumina$, aka BASE or SBA) [11–14], Nafion [15,16], and NASICON [17,18] are excellent sodium ion conductors.

Another class of ionic conductors is single-phase materials that are nonetheless capable of multi-species ionic conduction. For instance, it has been shown that the addition of rare earth oxides as a dopant to alkaline earth zirconates, as well as cerates, will result in protonic $[H^+]$, hole $[h^\bullet]$, and oxygen $[O^{2-}]$ ionic conductivity in a single-phase material. Mixed Ionic and Electronic Conductors (MIECs) are other examples of a single-phase but multi-species conductor. MIECs simultaneously accommodate both ionic conductivity alongside electronic transport, making them a good candidate for membrane reactors in active electrochemical devices such as solid-state batteries, fuel cells, and electrochemical sensors [19–22]. Enhancement in electronic conductivity is common for these materials. Theoretically and experimentally, the local equilibrium thermodynamics implies that higher electronic concentration ([e'] and $[h^\bullet]$) decreases the permeate species' local chemical potential. The small but immensely effective higher electronic conductivity will be favorable for preventing electrolyte degradation, such as delamination of the electrolyte adjacent to the oxygen electrode in solid oxide electrolyzer cells (SOECs) [23–28]. Yttrium-doped barium zirconate ($Y - BaZrO_3$) and gadolinium-doped barium cerate (Gd -

 $BaCeO_3$) are examples of single-phase but multi-species ionic conductor materials where proton [H^+], oxygen [O^{2-}], and electronic defects [h^{\bullet}] are the mobile species [29,30].

Although the multi-species transport of charged species is provided, it is not thermodynamically possible to tune the total conductivity for all species simultaneously. For instance, enhancing protonic conductivity through addition of H_2O content in the atmosphere simultaneously decreases the oxygen ion conductivity and electronic defects transport [31]. Such perovskites of the general type Z-doped ABO_3 , when Z is a lower valence ion substituting $B^{3+,4+}$ sites, can exhibit a dual electrochemical performance affected by operating conditions. In the dry air (absence of water-vapor), the facile rotation of corner-sharing oxygen octahedra exhibited by perovskite structures enables superior oxygen and electronic transport [19,20]. However, if heated in air in the presence of H_2O , the structure absorbs H_2O molecules into the lattice, and it becomes a proton conductor [32,33].

An emerging third class of ionic conductors has been recently established where a composite consisting of multiple phases is able to accomplish uncoupled simultaneous multispecies ionic conduction. A notable example of such composite is the mixture of $Na - \beta'' - alumina + YSZ$ [34], where oxygen ion conduction transpires in the YSZ phase while sodium ion conduction occurs in the BASE phase. The conductivity, alongside other materials properties of the composite, can be tuned by altering the ratio and distribution of the different phases [35]. While it is expected that the conductivity of a composite would underperform that of a single-phase material, this is not necessarily true as it depends on the sign of the Onsager transport coefficients in non-equilibrium linear thermodynamics [36–38]. Moreover, there could be other benefits such as an increased number of mobile species for enhanced electrochemical performance and strengthening, which was observed for other systems such as $Na - \beta'' - alumina + YSZ$ composites [39–43].

While there has been growing interest in development of new multi-species multi-phase ionic conductors, there are significant unanswered problems with these materials. For example, in the vapor phase conversion of $Na - \beta'' - alumina + 3$ or 8YSZ, 3YSZ resulted in better mechanical properties compared to 8YSZ. However, 3YSZ shows significantly lower ionic conductivity compared to 8YSZ, thus longer conversion times. On the other hand, 8YSZ results in larger grain size, which decreases the TPBs, therefore, increasing the conversion time, and limiting the homogeneity and contiguity of the composite resulting in $\alpha - Al_2O_3$ remnant [44].

In this work we attempted to bypass currents issues with the vapor phase conversion of *BASE* + *YSZ* phases such as long conversion time in an energy-intensive process, destabilization of the YSZ due to the unwanted transformation of fluorite to tetragonal and monoclinic phases during conversion, and poor mechanical properties. We show the possibilities of fabrication of a dual-phase, dual-species intermediate-temperature ionic conductor consisting of the two contiguous mixtures of $Na - \beta'' - alumina$ and 20 *mol*% samaria-doped ceria (20*SDC*) as sodium and oxygen ion conductors, respectively. In our study, improved mechanical properties for the converted sample are achieved, while the conversion time is decreased by almost 60%, and total conductivity of the composite increased comparing to other published data. Hence, two goals of this work achieved: 1) the fast fabrication of BASE and 2) fabrication of a sodium and oxygen ionic conductor using a composite ionic conductor to create the potential for designing unprecedented electrochemical cells with self-dependent multi-species transport through the electrolyte. Fabricated electrolyte was characterized physically and electrochemically using diffraction, electron microscopy, and spectroscopy techniques. This process showed the faster

conversion time while the total conductivity of the sample was enhanced compared to that of pure 20*SDC* and previous published data on BASE+3YSZ.

Experimental

A contiguous mixture of $\alpha - Al_2O_3$ (Baikowki) and 20 *mol*% samaria-doped ceria (20*SDC*) (Fuelcellmaterials) powder was wet-milled in a weight ratio of 7:3 in ethanol (200 proof) at 300 rpm for 10 hours using a planetary milling machine (Fritsch Pulverisette). After drying the slurry overnight at room temperature, powders were collected and sieved #70 (ASTM E11). The mixed powder was pelletized using a uniaxial press (Carver) at 110 *MPa* followed by cold isostatic pressure at 220 *MPa*. The pellets were sintered at 1400 °*C*, 1500 °*C*, 1600 °*C*, for 3 hours in air using a chamber furnace (Carbolite Gero). The density measurement was carried out using the gas pycnometry method (Ultrapyc Anton Paar) using helium as the gas medium. The samples with relative density of $D_{rel} > 95\%$ were collected to continue the conversion process The sintered pellets were placed in an alumina crucible loosely packed with $Na - \beta'' - alumina$ powder covered with the lid. The $Na - \beta'' - alumina$ powder was prepared using the zeta method can be found elsewhere [45], containing ~8.85 *wt*% Na_2O , 90.4 *wt*% Al_2O_3 , and 0.75 *wt*% Li_2O [46]. The covered crucible was placed in a furnace for heat treatment at 1250 °*C* for different durations with intervals of 5 hours.

After the conversion, samples were cut using a high precision diamond saw (Allied High Tech) fine polished to 200 nm (Buehler) and thermally etched in the air at 1100 °C for 1 hour. The microstructure of samples was investigated using cross-sectional SEM techniques and elemental mapping of the samples using EDS (FEI Quanta 600 FEG). The grain size was measured using the mean linear intercept method using ImageJ [47]. X-ray diffraction (Bruker D2 Phaser) with $Cu, K\alpha = 1.5406$ Å, $2\theta = 10$ to 80 degree was carried out before and after the conversion

to ensure the successful conversion throughout the bulk sample. The diffraction pattern peaks were obtained from 10 to 80 2 θ degree, and indicating the presence of $\alpha - Al_2O_3$ and 20*SDC* without the presence of any secondary phase or contaminations after sintering the pellets. Rietveld refinement was conducted using full pattern Rietveld method based on least-squares refinement using GSAS-II software [48]. Porous Platinum electrodes (Heraeus) were screen printed symmetrically on both sides of the samples (~10 μ m) and fired at 950 °C for 1*h*. The Electrochemical Impedance Spectroscopy (EIS) (Solartron - Impedance/Gain-Phaser Analyzer SI 1260 & Electrochemical interface SI 1287) was performed on converted samples and pure 20*SDC* with a frequency range of 1 *MHz* to 1 *Hz*, with 10 *mV* amplitude from 200 °C to 800 °C. The exact temperature of the sample was monitored using a *K*-type thermocouple (Omega) and a Keithley 2000 meter.

Results and Discussion

Figure 1 shows the conversion thickness of the samples versus exposure time to Na_2O source. The samples with finer microstructure exhibit higher conversion thickness at the same time as that of coarse-grained structures, which is consistent with the theoretical model presented by Parthasarathy [49]. Thus, finer grains facilitated the conversion process. The conversion time is considered as the dwell time once the conversion temperature is achieved inside the furnace (1250 °*C*). Therefore, this should be why extrapolation of the polynomial fit to the data does not occur at t = 0 h. Due to the high partial vapor pressure of the Na_2O , before reaching 1250 °*C*, some sodium oxide vapor was provided inside the covered crucible, which made the reaction propagate forward. The conversion of the samples can be explained in two steps. In step one, a thin layer of $Na - \beta'' - alumina$ formed on the pellet's surface (initiated below 1250 °*C*), and later at sufficiently high temperatures, O^{2-} conduction occurs through 20*SDC* at the three-phase

boundaries (TPB). Since TPB's length is inversely proportional to the grain size, a decrease in grain size (d) results in longer TPB, shorter diffusion distance, and, subsequently, higher conversion thickness.

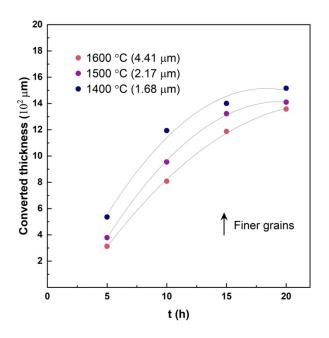


Figure 1. Converted thickness as a function of the dwell time with the polynomial fit at 1250 °*C, for samples sintered at* 1400 °*C,* 1500 °*C, and* 1600 °*C, with the average grain size of* 1.68, 2.17, *and* 4.41, *respectively.*

Figures 2 (a) and 2 (b) show the XRD patterns of the as-sintered sample before conversion $(Al_2O_3 + 20SDC)$ and fully converted sample $(Na - \beta'' - alumina + 20SDC)$. Figure 2 (a) shows the XRD pattern of the as-sintered sample at 1600 °C for 3 hours. The 20SDC crystal structure has a cubic crystal structure of CeO_2 and Miller indices of the first six peaks are (111), (200), (220), (311), (222), (400), and (331). However, CeO_2 peaks are slightly shifted to the left due to the presence of 20 mol% of Sm_2O_3 akin to $Sm_{0.2}Ce_{0.8}O_{1.9}$ in the crystallography open database (COD 4343142) [50]. The lattice parameter of the 20SDC was calculated to be 5.4745 Å which is a good agreement with previous studies [51]. Crystallite size was reported to be 13.82 nm, using Scherrer's equation. The $\alpha - Al_2O_3$ phase is characterized as a hexagonal crystal structure (COD 1010914). The first six peaks are labeled as (012), (104), (110), (113), (024),

and (116). The lattice parameter is a = b = 4.7514 Å and C = 12.9621 Å. Figure 2 (b) shows the presence of the $Na - \beta'' - alumina$ (COD 1529826) and 20*SDC* as labeled. 20*SDC* doesn't show any significant change in lattice parameters and peaks positions. The lattice parameter of $Na - \beta'' - alumina$ is a = b = 5.6122 Å and c = 33.7518 Å. Comparing the before and after conversion XRD pattern, the prominent corundum peaks have been eliminated and replaced by $Na - \beta'' - alumina$ peaks, which indicates the complete conversion of the Al_2O_3 to β'' -alumina and formation of a contiguous dual-phase.

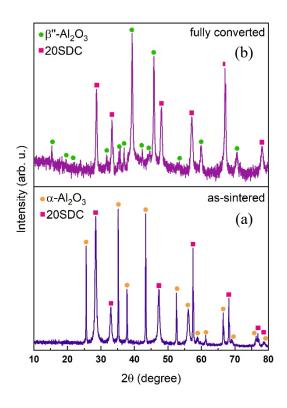


Figure 2. XRD pattern of the samples, (a) before and(b) after full conversion.

Figure 3 represents the SEM micrographs of the $Al_2O_3 + 20SDC$ partially converted samples to $Na - \beta'' - alumina + 20SDC$ after 5 hours of heat treatment at 1250 °C. Figure 3 (a) shows the cross-sectional SEM of partially converted samples after 5 hours at 1250 °C. The converted thickness measured ~350 μm . Region A shows the converted $Al_2O_3 + 20SDC$ to $Na - \beta'' - Al_2O_3$, while region B is the pristine, dense unconverted $Al_2O_3 + 20SDC$ region. From the SEM investigated cross-section, the conversion took place from the surface through the

sample bulk by forming $Na - \beta'' - alumina + 20SDC$ toward the interface band.




Figure 3. Cross-sectional SEM micrograph of the partially converted sample at 1250 °C for 5 hours, including (a) the converted region, interface band, and pristine sample bulk and (b) the converted edge at the high magnification. The conversion thickness is \sim 350 µm.

Figure 3 (b) exhibits the microstructure of the converted region of the sample. The change in the shape of the grains indicates the formation of the new phase at the surface compared to the bulk of the sample at the central region. According to the phase diagram of $Na_2O - Al_2O_3$, the conversion temperature could be chosen in a reasonably broad range from ~1200 °C to 1500 °C.

In the current work, $T = 1250 \,^{\circ}C$ was chosen as the heat treatment temperature to avoid any liquid phase formation possibly close to the eutectic reaction occurring around ~1550 $^{\circ}C$, to optimize the kinetics and thermodynamics of the reactions to minimum loss of Na_2O from the packing powder during the vapor phase conversion while conversion reaction propagates. The interface propagation happens in a fairly heterogenous manner. The conversion interface exhibits some microstructural defects while the reaction between Al_2O_3 and Na_2O gas takes place, which results in a significant volume change.

The sample sintered at 1600 °C shows a high relative density (> 95%) with few pores confined at the 3 – and 4 –grain boundaries as well as pores trapped in the grains. The presence of trapped pores probably happened by grain boundaries that swept past pores during the sintering and microstructure evolution. However, the converted region "A" has some porosity. The origin of the newly formed pores in the converted region is attributed to significant volume change while Al_2O_3 is exposed to Na_2O to form $Na - \beta$ " – alumina. Figure 3 (b) shows a higher magnification of the converted region.

Figure 4 represents the SEM micrograph of fully converted samples. The darker grains are $Na - \beta'' - alumina$ and the lighter grains are 20*SDC* grains. The micrograph of the analyzed region shows the formation of the typical prismatic $Na - \beta'' - alumina$ grains at the expense of the Al_2O_3 particles and the formation of some voids as a common occurrence.




Figure 4. SEM micrograph of the converted structure after thermal etching at 100 °C below sintering temperature, for 1 hour. The prismatic shape of $Na - \beta'' - alumina$ with the presence of dispersed 20SDC can be observed. Due to the volume change after the conversion of Al_2O_3 to $Na - \beta'' - alumina$, a number of pores are present in the micrograph.

Figure 5 (a-d) demonstrates the 2*D* elemental mapping of $5x5 \mu m$ converted area, which endorses the formation of the $Na - \beta'' - alumina$ as a complementary technique to characterize the presence of sodium in the structure.




Figure 5. (a) SEM micrograph of the investigated area, and 2D elemental mapping of the converted cross-section for (b) cerium, (c) sodium, (d) aluminum. The homogenous sodium distribution ensured the samples' full conversion without residual Al_2O_3 .

Figure 6 shows Electrochemical Impedance Spectroscopy (EIS) spectra of the converted samples after full conversion. The data was obtained from 1MHz to 1Hz. Figure 6 (a) shows the full EIS spectra in the low-temperature regime (200 °C to 300 °C), and figure 6 (b) corresponds to the high-frequency regime at the same temperature range. Figure 6 (c) shows the full EIS spectra in the high-temperature regime (540 °C to 570 °C), and figure 6 (d) corresponds to the high-frequency regime at the same temperatures. The EIS conditions such as electrode material, sintering temperature, sample thickness, and testing environment were constant for all samples. It has been proven that a significant effect resulting from inductive load from the leads and instrument contributes to the EIS data, especially at a high-frequency regime. Therefore, it is crucial to subtract the inductive load effect from the obtained data to eliminate the effect of

instrumentation and leads [52]. This inductance appears as an imaginary part of the impedance data in the positive direction of the imaginary part of the impedance axis. Notably, there is a non-considerable dependence of inductance on temperature, unlike the sample's behavior.

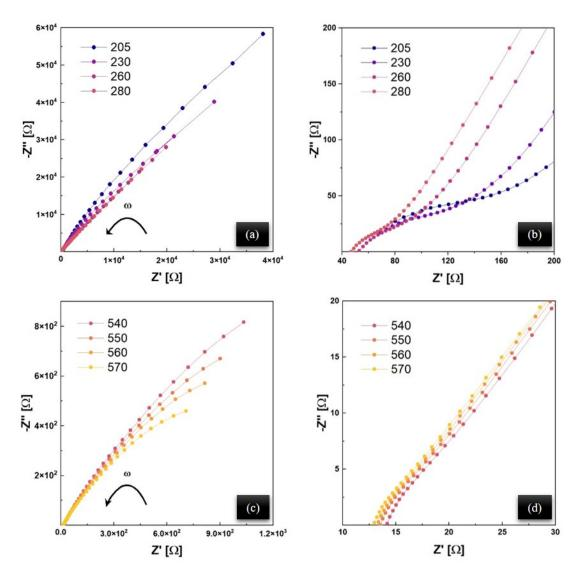


Figure 6. EIS spectra of the low and high-temperature regime of converted samples in (a & c) frequency range from 1MHz to 1Hz, and (b & d) enlarged high-frequency regime. Arrow indicates the direction of increase in angular frequency.

The extrapolation of the data to the x-axis (Z' real part of complex impedance) was considered as measured. Figure 7 shows the Arrhenius plot of the total conductivity. The data points were fit to the conductivity equation

$$\sigma = \left(\frac{\sigma_0}{T}\right) \exp\left(-\frac{E_a}{k_B T}\right)$$

where σ_0 is the pre-exponential factor in *S*. cm^{-1} . *K*, T is the temperature in *K*, E_a is the activation energy, and κ_B is the Boltzmann constant. The values of activation energy and pre-exponential factor have been obtained from the linear fits to the data presented in Figure 7 and calculated to be $E_a = 0.23 \ eV$, and $\sigma_0 = 221.4 \ S. cm^{-1}$. *K* for composite $Na - \beta'' - alumina + 20SDC$ and $E_a = 0.68 \ eV$, and $\sigma_0 = 80,017.45 \ S. cm^{-1}$. *K* for pure 20SDC. The measured and calculated activation energy for pure 20SDC as the reference is in good agreement with Mansilla et al. [53], where they reported $E_a = 0.6 \ eV$.

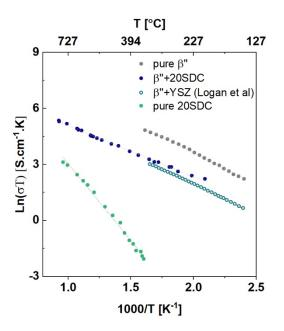


Figure 7. Arrhenius plot of the measured conductivity on fully converted and pure 20SDC samples.

Microstructure plays a crucial role in conductivity measurements. Fine-grained structures result in lower conductivity owing to resistance associated with lower transport and higher scattering of charged species at the grain boundaries. Coarse-grained structures, however, typically result in higher conductivity. In other words, grains are less resistive in comparison with grain boundaries. The equivalent circuit for a two-phase, two species ionic conductor was suggested based on the resistance and capacitance of each phase and electrode effect. The electrode resistance and capacitance contribute to low-frequency data. At intermediate frequencies, the electrode effect fades away. At sufficiently high frequency, the capacitance of the phases SDC and β '' is shorted as typical behavior of ionic conductors. Hence, as presented in figure 8 (a) the equivalent circuit will be simplified as illustrated in figure 8 (b).

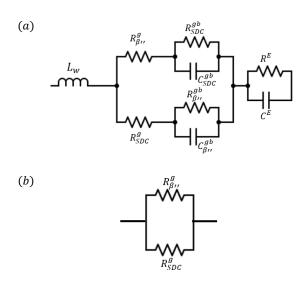


Figure 8. Suggested equivalent circuit describing transport through $Na - \beta'' - alumina + 20SDC composite.$ At high frequencies after subtraction of induction load, the equivalent circuit will behave as (b), where L_w is the lead induction and $R_i^g, R_i^{gb}, C_i^g, C_i^{gb}$ are the grain resistance, the grain boundary resistance, grain boundary capacitance in phase i, respectively. R^E and C^E represent the electrode resistance and electrode capacitance.

At high frequency regime, grain and grain boundary capacitances are shorted. Also, the electrode parameters (R^E , C^E) are not reflected in high frequency regime. Therefore, after subtraction of induction load from the data, at high frequency intercepts, measured resistance can be given by

$$R_{high\,freq.} = \frac{R_{SDC}^g R_{\beta''}^g}{R_{SDC}^g + R_{\beta''}^g}$$

 $Na - \beta'' - alumina$ and 20SDC both are well-known intermediate-temperature ionic conductors, however at lower temperatures $R_{\beta''}^g < R_{SDC}^g$ and at higher temperatures $R_{\beta''}^g > R_{SDC}^g$.

Therefore, the higher conductivity of the $Na - \beta'' - alumina$ especially at lower temperatures contributed to the increase in total conductivity of the dual-phase sample and caused an increase in total conductivity compared to the pure 20*SDC* sample, as data presented in figure 7.

In the current study, the conductivity behavior of the sample was found to be linear in the Arrhenius plot, which is attributed to the convolution of both phases' conductivity at lower temperatures. In future work, authors will directly add Li_2O , and MgO to basic starting mixture to increase the total conductivity of converted samples to introduce more Na^+ ions into the conduction planes, using higher Na_2O content and larger grain size, at the expense of the higher conversion time to remove the trace of alumina and make pure $Na - \beta'' - alumina$.

Summary

In the present work, dual-phase, dual-species (sodium and oxygen ions) ionic conductors were fabricated by vapor phase conversion. Two-phase composites consist of Al_2O_3 and 20SDC were mixed as a contiguous mixture and were exposed to Na_2O source. Samples with the thickness of 1.2 mm after about 10 hours could be converted to $Na - \beta'' - alumina + 20SDC$. There was no sign of reaction between 20SDC and Na_2O and 20SDC remained the same throughout the conversion process as investigated by X-ray diffraction. The microstructure characterization showed that although samples sintered at lower temperatures, had finer grains, and consequently faster conversion times, lowering the sintering temperature resulted in lower conductivity for the converted sample due to the higher ion scattering at the extended TPBs and grain boundaries. The conductivity measurement carried out using EIS indicated the increase in total conductivity compared to pure 20SDC and previous works using YSZ. Provided that one makes two electrodes with different chemical potential of sodium and oxygen ions, the novel multi-phase, multi-species ionic conductor $Na - \beta'' - alumina + 20SDC$ could be used as a novel solid-state electrolyte

for active electrochemical devices such as fuel cells and pumps and sensors which suffice simultaneous transport of multi-species, thus high and tunable properties such as ionic and electronic conductivity while enhancing mechanical, thermal and performances. The use of 20*SDC* decreased the conversion time by almost 60% while providing higher oxygen ion conductivity and better mechanical properties.

References:

- J.B. Goodenough, Oxide-ion electrolytes, Annu. Rev. Mater. Res. 33 (2003) 91–128. https://doi.org/10.1146/annurev.matsci.33.022802.091651.
- S. (Rob) Hui, J. Roller, S. Yick, X. Zhang, C. Decès-Petit, Y. Xie, R. Maric, D. Ghosh, A brief review of the ionic conductivity enhancement for selected oxide electrolytes, J.
 Power Sources. 172 (2007) 493–502. https://doi.org/10.1016/J.JPOWSOUR.2007.07.071.
- X.J. Chen, K.A. Khor, S.H. Chan, L.G. Yu, Influence of microstructure on the ionic conductivity of yttria-stabilized zirconia electrolyte, Mater. Sci. Eng. A. 335 (2002) 246–252. https://doi.org/10.1016/S0921-5093(01)01935-9.
- B.G. Herman, K. Klier, G.W. Simmons, B.P. Finn, J.B. Bulko, T.P. Kobylinski, J. Catal,
 S. Jae Hong, K. Mehta, A. V Virkar, Effect of Microstructure and Composition on Ionic
 Conductivity of Rare-Earth Oxide-Doped Ceria, Electrochemical Society, 1998.
- [5] B. Balazs, R.S. Glass, SOLID STATE IONICS ac impedance studies of rare earth oxide doped ceria, 1995.
- S. Anirban, A. Dutta, Revisiting ionic conductivity of rare earth doped ceria: Dependency on different factors, Int. J. Hydrogen Energy. 45 (2020) 25139–25166.
 https://doi.org/10.1016/j.ijhydene.2020.06.119.

- [7] N.M. Sammes, G.A. Tompsett, H. Näfe, F. Aldinger, Bismuth based oxide electrolytes structure and ionic conductivity, J. Eur. Ceram. Soc. 19 (1999) 1801–1826. https://doi.org/10.1016/S0955-2219(99)00009-6.
- [8] M. Morales, J.J. Roa, J. Tartaj, M. Segarra, A review of doped lanthanum gallates as electrolytes for intermediate temperature solid oxides fuel cells: From materials processing to electrical and thermo-mechanical properties, J. Eur. Ceram. Soc. 36 (2016) 1–16. https://doi.org/10.1016/j.jeurceramsoc.2015.09.025.
- K. Huang, J.B. Goodenough, A solid oxide fuel cell based on Sr- and Mg-doped LaGaO3 electrolyte: the role of a rare-earth oxide buffer, J. Alloys Compd. 303–304 (2000) 454–464. https://doi.org/10.1016/S0925-8388(00)00626-5.
- F. Zheng, M. Kotobuki, S. Song, M.O. Lai, L. Lu, Review on solid electrolytes for all-solid-state lithium-ion batteries, J. Power Sources. 389 (2018) 198–213. https://doi.org/10.1016/J.JPOWSOUR.2018.04.022.
- [11] S.P. Butee, K.R. Kambale, M. Firodiya, Processing and Application of Ceramics 10, (2016) 67–72. https://doi.org/10.2298/PAC1602067B.
- [12] G.E. Youngblood, R.S. Gordon, Texture-conductivity relationships in polycrystalline
 lithia-stabilized β"-alumina, Ceramurg. Int. 4 (1978) 93–98. https://doi.org/10.1016/0390 5519(78)90091-1.
- X. Lu, G. Xia, J.P. Lemmon, Z. Yang, Advanced materials for sodium-beta alumina batteries: Status, challenges and perspectives, J. Power Sources. 195 (2010) 2431–2442. https://doi.org/10.1016/j.jpowsour.2009.11.120.
- [14] B. Dunn, G.C. Farrington, J.O. Thomas, Frontiers in β"-Alumina Research, MRS Bull. 14
 (1989) 22–30. https://doi.org/10.1557/S0883769400061704.

- Y. Sone, P. Ekdunge, D. Simonsson, Proton Conductivity of Nafion 117 as Measured by a Four-Electrode AC Impedance Method, J. Electrochem. Soc. 143 (1996) 1254–1259. https://doi.org/10.1149/1.1836625/XML.
- [16] C. Heitner-Wirguin, Recent advances in perfluorinated ionomer membranes: structure, properties and applications, J. Memb. Sci. 120 (1996) 1–33. https://doi.org/10.1016/0376-7388(96)00155-X.
- Z. Jian, Y.-S. Hu, X. Ji, W. Chen, Z. Jian, W. Chen, X. Ji, Y.-S. Hu, NASICON-Structured Materials for Energy Storage, Adv. Mater. 29 (2017) 1601925.
 https://doi.org/10.1002/ADMA.201601925.
- [18] J.W. Fergus, Ion transport in sodium ion conducting solid electrolytes, Solid State Ionics.
 227 (2012) 102–112. https://doi.org/10.1016/J.SSI.2012.09.019.
- [19] M. Papac, V. Stevanović, A. Zakutayev, R. OHayre, Triple ionic–electronic conducting oxides for next-generation electrochemical devices, (n.d.). https://doi.org/10.1038/s41563-020-00854-8.
- [20] S. Tao, J.T.S. Irvine, Discovery and characterization of novel oxide anodes for solid oxide fuel cells, Chem. Rec. 4 (2004) 83–95. https://doi.org/10.1002/TCR.20003.
- [21] C. Sun, R. Hui, J. Roller, Cathode materials for solid oxide fuel cells: a review, J. Solid State Electrochem. 14 (2010) 1125–1144. https://doi.org/10.1007/s10008-009-0932-0.
- [22] A.A. Plazaola, A. Cruellas Labella, Y. Liu, N.B. Porras, D.A. Pacheco Tanaka, M. Van, S. Annaland, F. Gallucci, Mixed Ionic-Electronic Conducting Membranes (MIEC) for Their Application in Membrane Reactors: A Review, (n.d.). https://doi.org/10.3390/pr7030128.
- [23] A. V. Virkar, Mechanism of oxygen electrode delamination in solid oxide electrolyzer cells, Int. J. Hydrogen Energy. 35 (2010) 9527–9543.

https://doi.org/10.1016/j.ijhydene.2010.06.058.

- [24] H.-T. Lim, A. V. Virkar, Electrochemical Degradation of Fuel Cells: Effect of Electrolyte Composition, ECS Trans. 25 (2019) 447–456. https://doi.org/10.1149/1.3205554/XML.
- [25] M.S. Sohal, J.E. O'Brien, C.M. Stoots, V.I. Sharma, B. Yildiz, A. Virkar, Degradation issues in solid oxide cells during high temperature electrolysis, J. Fuel Cell Sci. Technol. 9 (2012). https://doi.org/10.1115/1.4003787.
- [26] M.A. Laguna-Bercero, R. Campana, A. Larrea, J.A. Kilner, V.M. Orera, Electrolyte degradation in anode supported microtubular yttria stabilized zirconia-based solid oxide steam electrolysis cells at high voltages of operation, J. Power Sources. 196 (2011) 8942– 8947. https://doi.org/10.1016/j.jpowsour.2011.01.015.
- [27] L. Zhang, L. Zhu, A. V. Virkar, Modeling of Oxygen Chemical Potential Distribution in Solid Oxide Electrolyzer Cells, J. Electrochem. Soc. 166 (2019) F1275–F1283. https://doi.org/10.1149/2.0121916jes.
- [28] S.Y. Bae, J.Y. Park, H.T. Lim, Investigation of Electronic Transport Property and Durability of BCY-BZY Electrolyte Cells Using Embedded Probes, Electrochim. Acta.
 236 (2017) 399–407. https://doi.org/10.1016/j.electacta.2017.03.151.
- [29] H. Dai, H. Kou, H. Wang, L. Bi, Electrochemical performance of protonic ceramic fuel cells with stable BaZrO3-based electrolyte: A mini-review, Electrochem. Commun. 96 (2018) 11–15. https://doi.org/10.1016/J.ELECOM.2018.09.001.
- [30] Y. Guo, Y. Lin, R. Ran, Z. Shao, Zirconium doping effect on the performance of protonconducting BaZryCe0.8−yY0.2O3−δ (0.0 ≤ y ≤ 0.8) for fuel cell applications, J. Power Sources. 193 (2009) 400–407. https://doi.org/10.1016/J.JPOWSOUR.2009.03.044.
- [31] A. V. Virkar, (Invited) Multi-Species Electrochemical Transport through Multi-Phase

Materials, Meet. Abstr. MA2017-02 (2017) 1685-1685.

http://ma.ecsdl.org/content/MA2017-

02/39/1685.abstract?utm_source=TrendMD&utm_medium=cpc&utm_campaign=ECS_M eeting Abstracts TrendMD 0 (accessed May 20, 2019).

- [32] H. Iwahara, H. Uchida, N. Maeda, Studies on solid electrolyte gas cells with high-temperature-type proton conductor and oxide ion conductor, Solid State Ionics. 11 (1983)
 109–115. https://doi.org/10.1016/0167-2738(83)90047-4.
- [33] H. Iwahara, High temperature proton conducting oxides and their applications to solid electrolyte fuel cells and steam electrolyzer for hydrogen production, Solid State Ionics. 28–30 (1988) 573–578. https://doi.org/10.1016/S0167-2738(88)80104-8.
- [34] T.D. Sparks, L. Ghadbeigi, Anisotropic properties of Na-β"-alumina + YSZ composite synthesized by vapor phase method, J. Mater. Res. 33 (2018) 81–89.
 https://doi.org/10.1557/JMR.2017.436.
- [35] A. V. Virkar, Transport of H2, O2 and H2O through single-phase, two-phase and multiphase mixed proton, oxygen ion, and electron hole conductors, Solid State Ionics. 140 (2001) 275–283. https://doi.org/10.1016/S0167-2738(01)00817-7.
- [36] D. Kondepudi, I. Prigogine, Modern thermodynamics: from heat engines to dissipative structures, John Wiley & Sons, 2014.
- [37] L. Onsager, Reciprocal Relations in Irreversible Processes. II., Phys. Rev. 38 (1931) 2265.
 https://doi.org/10.1103/PhysRev.38.2265.
- [38] R. Haas, R.B. Lindsay, Thermodynamics of irreversible processes, Phys. Today. 24 (1971) 50.
- [39] Ceramic bodies having a plurality of stress zones, (1985).

- [40] A. V. VIRKAR, J.L. HUANG, R.A. CUTLER, Strengthening of Oxide Ceramics by Transformation-Induced Stress, J. Am. Ceram. Soc. 70 (1987) 164–170. https://doi.org/10.1111/J.1151-2916.1987.TB04952.X.
- [41] A. V. Virkar, Determination of Residual Stress Profile Using a Strain Gage Technique, J. Am. Ceram. Soc. 73 (1990) 2100–2102. https://doi.org/10.1111/J.1151-2916.1990.TB05276.X.
- [42] L. Ghadbeigi, Z. Liu, T.D. Sparks, A. V. Virkar, Synthesis of Ion Conducting Sodium
 Zirconium Gallate + Yttria-Stabilized Zirconia by a Vapor Phase Process, J. Electrochem.
 Soc. 163 (2016) A1560–A1565. https://doi.org/10.1149/2.0501608jes.
- [43] P. Parthasarathy, A. V. Virkar, Vapor Phase Conversion of α-Alumina + Zirconia
 Composites into Sodium Ion Conducting Na-β["] -Alumina + Zirconia Solid Electrolytes, J.
 Electrochem. Soc. 160 (2013) A2268–A2280. https://doi.org/10.1149/2.095311jes.
- [44] S.C. Ligon, G. Blugan, M.C. Bay, C. Battaglia, M.V.F. Heinz, T. Graule, Performance analysis of Na-β"-Al2O3/YSZ solid electrolytes produced by conventional sintering and by vapor conversion of α-Al2O3/YSZ, Solid State Ionics. 345 (2020) 115169. https://doi.org/10.1016/J.SSI.2019.115169.
- [45] M.L. Miller, B.J. McEntire, G.R. Miller, R.S. Gordon, Prepilot process for the fabrication of polycrystalline BETA''-alumina electrolyte tubing, Am. Ceram. Soc. Bull.; (United States). 58:5 (1979). https://doi.org/10.2172/958104.
- [46] A. V Virkar, G.R. Miller, R.S. Gordon, Resistivity-Microstructure Relations in Lithia-Stabilized Polycr yst alline P " - Alumina, (n.d.) 250–252.
- [47] C.A. Schneider, W.S. Rasband, K.W. Eliceiri, NIH Image to ImageJ: 25 years of image analysis, Nat. Methods. 9 (2012) 671–675. https://doi.org/10.1038/nmeth.2089.

- [48] B.H. Toby, R.B. Von Dreele, GSAS-II: the genesis of a modern open-source all purpose crystallography software package, Urn:Issn:0021-8898. 46 (2013) 544–549. https://doi.org/10.1107/S0021889813003531.
- [49] P. Parthasarathy, A. V. Virkar, Vapor Phase Conversion of α-Alumina + Zirconia
 Composites into Sodium Ion Conducting Na-β " -Alumina + Zirconia Solid Electrolytes ,
 J. Electrochem. Soc. 160 (2013) A2268–A2280.
 https://doi.org/10.1149/2.095311JES/XML.
- [50] N. Yang, Y. Shi, S. Schweiger, E. Strelcov, A. Belianinov, V. Foglietti, P. Orgiani, G. Balestrino, S. V Kalinin, J.L. M Rupp, C. Aruta, T. Vergata, R. I-, Role of Associated Defects in Oxygen Ion Conduction and Surface Exchange Reaction for Epitaxial Samaria-Doped Ceria Thin Films as Catalytic Coatings, (2016). https://doi.org/10.1021/acsami.6b03909.
- [51] Y.P. Fu, S.B. Wen, C.H. Lu, Preparation and Characterization of Samaria-Doped Ceria Electrolyte Materials for Solid Oxide Fuel Cells, J. Am. Ceram. Soc. 91 (2008) 127–131. https://doi.org/10.1111/J.1551-2916.2007.01923.X.
- [52] L. Zhang, F. Liu, K. Brinkman, K.L. Reifsnider, A. V. Virkar, A study of gadolinia-doped ceria electrolyte by electrochemical impedance spectroscopy, J. Power Sources. 247
 (2014) 947–960. https://doi.org/10.1016/j.jpowsour.2013.09.036.
- [53] R. Rivera-Tinoco, C. Mansilla, C. Bouallou, Competitiveness of hydrogen production by High Temperature Electrolysis: Impact of the heat source and identification of key parameters to achieve low production costs, Energy Convers. Manag. 51 (2010) 2623– 2634. https://doi.org/10.1016/j.enconman.2010.05.028.