i-FlatCam: A 253 FPS, 91.49 µJ/Frame Ultra-Compact Intelligent Lensless Camera System for Real-Time and Efficient Eye Tracking in VR/AR

Yang Zhao¹, Ziyun Li², Haoran You¹, Yonggan Fu¹, Yongan Zhang¹, Chaojian Li¹, Cheng Wan¹,

Shang Wu¹, Xu Ouyang¹, Vivek Boominathan¹, Ashok Veeraraghavan¹, and Yingyan Lin^{1*}

¹Rice University, Houston, Texas, USA; ²Meta, Redmond, Washington, USA; ^{*}Corresponding author: yingyan.lin@rice.edu

Abstract

We present a first-of-its-kind ultra-compact intelligent camera system, dubbed *i*-FlatCam, including a lensless camera with a computational (Comp.) chip. It highlights (1) a predictthen-focus eye tracking pipeline for boosted efficiency without compromising the accuracy, (2) a unified compression scheme for single-chip processing and improved frame rate per second (FPS), and (3) dedicated intra-channel reuse design for depthwise convolutional layers (DW-CONV) to increase utilization. *i*-FlatCam demonstrates the first eye tracking pipeline with a lensless camera and achieves 3.16 degrees of accuracy, 253 FPS, 91.49 μ J/Frame, and 6.7mm×8.9mm×1.2mm camera form factor, paving the way for next-generation Augmented Reality (AR) and Virtual Reality (VR) devices.

The Proposed *i*-FlatCam System

Eye tracking is an essential human-machine interface modality in AR/VR, requiring stringent efficiency (e.g., >240 FPS and power consumption in milli-watts) and form factor to operate and be fitted in AR/VR glasses [1]. However, existing eye tracking systems are still an order of magnitude slower [2, 3] and require a large form factor due to their lens-based cameras (e.g., 10-20mm in thickness [4]). Hence, this work proposes, develops, and validates an ultra-compact lensless intelligent camera system, *i*-FlatCam (**Fig. 1**), consisting of (1) a lensless camera called FlatCam and (2) a Comp. chip for compact, real-time, and low-power eye tracking for VR/AR.

The FlatCam replaces the focal lens of lens-based cameras with a much thinner coded binary mask (<2mm, i.e., $5-10\times$ thinner than lens-based cameras), which encodes the incoming light instead of directly focusing it [4], and its encoded sensing measurements can be decoded [4] to reconstruct scene images.

The Comp. chip features a predict-then-focus pipeline that extracts ROIs of only 24% (average) the original images from near-eye cameras [5] for gaze estimation to reduce redundant computations and data movements. Additionally, the temporal correlation across frames is leveraged so that only 5% of the frames require ROIs adjustment over time. These reduce FLOPs of the eye tracking pipeline significantly be 69.49%. To further boosted efficiency, we adopt a unified compression scheme with heterogeneous dataflows for CONV/DW-CONV.

Chip Architecture. The Comp. chip (Fig. 2) consists of compression-aware modules, 64 PE lines, and memories for the weights and input/output feature maps (IFM/OFM). First, to enable single-chip processing, the weights of both CONV and point-wise (PW)-CONV are compressed via a compression scheme that unifies decomposition, pruning, and quantization, pruning 50% of weights for the gaze estimation model. Second, each PE_line performs 1D row-stationary operations and the 64 PE_lines adopt heterogeneous dataflows (Fig. 3) for CONV and DW-CONV to leverage inter- and intra-

channel data reuses, respectively, boosting the PE utilization for DW-CONV by 75-87.5%. Third, two levels of memories are adopted for the weights and IFM/OFM.

Unified Compression for Reduced Storage and Structure Sparsity. Fig. 4 shows the compression algorithm and its hardware supporting modules, enabling 45.7% fewer global buffer (GB) weight accesses and structurally skipped processing. First, weights are stacked as a tall-thin matrix and then decomposed into a small basis matrix (BM) and a large coefficient matrix (CM), with power-of-2 quantization and structure sparsification being enforced in CM. Hence, only a small BM and the non-zero rows of CM (in weight GB) with their run-length encoding indexes (in weight index SRAM) need to be stored, reducing gaze estimation storage by 22×. Second, the restore engine (RE) restores the weights from the BM and CM by using locally stored BM and a shift-and-add unit. Third, the structure sparsity in CM allows row-wise sparsity in CONV and channel-wise sparsity in PW-CONV to skip both corresponding computations and GB weight accesses, leveraging the 2× higher bandwidth for the IFM GB offered by our sequential-write-parallel-read (SWPR) IFM buffer design (Fig. 3, top-right) inserted between the IFM GB and PE lines.

Measurement Results

In *i*-FlatCam, the FlatCam's coded binary mask is fabricated in house while the Comp. chip is in 28nm HPC CMOS. **Fig. 5** illustrates the (1) Comp. chip's die photo, (2) performance summary, (3) fabricated mask, (4) FlatCam prototype, and (5) *i*-FlatCam's full system setup. FlatCam, i.e., *i*-FlatCam's camera, has a size of 6.7mm×8.9mm×1.2mm, where the mask is 1.2mm away from the sensor (an advantageous form factor).

Fig. 7 lists the measured eye tracking results on the industry-standard dataset OpenEDS [5] (see the models' structures in Fig. 6). In accuracy (Fig. 7, top-left), *i*-FlatCam achieves an average angular error of 3.16 degrees, matching the state-of-the-art (SOTA) winners in [5]; In efficiency, compared with the SOTA NN-based eye tracking work [2] and geometric algorithm-based work [3], *i*-FlatCam achieves the required real-time FPS (i.e., >240 FPS), one order of magnitude higher than [2, 3], together with its one order of smaller energy/frame. *i*-FlatCam's energy consumption, including both the FlatCam's sensor and Comp. chip, is 1.59 nJ/pixel, achieving a $2.73 \times$ energy saving over [3]; Compared with SOTA vision processors [7, 8], *i*-FlatCam delivers a higher energy efficiency of 0.29-18.9 TOPS/W, with both promising form factor and FPS for eye tracking in AR/VR.

References

- [1] C. Liu, et al. IEDM, 2019. [2] Y. Feng, et al. IEEE VR, 2022.
- [3] K. Bong, et al. VLSI, 2015. [4] M. Asif, et al. TCI, 2017.
- [5] P. Cristina, et al. Sensors, 2021.[6] I. Hong, et al. JSSC, 2016.
- [7] H. Mo, et al. *ISSCC*, 2021. [8] J. Zhang, et al. *VLSI*, 2019.

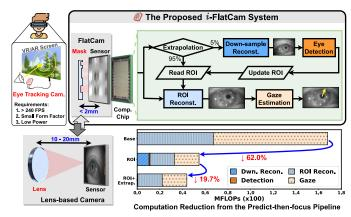


Fig. 1 *i*-FlatCam system with a predict-then-focus pipeline.

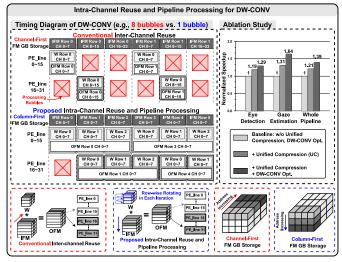


Fig. 3 The proposed intra-channel reuse with pipeline and reconfigurable feature map global buffer storage for DW-CONV.

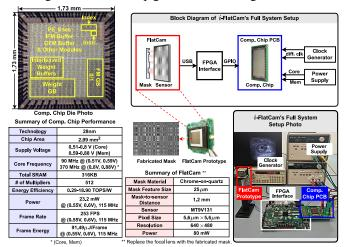


Fig. 5 The Comp. chip's die photo, performance summary, the fabricated mask, FlatCam prototype, and *i*-FlatCam's full system.



Fig. 6. The eye detection and gaze estimation model structure.

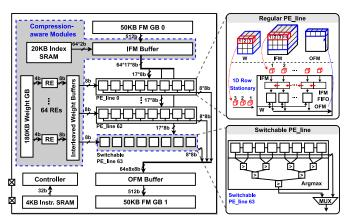


Fig. 2 The block diagram of *i*-FlatCam's Comp. chip.

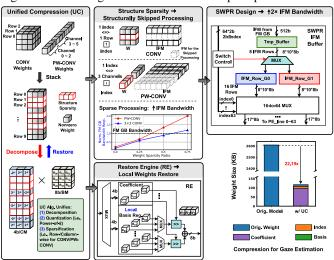
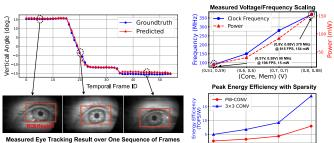


Fig. 4 *i*-FlatCam's unified compression and hardware support.



		This Work	EEE VR*22 [2]	VLS '15 [3]	SSCC'21 [7]	VLS '19 [8]
System		FlatCam + Processor	Processor	Lens Camera + Processor	Processor	Processor
Tasks		Eye Detection Gaze Estimation	Eye Segmentation Gaze Estimation	Pupil Detection Gaze Estimation	Image Classification	Image Classification
Algorithms		DNN (Eye Detection) DNN (Gaze Estimation)	DNN (Eye Segmentation) Regression (Gaze Estimation)	Geometric (Pupil Detection) Regression (Gaze Estimation)	DNN (Image Classification)	DNN (Image Classificatio
Process (nm)		28	Jetson Xavier	65	28	16
Core Area (mm^2)		2,99		11.29	1.9	2.4
Supply Voltage (V)		0.51-0.80 (Core) 0.59-0.88 (Mem)		2.5 (Sensor) 1.2 (Digital)	0.6-0.9	0.55-0.80
Frequency (MHz)		90-370		50	100-470	33-480
Memory (KB)		316		127	206	280.6
Bit Precision		4/8 (W), 8 (FM)		32 (Floating-point)	8	16
Support NN		Yes		No	Yes	Yes
# of Multipliers		512		N/A	864 (Accumulator)	252
Energy Efficiency (TOPS/W) ²		0.29-18.90 *	N/A	0.03	12.62	5.06
Resolution		640 × 400	640 × 400	320 × 240	224 × 224	224 × 224
Frame Rate (FPS)	Each Step	959-1025 (Reconstruction) 5837 (Eye Detection) 398 (Gaze Estimation) 1	N/A	N/A	40.4	91
	Average	253 '	30	30		
Processor Power		23.2 mW 1	10~30 W	< 10 mW	125.8 mW	16.3-364 mW
Processor Frame Energy (µJ/Frame)		91.49 '	N/A	< 333.33	3113.86	6020
Mask/Lens		Customized Mask	Lens	Lens	Lens	Lens
Mask/Lens-to-sensor Distance		1.2 mm	N/A	~10-20 mm	N/A	N/A
System Energy Consumption (nJ/pixel) ⁴		1.59	N/A	4.34	N/A	N/A

The performance is been wirefination of the second approximation in a cost (core), body (men), from c.
Each MAC compation is costing of the second approximation of the seco

Fig. 7 Measurement results and the comparison with prior works.