CompartOS: CHERI Compartmentalization for Embedded Systems

Hesham Almatary¹, Michael Dodson¹, Jessica Clarke¹, Peter Rugg¹, Ivan Gomes¹, Michal Podhradsky², Peter G. Neumann³, Simon W. Moore¹, and Robert N. M. Watson¹

¹University of Cambridge ²Galois, Inc. ³SRI International

Abstract

Existing high-end embedded systems face frequent security attacks. Software compartmentalization is one technique to limit the attacks' effects to the compromised compartment and not the entire system. Unfortunately, the existing state-of-the-art embedded hardware-software solutions do not work well to enforce software compartmentalization for high-end embedded systems. MPUs are not fine-grained and suffer from significant scalability limitations as they can only protect a small and fixed number of memory regions. On the other hand, MMUs suffer from non-determinism and coarse-grained protection.

This paper introduces CompartOS as a lightweight linkage-based compartmentalization model for high-end, complex, mainstream embedded systems. CompartOS builds on CHERI, a capability-based hardware architecture, to meet scalability, availability, compatibility, and fine-grained security goals.

Microbenchmarks show that CompartOS' protectiondomain crossing is 95% faster than MPU-based IPC. We applied the CompartOS model, with low effort, to complex existing systems, including TCP servers and a safetycritical automotive demo. CompartOS not only catches 10 out of 13 FreeRTOS-TCP published vulnerabilities that MPU-based protection (e.g., uVisor) cannot catch but can also recover from them. Further, our TCP throughput evaluations show that our CompartOS prototype is 52% faster than relevant MPU-based compartmentalization models (e.g., ACES), with a 15% overhead compared to an unprotected system. This comes at an FPGA's LUTs overhead of 10.4% to support CHERI for an unprotected baseline RISC-V processor, compared to 7.6% to support MPU, while CHERI only incurs 1.3% of the registers area overhead compared to 2% for MPU.

1. Introduction and Related Work

The inexorable need to add more features and leverage connectivity in embedded systems creates potential attack vectors [18, 19, 37, 12, 45, 31, 15, 35] in areas that were not subject to security concerns before. Individual's privacy could now be violated, cars and planes could crash, credit-card details could be stolen, and medical devices could critically malfunction, affecting vital lifeconcerning actions or leak sensitive patients' details. The prevalence of such devices creates large scale risks for the economy, national security, and the safety of large populations.

Embedded systems and Internet of Things (IoT) get more complex and feature-rich every day. While complexity increases, they tend to maintain the real-time requirements and determinism of previous generations. We are narrowing down the scope of systems we are targeting, to the mainstream, large, feature-rich systems that are unprotected and require some form of security to defend against unknown and future vulnerability-based software attacks. That is, we do not try to provide a security model or solution for small embedded systems that get created from scratch. To protect such systems from the inevitable vulnerabilities exploitable in the software, all protection models require some hardware support, such as privilege rings, Memory Protection Unit (MPU)s, TrustZone [49], or Memory Managment Unit (MMU)s. However, there is currently a gap in hardwaresoftware security for targeted embedded applications; the M-class-like processors [50] with MPU and TrustZone are too small and inadequate for their needs in terms of scalability, memory requirements, and fine-grained security, while A-class-like processors [48] and MMUs do not meet the fine-grained security or real-time and determinism requirements. Thus, such systems tend to stay unprotected or apply complicated workarounds and manual task-based compartmentalization to get some form of security with non-trivial development, maintenance, and time-to-market overheads. The scope such systems fall in is safety-critical avionics and automotive.

Based on the security analysis of embedded systems in [38, 39, 29], vulnerability-based software attacks (e.g., buffer overflows) are the most common and they are what we are concerned about in this paper. *Software compartmentalization* [47, 24, 25, 40, 26, 46] is a technique to split up a large monolithic software into smaller compartments in order to reduce the attack vector and limit the effects of a successful software attack only to the compromised compartment. There have been multiple recent attempts [43] to provide software compartmentalization, sandboxing, and isolation in embedded systems by relying on MPUs as a standard hardware feature for embedded systems. Due to the hardware limitations of MPUs (by design) [52], such solutions are not scalable and do not provide fine-grained protection, especially for rich and complex mainstream software stacks with hundreds of thousands of lines of code (LoC) and many resources. For example, the state-of-the-art deployed Real Time Operating System (RTOS)es such as FreeRTOS-MPU [5], TockOS [32], and Mbed uVisor [11] rely on an MPU-based task or process model for isolation. This could work fine for relatively small embedded systems with a small number of resources, but not for large systems as MPU hardware scales poorly with tens or hundreds of compartments and resources that need to be isolated while maintaining some form of determinism (hence cannot use MMUs either). Further, for mainstream applications to be secured using such technologies, they will have to be ported to use new Application Programming Interface (API)s or memory-safe languages (e.g., Rust) and redesigned around tasks or processes. This could be a deal-breaker for large and mainstream projects that are written in different languages and not designed around tasks or processes due to the time-to-market requirements and development overheads. ACES [17] tries to provide an automatic compartmentalization technique that is source-file or IO-based for small embedded systems, using the MPU. This helps with the compatibility requirement by not requiring to port or refactor mainstream code. While promising for small and simple embedded systems, ACES still cannot target large software projects due to the MPU hardware limitations. Further, ACES does not try to provide an Operating System (OS) protection model, including threading, secure interrupt handling, or dynamic memory allocation. TrustLite [30] and TyTan [14] try to mitigate the MPU design limitations by increasing the number of memory regions to protect. However, increasing the MPU regions does not scale in either hardware due to the increased associative lookups or in software as context switches will incur O(N) performance overhead where N is the number of memory regions to protect, per protection domain. In almost all of the MPU-based protection published literature, the limitations of MPU scalability are admitted, and, therefore, they only try to target small systems. Further, none of these works attempts to address availability, an essential requirement of safety-critical systems. This leaves large, mainstream and complex embedded systems that require some form of security while maintaining determinism as a real-time requirement still vulnerable.

CompartOS aims to fill this security requirement gap in mainstream, complex, high-end embedded systems, where manually porting them to use MPU or MMU hardware, OS' APIs, and/or rewriting them in memory-safe languages is inadequate or requires significant redesign and reimplementation efforts which would have a high development, testing, and deployment cost and are errorprone. More specifically, CompartOS aims to reduce the effects of programming errors and vulnerabilities between software components running on the same embedded processor, in the same address space and privilege ring and sharing resources by applying a novel software compartmentalization technique that builds on Capability Hardware Enhanced RISC Instructions (CHERI). Compatibility, availability, and scalability are the main design goals in this work.

The primary research contribution of this paper is the CompartOS model (and its evaluation via prototyping) as a linkage-based, automatic compartmentalization model for embedded systems. Building on CHERI to provide software compartmentalization protects against memory-safety attacks that represent 70% of software vulnerabilities in commodity OSes according to Microsoft [16]. However, in embedded systems, it is not enough to catch a security violation but to appropriately handle it to maintain the integrity and availability of security requirements. In terms of contributions, CompartOS, as a model for CHERI-enabled, MMU-less, embedded systems, is comparable to the well-defined UNIX process model (inspired by Multics [41, 20]) for general-purpose systems.

CompartOS is novel and differs from state-of-the-art systems. First, CompartOS significantly differs from previous CHERI work as follows:

- Unlike [47, 22], CompartOS focuses on embedded systems by enforcing complete protection and compartmentalization solely using CHERI (i.e., by replacing MMUs and MPUs) instead of being complementary to the MMU-based UNIX process model. Further, CompartOS leverages system-level compartmentalization, rather than just application-level compartmentalization, on all OS aspects, including kernels, device drivers, OS libraries, and applications.
- Unlike CheriOS [23] and CheriRTOS [51] (where both are task-based), CompartOS does not introduce a new OS or API to manually compartmentalize complex software, but it automatically enforces compartmentalization based on the linkage model and programming languages.
- Focuses on availability and recovery in safety-critically embedded systems after catching CHERI faults (or others), rather than accepting fail-stop on, for example, a memory protection fault.

Second, unlike MPU-based state-of-the-art secure embedded architectures [11, 27, 17, 32, 30, 14, 43], CompartOS:

- Scales to hundreds of compartments and resources without hardware protection limitations.
- · Targets existing mainstream and complex unprotected

embedded (operating) systems and libraries that could scale to millions of lines of code.

- Provides capability-based security that is enforced on every pointer and linkage module, inter- and intratask/application.
- Assumes malicious compartments and aims to protect against current and unknown future software vulnerabilities.
- Outperforms comparable state-of-the-art systems.

In summary, we describe the major contributions in this paper as follows:

CompartOS abstract model A generic CHERI-based compartmentalization and protection model for embedded (operating) systems, which can be effortlessly applied to most mainstream embedded systems and **RTOS**es.

CheriFreeRTOS implementation of CompartOS A real-world, sound prototype of the CompartOS model in FreeRTOS including a secure loader and protecting the kernel, OS/IoT libraries, and large and complex deployed mainstream applications.

MPU-based comparisons Implementations of the stateof-the-art MPU-based protection models in FreeRTOS to fairly evaluate the CheriFreeRTOS prototype against, at scale.

Evaluation Demonstrating complete and functional realworld, deployed use cases with CompartOS and other MPU-based models and providing security, compatibility, availability, and performance analysis.

2. Background

This section provides the background necessary to contextualize subsequent use of CHERI, and the run-time linker (libdl) in CompartOS.

2.1. CHERI

CHERI is an architecture-neutral, state-of-art hardware capability system that provides the architectural features necessary to support efficient and fine-grained memory protection and software-defined compartmentalization [47]. CHERI-aware Instruction Set Architecture (ISA) extensions and deployments exist for MIPS, RISC-V, and Armv8 (Morello) [34] hardware and software stacks. CHERI is designed to enforce the principles of least privilege [42] and intentional use. The former is enforced by explicitly granting to a software component only the privileges required to perform its intended service. The latter is enforced by requiring that memory operations, capability manipulations, and privileged operations explicitly provide and name capabilities holding restricted permissions to perform a service. This avoids the ambient authority that can produce a confused deputy [13]. There are two CHERI protection models actively being researched: pointer safety and software compartmentalization.

Pointer safety in C/C++ languages has been the primary application of CHERI to date. It leverages the compiler toolchain to map C/C++ pointers to CHERI's capabilities. Every pointer is represented as a CHERI capability with base, bounds, and permissions, and CHERI-aware instructions enforce complete spatial pointer safety. Pointers include conventional data pointers, arrays, function pointers, stack and heap allocations, and return addresses. Violations trap to the executive, which determines how to handle the memory fault.

Software compartmentalization is a newer application of CHERI. The purpose of compartmentalization is to divide a monolithic system into smaller components, where each component is granted only the explicit privileges necessary to perform its service. Compartmentalization reduces the system's attack surface, limits the effect of a successful exploit to the affected compartment, protects against currently-unknown vulnerabilities in a software component, and provides opportunities to improve fault handling due to the well-defined boundaries between compartments. The main contribution of this paper is a novel CHERI-based compartmentalization model for embedded systems.

2.2. LIBDL

libdl [1] is a component initially developed by the RTEMS project [9] to dynamically load and link ELF modules against a single-address-space, MMU-less, statically-linked ELF image. After the loading/linking process is completed, the resulting performance is the same as if the ELF image was generated at build-time with static linkers. libdl is useful in patching, fixing bugs, updating libraries, and adding more features (e.g., applications, drivers, and libraries) without having to reset the entire system, affecting its availability, as in conventional software updates.

3. Threat Model

Compartments are untrusted and could attempt to violate (deliberately or unintentionally) language-based memorysafety guarantees enforced by CHERI, OS-level isolation mechanisms, or externally defined inter-compartment security policies. Like other isolation technologies, we assume the attacker seeks to compromise the system's confidentiality and integrity. Unlike other technologies, we also assume the attacker seeks to disrupt system availability, and we explicitly design and evaluate against this target. We assume a CHERI-aware attacker that is either resident on the device (e.g., controlling a library) or in direct communication with a vulnerable software comopnent on the device (e.g., the TCP/IP library) but has not compromised the TCB.

4. Design Principles and Requirements

This section discusses the requirements and goals that CompartOS is designed to meet and how they are useful, and how they compare to other state-of-the-art embedded security architectures. It also briefly describes how CompartOS meets those requirements, but the thorough evaluations are further discussed in subsequent sections.

Capability-Based Security: Due to their OS design and limited hardware, embedded systems generally lack an access control model such as Access Control List (ACL) and filesystems in UNIX-based OSes. This means that nothing stops an attacker on an embedded system from accessing the entire memory space and all system resources. Capability-based access control provides a scalable, lightweight mechanism that can be implemented with little perturbation to existing software. CompartOS aims to leverage capability-based security [36, 33, 44] everywhere: not only protecting kernel objects (as in capability-based microkernels [28]) but also providing hardware memory protection and programming-language pointer safety. That is, CompartOS extends security enforcement into the compartment itself, rather than just providing isolation guarantees between compartments.

Scalable Automatic Compartmentalization: Composing multiple components, libraries, or applications is increasingly common in embedded systems, with thirdparty libraries and standards becoming more feature-rich every day. Therefore, increasing the number of resources and features (represented as compartments) should be scalable, without significantly affecting performance and security guarantees or requiring major engineering and maintenance overhead.

Source-Code Compatibility: Mainstream, large, complex, and unprotected embedded system software could be written in millions of lines of code. Providing security for such systems at a minimum development and maintenance overhead is one of the main requirements. That is, applications should require few, if any, source-code changes. We deliberately chose to avoid designing a completely new research OS or rewriting existing non-secure systems in memory-safe languages such as Rust, all of which complicate learning, development, runtime, and maintenance overheads, and can be a deal-breaker for large complex mainstream systems in the industry.

Improved Availability: Many attacks target the availability of embedded systems rather than confidentiality and integrity. General-purpose OSes (e.g., UNIX) have a lower focus on availability and it is often a secondary design goal. In contrast, breaking availability in safety-critical embedded systems could sometimes cost lives, e.g., if they manage medical databases, information on air traffic, and so on.

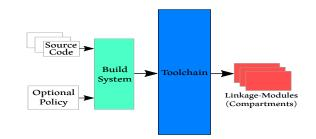


Figure 1: CompartOS build-time workflow. Developers feed the (mainstream) source-code to the build system as well as an optional security policy that splits up the source-code into logical compartments with well-defined APIs (e.g., libraries), along with the restricted communications between them. The output is linkage modules that are fed to the dynamic secure loader at runtime.

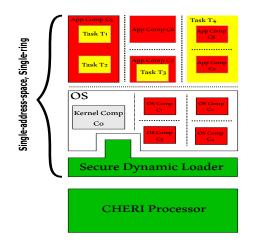


Figure 2: CompartOS runtime model. Green boxes are trusted. Everything else is untrusted, including the toolchain. Linkage module compartments are in red, and OS tasks (or threads) are in yellow. Dotted lines indicate isolation boundaries with potential bridges for communication between compartments as specified by the security policy. The secure loader notch indicates some form of integration with the OS (e.g., threading).

Real-time and Embedded-Systems Requirements: Most mainstream **RTOS**es still need some form of determinism as a real-time requirement, and that is why they avoid using an **MMU** to enforce security and protection. CompartOS does not introduce non-determinism or add to the complexity of the to-be-compartmentalized real-time embedded system itself.

5. Compartmentalization Model

This section describes CompartOS as a generic compartmentalization model and its design choices. The model is not specific to a particular implementation but can be applied to mainstream embedded (operating) systems, boot loaders, and programming languages. An overview of a CompartOS model system is shown in Figures 1 and 2. Both figures are further described in the design choices discussed next.

CompartOS is a programming language- and linkage-based compartmentalization model.

CompartOS relies on the underlying linkage model and format (e.g., ELF, Mach-O, or PE) to define what a compartment is at compile time. The security policy between compartments is specified at development and compile time and enforced at runtime load and link time. Linkage-based compartmentalization has several benefits over other compartmentalization models:

- Intuitive: Compartments are directly mapped to source-code files, objects, and libraries.
- Compatible: No need to reimplement or redesign existing software projects.
- OS-independent: No reliance on specific threading or process models, virtual memory support, or OSenforced access control policies (e.g., filesystem-based ACL)

A compartment is a linkage-based module.

In CompartOS, the basis of a compartment is defined to be anything that could go into one or more source-code files that will be compiled into a relocatable object module or a library. This could optionally contain code (functions), data (variables), and other sections. Compartmentalization is thus *specified* at compile-time and *enforced* at the runtime linkage stage. That is, CompartOS relies on the linkage model and modules to define the basis of compartments statically at development and compile time. Therefore, a compartment can encapsulate applications, libraries, device drivers, secret keys, software updates, etc., independent of the task or process model. Such benefits make it easy to compartmentalize projects like static baremetal single-threaded ones, to rich Embedded Operating System (EOS)es with multi-threading support, dynamic memory, and filesystems.

An inter-compartment security policy is defined by the language/linkage model.

Since compartments are directly mapped to sourcecode files, it is natural to make use of the programming language and linkage model to specify:

• API: to define the visibility of each symbol to other compartments.

• Communication: to define the relationship with other compartments.

The specification is later on enforced using CompartOS and a CHERI-aware secure loader.

A compartment owns static linkage-based and dynamic resources.

Besides statically defined linkage-based resources, a compartment can also own dynamic resources it allocates at runtime. Furthermore, compartments can own privileges to access IO memory regions and certain privileged instructions, defined and granted as CHERI capabilities with associated restricted permissions.

Capability-based access control.

In CompartOS, any access to resources has to be performed via a capability. Each compartment has a capability table that contains CHERI capabilities to access linkage-based and dynamic resources. The access control is specified at both language-based and OS/linkage-based compartmentalization levels. A secure CHERI-aware compartment loader enforces both memory-safety within a compartment (like in memory-safe languages) and spatial compartmentalization guarantees between compartments like in capability-based microkernels.

CompartOS provides a mechanism for compartmentalized fault isolation and recovery, not for catching specific security violation faults.

While CompartOS is benefiting from CHERI's memory safety for catching security violations, CHERI's security guarantees are not part of the model as a new contribution. That is, CompartOS does not require or enforce a particular mechanism or policy for catching specific security violations (e.g., buffer overflows, use-after-free, filesystem access control, etc.). It is up to the embedded systems designer to deploy and implement mechanisms for catching security-related violations and triggering architectural faults for them.

A compartment does not trap to perform a protection domain switch.

Unlike MMU and MPU based compartmentalization techniques, CompartOS does not have the notions of system calls or user, kernel, secure, unsecure, privileged or unprivileged. Compartment switches are normal function calls in the same privilege ring and do not incur further microarchitectural overheads due to traps or hardware reconfiguration. No software monitors, hypervisors, or background checks.

Unlike hypervisors, microkernels, and secure EOSes, CompartOS only requires a secure loader to enforce the compartmentalization policy at load or boot time. Once compartmentalized, no further background checks or monitoring happen in software. The integrity and confidentiality of the system are maintained by virtue of capabilitybased access control and CHERI hardware.

CompartOS' linkage-based compartmentalization can also support task-based compartmentalization.

The CompartOS model could be used to support different types of compartmentalisation models:

- **Task-based**: Single task per compartment.
- Library-based: Multiple compartments per task.
- Multitask-based: Multiple tasks per compartment.

All compartments execute in a single-addressspace, MMU-less, single-privilege-ring environment.

Except for CHERI, there is no reliance on specific hardware (e.g., MMU, MPU, privilege rings) or OS (virtualization, paging, address spaces, filesystem access control) features for protection or privilege separation. CHERI enables enforcing software compartmentalization in a single flat physical address space. Coarse-grained user and kernel separations are not required as CHERI could isolate privileges for memory and system registers; thus, a single processor ring or privilege mode is sufficient. This makes it possible for OSes, libraries, device drivers, and applications to be all in the same privilege ring as different compartments.

Dynamic runtime compartmentalization with actively malicious compartments.

While formal verification, type-safe programming languages, certification, and static analysis tools provide guarantees reasoning about the security of a software system, adding new features, libraries, or refactoring some existing code requires considerable effort to maintain such guarantees. Furthermore, static guarantees are obtained against certain types of known models, vulnerabilities, and exploits. Our approach, on the other hand, allows for dynamic security, including creation, isolation and deletion of compartments during (boot, load, and unload) runtime. This helps protect against unknown future vulnerabilities and exploits. Moreover, once deployed, we preserve the ability to selectively patch and update specific components if needed without affecting the remaining system.

6. Implementation

In this section, we discuss how we implement the CompartOS model spanning three different software components: a *toolchain*, a *dynamic loader*, and an *embed-ded operating system*. These parts collaborate to carry a compartmentalization policy from compilation and code generation through to runtime using static and dynamic linkage of a set of modules. We have extended the existing CHERI-LLVM toolchain, libdl dynamic loader, and the FreeRTOS EOS to implement the CompartOS model. For simplicity, we refer to the implementations of those three software subsystems collectively as *CheriFreeRTOS*.

7. CHERI-LLVM: GPREL Addressing ABI

Current embedded operating systems, even the existing CHERI-based ones, compile and build statically and get linked into a single binary image that executes in a single address space and single privilege ring. This means that all code can call any other code, and access any other data. Global variables and functions can thus be referenced from anywhere. Accesses happen in a Program Counter Relative (PCREL) manner, and in the case of CHERI, only one capability table is shared for the entire image.

Having a single globally shared captable that is PCRELaccessed suffices for UNIX-based systems with welldefined process models and MMUs (such as in Cheri-ABI [21]), but is inadequate to support compartmentalization in embedded systems with a single physical memory space. For example, if this PCREL addressing was employed in EOSes with CompartOS, it would create a single captable granting all compartments (e.g., applications, drivers, kernels, libraries) unrestricted shared access to all globals. CompartOS, therefore, requires runtime support for a single-address-space image with multiple independent captables and bounded functions (e.g., that cannot address anything relative to their address, except their code) as shown later in Figure 3.

We overcame this challenge by adding new support for per-compartment captables; however, this required changes to the ABI. Specifically, we used another architectural capability register, the Capability Global Pointer (CGP) and changed the compiler ABI for compartments to generate GP-relative (GPREL) instead of PCREL accesses. Each compartment's CGP holds its root captable.

8. libdl: Secure Dynamic Linker and Loader

The original libdl (a dynamic linker and loader library) provides no protection between linkage modules such as objects, libraries and the base ELF image (e.g., the

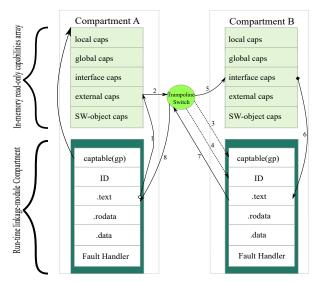


Figure 3: A runtime example of a compartmentalized system performing domain switching. The switch starts with a function call that references a capability from the externals capability list (#1) which points to a small, read-only trampoline (#2) that performs compartment switches by setting the new captable (#3) and compartment ID (#4) after storing the caller's context. It then jumps via the interface capability (#5) provided by the target compartment. This interface capability points to the function within its associated compartment (#6). Upon its return (#7), the trampoline restores the caller's context, captable, and ID, then returns back to the caller function (#8).

OS kernel), and in fact, has no mechanism it could even use to do so. That is, once new objects or libraries are loaded, the resulting system is indistinguishable from a baseline system statically linked at build-time. In runtime, object modules can call global external functions in other modules. This is considered the baseline for a dynamically loaded system by libdl. Even if we build libdl and its loaded modules in CHERI C, there will only provide spatial pointer memory-safety, but not isolation and compartmentalization between loaded linkage modules, which can still access a globally shared captable between modules. We have extended libdl to support CHERI and CompartOS linkage-based software compartmentalization. libdl acts as a secure boot loader or a trusted firmware. That is, it is the most privileged piece of software that first takes control of the hardware on reset, holds access to the CHERI root capabilities (i.e., initial capabilities that hold all privileges such as PCC and DDC), and then loads and grants compartments the minimum restricted capabilities they need to perform their job.

8.1. Compartment Creation

A compartment is dynamically created by calling *dlopen()* with the path to the module in the file system. After libdl

allocates the memory necessary for loading and linking, it also allocates capability table with an initial size of the defined symbols count within that module. External function symbols are treated as inter-compartment domain switches. Those are detected by libdl during a compartment creation. For every external function call within a compartment, an additional lightweight function trampoline is emitted (discussed later). Capabilities can be minted (by libdl) from other capabilities through monotonic action. Minting means deriving a new capability out of an original one, with the same or less permissions. If an inter-compartment call is allowed (by some user-defined policy), libdl mints a capability from the callee's captable and installs it in the caller's captable dynamically. The captable will come to hold capabilities for four different classes of linkage-based symbol capabilities: local, global, interface, and external. Interface capabilities form a compartment's API that other compartments can have minted external capabilities to.

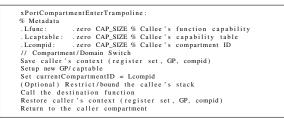
On boot time, libdl automatically loads and links all the compartments that the embedded system designer designates in a configuration file. The configuration file is considered part of the security policy. CheriFreeRTOS aligns with C and ELF linkage-based symbols attributes. For example, it creates read-only capabilities for code and constants. Similarly, stack capabilities and *malloced* memory (from compartments) do not have execute permissions.

8.2. Compartment Switch

A compartment switch triggers a protection domain switch between distrusting compartments, as shown in Figure 3. libdl detects inter-compartment calls at load time and emits a read-only, Sentry trampoline that performs a compartment domain switch accordingly. Sentry (sealed entry) functions are CHERI capabilities that can only be jumped to but not read from or written to. Additionally, libdl wraps function pointers with a trampoline since those can be leaked between compartments. The trampoline consists of metadata and code to define which compartment a function belongs to, the destination compartment captable, and a bounded capability to the function itself (see Listing 1). libdl sets up the metadata (function capability, destination captable, and compartment identifier) during compartment loading. The only privilege a trampoline has is the metadata.

9. FreeRTOS: an Embedded OS

In this section, we describe the subsystems where the dynamic linker and an embedded OS may need to cooperate. The required change in an EOS to support linkage-based software compartmentalization is its threading support. Optionally, if the EOS supports dynamic memory allocation, some changes might also be required there. We have



Listing 1: Compartment trampoline pseudo code

chosen FreeRTOS as an EOS, which is widely deployed and is representative.

9.1. Compartments and Threading

In CheriFreeRTOS, a thread can enter exactly one compartment at a time, and compartment entrances can be nested in a function-call manner. A compartment is also re-entrant from different threads, assuming the function is re-entrant and thread-safe. When a thread enters a compartment, it donates its remaining stack to the compartment. The bookkeeping is handled by the FreeRTOS TCB_t structure, which is extended to contain a compartment context, including the current compartment ID (xCompID), the caller's return address, and the caller's return stack.

9.2. Software Fault Handling

We have modified FreeRTOS to support handling architectural exceptions for the RISC-V port. The baseline port does not handle or support any form of exception handling and instead hangs or performs a reset instead.

9.2.1. Fault Handler Registration There could be different types of fault handlers in the CompartOS model, discussed in Section 10.5.1. Those can involve either libdl, FreeRTOS or both of them. In CheriFreeRTOS, a custom fault handler can be registered per compartment by defining and implementing a *CheriFreeRTOS_FaultHandler* function for each compartment at development and build time. During the loading process, libdl searches for any occurrence of *CheriFreeRTOS_FaultHandler* as a function symbol and registers it as a callback function for the loaded compartment. Otherwise, if libdl could not find *CheriFreeRTOS_FaultHandler*, it applies default fault handling techniques.

9.2.2. Runtime Fault Handling If an exception occurs, the modified FreeRTOS architectural exception handler checks if the current task is running in a compartment (by checking the associated per-task compartment structure), and if so, it jumps to a registered custom per-compartment software fault handler (if provided). In the case of Return-Error and Compartment-Kill (see Section 10.5.1), the exception handler returns back to the trampoline that performed the compartment switch, which returns to the caller compartment with an optional return error code.

These per-compartment software fault handlers improve fault tolerance and maximize availability.

10. Evaluation

We evaluate CompartOS through our CheriFreeRTOS prototypes with regards to performance, compatibility, availability, security, and practicality, demonstrating fullyfunctional real-world use cases. We ported and developed MPU and CHERI-aware CheriFreeRTOS to run on different variants of RISC-V processors on the VCU-118 Xilinx Field Programmable Gate Arrays (FPGA) board. The (CHERI-)RISC-V processor's HDL and CheriFreeR-TOS software stacks are open-source. This section starts with measuring the hardware costs in terms of FPGA LUTs for unprotected, MPU/Physical Memory Protection (PMP) (the RISC-V analogous version of Arm's MPUs), MMU, and CHERI processors. Next, we evaluate different security models implemented by our software variants in CheriFreeRTOS, including MPU, CHERI/PURECAP, and CompartOS through a set of micro- and macro- benchmarks.

We require the hardware to provide at least a few megabytes of RAM memory to support a filesystem, compartmentalization, and dynamic loading and linking. Thus, we exclude memory resource restrictions, as we target high-end embedded system applications.

10.1. Hardware Measurements

We use an FPGA softcore called Flute by Bluespec which is a RISC-V processor and is comparable to Armv7 lowend cores (e.g., A9) that are commonly used in high-end embedded systems. We synthesize Flute to run at 100 MHz with 5 pipeline stages, 32-bit mode, without a Floating Point Unit (FPU). Flute's privilege modes are similar to Arm's. For example, Machine-mode (EL3) is used for firmware, embedded systems or RTOSes, Supervisormode (EL1) runs conventional OSes that support paging and virtualization. Flute is also extended to support CHERI-RISC-V [4]. We have built four different processors of Flute for evaluation, as shown in Table 1. The hardware consumption numbers are shown in Table 2. We provide these numbers just for completeness with a notice that we mostly rule out the area and power requirements as we target high-end embedded processors. Further, the power row in the table represents the approximate static power consumption, but that might not be a good indication of the runtime power consumption as that depends on the software workload and IO operations (e.g., DRAM and peripherals access). We find that the PMP variant with 16 regions adds 7.6% LUTs overhead compared to NOPROT, while the MMU_PMP one takes slightly more. CHERI takes the most LUTs overhead of 10.4% as it implements a rich capabilitybased ISA. On the other hand, CHERI takes the least

	NOPROT	PMP	MMU_PMP	CHERI
RISC-V Privilege Modes	М	M, U	M, S, U	М
Protection	N/A	PMP (MPU)	PMP, MMU	CHERI
PMP regions	N/A	16	16	N/A
TLB	N/A	N/A	16 entry direct-mapped	NA

Table 1: Hardware configurations of different Bluespec processors we build for evaluation.

	NOPROT	PMP	MMU_PMP	CHERI
LUTs Registers	92222 119012	99810 (7.6%) 121498 (2.0%)	101132 (8.8%) 122096 (2.5%)	102955 (10.4%) 120600 (1.3%)
Power (W)	0.212	0.213 (.47%)	0.221 (4.1%)	0.245 (13.5%)

Table 2: Power and area results for different variants of Flute. Overhead percentage is calculated against NO-PROT.

Registers area overhead of 1.3% compared to 2% and 2.5% overheads for **PMP** and **MMU_PMP**, respectively, as **CHERI** does only run in Machine-mode and thus requires no further Supervisor/User privilege mode registers, **Translation Lookaside Buffer** (TLB)s, or PMPs. We think that such overheads are low for the security benefits that CHERI and CompartOS bring.

10.2. Software Variants

We have evaluated multiple FreeRTOS-based benchmarks and case studies on the previously discussed hardware variants and the following software setups that we developed:

- **INSECURE-STATIC:** Statically-linked, unmodified (and unprotected) baseline RISC-V software built without CHERI, PMP, or MMU support.
- INSECURE-DYNAMIC: Same as INSECURE-STATIC, but supports dynamically loading and linking RISC-V modules using libdl. This is running on the NOPROT hardware processor.
- **PMP-4-TASKS:** Statically-linked RISC-V software providing coarse-grained task-based and MPU-based compartmentalization (4 regions). This is running on the **PMP** hardware variant. This is similar to FreeRTOS-MPU, TockOS, and RTEMS' MPU-based security models.
- **PMP-N-OBJS:** Automatic linkage-based compartmentalization where every object module (source file) is a compartment protecting N number of resources and protection is enforced using **PMP/MPU**, and is dynamically loaded and linked. This is running on the the **PMP** hardware processor. This is similar to ACES, TyTan/TrustLite, and uVisor's security models.
- **PMP-N-LIBS:** Like **PMP-N-OBJ**, but compartments are library modules rather than object modules.
- **PURECAP:** Statically-linked pure-capability CHERI-RISC-V software providing complete (spatial) pointer safety, but no compartmentalization, running on the the **CHERI** hardware processor. This is similar to task-

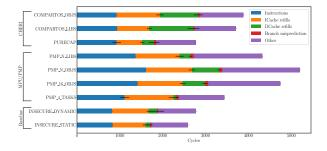


Figure 4: The cost, in cycles, of task-based domain switching, sending one byte from one task to another.

based CheriRTOS model.

- **COMPARTOS-OBJS:** Our new automatic linkagebased compartmentalization where every source file (object module) is a compartment, protection is enforced using CHERI, and is dynamically loaded and linked. This is running on the **CHERI** hardware processor.
- **COMPARTOS-LIBS:** Like **COMPARTOS-OBJ**, but compartments are library modules rather than object modules.

10.3. Microbenchmarks

We have developed a custom microbenchmark from scratch to measure the performance of the lowest level, most critical and frequently executed code paths in embedded OSes in the different software variants that we discussed. There are two main communicating compartments: a *sender* and a *receiver*. Communication is done over function calls, compartment calls/switches, and Inter Process Communication (IPC) message-passing. In the object-based compartmentalized variants (e.g., COMPARTOS-OBJS and PMP-N-OBJS), each compartment is an object file. The sender compartment has 18 resources to protect, and the receiver compartment has 41. Those are memory regions representing pointers, global variables, UART regions, and functions.

10.3.1. Task-based IPC Evaluation In secure EOSes (like in seL4, FreeRTOS-MPU, and TockOS), secure domain switches are often task-based using IPC and message passing. In Figure 4, we show the performance overhead of performing task-based domain switches, sending 1 byte over a FreeRTOS queue. Some instructions are multicycle and/or require pipeline flushes; those are placed in the *Other* segment. Other instructions take one cycle, and they are accounted for in the *Instructions* segment. The remaining segments are cache misses and branch misprediction latencies. The PMP variants take the most instructions represented in *Instructions* and *Other* segments as they have to perform system calls, reconfigure PMP registers (see Figure 5) that require loading permissions from memory and writing the PMP system registers.

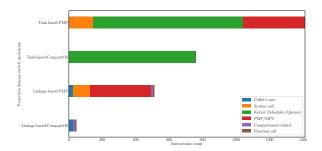


Figure 5: Comparison between different protection domain switch mechanisms cost in instructions count.

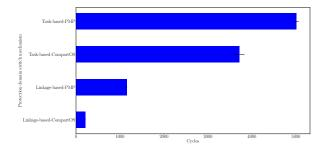


Figure 6: Comparison between different protection domain switch mechanisms cost in cycles count.

CompartOS variants do incur negligible overhead in data cache misses, likely because of the partitioned capability table per compartment, unlike PURECAP.

10.3.2. Performance Evaluation of Domain Switching We compare CompartOS' linkage-based domain switch against state-of-the-art PMP/MPU task-based domain switch in Figures **5** and **6**.

Unlike task-based, linkage-based compartmentalization performs compartments switches during function calls. Looking at Figure 5, we notice that the Task-based-PMP instructions are consumed in performing system calls, IPC/kernel path, and PMP configurations. On the other hand, CompartOS' task-based compartmentalization does not require any system calls or PMP reloads, and compartment switches happen implicitly during task context switches when the CGP register is swapped. Based on Figure 6, we conclude that *CompartOS' task-based domain crossing is 26.6% faster than MPU-based, taskbased, IPC mode, implemented by state-of-the-art deployed systems (like in FreeRTOS-MPU and TockOS).*

Similarly, we compare CompartOS linkage-based domain switch against the state-of-the-art MPU-based linkage-based systems (e.g., ACES, uVisor, TrustLite/Ty-Tan). The PMP reconfigurations and system calls dominate the cost of Linkage-based-PMP; both are not required in CompartOS. We conclude that CompartOS' linkagebased domain switch is 85% faster than the most similar MPU-based compartmentalization state-of-the-art systems.

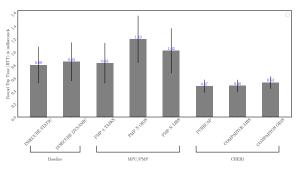


Figure 7: Small packet round-trip latency with ping (lower is better).

Finally, we compare CompartOS' linkage-based compartmentalization against off-the-shelf deployed OSes that rely on task-based, MPU-based compartmentalization. CompartOS offers intra-thread domain switches thanks to its linkage-based (rather than task-based) design. We conclude that *CompartOS' linkage-based domain switch is 95% faster than the off-the-shelf message-passing IPC in task-based, MPU-based models implemented by stateof-the-art deployed systems (e.g., FreeRTOS-MPU and TockOS).*

10.4. TCP/IP Benchmarks

We perform TCP/IP evaluation to understand how a realworld mainstream system would perform across the different protection models implemented by our FreeRTOS software variants. The evaluation includes response time, throughput, and security. As most feature-rich IoT systems do have a TCP/IP stack for communication and connectivity, this TCP/IP use case is the most critical, complex, and realistic application we are discussing so far. It is important to note that we evaluate mainstream TCP/IP centric applications that are deployed by Free-RTOS and are published publicly [7], including multiple internet servers and protocol stacks built as library compartments. Those are over 9 library compartments (in COMPARTOS-LIBS) and over than 50 compartments (in COMPARTOS-OBJS and PMP-N-OBJS), each with hundreds of resources, and over than 10 compartment switches in the FTP use case, discussed later. Hence, scalablity is evaluated as well. Further, the compartments are mutually separate, often distrusting, and sometimes come from different vendors with different criticalities and real-world published vulnerabilities. We have not developed any of the code-based (which is about 100 KLoC) ourselves, and, thus, we also evaluate the compatibility and applicability advantage of CompartOS. The FPGA board running the benchmarks communicates with a host computer and are connected over a 1 Gigabit Ethernet (cross-over).

10.4.1. Response Time We perform response time evaluation by sending a total number of 100 ping packets and getting the average and standard deviation numbers reported by the ping command on a Linux PC. The command calculates the standard deviation of the Round Trip Time (RTT), which is shown in Figure 7. Ping sends a single ICMP packet from the client to the server and receives back an acknowledgment packet. This makes the code path short and fast and thus maximizes the overheads. Further, the ICMP packet processing only incurs one domain switch in the case of library compartmentalization from the FreeRTOS ISR to the TCP/IP stack. The **PMP-4-TASKS** is also effectively doing nothing when it comes to protection; FreeRTOS-MPU does not try to rework the TCP/IP stack (being relatively complex and large) to use task-based MPU compartmentalization as that is likely inadequate due to the MPU limitations mentioned so far.

PURECAP is 62.66% faster INSECURE-STATIC baseline, because CHERI doubles the register sizes, which halves the number of instructions spent in memcpy that is frequently used in the TCP/IP code paths. We cannot use a non-CHERI-aware memcpy in this case, as events and the IPC buffers include pointers. However, in Section 10.4.2, we amortize this advantage. Comparing he COMPARTOS-LIBS against PURECAP gets us the compartmentalization and protection domain switches overhead. This is a negligible 3.6% for such a small operation. Similarly, if we compare PMP-N-LIBS against INSECURE-STATIC, we find that PMP-based compartmentalization adds 25% overhead. A large part of this high overhead is because of the domain switch between FreeRTOS ISR and the TCP/IP stack, which is dominated by costly PMP reconfigurations.

10.4.2. Throughput We measure the throughput of different implemented models by uploading a file from the host computer to an FTP server running on FreeRTOS. This is the most realistic workload and resembles a realworld use case where there are different protocols, compartments, and subsystems triggering multiple protection domain switches. The aim is to investigate how different implementations of protection models affect the overall performance by amortizing the cost of timer interrupts, memcpy advantage in CHERI, and single-packet processing time, discussed in the previous section. We replaced all of the memcpy calls that do not contain pointers to use 4-byte integer registers copies instead of 8-byte CHERI registers, across all variants, including PURE-CAP and COMPARTOS. For each received packet, there are multiple protection domain switches between taskbased compartments, multi-threaded compartments, and library-based compartments. For instance, a packet is received by the FreeRTOS ISR, which jumps to the VCU-118 network device driver, which is part of a multi-task compartment (freertos_tcpip) as it contains a thread for the ISR and a thread for the TCP/IP stack processing. Communication between them is IPC-based over queues,

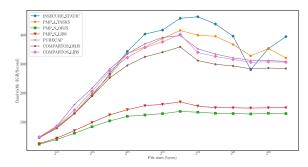


Figure 8: FTP upload bandwidth of varying file sizes.

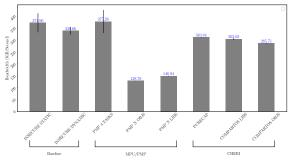


Figure 9: FTP upload bandwidth for 8 MiB file size.

thus triggering a context switch that implicitly performs a protection domain switch. Later on, other compartments like *tcp_servers* and *ftp_server* and the filesystem are called to process the FTP commands and write the file before sending back an acknowledgment and response packet to the host. Overall, the processing includes multiple domain switches, IO handling, memory-intensive operations, and per-packet and scheduling handling, thus demonstrating a rich and real diverse workload that is commonly used in deployed embedded systems.

Figure 8 shows the absolute bandwidth of uploading different file sizes from the host to FreeRTOS over FTP. The most relevant and important variants there are **COMPARTOS-LIBS** and **PMP-N-LIBS**, with library compartments represented. The bandwidth stabilizes after a certain file size as the host PC cannot send packets any faster due to its hardware and Linux networking subsystems. Figure 8 shows that the linkage-based PMP variants are quite slow compared to all other variants, including CompartOS and PURECAP, regardless of the file size. The bandwidth overheads further increase across the PMP variants when the file size increases. This suggests that PMP-based compartmentalization is not as scalable as CompartOS.

In Figure 9, we pick a file size of 8 MiB when the bandwidth stabilizes and compare the overheads against **INSECURE-STATIC**. The **PMP-N-LIBS** has a significant 60% overhead while **COMPATOS-LIBS** only incurs 18% overhead. Further, **COMPATOS-LIBS**'s overhead is less than 2% higher compared to **PURE-**

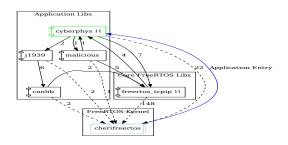


Figure 10: Automotive ECU compartmentalized graph.

CAP's, which suggests that the compartmentalization overhead (GPREL addressing, trampolines, and percompartment captables) is negligible. Finally, we conclude that *CompartOS' TCP/IP bandwidth is 52% faster than linkage-based, MPU-based compartmentalization.*

10.4.3. Security We evaluate the security aspects of the new compartmentalization model by analyzing the integrity, confidentiality, and availability of a compartmentalized FreeRTOS vulnerable system. This yields a good speculative indication about the nature and impact of future unknown vulnerabilities, and how they can be mitigated by CompartOS. We use the National Vulnerability Database (NVD) [8] from the US government's National Institute of Standards and Technology (NIST) Based on our analysis, we found out that at least 10 out of 13 FreeRTOS CVEs [6] would have been caught directly by CHERI, protecting against critical integrity and confidentiality vulnerabilities. CompartOS takes security further to allow a compartment-specific handler to catch and handle the violation signal, ensuring the system can continue to operate-thus, meeting the improved availability design goal. We have reproduced CVE-2018-16526, and developed an exploit for it as a proof-of-concept example for vulnerability mitigation and improved availability evaluation. This CVE is very severe, and similar to other CVEs (as far as reproduction and exploitation); it is also a base on which others can build.

10.5. Case Study: Safety-Critical Automotive ECU

The Automotive ECU demonstrator is an existing FreeRTOS-based system (not created by us) on which we apply the CompartOS model to evaluate availability (partial recovery) and compatibility (no source-code changes) of a real-time safety-critical system. The demonstrator (see Figure 10) imitates a modern car, where multiple microcontrollers are responsible for various tasks and communicate with each other over a CAN network [3]. This ECU runs FreeRTOS and contains a buffer-overflow vulnerability in the SAE J1939 [10] protocol stack. An attacker could make use of that and carefully craft a J1939 packet that leads to a buffer overflow and remote code execution (e.g., disabling reading the brake pedal position). **10.5.1. Fault Handling** The ECU demo is a good use case for evaluating a few fault handling techniques within CompartOS as it is a safety-critical system that is also subject to real-time requirements. It does integrate both critical and less critical compartments with different attributes and requirements. We evaluate fault handling in the three following compartments and report the lesson and conclusions learned for each scenario.

10.5.2. J1939 The J1939 compartment is safety-critical and needs to be reliable and running all the time. It is used to send brakes and steering commands with real-time requirements; the main loop delay is *50 milliseconds*; thus, commands should be detected and handled in less than that.

Return-Error: We experimented with a percompartment fault handler that simply drops the malicious command and returns to the caller with an error. The entire fault handling and return take approximately 30 microseconds, which will not have any effect on the car's steering logic; therefore, the real-time guarantees are maintained. On the other hand, a non-compartmentalized system may be forced to perform a full restart as a bruteforce recovery mechanism, which takes at least 2 seconds (the boot time of FreeRTOS and the Automotive ECU application)-an unacceptable latency for a safety-critical car brake system. However, Return-Error handling could cause memory exhaustion and Denial of Service (DoS) if the attack is recurrent as some buffers are allocated but not freed in that case.

Custom-Handler: To address the issue of DoS incurred in Return-Error, we implemented a Custom-Handler, which requires knowledge of the design and implementation of the compartment itself, and assumes a faulting compartment would return an error code. It then takes further actions to free the buffer itself, thus not causing DoS or memory exhaustion. This is a more robust and secure strategy, but it requires a good knowledge of the underlying compartments, potential faults (to TRY-CATCH), and adds some implementation efforts. The custom handler for J1939 took 10 LoC changes that are mostly a new function to free the allocated canlib's buffer. The overall fault handing took 60 microseconds, which includes an addition of 30 microseconds to free the buffer, which is completely acceptable and meets the real-time requirements.

Micro-reboot: The J1939 compartment has some attributes that made it possible to be micro-rebooted while meeting real-time requirements. The compartment is stateless; it only performs services, allocates buffers, processes and decodes the J1939 packets and finally returns. Further, it is small and simple enough to perform a snapshot of its ELF sections and roll them back to a known start state on faults, effectively performing a micro-reboot. The entire compartment, including the captable, .text, .data, etc., fit in less than 4 KiB. Since .text and .rodata cannot be written (due to CHERI permissions), only .bss and .data need to be rolled back to a start state. The process of doing so takes *83 microseconds*. No code changes were required at all. Rolling back all the ELF sections (though unnecessary) takes 220 microseconds.

10.5.3. Malicious The Malicious compartment represents a non-critical compartment that might have been dynamically loaded or taken control of. This threat model is not addressed in most secure embedded systems like TockOS and ACES. This compartment could be something like a web browser, FTP server, or music player; all are non-critical to the car steering system but may have zero-day vulnerabilities that might be exploited. Malicious could try to attack confidentiality and integrity, and that will be prevented by virtue of capability-based security offered by CHERI/CompartOS. More importantly, Malicious could try to perform DoS attacks by faulting frequently or performing recursive calls, thus preventing critical compartments from executing or affecting their real-time requirements. A few fault handling techniques could be applied here as Malicious is non-critical and does not have critical compartments relying on it. However, in such a scenario, the compartment could be simply killed or suspended for good until an appropriate action is performed (e.g., software updates).

Compartment-Kill Malicious has faulting instruction and can be killed. Killing a compartment is as straightforward as invalidating its root capability table register (CGP). Malicious tries to create sockets and send data over a port. The first caught violation attempt takes 14.4 milliseconds which may affect the real-time requirements of the main loop as it is part of its path. Once caught by CHERI, the entire fault handling technique (by CompartOS) takes 22 microseconds which meets realtime requirements. Further attempts to invoke the compartment immediately fault as CGP is invalid, and that takes 22 microseconds or less. This prevents the Malicious compartment from accessing any external or internal functions or data capabilities and protects against DoS attempts. Finally, this technique did not require any source-code changes at all on the application level, thus maintaining compatibility.

10.5.4. TCP/IP The TCP/IP stack is the most complex compartment in this demo and likely most other RTOSes as well. It does have many resources, dynamically allocates memory, integrates network device drivers, and has many dependencies on it. Thus, a single vulnerability in the TCP/IP stack can massively affect the availability and overall security of the system. We have reproduced CVE-2018-16526, discussed earlier, and demonstrated a real attack that exploits it to understand the implications associated with fault handling in such scenarios. First, in a non-secure system, this vulnerability could

cause integrity and confidentially violations (e.g., remote code execution), which might take control of steering the car or crash it. Second, in a PURECAP system that is non-compartmentalized, the buffer overflow will be detected by CHERI, but this will trigger an exception and put the entire system on halt, thus affecting its availability and causing a crash. CompartOS is uniquely able to identify the faulting compartment, its boundaries, and dependencies which allows it to take further fault handling actions. Only a custom fault handler could work for the TCP/IP stack as opposed to other fault handling techniques discussed before. Thus, we chose to experiment with a custom fault handler that restarts the TCP/IP stack. The following implementation actions were required: 1) reset some of the TCP/IP stack state, 2) free memory resources and kill threads created by the compartment, 3) notify the dependent compartments that the TCP/IP stack is going to be restarted, 4) dependent compartments need to stop using the sockets and the TCP/IP compartments, 5) reinitialize the TCP/IP stack, 6) dependent compartments need to recreate sockets and can resume using the TCP/IP compartment. In our evaluation, it took 1 second to perform a complete restart (in the background), while other critical components such as cyberphys kept functioning and meeting their real-time requirements. We compare that against non-compartmentalized **INSECURE-STATIC** and **PURECAP** systems that take at least 2 seconds to perform a complete restart of the whole system that stops all safety-critical compartments.

11. Conclusions and future work

We have described CompartOS as a lightweight linkagebased compartmentalization model for existing, large, complex, mainstream embedded systems. Through our CheriFreeRTOS implementation of CompartOS, we evaluated performance, compatibility, availability, scalablity, and security of both micro- and macro- benchmarks. We showed that CompartOS outperforms all MPU-based security models and could protect against (future) exploits that MPUs cannot detect. Further, CompartOS maintains source-code compatibility while compartmentalizing a large code-base of hundreds or millions LoC with hundreds of compartments and resources, unlike MPUbased solutions. Still, CompartOS also preserves the traditional determinism requirement of RTOSes, unlike MMUs. Finally, we showed how availability of a safetycritical system can be improved through a few fault handling mechanisms and partial recovery, while meeting real-time requirements. Our future work will focus on the formalization and evaluation of security policies across specific security applications and standards such as AR-INC 653 [2]. The CompartOS linkage-based model could also be applied to other (embedded) operating systems, boot loaders, and even general purpose operating systems. We will also explore how CompartOS can be applied to compartmentalize Linux Kernel Modules.

12. Acknowledgments

This work was supported by the Defense Advanced Research Projects Agency (DARPA) under contracts HR0011-18-C-0016 ("ECATS") and HR0011-18-C-0013 ("BESSPIN"). The views, opinions, and/or findings contained in this report are those of the authors and should not be interpreted as representing the official views or policies of the Department of Defense or the U.S. Government. We also acknowledge the Gates Cambridge Trust, EPSRC grant EP/R513180/1, Arm Limited, and Google. Approved for Public Release, Distribution Unlimited.

References

- [1] 9.7. Dynamic Loader RTEMS User Manual 6.b528508 (2nd July 2021) documentation. http://web.archive.org/web/ 20210702090729/https://docs.rtems.org/branches/ master/user/exe/loader.html.
- [2] ARINC 653. https://en.wikipedia.org/wiki/ARINC_6 53.
- [3] CAN bus Wikipedia. https://en.wikipedia.org/wiki/ CAN_bus.
- [4] CHERI-RISC-V. https://www.cl.cam.ac.uk/research/ security/ctsrd/cheri/cheri-risc-v.html.
- [5] FreeRTOS-MPU: Memory Protection Unit (MPU) Support. ht tps://web.archive.org/web/20211031125921/https: //www.freertos.org/FreeRTOS-MPU-memory-protectio n-unit.html.
- [6] FreeRTOS TCP/IP Stack Vulnerabilities | Mobile Security Blog. https://blog.zimperium.com/freertos-tcpip-stackvulnerabilities-details/.
- [7] FreeRTOS+TCP and FreeRTOS+FAT Examples. https://www.freertos.org/FreeRTOS-Plus/FreeRTOS_Plus_TCP/TCP _FAT_demo_projects.html#Free_TCPIP_FAT_examples.
- [8] NVD Vulnerabilities. https://nvd.nist.gov/vuln.
- [9] RTEMS Real Time Operating System (RTOS) (26th July 2021). https://web.archive.org/web/20210726094718/https: //www.rtems.org/.
- [10] SAE J1939 Wikipedia. https://en.wikipedia.org/wiki/ SAE_J1939.
- [11] The Arm Mbed uVisor. https://github.com/ARMmbed/uvisor.
- [12] V. Ananda Kumar, Krishan K. Pandey, and Devendra Kumar Punia. Cyber security threats in the power sector: Need for a domain specific regulatory framework in India. *Energy Policy*, 65:126–133, 2014.
- [13] William E. Boebert and Richard Y. Kain. Further note on the confinement problem. *IEEE Annual International Carnahan Conference on Security Technology, Proceedings*, pages 198–203, 1996.
- [14] Ferdi NAND Brasser, Brahim El Mahjoub, Ahmad Reza Sadeghi, Christian Wachsmann, and Patrick Koeberl. TyTAN: Tiny trust anchor for tiny devices. *Proceedings - Design Automation Conference*, 2015-July, 2015.
- [15] Stephen Checkoway, Damon McCoy, Brian Kantor, Danny Anderson, Hovav Shacham, Stefan Savage, Karl Koscher, Alexei Czeskis, Franziska Roesner, and Tadayoshi Kohno. Comprehensive experimental analyses of automotive attack surfaces. *Proceedings of the 20th USENIX Security Symposium*, pages 77–92, 2011.
- [16] Catalin Cimpanu. Microsoft: 70 percent of all security bugs are memory safety issues. https://www.zdnet.com/article/ microsoft-70-percent-of-all-security-bugs-arememory-safety-issues.
- [17] Abraham A Clements, Naif Saleh Almakhdhub, Saurabh Bagchi, and Mathias Payer. {ACES}: Automatic compartments for embedded systems. In 27th {USENIX} Security Symposium ({USENIX} Security 18), pages 65–82, 2018.
- [18] Andrei Costin, Jonas Zaddach, Aurélien Francillon, and Davide Balzarotti. A large-scale analysis of the security of embedded firmwares. *Proceedings of the 23rd USENIX Security Symposium*, pages 95–110, 2014.

- [19] Ang Cui and Salvatore J Stolfo. A quantitative analysis of the insecurity of embedded network devices: results of a wide-area scan. In *Proceedings of the 26th Annual Computer Security Applications Conference*, pages 97–106, 2010.
- [20] Robert C Daley and Jack B Dennis. Virtual memory, processes, and sharing in multics. *Communications of the ACM*, 11(5):306– 312, 1968.
- [21] Brooks Davis, Robert N M Watson, Alexander Richardson, Peter G Neumann, Simon W Moore, John Baldwin, David Chisnall, Jessica Clarke, Nathaniel Wesley Filardo, Khilan Gudka, and Others. CheriABI: Enforcing valid pointer provenance and minimizing pointer privilege in the POSIX C run-time environment. In Proceedings of the Twenty-Fourth International Conference on Architectural Support for Programming Languages and Operating Systems, pages 379–393, 2019.
- [22] Brooks Davis, Robert N.M. Watson, Alexander Richardson, Peter G. Neumann, Simon W. Moore, John Baldwin, David Chisnall, James Clarke, Nathaniel Wesley Filardo, Khilan Gudka, Alexandre Joannou, Ben Laurie, A. Theodore Markettos, J. Edward Maste, Alfredo Mazzinghi, Edward Tomasz Napierala, Robert M. Norton, Michael Roe, Peter Sewell, Stacey Son, and Jonathan Woodruff. CheriABI: Enforcing Valid Pointer Provenance and Minimizing Pointer Privilege in the POSIX C Run-time Environment. *International Conference on Architectural Support for Programming Languages and Operating Systems ASPLOS*, pages 379–393, 2019.
- [23] Lawrence Esswood. CheriOS: designing an untrusted singleaddress-space capability operating system utilising capability hardware and a minimal hypervisor. PhD thesis, University of Cambridge, 2021.
- [24] Khilan Gudka, Robert NM Watson, Jonathan Anderson, David Chisnall, Brooks Davis, Ben Laurie, Ilias Marinos, Peter G Neumann, and Alex Richardson. Clean application compartmentalization with soaap. In Proceedings of the 22nd ACM SIGSAC Conference on Computer and Communications Security, pages 1016–1031, 2015.
- [25] Paul A Karger. Limiting the damage potential of discretionary trojan horses. In *1987 IEEE Symposium on Security and Privacy*, pages 32–32. IEEE, 1987.
- [26] Douglas Kilpatrick. Privman: A library for partitioning applications. In USENIX Annual Technical Conference, FREENIX Track, pages 273–284, 2003.
- [27] Chung Hwan Kim, Taegyu Kim, Hongjun Choi, Zhongshu Gu, Byoungyoung Lee, Xiangyu Zhang, and Dongyan Xu. Securing Real-Time Microcontroller Systems through Customized Memory View Switching. (February), 2018.
- [28] Gerwin Klein, Kevin Elphinstone, Gernot Heiser, June Andronick, David Cock, Philip Derrin, Dhammika Elkaduwe, Kai Engelhardt, Rafal Kolanski, Michael Norrish, and Others. seL4: Formal verification of an OS kernel. In *Proceedings of the ACM SIGOPS 22nd symposium on Operating systems principles*, pages 207–220, 2009.
- [29] Paul Kocher, Ruby Lee, Gary McGraw, and Anand Raghunathan. Security as a new dimension in embedded system design. In Proceedings of the 41st annual Design Automation Conference, pages 753–760, 2004.
- [30] Patrick Koeberl, Steffen Schulz, Ahmad Reza Sadeghi, and Vijay Varadharajan. TrustLite: A security architecture for tiny embedded devices. *Proceedings of the 9th European Conference on Computer Systems, EuroSys 2014*, 2014.
- [31] Karl Koscher, Alexei Czeskis, Franziska Roesner, Shwetak Patel, Tadayoshi Kohno, Stephen Checkoway, Damon McCoy, Brian Kantor, Danny Anderson, Hovav Shacham, and Others. Experimental security analysis of a modern automobile. In Security and Privacy (SP), 2010 IEEE Symposium on, pages 447–462. IEEE, 2010.
- [32] Amit Levy, Bradford Campbell, Branden Ghena, Daniel B Giffin, Pat Pannuto, Prabal Dutta, and Philip Levis. Multiprogramming a 64kb computer safely and efficiently. In *Proceedings of the 26th Symposium on Operating Systems Principles*, pages 234–251, 2017.
- [33] Henry M Levy. Capability-based computer systems. Digital Press, 1984.
- [34] Arm Limited. Arm Architecture Reference Manual Supplement -Morello for A-Profile Architecture. https://developer.arm. com/documentation/ddi0606/latest.
- [35] Charlie Miller and Chris Valasek. A Survey of Remote Automotive Attack Surfaces. *Defcon* 22, pages 1–90, 2014.

- [36] Mark S Miller, Ka-Ping Yee, and Jonathan Shapiro. Capability Myths Demolished. Technical Report SRL2003-02, Johns Hopkins University Systems Research Laboratory, 2003.
- [37] David M. Nicoul. Hacking the lights out. Computer viruses have taken out hardened industrial control systems. The electrical power grid may be next. *Scientific American*, 305(1):70–75, 2011.
- [38] Dorottya Papp, Zhendong Ma, and Levente Buttyan. Embedded systems security: Threats, vulnerabilities, and attack taxonomy. 2015 13th Annual Conference on Privacy, Security and Trust, PST 2015, pages 145–152, 2015.
- [39] Sri Parameswaran and Tilman Wolf. Embedded systems security—an overview. *Design Automation for Embedded Systems*, 12(3):173–183, 2008.
- [40] Niels Provos, Markus Friedl, and Peter Honeyman. Preventing privilege escalation. In USENIX Security Symposium, 2003.
- [41] Jerome H Saltzer. Protection and the control of information sharing in multics. *Communications of the ACM*, 17(7):388–402, 1974.
- [42] Jerome H. Saltzer and Michael D. Schroeder. The Protection of Information in Computer Systems. *Proceedings of the IEEE*, 63(9):1278–1308, 1975.
- [43] Abderrahmane Sensaoui, Oum-El-Kheir Aktouf, David Hely, and Stephane Di Vito. An in-depth study of mpu-based isolation techniques. *Journal of Hardware and Systems Security*, 3(4):365– 381, 2019.
- [44] Jonathan S Shapiro, Jonathan M Smith, and David J Farber. EROS: a fast capability system. In Proceedings of the seventeenth ACM symposium on Operating systems principles, pages 170– 185, 1999.
- [45] Molugu Surya Virat, S. M. Bindu, B. Aishwarya, B. N. Dhanush, and Maniunath R. Kounte. Security and Privacy Challenges in Internet of Things. *Proceedings of the 2nd International Conference on Trends in Electronics and Informatics, ICOEI* 2018, pages 454–460, 2018.
- [46] Robert N M Watson, Jonathan Anderson, Ben Laurie, and Kris Kennaway. Capsicum: Practical Capabilities for UNIX. USENIX Security Symposium, 46:2, 2010.
- [47] Robert N M Watson, Jonathan Woodruff, Peter G Neumann, Simon W Moore, Jonathan Anderson, David Chisnall, Nirav Dave, Brooks Davis, Khilan Gudka, Ben Laurie, and Others. Cheri: A hybrid capability-system architecture for scalable software compartmentalization. In 2015 IEEE Symposium on Security and Privacy, pages 20–37. IEEE, 2015.
- [48] Wikipedia contributors. Arm cortex-a Wikipedia, the free encyclopedia. https://en.wikipedia.org/w/index.php?t itle=ARM_Cortex-A&oldid=1061921480, 2021. [Online; accessed 16-February-2022].
- [49] Wikipedia contributors. Arm architecture security extensions Wikipedia, the free encyclopedia. https://en.wikipedia.o rg/w/index.php?title=ARM_architecture#Security_e xtensions, 2022. [Online; accessed 16-February-2022].
- [50] Wikipedia contributors. Arm cortex-m Wikipedia, the free encyclopedia. https://en.wikipedia.org/w/index.php?t itle=ARM_Cortex-M&oldid=1070148237, 2022. [Online; accessed 16-February-2022].
- [51] Hongyan Xia, Jonathan Woodruff, Hadrien Barral, Lawrence Esswood, Alexandre Joannou, Robert Kovacsics, David Chisnall, Michael Roe, Brooks Davis, Edward Napierala, John Baldwin, Khilan Gudka, Peter G Neumann, Alexander Richardson, Simon W Moore, and Robert N M Watson. CheriRTOS: A Capability Model for Embedded Devices. In Proceedings of the 36th IEEE International Conference on Computer Design (ICCD '18), pages 92–99. IEEE.
- [52] Wei Zhou, Le Guan, Peng Liu, and Yuqing Zhang. Good motive but bad design: Why ARM MPU has become an outcast in embedded systems. arXiv preprint arXiv:1908.03638, 2019.