Searches for Connections between Dark Matter and High-Energy Neutrinos with IceCube

IceCube Collaboration

R. Abbasi,¹⁶ M. Ackermann,⁶⁰ J. Adams,¹⁷ J. A. Aguilar,¹¹ M. Ahlers,²¹ M. Ahrens,⁵⁰ J.M. Alameddine,²² A. A. Alves Jr.,³⁰ N. M. Amin,⁴² K. Andeen,⁴⁰ T. Anderson,⁵⁷ G. Anton,²⁵ C. Argüelles,¹³ Y. Ashida,³⁸ S. Athanasiadou,⁶⁰ S. Axani,¹⁴ X. Bai,⁴⁶ A. Balagopal V.,³⁸ M. Baricevic,³⁸ S. W. Barwick,²⁹ V. Basu,³⁸ S. Baur,¹¹ \ddot{R} . Bay,⁷ J. J. Beatty,^{19,20} K.-H. Becker,⁵⁹ J. Becker Tjus,¹⁰ J. Beise,⁵⁸ C. Bellenghi,²⁶ S. Benda,³⁸ S. BenZvi,⁴⁸ D. Berley,¹⁸ E. Bernardini,^{60,a} D. Z. Besson,³³ G. Binder,^{7,8} D. Bindig,⁵⁹ E. Blaufuss,¹⁸ S. Blot,⁶⁰ F. Bontempo,³⁰ J. Y. Book,¹³ J. Borowka,⁰ S. Böser,³⁹ O. Botner,⁵⁸ J. Böttcher,⁰ E. Bourbeau,²¹ F. Bradascio,⁶⁰ J. Braun,³⁸ B. Brinson,⁵ S. Bron,²⁷ J. Brostean-Kaiser,⁶⁰ R. T. Burley,¹ R. S. Busse,⁴¹ M. A. Campana,⁴⁵ E. G. Carnie-Bronca,¹ C. Chen,⁵ Z. Chen,⁵¹ D. Chirkin,³⁸ K. Choi,⁵² B. A. Clark,²³ K. Clark,³² L. Classen,⁴¹ A. Coleman,⁴² G. H. Collin,¹⁴ A. Connolly,^{19,20} J. M. Conrad,¹⁴ P. Coppin,¹² P. Correa,¹² D. F. Cowen,^{56,57} R. Cross,⁴⁸ C. Dappen,⁰ P. Dave,⁵ C. De Clercq,¹² J. J. DeLaunay,⁵⁵ D. Delgado López,¹³ H. Dembinski,⁴² K. Deoskar,⁵⁰ A. Desai,³⁸ P. Desiati,³⁸ K. D. de Vries, 12 G. de Wasseige, 35 T. DeYoung, 23 A. Diaz, 14 J. C. Díaz-Vélez,³⁸ M. Dittmer,⁴¹ H. Dujmovic,³⁰ M. A. DuVernois,³⁸ T. Ehrhardt,³⁹ P. Eller,²⁶ R. Engel,^{30,31} H. Erpenbeck,⁰ J. Evans,¹⁸ P. A. Evenson,⁴² K. L. Fan,¹⁸ A. R. Fazely,⁶ A. Fedynitch,⁵⁴ N. Feigl,⁹ S. Fiedlschuster,²⁵ A. T. Fienberg,⁵⁷ C. Finley,⁵⁰ L. Fischer,⁶⁰ D. Fox,⁵⁶ A. Franckowiak,^{10,60} E. Friedman,¹⁸ A. Fritz,³⁹ P. Fürst,⁰ T. K. Gaisser,⁴² J. Gallagher,³⁷ E. Ganster,⁰ A. Garcia,¹³ S. Garrappa,⁶⁰ L. Gerhardt,⁸ A. Ghadimi,⁵⁵ C. Glaser,⁵⁸ T. Glauch,²⁶ T. Glüsenkamp,²⁵ N. Goehlke,³¹ J. G. Gonzalez,⁴² S. Goswami,⁵⁵ D. Grant,²³ T. Grégoire,⁵⁷ S. Griswold,⁴⁸ C. Günther,⁰ P. Gutjahr,²² C. Haack,²⁶ A. Hallgren,⁵⁸ R. Halliday,²³ L. Halve,⁰ F. Halzen,³⁸ H.

Hamdaoui,⁵¹ M. Ha Minh,²⁶ K. Hanson,³⁸ J. Hardin,^{14,38} A. A. Harnisch,²³ A. Haungs,³⁰ K. Helbing,⁵⁹ J. Hellrung,⁰ F. Henningsen,²⁶ E. C. Hettinger,²³ L. Heuermann,⁰ S. Hickford,⁵⁹ J. Hignight,²⁴ C. Hill,¹⁵ G. C. Hill,¹ K. D. Hoffman,¹⁸ K. Hoshina,^{38,b} W. Hou,³⁰ M. Huber,²⁶ T. Huber,³⁰ K. Hultqvist,⁵⁰ M. Hünnefeld,²² R. Hussain,³⁸ K. Hymon,²² S. In,⁵² N. lovine,¹¹ A. Ishihara,¹⁵ M. Jansson,⁵⁰ G. S. Japaridze,⁴ M. Jeong,⁵² M. Jin,¹³ B. J. P. Jones,³ D. Kang,³⁰ W. Kang,⁵² X. Kang,⁴⁵ A. Kappes,⁴¹ D. Kappesser,³⁹ L. Kardum,²² T. Karg,⁶⁰ M. Karl,²⁶ A. Karle,³⁸ U. Katz,²⁵ M. Kauer,³⁸ J. L. Kelley,³⁸ A. Kheirandish,⁵⁷ K. Kin,¹⁵ J. Kiryluk,⁵¹ S. R. Klein,^{7,8} A. Kochocki,²³ R. Koirala,⁴² H. Kolanoski,⁹ T. Kontrimas,²⁶ L. Köpke,³⁹ C. Kopper,²³ S. Kopper,⁵⁵ D. J. Koskinen,²¹ P. Koundal,³⁰ M. Kovacevich,⁴⁵ M. Kowalski,^{9,60} T. Kozynets,²¹ E. Krupczak,²³ E. Kun,¹⁰ N. Kurahashi,⁴⁵ N. Lad,⁶⁰ C. Lagunas Gualda,⁶⁰ M. J. Larson,¹⁸ F. Lauber,⁵⁹ J. P. Lazar,^{13,38} J. W. Lee, 52 K. Leonard, 38 A. Leszczyńska, 42 M. Lincetto, 10 Q. R. Liu,³⁸ M. Liubarska,²⁴ E. Lohfink,³⁹ C. J. Lozano Mariscal,⁴¹ L. Lu,³⁸ F. Lucarelli,²⁷ A. Ludwig,^{23,34} W. Luszczak,³⁸ Y. Lyu,^{7,8} W. Y. Ma,⁶⁰ J. Madsen,³⁸ K. B. M. Mahn,²³ Y. Makino,³⁸ S. Mancina,³⁸ W. Marie Sainte,³⁸ I. C. Maris,¹¹ I. Martinez-Soler,¹³ R. Maruyama,⁴³ S. McCarthy,³⁸ T. McElroy,²⁴ F. McNally,³⁶ J. V. Mead,²¹ K. Meagher,³⁸ S. Mechbal,⁶⁰ A. Medina,²⁰ M. Meier,¹⁵ S. Meighen-Berger,²⁶ Y. Merckx,¹² J. Micallef,²³ D. Mockler,¹¹ T. Montaruli,²⁷ R. W. Moore,²⁴ R. Morse,³⁸ T. Mukherjee,³⁰ R. Naab,⁶⁰ R. Nagai,¹⁵ U. Naumann,⁵⁹ J. Necker,⁶⁰ L. V. Nguy[~],²³ H. Niederhausen,²³ M. U. Nisa,²³ S. C. Nowicki,²³ A. Obertacke Pollmann,⁵⁹ M. Oehler,³⁰ B. Oeyen,²⁸ A. Olivas,¹⁸ J. Osborn,³⁸ E. O'Sullivan,⁵⁸ H. Pandya,⁴² D. V. Pankova,⁵⁷ N. Park,³² G. K. Parker,³ E. N. Paudel,⁴² L. Paul,⁴⁰ C. Pérez de los Heros,⁵⁸ L. Peters,⁰ J. Peterson,³⁸ S. Philippen,⁰ S. Pieper,⁵⁹ A. Pizzuto,³⁸ M. Plum,⁴⁶ Y. Popovych,³⁹ A. Porcelli,²⁸ M. Prado Rodriguez,³⁸ B. Pries,²³ G. T. Przybylski,⁸ C. Raab,¹¹ J. Rack-Helleis,³⁹ A. Raissi,¹⁷ M. Rameez,²¹ K. Rawlins,² I. C. Rea,²⁶ Z. Rechav,³⁸ A. Rehman,⁴² P. Reichherzer,¹⁰ G. Renzi,¹¹ E. Resconi,²⁶ S. Reusch,⁶⁰ W. Rhode,²² M. Richman,⁴⁵ B. Riedel,³⁸ E. J. Roberts,¹ S. Robertson,^{7,8} G. Roellinghoff,⁵² M. Rongen,³⁹ C. Rott,^{49,52} T. Ruhe,²² D. Ryckbosch,²⁸ D. Rysewyk Cantu,²³ I. Safa,^{13,38} J. Saffer,³¹ D. Salazar-Gallegos,²³ P. Sampathkumar,³⁰ S. E. Sanchez Herrera.²³ A. Sandrock.²² M. Santander.⁵⁵ S. Sarkar.²⁴ S. Sarkar.⁴⁴

K. Satalecka,⁶⁰ M. Schaufel,⁰ H. Schieler,³⁰ S. Schindler,²⁵ T. Schmidt,¹⁸ A. Schneider,³⁸ J. Schneider,²⁵ F. G. Schröder,^{30,42} L. Schumacher,²⁶ G. Schwefer,⁰ S. Sclafani,⁴⁵ D. Seckel,⁴² S. Seunarine,⁴⁷ A. Sharma,⁵⁸ S. Shefali,³¹ N. Shimizu,¹⁵ M. Silva,³⁸ B. Skrzypek,¹³ B. Smithers,³ R. Snihur,³⁸ J. Soedingrekso,²² A. Sogaard,²¹ D. Soldin,⁴² C. Spannfellner,²⁶ G. M. Spiczak,⁴⁷ C. Spiering,⁶⁰ M. Stamatikos,²⁰ T. Stanev,⁴² R. Stein,⁶⁰ J. Stettner,⁰ T. Stezelberger,⁸ T. Stürwald,⁵⁹ T. Stuttard,²¹ G. W. Sullivan,¹⁸ I. Taboada,⁵ S. Ter-Antonyan,⁶ J. Thwaites,³⁸ S. Tilav,⁴² K. Tollefson,²³ C. Tönnis,⁵³ S. Toscano,¹¹ D. Tosi,³⁸ A. Trettin,⁶⁰ M. Tselengidou, 25 C. F. Tung, 5 A. Turcati, 26 R. Turcotte, 30 J. P. Twagirayezu,²³ B. Ty,³⁸ M. A. Unland Elorrieta,⁴¹ K. Upshaw,⁶ N. Valtonen-Mattila,⁵⁸ J. Vandenbroucke,³⁸ N. van Eijndhoven,¹² D. Vannerom,¹⁴ J. van Santen,⁶⁰ J. Veitch-Michaelis,³⁸ S. Verpoest,²⁸ C. Walck, ⁵⁰ W. Wang, ³⁸ T. B. Watson, ³ C. Weaver, ²³ P. Weigel, ¹⁴ A. Weindl,³⁰ J. Weldert,³⁹ C. Wendt,³⁸ J. Werthebach,²² M. Weyrauch,³⁰ N. Whitehorn,^{23,34} C. H. Wiebusch,⁰ N. Willey,²³ D. R. Williams.⁵⁵ M. Wolf.³⁸ G. Wrede.²⁵ J. Wulff.¹⁰ X. W. Xu.⁶ J. P. Yanez,²⁴ E. Yildizci,³⁸ S. Yoshida,¹⁵ S. Yu,²³ T. Yuan,³⁸ Z. Zhang,⁵¹ and P. Zhelnin¹³

 $^0\mathrm{III}.$ Physikalisches Institut, RWTH Aachen University, D-52056 Aachen, Germany

- ¹Department of Physics, University of Adelaide, Adelaide, 5005, Australia
- ²Dept. of Physics and Astronomy, University of Alaska Anchorage, 3211 Providence Dr., Anchorage, AK 99508, USA
- ³Dept. of Physics, University of Texas at Arlington, 502 Yates St., Science Hall Rm 108, Box 19059, Arlington, TX 76019, USA
- ⁴CTSPS, Clark-Atlanta University, Atlanta, GA 30314, USA
- ⁵School of Physics and Center for Relativistic Astrophysics, Georgia Institute of Technology, Atlanta, GA 30332, USA
- ⁶Dept. of Physics, Southern University, Baton Rouge, LA 70813, USA
- ⁷Dept. of Physics, University of California, Berkeley, CA 94720, USA
- ⁸Lawrence Berkeley National Laboratory, Berkeley, CA 94720, USA
- ⁹Institut für Physik, Humboldt-Universität zu Berlin, D-12489 Berlin, Germany

¹⁰Fakultät für Physik & Astronomie, Ruhr-Universität Bochum, D-44780 Bochum, Germany

¹¹Université Libre de Bruxelles, Science Faculty CP230, B-1050 Brussels, Belgium

- ¹²Vrije Universiteit Brussel (VUB), Dienst ELEM, B-1050 Brussels, Belgium
- ¹³Department of Physics and Laboratory for Particle Physics and Cosmology, Harvard University, Cambridge, MA 02138, USA
- ¹⁴Dept. of Physics, Massachusetts Institute of Technology, Cambridge, MA 02139, USA
- ¹⁵Dept. of Physics and The International Center for Hadron Astrophysics, Chiba University, Chiba 263-8522, Japan

- ¹⁶Department of Physics, Loyola University Chicago, Chicago, IL 60660, USA
- ¹⁷Dept. of Physics and Astronomy, University of Canterbury, Private Bag 4800, Christchurch, New Zealand
- ¹⁸Dept. of Physics, University of Maryland, College Park, MD 20742, USA
- ¹⁹Dept. of Astronomy, Ohio State University, Columbus, OH 43210, USA
- ²⁰Dept. of Physics and Center for Cosmology and Astro-Particle Physics, Ohio State University, Columbus, OH 43210, USA
- ²¹Niels Bohr Institute, University of Copenhagen, DK-2100 Copenhagen, Denmark
- ²²Dept. of Physics, TU Dortmund University, D-44221 Dortmund, Germany
- ²³Dept. of Physics and Astronomy, Michigan State University, East Lansing, MI 48824, USA
- ²⁴Dept. of Physics, University of Alberta, Edmonton, Alberta, Canada T6G 2E1
- ²⁵Erlangen Centre for Astroparticle Physics, Friedrich-Alexander-Universität Erlangen-Nürnberg, D-91058 Erlangen, Germany
- $^{26}\mbox{Physik-department},$ Technische Universität München, D-85748 Garching, Germany
- ²⁷Département de physique nucléaire et corpusculaire, Université de Genève, CH-1211 Genève, Switzerland
- ²⁸Dept. of Physics and Astronomy, University of Gent, B-9000 Gent, Belgium
- ²⁹Dept. of Physics and Astronomy, University of California, Irvine, CA 92697, USA
- ³⁰Karlsruhe Institute of Technology, Institute for Astroparticle Physics, D-76021 Karlsruhe, Germany
- ³¹Karlsruhe Institute of Technology, Institute of Experimental Particle Physics, D-76021 Karlsruhe, Germany
- ³²Dept. of Physics, Engineering Physics, and Astronomy, Queen's University, Kingston, ON K7L 3N6, Canada
- ³³Dept. of Physics and Astronomy, University of Kansas, Lawrence, KS 66045, USA
- ³⁴Department of Physics and Astronomy, UCLA, Los Angeles, CA 90095, USA
- ³⁵Centre for Cosmology, Particle Physics and Phenomenology CP3, Université catholique de Louvain, Louvain-la-Neuve, Belgium
- ³⁶Department of Physics, Mercer University, Macon, GA 31207-0001, USA
- ³⁷Dept. of Astronomy, University of Wisconsin–Madison, Madison, WI 53706, USA
- ³⁸Dept. of Physics and Wisconsin IceCube Particle Astrophysics Center, University of Wisconsin–Madison, Madison, WI 53706, USA
- ³⁹Institute of Physics, University of Mainz, Staudinger Weg 7, D-55099 Mainz, Germany
- ⁴⁰Department of Physics, Marquette University, Milwaukee, WI, 53201, USA
- 41 Institut für Kernphysik, Westfälische Wilhelms-Universität Münster, D-48149 Münster, Germany
- ⁴²Bartol Research Institute and Dept. of Physics and Astronomy, University of Delaware, Newark, DE 19716, USA
- ⁴³Dept. of Physics, Yale University, New Haven, CT 06520, USA
- ⁴⁴Dept. of Physics, University of Oxford, Parks Road, Oxford OX1 3PU, UK
- ⁴⁵Dept. of Physics, Drexel University, 3141 Chestnut Street, Philadelphia, PA 19104, USA
- ⁴⁶Physics Department, South Dakota School of Mines and Technology, Rapid City, SD 57701, USA
- ⁴⁷Dept. of Physics, University of Wisconsin, River Falls, WI 54022, USA

- ⁴⁸Dept. of Physics and Astronomy, University of Rochester, Rochester, NY 14627, USA
- ⁴⁹Department of Physics and Astronomy, University of Utah, Salt Lake City, UT 84112, USA
- ⁵⁰Oskar Klein Centre and Dept. of Physics, Stockholm University, SE-10691 Stockholm, Sweden
- ⁵¹Dept. of Physics and Astronomy, Stony Brook University, Stony Brook, NY 11794-3800, USA
- ⁵²Dept. of Physics, Sungkyunkwan University, Suwon 16419, Korea
- ⁵³Institute of Basic Science, Sungkyunkwan University, Suwon 16419, Korea
- ⁵⁴Institute of Physics, Academia Sinica, Taipei, 11529, Taiwan
- ⁵⁵Dept. of Physics and Astronomy, University of Alabama, Tuscaloosa, AL 35487, USA
- ⁵⁶Dept. of Astronomy and Astrophysics, Pennsylvania State University, University Park, PA 16802, USA
- ⁵⁷Dept. of Physics, Pennsylvania State University, University Park, PA 16802, USA
- ⁵⁸Dept. of Physics and Astronomy, Uppsala University, Box 516, S-75120 Uppsala, Sweden
- ⁵⁹Dept. of Physics, University of Wuppertal, D-42119 Wuppertal, Germany

⁶⁰DESY, D-15738 Zeuthen, Germany

^aalso at Università di Padova, I-35131 Padova, Italy

^balso at Earthquake Research Institute, University of Tokyo, Bunkyo, Tokyo 113-0032, Japan

Abstract. In this work, we present the results of searches for signatures of dark matter decay or annihilation into Standard Model particles, and secret neutrino interactions with dark matter. Neutrinos could be produced in the decay or annihilation of galactic or extragalactic dark matter. Additionally, if an interaction between dark matter and neutrinos exists then dark matter will interact with extragalactic neutrinos. In particular galactic dark matter will induce an anisotropy in the neutrino sky if this interaction is present. We use seven and a half years of the High-Energy Starting Event (HESE) sample data, which measures neutrinos in the energy range of approximately 60 TeV to 10 PeV, to study these phenomena. This all-sky event selection is dominated by extragalactic neutrinos. For dark matter of $\sim 1 \text{ PeV}$ in mass, we constrain the velocity-averaged annihilation cross section to be smaller than 10^{-23} cm³/s for the exclusive $\mu^+\mu^-$ channel and 10^{-22} cm³/s for the $b\bar{b}$ channel. For the same mass, we constrain the lifetime of dark matter to be larger than 10^{28} s for all channels studied, except for decaying exclusively to $b\bar{b}$ where it is bounded to be larger than 10^{27} s. Finally, we also search for evidence of astrophysical neutrinos scattering on galactic dark matter in two scenarios. For fermionic dark matter with a vector mediator, we constrain the dimensionless coupling associated with this interaction to be less than 0.1 for dark matter mass of $0.1 \,\mathrm{GeV}$ and a mediator mass of 10^{-4} GeV. In the case of scalar dark matter with a fermionic mediator, we constrain the coupling to be less than 0.1 for dark matter and mediator masses below 1 MeV.

Contents

1	Introduction	1
2	Event selection	2
3	Signal expectations3.1 Dark Matter Decay or Annihilation3.2 Dark Matter Scattering	3 4 6
4	Analysis method	7
5	Results	10
6	Conclusions	12
\mathbf{A}	Comparison with other dark matter profiles	Supplemental Material– S1

1 Introduction

Despite numerous dedicated experimental searches, the elusive nature of dark matter [1] remains one of the most important problems in modern physics. High-energy neutrinos provide a new gateway to search indirectly for dark matter. The recent observation of a high-energy astrophysical neutrino flux by the IceCube Neutrino Observatory [2–8], whose origin remains to be understood, brings a unique opportunity to search for new phenomena [9]. The IceCube data sample allows us to test many previously experimentally inaccessible dark matter models and probe relations between the dark matter and the neutrino sector [10].

Studies of processes where self-annihilating dark matter captured in the Sun or Earth [11– 77] have resulted in competitive bounds on the dark matter-nucleon scattering cross section. Searches for self-annihilating dark matter from the galactic halo near the galactic center have constrained the dark matter self-annihilation cross section [78–80]. Despite the progress in searching for high-energy and low-energy neutrinos of *scotogenic* origin [81–86] there is so far no compelling signal for dark matter in neutrinos [1, 79, 87, 88]. In this work, we perform a new analysis on the highest energy neutrinos observed so far, looking for evidence of a connection between dark matter and high-energy neutrinos.

The IceCube Neutrino Observatory [89] which is located at the geographic South Pole consists of 5160 digital optical sensor modules (DOMs) [90, 91] distributed over 86 strings installed between 1.5 km and 2.5 km below the surface of the Antarctic ice [92]. A surface air-shower array, called IceTop [93], complements the in-ice detector by performing dedicated measurements of the cosmic-ray spectrum and providing rejection power for cosmic-ray events. In the ice, vertical strings of DOMs are separated by about 125 m horizontally and on each string DOMs are spaced 17 m apart vertically. A denser sub-array located in the bottom center of the detector is referred to as DeepCore [94] and gives access to neutrino events below 100 GeV. This sub-array is important for low-energy neutrino measurements [95], but is not of primary interest in this paper.

In this work, we report results based on an IceCube data sample of high-energy starting neutrino events from a data-taking period of approximately 7.5 years. This data sample has

been analyzed using improved modeling of the detector response and the ice properties [8]. We investigate two dark matter scenarios: one where decaying or self-annihilating dark matter with masses above 100 TeV produced neutrinos, and a second one with dark matter-neutrino interactions for dark matter masses below 1 GeV.

In the first analysis, we search for signatures of dark matter self-annihilation or decay, that directly or indirectly produce high-energy neutrinos, in the galactic center, halo, and with extragalactic origins [96]. This signal could emerge as a component of the astrophysical neutrino flux with a specific directional distribution and energy spectrum [97–99]. The directional distribution is defined by the galactic dark matter halo profile [100, 101], while the energy spectrum depends on the dark matter mass and annihilation channels; see [102] for an extended discussion. The analysis presented uses both the directional and energy distribution, which results in a more powerful — though more model-dependent — search than only using the directional information [103].

In the second analysis, we search for signatures of dark matter-neutrino interactions that occur as astrophysical neutrinos travel from their extragalactic sources to the Earth. Along the way they can interact with extragalactic dark matter producing a distinct distortion in the energy spectrum [104] and potentially altering the flavor composition [105, 106]. As they get closer to us, they interact with the galactic dark matter halo. This interaction results in high-energy neutrinos losing energy, which creates an anisotropy in the neutrino sky and attenuates the high-energy neutrino flux [81, 104], which is assumed to be originally isotropic due to the random distribution of the far away sources in the sky. In this work, we only consider anisotropy produced on the diffuse flux as it is less model-dependent on the astrophysical source spectrum and is agnostic of the source distance. For a discussion of the signatures on individual sources see [107]. All analyses described in this work were performed both in frequentist and Bayesian statistical frameworks.

Neither of the two analyses outlined above resulted in any evidence for a signal due to dark matter. Our results significantly improve upon existing experimental limits on the dark matter self-annihilation cross-sections, dark matter lifetimes, and dark matter-neutrino scattering cross-sections. The rest of this article is structured as follows: in Sec. 2 we describe the event selection used; in Sec. 3 we define the signatures of dark matter annihilation, decay, and neutrino scattering; in Sec. 4 we describe the analysis strategy and in Sec. 5 we present the results; and in Sec. 6 we conclude.

2 Event selection

This analysis uses the event selection first introduced in [3, 4] and recently updated in [8] with an updated model of the Antartic ice, a re-calibrated detector response to single photoelectrons [108], and an improved treatment of systematic uncertainties associated with the neutrino flux and detector response. We briefly review the event selection, highlighting the points most relevant for the analyses performed in this work. Further details on the event selection are provided in [8]. The high-energy starting event (HESE) selection uses the outer part of the detector as a veto to reduce the atmospheric neutrinos and muon backgrounds. The veto is formed from signals in the 'veto-DOMs' which are all DOMs in the outermost layer of strings and, for most strings, the top six layers of DOMs. Included in the veto is also the bottom layer of DOMs. A few strings were installed a little lower or higher than their neighbors and the selection of veto DOMs at the top and bottom is adapted accordingly. In addition, the DOMs in a 60 m thick horizontal layer located approximately 2100 m deep are included in the veto as this region has a higher concentration of dust. The HESE selection requires events to satisfy two criteria:

- no more than three photo-electrons (PE) in the DOMs in veto region casually connected with the reconstructed vertex,
- and a minimum of 6000 PE charge deposited in the detector volume.

More precise definitions of these criteria are given in [8]. This combination of selection criteria selects events with a neutrino interaction vertex within the fiducial volume. The effective volume of this event selection is approximately independent of the incoming neutrino direction resulting in an effective target mass on the order of 200 Mtons [8, 109] above 100 TeV.

The angular distribution of the expected extraterrestrial neutrino induced rate is dependent on the angular distribution of the flux incident on Earth and the Earth's opacity to high-energy neutrinos. The flux incident on the Earth depends on the assumed astrophysical neutrino origin [110]. In this work, we consider two types of incident astrophysical neutrino fluxes: one that is assumed isotropic, and another that is anisotropic and originates from dark matter clustered around the galactic center. The Earth opacity depends on the high-energy neutrino cross-section [111, 112] and the properties of the Earth [113, 114]. This opacity results in a decreased yield of neutrinos from directions traversing the Earth [111]. The uncertainty in the opacity is small given that at the energies relevant for this analysis, the cross-section is well-understood and the impact of the Earth density uncertainties in the opacity are small [115–117].

The angular acceptance of atmospheric neutrinos and muons produced in cosmic-ray showers in the Earth's atmosphere is modified from its production angular distribution by the Earth opacity and detector overburden, respectively. Furthermore, in the case of atmospheric neutrinos, as noted in [118], muons produced alongside neutrinos in cosmic-ray showers can trigger the veto layer, modifying the expected angular acceptance of atmospheric neutrinos. Atmospheric muons with an incident energy of 10 TeV trigger the veto with a probability of approximately 90 %, while muons at 100 TeV trigger the veto approximately 99 % of the time. The high-efficiency of muon rejection is related to a significant suppression of atmospheric neutrinos in the Southern sky, where the overburden is small enough that the muons reach the detector. This suppression was parameterized for all neutrino flavors for the first time in [119], and a more recent discussion given in [120] has quantified its uncertainties and yields new parameterizations which we use in this work.

The suppression of atmospheric neutrinos in the Southern sky makes this sample unique, giving it an all-sky coverage with high astrophysical neutrino purity. This suppression is particularly relevant for this work as the expected dark matter signatures are more pronounced in the direction of the galactic center which is in the Southern sky. As IceCube is located at the South Pole, the background from atmospheric muons and neutrinos would be very strong without the veto.

3 Signal expectations

In this section we describe how to calculate the yield of neutrinos from decay or annihilation of dark matter particles into Standard Model particles and the effect on the flux of astrophysical neutrinos caused by their scattering on dark matter particles.

3.1 Dark Matter Decay or Annihilation

In this work, we only look at the arrival directions, morphology, and deposited energies of the events, *i.e.* we are agnostic to the neutrino production distance. Thus the relevant quantity to infer the yield of neutrinos from dark matter, or the effects on the astrophysical neutrino flux, is either the dark matter density — for decay or scattering — or the square of the density — for annihilation — integrated along the line of sight (l.o.s.). This is given by

$$\mathcal{J}_{\chi}^{a}(\delta, RA) = \int_{\text{l.o.s.}} \left[\rho_{\chi}^{G}(s) \right]^{a} ds, \qquad (3.1)$$

where a can take values one or two depending on whether we consider decaying or annihilating dark matter; s parameterizes the distance from Earth along the line of sight defined by the declination, δ , and the right ascension, RA; and $\rho_{\chi}^{G}(s)$ is the dark matter galactic density. The Milky Way dark matter halo density distribution has been inferred from measurements of star rotation curves [100, 101], which has greater uncertainties close to the galactic center where the dark matter density is largest. For definiteness, we assume an Einasto halo profile with parameters and parametrization given in [121]. Then the neutrino flux at Earth from galactic dark matter decay is given by

$$\left(\frac{d\Phi}{dE_{\nu}}\right)_{dec.} = \frac{1}{4\pi m_{\chi} \tau_{\chi}} \frac{dN_{\nu}}{dE_{\nu}} \mathcal{J}_{\chi}^{1}(\delta, RA), \qquad (3.2)$$

where τ_{χ} is the dark matter lifetime and $\frac{dN_{\nu}}{dE_{\nu}}$ is the neutrino production spectrum. Similarly, the flux of neutrinos from galactic dark matter annihilation is given by

$$\left(\frac{d\Phi}{dE_{\nu}}\right)_{ann.} = \frac{\langle \sigma v \rangle}{8\pi m_{\chi}^2} \frac{dN_{\nu}}{dE_{\nu}} \mathcal{J}_{\chi}^2(\delta, RA), \tag{3.3}$$

where $\langle \sigma v \rangle$ is the velocity-averaged dark matter annihilation cross section. Additionally, for dark matter decay, the contribution from extragalactic sources is not negligible; this contribution can be from cosmological dark matter or from dark matter in galaxy clusters. The extragalactic contribution from dark matter in galaxy clusters has large uncertainties that arise from the halo mass function and the minimal halo masses [79]. As a conservative approach, we only take into account the cosmological dark matter contribution by adding the following contribution to the galactic neutrino flux

$$\frac{d\Phi}{dE_{\nu}}_{dec.}^{cos.} = \frac{\Omega_{\chi}\rho_{c}}{4\pi m_{\chi}\tau_{\chi}H_{0}} \int_{0}^{\infty} \frac{dN_{\nu}}{d(E_{\nu}(1+z))} \frac{dz}{\sqrt{\Omega_{\Lambda} + \Omega_{m}(1+z)^{3}}},$$
(3.4)

where z is the redshift, and the Λ CDM model parameters — critical density (ρ_c), Hubble parameter (H_0), cold dark matter density (Ω_{χ}), matter density (Ω_m), and energy density (Ω_{Λ}) — are taken from [122].

In order to predict the spectrum of neutrinos from dark matter decay or annihilation, namely $\frac{dN_{\nu}}{dE_{\nu}}$ used in Eqs. (3.3), (3.2), and (3.4), we proceed in the following way. The neutrino flux in the center-of-mass frame of the decaying dark matter or annihilating dark matter pair is computed. For dark matter decay, the PYTHIA-8.1 [123] package is used to generate a meta-stable spin-zero particle with a fixed mass and letting it directly decay into one of several designated channels; for details see [96]. PYTHIA partially accounts for contributions from

electroweak corrections [124] by considering the emission of W and Z bosons off fermions, but neglects, *e.g.*, electroweak triple gauge couplings; see [125] for an alternative calculation that includes these effects. Recently, these contributions have been computed in [126] for galactic dark matter and adapted to Solar and Earth dark matter neutrino fluxes in [127]. These contributions are important at our energy scale and imply that the neutrino yield, specially of low-energy neutrinos, could be higher making our result conservative.

Final-state neutrinos from these processes are counted, and their average energy distributions are calculated for each flavor, and per neutrino and antineutrino. For dark matter annihilation, we proceed similarly and assume the two annihilating dark matter particles combine into a meta-stable spin-zero state which then decays into Standard Model particles. The resulting spectrum is then equivalent to the decay spectrum of a dark matter particle with double the mass.

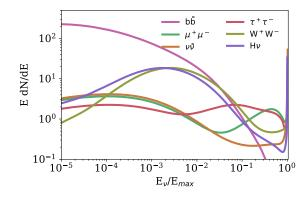


Figure 1. Neutrino distribution from dark matter decay or annihilation. Total neutrino and antineutrino per dark matter annihilation or decay for the different channels assuming a 100% branching ratio to each channel. The maximum energy is $E_{max} = m_{\chi}$ for decay and annihilation where the range of m_{χ} considered is > 10 TeV. The different colors specify different annihilation channels considered in this work.

Since the dark matter mass in our energy range is much larger than all Standard Model particles produced in the decay or annihilation channels considered, the shape of the neutrino spectra is approximately independent of the dark matter mass, *i.e.* the energy distribution $\frac{dN}{dx}$, where $x = E_{\nu}/m_{\chi}$, is the same for large m_{χ} . For a detailed discussion on the regimes of validity of this approximation see [126]. This approximation is valid for dark matter masses in the range of 100 TeV to 10 PeV and has been checked by comparing the generated spectra for different dark matter particle masses. It should be noted that this approximation breaks when additional electroweak processes are considered as discussed in [126]. The resulting energy distribution, summed up over neutrino and antineutrino as well as all flavors, can be seen in Fig. 1. Given the energy of these neutrinos and the distances at which they originate, the resulting oscillation probability frequency is very large and many oscillations are contained within our detector energy resolution. This results in the oscillation probability to be averaged out and the transition probabilities are only given by mixing elements [109, 128-134]. Thus, the neutrinos are propagated to Earth assuming averaged oscillation, with best-fit oscillation parameters taken from [135]. Examples of the expected distribution in the final analysis observables of this procedure can be seen in Fig. 2.

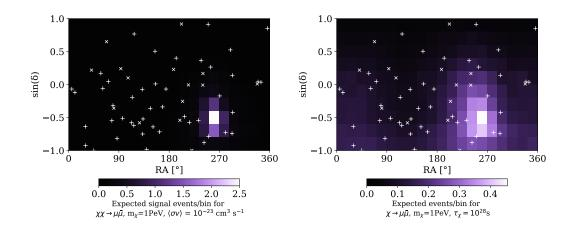


Figure 2. Expected distribution of events from dark matter annihilation and decay. The sky distribution of the expected signal contribution due to dark annihilation (left) and decay (right). For the dark matter annihilation and decay models, the expected events are shown per bin for the same binning as was used in the analysis. In this figure, the dark matter mass is assumed to be 1 PeV and the annihilation or decay channel is set to be $\mu\bar{\mu}$, with the following parameters $\langle \sigma v \rangle = 10^{-23} \text{ cm}^3 \text{ s}^{-1}$ and $\chi \to \mu\bar{\mu}$, $m_{\chi} = 1 \text{ PeV}$, $\tau_{\chi} = 10^{28} \text{ s}$, respectively. The assumed annihilation/decay channel and the dark matter mass have little influence on the shape of the expected event sky distribution. The velocity-averaged cross-section and lifetime only affect the overall normalization. In these figures, we assume the Einasto dark matter profile. Scatter points indicate the best-fit directions of events present in the HESE sample, (+) indicates events classified as cascades, while (x) marks events identified as tracks.

3.2 Dark Matter Scattering

For the dark matter-neutrino scattering analysis, we assume that dark matter, χ , is either a scalar or fermion which couples only to a mediator particle, ϕ . Correspondingly, the mediator is assumed to be either a fermion or a vector and couples to neutrinos; see [136–138] for more details on these models. The leading order dark matter-neutrino scattering diagrams considered in this work are shown in Fig. 3.

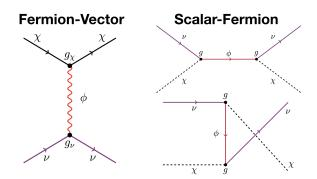


Figure 3. Lowest order Feynman diagrams of dark matter-neutrino scattering for the processes considered. The left panel shows the fermionic dark matter with a vector mediator process and right one the scalar dark matter with a fermionic mediator. In these diagrams the dark matter (χ) are shown in black, the mediator (ϕ) in light red, and the neutrino (ν) in purple.

In the case of fermionic dark matter with a vector mediator (FV) the dark matter-

neutrino total cross-section is given by [104, 138]

$$\sigma_{\chi\nu}^{FV}(E_{\nu}) = \frac{g_{\chi}^2 g_{\nu}^2}{16\pi E_{\nu}^2 m_{\chi}^2} \left[\left(m_{\phi}^2 + m_{\chi}^2 + 2E_{\nu}m_{\chi} \right) \ln \left(\frac{m_{\phi}^2 (2E_{\nu} + m_{\chi})}{m_{\chi} (4E_{\nu}^2 + m_{\phi}^2) + 2E_{\nu}m_{\phi}^2} \right) + 4E_{\nu}^2 \left(1 + \frac{m_{\chi}^2}{m_{\phi}^2} - \frac{2E_{\nu} (4E_{\nu}^2 m_{\chi} + E_{\nu}(m_{\chi}^2 + 2m_{\phi}^2) + m_{\chi}m_{\phi}^2)}{(2E_{\nu} + m_{\chi})(m_{\chi} (4E_{\nu}^2 + m_{\phi}^2) + 2E_{\nu}m_{\phi}^2)} \right) \right],$$
(3.5)

where g_{χ} is the $\chi \chi \phi$ vertex coupling strength and g_{ν} is the coupling strength for the $\phi \nu \nu$ vertex. For the scalar dark matter with a fermionic mediator (SF), the cross section is given by

$$\sigma_{\chi\nu}^{SF}(E_{\nu}) = \frac{g^4}{64\pi} \left[\frac{8E_{\nu}^2 m_{\chi}}{(2E_{\nu} + m_{\chi})(m_{\phi}^2 - m_{\chi}(2E_{\nu} + m_{\chi}))^2} + \frac{4}{m_{\chi}^2 - 2E_{\nu}m_{\chi} - m_{\phi}^2} + \frac{8}{m_{\chi}(2E_{\nu} + m_{\chi}) - m_{\phi}^2} + \left(\frac{4E_{\nu}m_{\chi} - 2(m_{\chi}^2 + 3m_{\phi}^2)}{E_{\nu}m_{\chi}(m_{\chi}(2E_{\nu} + m_{\chi}) - m_{\phi}^2)} + \frac{3}{E_{\nu}^2}\right) \ln\left(\frac{4E_{\nu}^2m_{\chi}}{m_{\phi}^2(2E_{\nu} + m_{\chi}) - m_{\chi}^3} + 1\right) \right],$$
(3.6)

where g is the coupling of the $\chi\phi\nu$ vertex. The total interaction cross section together with the dark matter column density, defined in Eq. (3.1) with $\alpha = 1$, determines the dark-matterinduced opacity, which is given by $S(E_{\nu}, \delta, RA; m_{\chi}) = e^{-\sigma(E_{\nu})\mathcal{J}^{1}(\delta, RA)/m_{\chi}}$. Contribution from baryonic matter is neglected due to the small number density $(n_{B} = 1/\text{cm}^{3})$ and the weak cross section involved. Thus, for a given dark matter mass, mediator mass, and couplings, the astrophysical flux is modified to be

$$\phi_{astro}(E_{\nu}, \delta, RA) = \mathcal{S}(E_{\nu}, \delta, RA)\phi_{astro}(E_{\nu}), \qquad (3.7)$$

where $\phi_{astro}(E_{\nu})$ is assumed to be an isotropic flavor-democratic flux with an unbroken power-law energy distribution of extragalactic origin. Note that in this approximation we neglect the secondary neutrinos from dark matter interaction, as these lower energy neutrinos give a subleading contribution given the soft astrophysical neutrino spectrum; see [104] for a detailed discussion. We also ignore the interaction with extragalactic dark matter due to the fact that this now depends on the point of origin of the neutrino and only produces an energy-spectrum signature; see [107, 139] for discussion on this topic and [140] for a similar application in the context of Lorentz invariance violation. The shadowing introduced by extragalactic dark matter introduces a an energy cut-off independent of the direction, which is hard to distinguish from a cut-off of the source spectrum. For this reason, we take a conservative approach and consider only the galactic dark matter shadow which creates a signature in energy and direction that cannot easily be mimicked by unaffected astrophysical neutrinos.

Figure 4 shows the events best-fit locations superimposed with the dark matter column density. The latter is correlated with the expected contributions to the overall neutrino signal from the dark matter annihilation, decay, and scattering models.

4 Analysis method

The observed events are assumed to be due to a combination of three components: muons and neutrinos produced in cosmic-ray air showers, neutrinos from conventional astrophysical

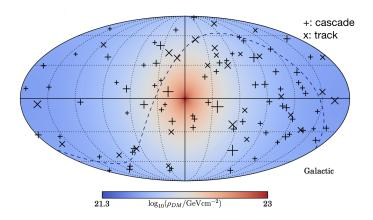


Figure 4. Distributions of events and the dark matter density effect on dark matterneutrino scattering. The directions of the observed events are shown in the figures as (+) for (double-) cascade-like events and (x) for track-like events. Larger (smaller) markers indicate a relatively higher (lower) event energy. Figure is shown in galactic coordinates. Dashed line represents the horizon.

sources, and neutrinos from dark matter. The atmospheric component is divided into three pieces: the conventional atmospheric neutrino flux, which is dominated by kaon decay in the energy range relevant for this analysis; the prompt atmospheric neutrino flux dominated by D-meson decay; and the atmospheric muon flux. The observed astrophysical neutrino flux is expected to be dominated by extragalactic contributions. In fact, the galactic contribution has been constrained to be no more than 10% of the observed astrophysical flux [141–143]. Its energy distribution is compatible with an unbroken single power-law and the flavor composition is expected to be equal for the preferred production mechanism [130, 131, 144]. Thus, in this work, we assume the astrophysical component as an unbroken power-law spectrum and a democratic flavor composition, and equal amounts of neutrinos and antineutrinos. For an in-depth discussion of the flux assumptions see [8]. Regarding the dark matter contribution to the astrophysical neutrinos, when considering dark matter decay or annihilation, the additional neutrino spectrum is modeled as discussed in Sec. 3. Finally, when considering the possibility of dark matter-neutrino scattering, we do not consider neutrinos produced from decays and self-annihilation of this dark matter as the dark matter masses that induce significant galactic opacity are much smaller than the neutrinos considered in this work. Thus, in this latter case, we modify the energy and angular distributions of the astrophysical neutrino flux to account for this new force.

The data and Monte Carlo (MC) events are binned in morphology, m; reconstructed energy, E; declination, δ ; and right ascension, RA. We use twenty equal bins in $\log_{10}(E)$ between 60 TeV and 10 PeV, ten bins in $\sin(\delta)$, twenty bins in RA, and three bins in mwhich correspond to tracks, cascades, and double cascades categories; see [8] for more details regarding the bin choice. The likelihood is a function of the dark matter model parameters, $\vec{\Theta}$, and nuisance parameters, $\vec{\eta}$, that take into account detector and flux uncertainties. The likelihood is defined as the product of the likelihood over all the bins, where the likelihood of the *i*-th bin when observing x_i events with an expectation $\mu_i(\vec{\Theta}, \vec{\eta})$ and associated MC sample size uncertainty $\sigma_i(\vec{\Theta}, \vec{\eta})$, both derived from simulation, is given by the function \mathcal{L}_{eff} defined in [145]. This likelihood function converges to a Poisson likelihood in the limit of infinite MC events and makes the likelihood shallower with increasing MC uncertainty. In symbols, the likelihood in the frequentist framework, or the unnormalized posterior density in the Bayesian framework, is given by

$$\mathcal{L}(\Theta, \eta) = \left[\prod_{m} \prod_{i}^{n_{m}} \mathcal{L}_{\text{Eff}}(\mu_{i}^{t}(\Theta, \eta), \sigma_{i}^{t}(\Theta, \eta); d_{i}^{t})\right] \prod_{s} \Pi_{s}(\eta_{s}),$$
(4.1)

where $\mu_i^t(\Theta, \eta)$ is the expected number of events in the morphology *m*-bin and *i*-th declination-RA-energy bin, $\sigma_i^t(\Theta, \eta)$ is the associated Monte Carlo uncertainty, Π_s is the constraints (priors) on the nuisance parameters, and n_m are the three morphological categories.

In this work, we derive results using both the frequentist and Bayesian frameworks. The Bayesian framework has the advantage that it treats systematic uncertainties and model parameters in the same way and reports credible upper limits on the model parameters. These are interpreted as the regions of parameter space that contain the highest posterior density for a given choice of model priors. The frequentist framework treats systematic uncertainties differently than model parameters, as discussed above. This method has the advantage that the confidence intervals constructed satisfy the coverage property. Namely that upon repetition of the measurement the true value should be contained a certain fraction of the time in the interval, enabling comparison between different experiments.

For our frequentist results, we incorporate systematic uncertainties by constructing the profile likelihood, which is done by finding the nuisance parameters for each model parameter point that maximizes the likelihood function when its multiplied by terms that represent external constraints and information as defined in Eq. (4.1); see [146] for a recent discussion on this procedure. Using the profile likelihood, we construct confidence intervals assuming Wilks' theorem [147]. For our Bayesian results, we compute the posterior distribution of the physics and nuisance parameters using the EMCEE [148] Markov-chain Monte Carlo sampler. Then, we report the posterior distributions of our physics parameters marginalized over the nuisance parameters. For more details and discussion on our statistical treatment see [8].

The sources of systematic uncertainties considered in this work, and implemented by means of nuisance parameters, encompass two categories: background modeling and detector response. The flux uncertainties nuisance parameters allow for the normalization of each of the components to float with constraints. These four independent normalizations correspond to the astrophysical flux, conventional atmospheric flux, prompt atmospheric neutrino flux, and atmospheric muon flux components. The conventional atmospheric component is allowed to float with Gaussian constraint (prior) that represents the theoretical uncertainty in this energy range, the atmospheric muon component uncertainty is constrained by using a data-driven method, and finally the prompt atmospheric component and the astrophysical neutrino components are allowed to float freely, while keeping the normalizations positive as discussed in [8]. We take into account uncertainties in the cosmic-ray spectral index by allowing it to float, rescaling the atmospheric neutrino prompt and conventional components. Additionally, we also vary the relative contribution between pions and kaons for the conventional component.

The detector uncertainties considered in this work are the absolute photon detection efficiency of the detector, various ice scattering and absorption models, and the direction and strength of the ice anisotropy. These are incorporated as continuous parameterizations which linearly interpolate between dedicated Monte Carlo sets, which were constructed by varying

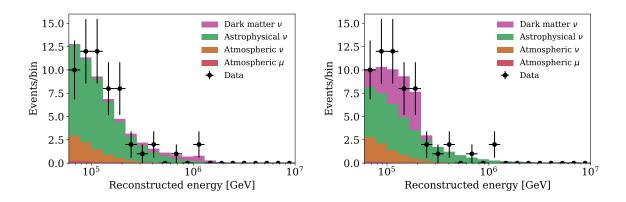


Figure 5. Best-fit energy distributions for the annihilation and decay searches. Left panel shows the best-fit energy distribution for the annihilation scenario, which happens for $\chi\chi \to \nu\bar{\nu}$ channel with $m_{\chi} = 1.23 \text{ PeV}$ and $\langle \sigma v \rangle = 2.1 \times 10^{-23} \text{ cm}^3 \text{s}^{-1}$. Right panel shows the best-fit energy distribution for the decay scenario, which happens for the $\chi \to b\bar{b}$ channel, with parameters $m_{\chi} = 389 \text{ TeV}$ and $\tau_{\chi} = 2.8 \times 10^{27} \text{s}$.

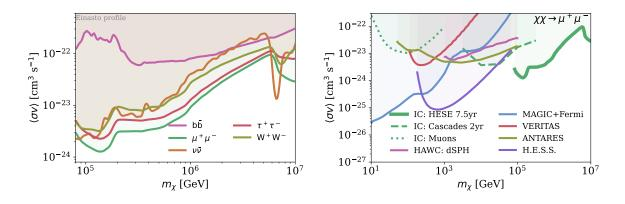


Figure 6. Limits on the dark matter velocity-averaged self-annihilation cross-section. Left panel shows the constraints for all considered annihilation channels as a function of the dark matter mass. Right panel show our constraint on the $\mu^+\mu^-$ compared with constraints from other neutrino telescopes [149] and gamma-ray observatories [150–153]. In both cases, values above the limits are excluded at a 90% C.L. The benchmark Einasto halo profile is assumed.

one systematic uncertainty parameter at a time. The fit is then allowed to change these detector parameters within priors motivated by *in-situ* measurements. These are found to be much smaller than the flux uncertainties. For an in-depth discussion on the background and detector uncertainty parameterizations see [8].

5 Results

None of the tested models resulted in significance greater than 2.5 σ (pre-trial) when compared to the null hypothesis. The energy distribution of the best-fit parameters for the dark matter annihilation and decay can be seen in Fig. 5. For the dark matter annihilation scenario, the best-fit point is found for the $\chi\chi \to \nu\bar{\nu}$ channel with $m_{\chi} = 1.23$ PeV and $\langle \sigma v \rangle = 2.1 \times 10^{-23}$ cm³s⁻¹. For the dark matter decay case the best-fit point was found to be in the same

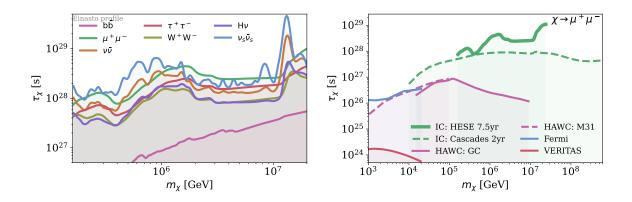


Figure 7. Limits on the dark matter lifetime. Left panel shows the constraints for all considered decay channels as a function of the dark matter mass. Right panel show our constraint compared with constraints from other neutrino telescopes [149] and gamma-ray observatories [150–153]. Lifetimes below the limits are excluded at a 90% C.L. and the benchmark Einasto halo profile is assumed. The wiggles observed in the neutrino channels are due to the fact that this was a binned analysis and the neutrino spectra is very narrow, which results in fast changes in the constraints as the signal transitions between bins.

channel with parameters $m_{\chi} = 389 \text{ TeV}$ and $\tau_{\chi} = 2.8 \times 10^{27} \text{s}$. Since these best-fit points did not result in a significant improvement over the null hypothesis we derive constraints on the dark matter contribution to the observed neutrino flux.

Despite the different treatment of the systematic uncertainties and different statistical interpretations of them, the resulting frequentist and Bayesian results were found to be numerically comparable. To allow for better comparison with previous results, we report the frequentist results for the decay and annihilation scenarios, and the Bayesian results for the scattering scenario.

The constraints on the velocity-averaged self-annihilation cross-section for annihilation can be found in Fig. 6 and the constraints on dark matter lifetime for decay in Fig. 7. The constraints on dark matter-neutrino coupling constant for scattering considering the case of the fermion-vector interaction and scalar-fermion interaction in Fig. 8.

The constraints were also computed for other halo profiles: Burkert [154] and Navarro, Frenk & White (NFW) [155]. The NFW and our baseline Einasto profiles are nearly identical and yield comparable results. The Burkert profile yields a significantly lower dark matter density in the galactic core, implying weaker constraints. For dark matter decay and scattering, which depend on the column density, this leads to slightly weaker constraints by around 10%. For dark matter annihilation, the effect is much more significant and the limits are worse by a factor as large as three. The limits assuming the Burkert profile can be found in the Appendix A.

The main source of background for this analysis are the astrophysical neutrinos. Since the source and the spectral shape of these neutrinos are not well understood, this analysis is performed assuming a simple isotropic power-law model. This model is found to be compatible with the observed data [8]. However, in order to test the robustness of the derived limits with respect to the astrophysical flux assumption, an isotropic double power-law astrophysical flux model is assumed. The normalization and the power-law indices of the two components are taken as free variables in the likelihood and the limits are recomputed for a few benchmark cases. Since additional free parameters are being introduced into the model, the limits do get weaker as expected. For annihilation and decay, the effect only seems to be significant for dark matter masses above 1 PeV.

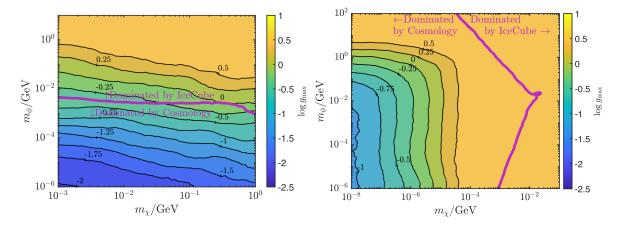


Figure 8. Limits on the dark matter-neutrino interaction strengths for various dark matter and mediator masses for the model of a fermionic dark matter particle and a vector mediator. Left figure shows the constraints on fermionic dark matter with a vector mediator, while right shows the constraint for scalar dark matter with a fermionic mediator, in terms of the dark matter mass in the horizontal axis and the mediator mass in the vertical axis. The color scale shows the maximum coupling strength, $g_{max} = g$ for SF interaction and $g_{max} = \sqrt{g_{\nu}g_{\chi}}$ for FV, as a 90% credible upper limit. The pink line signals the region of parameter space where cosmology gives a stronger bound than the IceCube results; see for details on the cosmological constraints [104, 156]. The knot feature on the right panel is due to finite grid size effects.

6 Conclusions

We have searched for indirect signs of dark matter using 7.5 years of the IceCube high-energy starting event data [8]. In our analyses, we fitted various dark matter models on top of a diffuse astrophysical neutrino flux and atmospheric backgrounds. An unbroken power law spectrum was assumed for the astrophysical neutrino flux. No evidence for dark matter was found and new stringent constraints have been obtained on the dark matter lifetime, self-annihilation cross section, and the dark matter-neutrino interaction coupling strength.

For dark matter annihilation, an upper limit on the dark matter's velocity-averaged selfannihilation cross-section was derived for various annihilation channels and for dark matter masses between 80 TeV - 10 PeV. Our results extend and improve existing limits, especially in the large mass region as shown in Fig. 6.

For dark matter decay, a lower limit on the dark matter lifetime has been derived for various decay channels and dark matter masses between 160 TeV - 20 PeV. Figure 7 shows how our results improve on the previous limits derived in [157] and limits from other experiments in overlapping mass ranges. Previous dark matter searches have largely focused on masses below 100 TeV due to the model-independent upper bound from perturbative unitarity [158]. Dark matter beyond this mass range consistent with the observed dark matter density could, however, be produced in non-thermal processes [159]. Renewed interest in superheavy dark matter originates from the fact that collider-based searches came back empty-handed, and the superheavy dark matter region became experimentally accessible using high-energy neutrinos [160, 161]. For dark matter-neutrino scattering, an upper limit on the coupling strength has been derived for two models, one with a scalar dark matter particle and a fermionic mediator and one model with a fermionic dark matter and a vector mediator. This model focuses on the keV-MeV mass ranges for both the mediator and the dark matter particle. For large parts of the investigated parameter space, the limits on the coupling strengths improved upon the existing cosmological limits [138].

In this work, we have improved searches for dark matter with IceCube, but we have not yet explored the full sensitivity of the detector. Despite not having found significant evidence for dark matter decay or annihilation, it is interesting to note that the most significant channel is the scenario where dark matter decays or annihilates into neutrinos. This observation motivates further searches of dark matter from the galactic center with larger data sets and improved reconstructions. Uncertainties in the optical properties of the ice continue to limit the angular resolution of reconstructed tau and electron neutrino events at high energies. The IceCube-Upgrade will deploy improved calibration devices which are expected to improve our understanding of the ice [162]. More accurate ice models will be available to re-analyze the data presented in this work once the IceCube-Upgrade is completed. Beyond the IceCube-Upgrade, IceCube Gen-2 [163] will significantly increase the statistics of high-energy neutrino events and expand the reach of the analysis to higher mass dark matter.

Acknowledgments

The IceCube collaboration acknowledges the significant contributions to this manuscript from C. Argüelles, H. Dujmovic, and C. Rott. USA – U.S. National Science Foundation-Office of Polar Programs, U.S. National Science Foundation-Physics Division, U.S. National Science Foundation-EPSCoR, Wisconsin Alumni Research Foundation, Center for High Throughput Computing (CHTC) at the University of Wisconsin–Madison, Open Science Grid (OSG), Extreme Science and Engineering Discovery Environment (XSEDE), Frontera computing project at the Texas Advanced Computing Center, U.S. Department of Energy-National Energy Research Scientific Computing Center, Particle astrophysics research computing center at the University of Maryland, Institute for Cyber-Enabled Research at Michigan State University, and Astroparticle physics computational facility at Marquette University; Belgium – Funds for Scientific Research (FRS-FNRS and FWO), FWO Odysseus and Big Science programmes, and Belgian Federal Science Policy Office (Belspo); Germany – Bundesministerium für Bildung und Forschung (BMBF), Deutsche Forschungsgemeinschaft (DFG), Helmholtz Alliance for Astroparticle Physics (HAP), Initiative and Networking Fund of the Helmholtz Association, Deutsches Elektronen Synchrotron (DESY), and High Performance Computing cluster of the RWTH Aachen; Sweden – Swedish Research Council, Swedish Polar Research Secretariat, Swedish National Infrastructure for Computing (SNIC), and Knut and Alice Wallenberg Foundation; Australia – Australian Research Council; Canada – Natural Sciences and Engineering Research Council of Canada, Calcul Québec, Compute Ontario, Canada Foundation for Innovation, WestGrid, and Compute Canada; Denmark - Villum Fonden and Carlsberg Foundation; New Zealand – Marsden Fund; Japan – Japan Society for Promotion of Science (JSPS) and Institute for Global Prominent Research (IGPR) of Chiba University; Korea – National Research Foundation of Korea (NRF); Switzerland – Swiss National Science Foundation (SNSF); United Kingdom – Department of Physics, University of Oxford.

References

- G. Bertone, D. Hooper and J. Silk, Particle dark matter: Evidence, candidates and constraints, Phys. Rept. 405 (2005) 279 [hep-ph/0404175].
- [2] ICECUBE collaboration, First observation of PeV-energy neutrinos with IceCube, Phys. Rev. Lett. 111 (2013) 021103 [1304.5356].
- [3] ICECUBE collaboration, Evidence for High-Energy Extraterrestrial Neutrinos at the IceCube Detector, Science 342 (2013) 1242856 [1311.5238].
- [4] ICECUBE collaboration, Observation of High-Energy Astrophysical Neutrinos in Three Years of IceCube Data, Phys. Rev. Lett. 113 (2014) 101101 [1405.5303].
- [5] ICECUBE collaboration, Evidence for Astrophysical Muon Neutrinos from the Northern Sky with IceCube, Phys. Rev. Lett. 115 (2015) 081102 [1507.04005].
- [6] ICECUBE collaboration, Observation and Characterization of a Cosmic Muon Neutrino Flux from the Northern Hemisphere using six years of IceCube data, Astrophys. J. 833 (2016) 3 [1607.08006].
- M. Ahlers and F. Halzen, Opening a New Window onto the Universe with IceCube, Prog. Part. Nucl. Phys. 102 (2018) 73 [1805.11112].
- [8] ICECUBE collaboration, The IceCube high-energy starting event sample: Description and flux characterization with 7.5 years of data, 2011.03545.
- [9] C. A. Argüelles, M. Bustamante, A. Kheirandish, S. Palomares-Ruiz, J. Salvado and A. C. Vincent, Fundamental physics with high-energy cosmic neutrinos today and in the future, PoS ICRC2019 (2020) 849 [1907.08690].
- [10] S. Palomares-Ruiz, Review of indirect detection of dark matter with neutrinos, June, 2020. 10.5281/zenodo.3959654.
- M. Kamionkowski, Energetic neutrinos from heavy neutralino annihilation in the Sun, Phys. Rev. D44 (1991) 3021.
- [12] A. Bottino, V. de Alfaro, N. Fornengo, G. Mignola and M. Pignone, Indirect search for neutralinos at neutrino telescopes, Phys. Lett. B265 (1991) 57.
- [13] F. Halzen, T. Stelzer and M. Kamionkowski, Signatures of dark matter in underground detectors, Phys. Rev. D45 (1992) 4439.
- [14] R. Gandhi, J. L. Lopez, D. V. Nanopoulos, K.-j. Yuan and A. Zichichi, Scrutinizing supergravity models through neutrino telescopes, Phys. Rev. D49 (1994) 3691 [astro-ph/9309048].
- [15] A. Bottino, N. Fornengo, G. Mignola and L. Moscoso, Signals of neutralino dark matter from Earth and Sun, Astropart. Phys. 3 (1995) 65 [hep-ph/9408391].
- [16] L. Bergstrom, J. Edsjo and P. Gondolo, Indirect neutralino detection rates in neutrino telescopes, Phys. Rev. D55 (1997) 1765 [hep-ph/9607237].
- [17] L. Bergstrom, J. Edsjo and P. Gondolo, Indirect detection of dark matter in km size neutrino telescopes, Phys. Rev. D58 (1998) 103519 [hep-ph/9806293].
- [18] V. D. Barger, F. Halzen, D. Hooper and C. Kao, Indirect search for neutralino dark matter with high-energy neutrinos, Phys. Rev. D65 (2002) 075022 [hep-ph/0105182].
- [19] V. Bertin, E. Nezri and J. Orloff, Neutrino indirect detection of neutralino dark matter in the CMSSM, Eur. Phys. J. C26 (2002) 111 [hep-ph/0204135].
- [20] D. Hooper and G. D. Kribs, Probing Kaluza-Klein dark matter with neutrino telescopes, Phys. Rev. D67 (2003) 055003 [hep-ph/0208261].

- [21] A. Bueno, R. Cid, S. Navas, D. Hooper and T. J. Weiler, Indirect detection of dark matter WIMPs in a liquid argon TPC, JCAP 0501 (2005) 001 [hep-ph/0410206].
- [22] M. Cirelli, N. Fornengo, T. Montaruli, I. A. Sokalski, A. Strumia and F. Vissani, Spectra of neutrinos from dark matter annihilations, Nucl. Phys. B727 (2005) 99 [hep-ph/0506298].
- [23] F. Halzen and D. Hooper, Prospects for detecting dark matter with neutrino telescopes in light of recent results from direct detection experiments, Phys. Rev. D73 (2006) 123507 [hep-ph/0510048].
- [24] O. Mena, S. Palomares-Ruiz and S. Pascoli, Reconstructing WIMP properties with neutrino detectors, Phys. Lett. B 664 (2008) 92 [0706.3909].
- [25] R. Lehnert and T. J. Weiler, Neutrino flavor ratios as diagnostic of solar WIMP annihilation, Phys. Rev. D77 (2008) 125004 [0708.1035].
- [26] V. Barger, W.-Y. Keung, G. Shaughnessy and A. Tregre, High energy neutrinos from neutralino annihilations in the Sun, Phys. Rev. D76 (2007) 095008 [0708.1325].
- [27] V. D. Barger, W.-Y. Keung and G. Shaughnessy, Monochromatic Neutrino Signals from Dark Matter Annihilation, Phys. Lett. B664 (2008) 190 [0709.3301].
- [28] M. Blennow, J. Edsjö and T. Ohlsson, Neutrinos from WIMP annihilations using a full three-flavor Monte Carlo, JCAP 0801 (2008) 021 [0709.3898].
- [29] J. Liu, P.-f. Yin and S.-h. Zhu, Neutrino Signals from Solar Neutralino Annihilations in Anomaly Mediated Supersymmetry Breaking Model, Phys. Rev. D77 (2008) 115014 [0803.2164].
- [30] D. Hooper, F. Petriello, K. M. Zurek and M. Kamionkowski, The New DAMA Dark-Matter Window and Energetic-Neutrino Searches, Phys. Rev. D79 (2009) 015010 [0808.2464].
- [31] G. Wikstrom and J. Edsjo, Limits on the WIMP-nucleon scattering cross-section from neutrino telescopes, JCAP 0904 (2009) 009 [0903.2986].
- [32] S. Nussinov, L.-T. Wang and I. Yavin, Capture of Inelastic Dark Matter in the Sun, JCAP 0908 (2009) 037 [0905.1333].
- [33] A. Menon, R. Morris, A. Pierce and N. Weiner, Capture and Indirect Detection of Inelastic Dark Matter, Phys. Rev. D82 (2010) 015011 [0905.1847].
- [34] M. R. Buckley, K. Freese, D. Hooper, D. Spolyar and H. Murayama, *High-Energy Neutrino Signatures of Dark Matter Decaying into Leptons*, *Phys. Rev.* D81 (2010) 016006 [0907.2385].
- [35] A. R. Zentner, High-Energy Neutrinos From Dark Matter Particle Self-Capture Within the Sun, Phys. Rev. D80 (2009) 063501 [0907.3448].
- [36] J. Ellis, K. A. Olive, C. Savage and V. C. Spanos, Neutrino Fluxes from CMSSM LSP Annihilations in the Sun, Phys. Rev. D81 (2010) 085004 [0912.3137].
- [37] A. Esmaili and Y. Farzan, On the Oscillation of Neutrinos Produced by the Annihilation of Dark Matter inside the Sun, Phys. Rev. D81 (2010) 113010 [0912.4033].
- [38] J. Ellis, K. A. Olive, C. Savage and V. C. Spanos, Neutrino Fluxes from NUHM LSP Annihilations in the Sun, Phys. Rev. D83 (2011) 085023 [1102.1988].
- [39] N. F. Bell and K. Petraki, Enhanced neutrino signals from dark matter annihilation in the Sun via metastable mediators, JCAP 1104 (2011) 003 [1102.2958].
- [40] R. Kappl and M. W. Winkler, New Limits on Dark Matter from Super-Kamiokande, Nucl. Phys. B850 (2011) 505 [1104.0679].
- [41] S. K. Agarwalla, M. Blennow, E. Fernandez Martinez and O. Mena, Neutrino Probes of the Nature of Light Dark Matter, JCAP 1109 (2011) 004 [1105.4077].

- [42] S.-L. Chen and Y. Zhang, Isospin-Violating Dark Matter and Neutrinos From the Sun, Phys. Rev. D84 (2011) 031301 [1106.4044].
- [43] S. Kundu and P. Bhattacharjee, Neutrinos from WIMP annihilation in the Sun : Implications of a self-consistent model of the Milky Way's dark matter halo, Phys. Rev. D85 (2012) 123533 [1106.5711].
- [44] C. Rott, T. Tanaka and Y. Itow, Enhanced Sensitivity to Dark Matter Self-annihilations in the Sun using Neutrino Spectral Information, JCAP 1109 (2011) 029 [1107.3182].
- [45] C. R. Das, O. Mena, S. Palomares-Ruiz and S. Pascoli, Determining the Dark Matter Mass with DeepCore, Phys. Lett. B725 (2013) 297 [1110.5095].
- [46] J. Kumar, J. G. Learned, S. Smith and K. Richardson, Tools for Studying Low-Mass Dark Matter at Neutrino Detectors, Phys. Rev. D86 (2012) 073002 [1204.5120].
- [47] N. F. Bell, A. J. Brennan and T. D. Jacques, Neutrino signals from electroweak bremsstrahlung in solar WIMP annihilation, JCAP 1210 (2012) 045 [1206.2977].
- [48] H. Silverwood, P. Scott, M. Danninger, C. Savage, J. Edsjö, J. Adams et al., Sensitivity of IceCube-DeepCore to neutralino dark matter in the MSSM-25, JCAP 1303 (2013) 027 [1210.0844].
- [49] M. Blennow, M. Carrigan and E. Fernandez Martinez, Probing the Dark Matter mass and nature with neutrinos, JCAP 1306 (2013) 038 [1303.4530].
- [50] C. Arina, G. Bertone and H. Silverwood, Complementarity of direct and indirect Dark Matter detection experiments, Phys. Rev. D88 (2013) 013002 [1304.5119].
- [51] Z.-L. Liang and Y.-L. Wu, Direct detection and solar capture of spin-dependent dark matter, Phys. Rev. D89 (2014) 013010 [1308.5897].
- [52] A. Ibarra, M. Totzauer and S. Wild, High-energy neutrino signals from the Sun in dark matter scenarios with internal bremsstrahlung, JCAP 1312 (2013) 043 [1311.1418].
- [53] I. F. M. Albuquerque, C. Pérez de Los Heros and D. S. Robertson, Constraints on self interacting dark matter from IceCube results, JCAP 1402 (2014) 047 [1312.0797].
- [54] P. Baratella, M. Cirelli, A. Hektor, J. Pata, M. Piibeleht and A. Strumia, PPPC 4 DMν: a Poor Particle Physicist Cookbook for Neutrinos from Dark Matter annihilations in the Sun, JCAP 1403 (2014) 053 [1312.6408].
- [55] W.-L. Guo, Z.-L. Liang and Y.-L. Wu, Direct detection and solar capture of dark matter with momentum and velocity dependent elastic scattering, Nucl. Phys. B878 (2014) 295 [1305.0912].
- [56] A. Ibarra, M. Totzauer and S. Wild, Higher order dark matter annihilations in the Sun and implications for IceCube, JCAP 1404 (2014) 012 [1402.4375].
- [57] C.-S. Chen, F.-F. Lee, G.-L. Lin and Y.-H. Lin, Probing Dark Matter Self-Interaction in the Sun with IceCube-PINGU, JCAP 1410 (2014) 049 [1408.5471].
- [58] J. Blumenthal, P. Gretskov, M. Krämer and C. Wiebusch, Effective field theory interpretation of searches for dark matter annihilation in the Sun with the IceCube Neutrino Observatory, Phys. Rev. D91 (2015) 035002 [1411.5917].
- [59] R. Catena, Dark matter signals at neutrino telescopes in effective theories, JCAP 1504 (2015) 052 [1503.04109].
- [60] J. Chen, Z.-L. Liang, Y.-L. Wu and Y.-F. Zhou, Long-range self-interacting dark matter in the Sun, JCAP 1512 (2015) 021 [1505.04031].
- [61] G. Bélanger, J. Da Silva, T. Perrillat-Bottonet and A. Pukhov, Limits on dark matter proton scattering from neutrino telescopes using micrOMEGAs, JCAP 1512 (2015) 036 [1507.07987].

- [62] J. Heisig, M. Krämer, M. Pellen and C. Wiebusch, Constraints on Majorana Dark Matter from the LHC and IceCube, Phys. Rev. D93 (2016) 055029 [1509.07867].
- [63] M. Danninger and C. Rott, Solar WIMPs unravelled: Experiments, astrophysical uncertainties, and interactive tools, Phys. Dark Univ. 5-6 (2014) 35 [1509.08230].
- [64] M. Blennow, S. Clementz and J. Herrero-Garcia, Pinning down inelastic dark matter in the Sun and in direct detection, JCAP 1604 (2016) 004 [1512.03317].
- [65] K. Murase and I. M. Shoemaker, Detecting Asymmetric Dark Matter in the Sun with Neutrinos, Phys. Rev. D94 (2016) 063512 [1606.03087].
- [66] J. Lopes and I. Lopes, New Limits on Thermally annihilating Dark Matter from Neutrino Telescopes, Astrophys. J. 827 (2016) 130 [1607.08672].
- [67] S. Baum, L. Visinelli, K. Freese and P. Stengel, Dark matter capture, subdominant WIMPs, and neutrino observatories, Phys. Rev. D95 (2017) 043007 [1611.09665].
- [68] R. Allahverdi, Y. Gao, B. Knockel and S. Shalgar, Indirect Signals from Solar Dark Matter Annihilation to Long-lived Right-handed Neutrinos, Phys. Rev. D95 (2017) 075001 [1612.03110].
- [69] C. Rott, J. Siegal-Gaskins and J. F. Beacom, New Sensitivity to Solar WIMP Annihilation using Low-Energy Neutrinos, Phys. Rev. D 88 (2013) 055005 [1208.0827].
- [70] N. Bernal, J. Martín-Albo and S. Palomares-Ruiz, A novel way of constraining WIMPs annihilations in the Sun: MeV neutrinos, JCAP 08 (2013) 011 [1208.0834].
- [71] C. Rott, S. In, J. Kumar and D. Yaylali, Dark Matter Searches for Monoenergetic Neutrinos Arising from Stopped Meson Decay in the Sun, JCAP 11 (2015) 039 [1510.00170].
- [72] C. Rott, S. In, J. Kumar and D. Yaylali, Directional Searches at DUNE for Sub-GeV Monoenergetic Neutrinos Arising from Dark Matter Annihilation in the Sun, JCAP 01 (2017) 016 [1609.04876].
- [73] ICECUBE collaboration, Search for annihilating dark matter in the Sun with 3 years of IceCube data, Eur. Phys. J. C77 (2017) 146 [1612.05949].
- [74] SUPER-KAMIOKANDE collaboration, Search for neutrinos from annihilation of captured low-mass dark matter particles in the Sun by Super-Kamiokande, Phys. Rev. Lett. 114 (2015) 141301 [1503.04858].
- [75] ANTARES collaboration, Limits on Dark Matter Annihilation in the Sun using the ANTARES Neutrino Telescope, Phys. Lett. B759 (2016) 69 [1603.02228].
- [76] ANTARES collaboration, Search for Dark Matter Annihilation in the Earth using the ANTARES Neutrino Telescope, Phys. Dark Univ. 16 (2017) 41 [1612.06792].
- [77] ICECUBE collaboration, First search for dark matter annihilations in the Earth with the IceCube Detector, Eur. Phys. J. C77 (2017) 82 [1609.01492].
- [78] ICECUBE collaboration, Search for dark matter from the Galactic halo with the IceCube Neutrino Telescope, Phys. Rev. D84 (2011) 022004 [1101.3349].
- [79] C. A. Argüelles, A. Diaz, A. Kheirandish, A. Olivares-Del-Campo, I. Safa and A. C. Vincent, Dark Matter Annihilation to Neutrinos: An Updated, Consistent & Compelling Compendium of Constraints, 1912.09486.
- [80] ANTARES and ICECUBE collaborations, Combined search for neutrinos from dark matter self-annihilation in the Galactic Centre with ANTARES and IceCube, 2003.06614.
- [81] K.-Y. Choi, E. J. Chun and J. Kim, Neutrino Oscillations in Dark Matter, 1909.10478.
- [82] A. Abada, G. Arcadi and M. Lucente, Dark Matter in the minimal Inverse Seesaw mechanism, JCAP 10 (2014) 001 [1406.6556].

- [83] P. Ballett, M. Hostert and S. Pascoli, Neutrino Masses from a Dark Neutrino Sector below the Electroweak Scale, Phys. Rev. D99 (2019) 091701 [1903.07590].
- [84] S. Bhattacharya, I. de Medeiros Varzielas, B. Karmakar, S. F. King and A. Sil, Dark side of the Seesaw, JHEP 12 (2018) 007 [1806.00490].
- [85] M. Chianese and S. F. King, The Dark Side of the Littlest Seesaw: freeze-in, the two right-handed neutrino portal and leptogenesis-friendly fimpzillas, JCAP 09 (2018) 027 [1806.10606].
- [86] T. de Boer, R. Busse, A. Kappes, M. Klasen and S. Zeinstra, New constraints on radiative seesaw models from IceCube and other neutrino detectors, 2103.06881.
- [87] T. Marrodán Undagoitia and L. Rauch, Dark matter direct-detection experiments, J. Phys. G43 (2016) 013001 [1509.08767].
- [88] G. Arcadi, M. Dutra, P. Ghosh, M. Lindner, Y. Mambrini, M. Pierre et al., The waning of the WIMP? A review of models, searches, and constraints, Eur. Phys. J. C78 (2018) 203 [1703.07364].
- [89] ICECUBE collaboration, The IceCube Neutrino Observatory: Instrumentation and Online Systems, JINST 12 (2017) P03012 [1612.05093].
- [90] ICECUBE collaboration, The IceCube Data Acquisition System: Signal Capture, Digitization, and Timestamping, Nucl. Instrum. Meth. A601 (2009) 294 [0810.4930].
- [91] R. Abbasi, Y. Abdou, T. Abu-Zayyad, J. Adams, J. Aguilar, M. Ahlers et al., Calibration and characterization of the IceCube photomultiplier tube, Nuclear Instruments and Methods in Physics Research Section A: Accelerators, Spectrometers, Detectors and Associated Equipment 618 (2010) 139.
- [92] ICECUBE collaboration, Measurement of South Pole ice transparency with the IceCube LED calibration system, Nucl. Instrum. Meth. A711 (2013) 73 [1301.5361].
- [93] R. Abbasi, Y. Abdou, M. Ackermann, J. Adams, J. A. Aguilar, M. Ahlers et al., *IceTop: The surface component of IceCube. The IceCube Collaboration*, *Nuclear Instruments and Methods in Physics Research A* 700 (2013) 188 [1207.6326].
- [94] ICECUBE collaboration, The Design and Performance of IceCube DeepCore, Astropart. Phys. 35 (2012) 615 [1109.6096].
- [95] ICECUBE collaboration, Measurement of Atmospheric Neutrino Oscillations at 6–56 GeV with IceCube DeepCore, Phys. Rev. Lett. 120 (2018) 071801 [1707.07081].
- [96] H. Dujmović, Heavy Dark Matter Searches with IceCube, Ph.D. thesis, Sungkyunkwan University, 2018.
- [97] J. F. Beacom, N. F. Bell and G. D. Mack, General Upper Bound on the Dark Matter Total Annihilation Cross Section, Phys. Rev. Lett. 99 (2007) 231301 [astro-ph/0608090].
- [98] H. Yuksel, S. Horiuchi, J. F. Beacom and S. Ando, Neutrino Constraints on the Dark Matter Total Annihilation Cross Section, Phys. Rev. D76 (2007) 123506 [0707.0196].
- [99] S. Palomares-Ruiz, Model-Independent Bound on the Dark Matter Lifetime, Phys. Lett. B665 (2008) 50 [0712.1937].
- [100] F. Iocco, M. Pato and G. Bertone, Evidence for dark matter in the inner Milky Way, Nature Phys. 11 (2015) 245 [1502.03821].
- [101] E. V. Karukes, M. Benito, F. Iocco, R. Trotta and A. Geringer-Sameth, Bayesian reconstruction of the Milky Way dark matter distribution, Journal Of Cosmology and Astroparticle Physics 2019 (2019) 046 [1901.02463].
- [102] G. Jungman, M. Kamionkowski and K. Griest, Supersymmetric dark matter, Phys. Rept. 267 (1996) 195 [hep-ph/9506380].

- [103] S. Basegmez Du Pree, C. Arina, A. Cheek, A. Dekker, M. Chianese and S. Ando, Robust Limits from Upcoming Neutrino Telescopes and Implications on Minimal Dark Matter Models, 2103.01237.
- [104] C. A. Argüelles, A. Kheirandish and A. C. Vincent, Imaging Galactic Dark Matter with High-Energy Cosmic Neutrinos, Phys. Rev. Lett. 119 (2017) 201801 [1703.00451].
- [105] F. Capozzi, I. M. Shoemaker and L. Vecchi, Neutrino Oscillations in Dark Backgrounds, JCAP 1807 (2018) 004 [1804.05117].
- [106] Y. Farzan and S. Palomares-Ruiz, Flavor of cosmic neutrinos preserved by ultralight dark matter, Phys. Rev. D 99 (2019) 051702.
- [107] K. J. Kelly and P. A. N. Machado, Multimessenger Astronomy and New Neutrino Physics, JCAP 1810 (2018) 048 [1808.02889].
- [108] ICECUBE collaboration, In-situ calibration of the single-photoelectron charge response of the IceCube photomultiplier tubes, JINST 15 (2020) 06 [2002.00997].
- [109] S. Palomares-Ruiz, A. C. Vincent and O. Mena, Spectral analysis of the high-energy IceCube neutrinos, Phys. Rev. D91 (2015) 103008 [1502.02649].
- [110] F. Halzen and A. Kheirandish, Multimessenger search for the sources of cosmic rays using cosmic neutrinos, Frontiers in Astronomy and Space Sciences 6 (2019) 32.
- [111] R. Gandhi, C. Quigg, M. H. Reno and I. Sarcevic, Ultrahigh-energy neutrino interactions, Astropart. Phys. 5 (1996) 81 [hep-ph/9512364].
- [112] A. Cooper-Sarkar, P. Mertsch and S. Sarkar, The high energy neutrino cross-section in the Standard Model and its uncertainty, JHEP 08 (2011) 042 [1106.3723].
- [113] A. M. Dziewonski and D. L. Anderson, Preliminary reference earth model, Phys. Earth Planet. Interiors 25 (1981) 297.
- [114] A. Donini, S. Palomares-Ruiz and J. Salvado, Neutrino tomography of Earth, Nature Phys. 15 (2019) 37 [1803.05901].
- [115] A. C. Vincent, C. A. Argüelles and A. Kheirandish, *High-energy neutrino attenuation in the Earth and its associated uncertainties*, JCAP 1711 (2017) 012 [1706.09895].
- [116] ICECUBE collaboration, Measurement of the multi-TeV neutrino cross section with IceCube using Earth absorption, Nature 551 (2017) 596 [1711.08119].
- [117] ICECUBE collaboration, Searching for eV-scale sterile neutrinos with eight years of atmospheric neutrinos at the IceCube Neutrino Telescope, Phys. Rev. D 102 (2020) 052009
 [2005.12943].
- [118] S. Schonert, T. K. Gaisser, E. Resconi and O. Schulz, Vetoing atmospheric neutrinos in a high energy neutrino telescope, Phys. Rev. D79 (2009) 043009 [0812.4308].
- [119] T. K. Gaisser, K. Jero, A. Karle and J. van Santen, Generalized self-veto probability for atmospheric neutrinos, Phys. Rev. D90 (2014) 023009 [1405.0525].
- [120] C. A. Argüelles, S. Palomares-Ruiz, A. Schneider, L. Wille and T. Yuan, Unified atmospheric neutrino passing fractions for large-scale neutrino telescopes, JCAP 1807 (2018) 047 [1805.11003].
- [121] A. C. Vincent, P. Martin and J. M. Cline, Interacting dark matter contribution to the galactic 511 keV gamma ray emission: constraining the morphology with INTEGRAL/SPI observations, Journal of Cosmology and Astroparticle Physics 2012 (2012) 022.
- [122] PLANCK collaboration, Planck 2015 results. XIII. Cosmological parameters, Astronomy and Astrophysics 594 (2016) A13 [1502.01589].

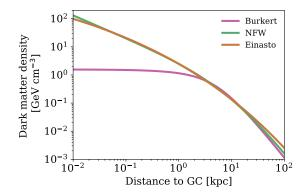
- [123] T. Sjöstrand, S. Ask, J. R. Christiansen, R. Corke, N. Desai, P. Ilten et al., An Introduction to PYTHIA 8.2, Comput. Phys. Commun. 191 (2015) 159 [1410.3012].
- [124] J. R. Christiansen and T. Sjöstrand, Weak Gauge Boson Radiation in Parton Showers, JHEP 04 (2014) 115 [1401.5238].
- [125] M. Cirelli, G. Corcella, A. Hektor, G. Hutsi, M. Kadastik, P. Panci et al., PPPC 4 DM ID: A Poor Particle Physicist Cookbook for Dark Matter Indirect Detection, JCAP 1103 (2011) 051 [1012.4515].
- [126] C. W. Bauer, N. L. Rodd and B. R. Webber, Dark Matter Spectra from the Electroweak to the Planck Scale, 2007.15001.
- [127] Q. Liu, J. Lazar, C. A. Argüelles and A. Kheirandish, χaroν: a tool for neutrino flux generation from WIMPs, JCAP 10 (2020) 043 [2007.15010].
- [128] P. Baerwald, M. Bustamante and W. Winter, Neutrino Decays over Cosmological Distances and the Implications for Neutrino Telescopes, JCAP 1210 (2012) 020 [1208.4600].
- [129] O. Mena, S. Palomares-Ruiz and A. C. Vincent, Flavor Composition of the High-Energy Neutrino Events in IceCube, Phys. Rev. Lett. 113 (2014) 091103 [1404.0017].
- [130] C. A. Argüelles, T. Katori and J. Salvado, New Physics in Astrophysical Neutrino Flavor, Phys. Rev. Lett. 115 (2015) 161303 [1506.02043].
- [131] M. Bustamante, J. F. Beacom and W. Winter, Theoretically palatable flavor combinations of astrophysical neutrinos, Phys. Rev. Lett. 115 (2015) 161302 [1506.02645].
- [132] M. C. Gonzalez-Garcia, M. Maltoni, I. Martinez-Soler and N. Song, Non-standard neutrino interactions in the Earth and the flavor of astrophysical neutrinos, Astropart. Phys. 84 (2016) 15 [1605.08055].
- [133] R. W. Rasmussen, L. Lechner, M. Ackermann, M. Kowalski and W. Winter, Astrophysical neutrinos flavored with Beyond the Standard Model physics, Phys. Rev. D96 (2017) 083018 [1707.07684].
- [134] N. Song, S. W. Li, C. A. Argüelles, M. Bustamante and A. C. Vincent, The Future of High-Energy Astrophysical Neutrino Flavor Measurements, 2012.12893.
- [135] I. Esteban, M. C. Gonzalez-Garcia, A. Hernandez-Cabezudo, M. Maltoni and T. Schwetz, Global analysis of three-flavour neutrino oscillations: synergies and tensions in the determination of θ_{23}, δ_{CP} , and the mass ordering, JHEP **01** (2019) 106 [1811.05487].
- [136] A. Olivares-Del Campo, C. Bœhm, S. Palomares-Ruiz and S. Pascoli, Dark matter-neutrino interactions through the lens of their cosmological implications, Phys. Rev. D97 (2018) 075039 [1711.05283].
- [137] M. Blennow, E. Fernandez-Martinez, A. O.-D. Campo, S. Pascoli, S. Rosauro-Alcaraz and A. V. Titov, *Neutrino Portals to Dark Matter*, 1903.00006.
- [138] A. Olivares-Del-Campo, Dark Matter and Neutrinos: A Love-Hate Relationship, Ph.D. thesis, Durham U., 2019.
- [139] K.-Y. Choi, J. Kim and C. Rott, Constraining dark matter-neutrino interactions with IceCube-170922A, Phys. Rev. D99 (2019) 083018 [1903.03302].
- [140] F. W. Stecker, Testing Lorentz Symmetry using High Energy Astrophysics Observations, Symmetry 9 (2017) 201 [1708.05672].
- [141] ICECUBE collaboration, Constraints on Galactic Neutrino Emission with Seven Years of IceCube Data, Astrophys. J. 849 (2017) 67 [1707.03416].
- [142] P. B. Denton, D. Marfatia and T. J. Weiler, The Galactic Contribution to IceCube's Astrophysical Neutrino Flux, JCAP 1708 (2017) 033 [1703.09721].

- [143] ANTARES, ICECUBE collaboration, Joint Constraints on Galactic Diffuse Neutrino Emission from the ANTARES and IceCube Neutrino Telescopes, Astrophys. J. 868 (2018) L20 [1808.03531].
- [144] A. Palladino and F. Vissani, The natural parameterization of cosmic neutrino oscillations, Eur. Phys. J. C75 (2015) 433 [1504.05238].
- [145] C. A. Argüelles, K. Farrag, T. Katori, R. Khandelwal, S. Mandalia and J. Salvado, Probe of Sterile Neutrinos Using Astrophysical Neutrino Flavor, 1909.05341.
- [146] S. Algeri, J. Aalbers, K. Dundas Morå and J. Conrad, Searching for new physics with profile likelihoods: Wilks and beyond, 1911.10237.
- [147] S. S. Wilks, The large-sample distribution of the likelihood ratio for testing composite hypotheses, Ann. Math. Statist. 9 (1938) 60.
- [148] D. Foreman-Mackey, D. W. Hogg, D. Lang and J. Goodman, *emcee: The MCMC Hammer*, *Publ. Astron. Soc. Pac.* **125** (2013) 306 [1202.3665].
- [149] A. Albert et al., Results from the search for dark matter in the Milky Way with 9 years of data of the ANTARES neutrino telescope, Phys. Lett. B 769 (2017) 249 [1612.04595].
- [150] E. Aliu, S. Archambault, T. Arlen, T. Aune, M. Beilicke, W. Benbow et al., Veritas deep observations of the dwarf spheroidal galaxy segue 1, Physical Review D 85 (2012).
- [151] MAGIC and FERMI-LAT collaborations, Limits to Dark Matter Annihilation Cross-Section from a Combined Analysis of MAGIC and Fermi-LAT Observations of Dwarf Satellite Galaxies, JCAP 02 (2016) 039 [1601.06590].
- [152] H.E.S.S. collaboration, Search for dark matter annihilations towards the inner Galactic halo from 10 years of observations with H.E.S.S, Phys. Rev. Lett. 117 (2016) 111301 [1607.08142].
- [153] A. Albert, R. Alfaro, C. Alvarez, J. D. Álvarez, R. Arceo, J. C. Arteaga-Velázquez et al., Dark matter limits from dwarf spheroidal galaxies with the hawc gamma-ray observatory, The Astrophysical Journal 853 (2018) 154.
- [154] A. Burkert, The Structure of dark matter halos in dwarf galaxies, IAU Symp. 171 (1996) 175 [astro-ph/9504041].
- [155] J. F. Navarro, C. S. Frenk and S. D. M. White, The Structure of cold dark matter halos, Astrophys. J. 462 (1996) 563 [astro-ph/9508025].
- [156] M. Escudero, O. Mena, A. C. Vincent, R. J. Wilkinson and C. Behm, Exploring dark matter microphysics with galaxy surveys, JCAP 09 (2015) 034 [1505.06735].
- [157] ICECUBE collaboration, Search for neutrinos from decaying dark matter with IceCube, Eur. Phys. J. C78 (2018) 831 [1804.03848].
- [158] K. Griest and M. Kamionkowski, Unitarity Limits on the Mass and Radius of Dark Matter Particles, Phys. Rev. Lett. 64 (1990) 615.
- [159] D. J. H. Chung, E. W. Kolb and A. Riotto, Superheavy dark matter, Phys. Rev. D59 (1998) 023501 [hep-ph/9802238].
- [160] K. Murase and J. F. Beacom, Constraining Very Heavy Dark Matter Using Diffuse Backgrounds of Neutrinos and Cascaded Gamma Rays, JCAP 1210 (2012) 043 [1206.2595].
- [161] C. Rott, K. Kohri and S. C. Park, Superheavy dark matter and IceCube neutrino signals: Bounds on decaying dark matter, Phys. Rev. D92 (2015) 023529 [1408.4575].
- [162] ICECUBE collaboration, The IceCube Upgrade Design and Science Goals, PoS ICRC2019 (2020) 1031 [1908.09441].
- [163] ICECUBE GEN2 collaboration, *IceCube-Gen2: The Window to the Extreme Universe*, 2008.04323.

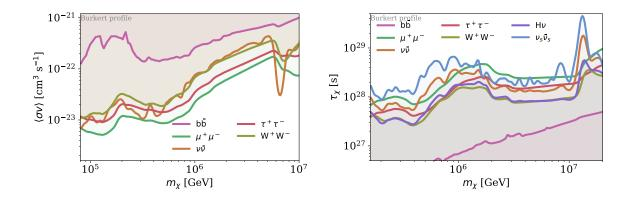
[164] J. Einasto, On the construction of a composite model for the galaxy and on the determination of the system of galactic parameters, Trudy Astrofizicheskogo Instituta Alma-Ata 5 (1965) 87.

A Comparison with other dark matter profiles

The dark matter profiles studies in this work are shown in Suppl. Fig. 1. The difference between the NFW [155] and Einasto [164] profiles is small, but the Burkert [154] is shallower around the galactic center. The effect of the change in column density is only notable for dark matter annihilation, as it depends quadratically on the density. Scattering and decay are less affected due to the only linear dependence. Suppl. Fig. 2 shows the constraints on dark matter annihilation and decay when using the Burkert profile.



SUPPL. FIG. 1. *Halo density profiles compared.* The Burkert [154], NFW [155], and Einasto [164] profiles are shown as purple, green, and light brown colored lines. The Einasto and NFW profiles yield similar constraints as their profiles are alike, while the Burkert profile yields weaker constraints as its shallower around the galactic center.



SUPPL. FIG. 2. Constraints on dark matter annihilation and decay using the Burkert profile. The constraints are shown for all the channels discussed in the text for the shallower profile. As noted in the main text the dark matter decay is minimally affected by changing the profile, but the annihilation result is weakened. The wiggles in the neutrino channels are statistical in nature and due to the narrow signal that migrates bins.

– Supplemental Material– S1 –