The Structure of Energy Fluxes in Wave Turbulence

Giovanni Dematteis and Yuri V. Lvov

(Received xx; revised xx; accepted xx)

We calculate the net energy per unit time exchanged between two sets of modes in a generic system governed by a three-wave kinetic equation. Our calculation is based on the property of detailed energy conservation of the triadic resonant interactions. In a first application to isotropic systems, we rederive the standard formula for the energy flux as a particular case for adjacent sets. We then exploit the new formalism to quantify the level of locality of the energy transfers in the example of surface capillary waves. A second application to anisotropic wave systems expands the currently available set of tools to investigate magnitude and direction of the energy fluxes in these systems. We illustrate the use of the formalism by characterizing the energy pathways in the oceanic internal wavefield. Our proposed approach, unlike traditional approaches, is not limited to stationarity, scale-invariance and strict locality. In addition, we define a number *w* that quantifies the scale separation necessary for two sets of modes to be energetically disconnected, with potential consequences in the interpretation of wave-turbulence experiments. The methodology presented here provides a general, simple and systematic approach to energy fluxes in wave turbulence.

1. Introduction

Wave turbulence has a six-decade-long successful record in describing inter-scale energy transfers in nonlinear wave media in geophysics – internal inertia-gravity waves (Olbers 1976; Lvov & Tabak 2001), surface gravity waves (Hasselmann 1962; Zakharov & Filonenko 1967*b*) and capillary waves (Zakharov & Filonenko 1967*a*), Rossby waves (Zakharov & Piterbarg 1988), inertial waves (Galtier 2003) –, astrophysics – e.g. plasma (Sagdeev & Galeev 1969; Zakharov *et al.* 1972)) –, solid state physics (Ziman 2001), acoustic waves (Zakharov & Sagdeev 1970), vibrating plates (Düring *et al.* 2006) and Bose-Einstein condensates (Nazarenko 2011).

In addition to a close formal similarity to hydrodynamic turbulence, the large theoretical relevance of wave turbulence is related to the derivation of nonequilibrium cascade states known as the Kolmogorov-Zakharov (KZ) solutions (Zakharov *et al.* 1992). Unlike the "dimensional" Kolmogorov spectrum of 3D turbulence, the KZ spectra are analytical solutions of the equation that represents the main object of wave turbulence theory, namely the wave kinetic equation (WKE). The WKE describes the time evolution of the spectral energy density due to the nonlinear resonant energy transfers between different wave modes.

Non-zero inter-scale energy fluxes are a fundamental feature of wave turbulence that is still far from being fully understood – see e.g. the recent works Hrabski & Pan (2022) and Dematteis & Lvov (2021). In geophysical applications, the study of wave turbulence fluxes dates back to the early '80s for internal waves (McComas & Müller 1981; Holloway *et al.* 1986) and surface gravity waves (Hasselmann & Hasselmann 1981). Those early studies relied mainly on diffusive approximations of the collision operator, the r.h.s. of the WKE that describes the irreversible modal energy transfers due to wave-wave interactions. Subsequent improvements of the approximations to flux computations led to important theoretical and numerical tools that are used to this day. For the surface gravity wave problem, the numerical schemes currently employed in the WAM global model of wave forecasting (Hasselmann & Hasselmann 1985; Resio & Perrie 1991; Komen *et al.* 1996; Janssen 2004) use approximations of the main resonant wave quartets that are responsible

for the direct and inverse cascade of energy and wave action through the wave spectrum. This allows for accurate predictions of the global sea states, explaining for instance the formation of the large oceanic swells from an inverse cascade process toward the long waves. In the ocean interior, the inter-scale fluxes in the oceanic internal wavefield due to resonant wave triads are the backbone of the Gregg (1989)-Henyey (1991)-Polzin et al. (1995) finescale parameterization of oceanic mixing and dissipation, a fundamental component of the global models of ocean circulation (MacKinnon et al. 2017; Whalen et al. 2020; Polzin 2009; Musgrave et al. 2022). The scaling of this phenomenological parameterization is based on the "induced diffusion" approximation of the WKE of internal waves (McComas & Bretherton 1977). In the finescale parameterization framework, a downscale flux in the internal waves is associated to the production of mixing and dissipation by the turbulence that is generated when the internal waves overturn and break due to hydrodynamic instabilities. This mixing allows for bottom dense water to slowly upwell toward the surface at low latitudes, with major consequences on the meridional overturning circulation in the ocean (Thorpe 2005; Garabato & Meredith 2022). Both of these notable examples, oceanic surface and internal waves, require understanding of the inter-scale fluxes being transferred through a random bath of resonantly interacting waves. This understanding is important not only for the quantification of the wavefield itself, but also for the paramount implications of the coupling of these systems with other components of the climate system.

The approximation schemes mentioned above make use of uncontrolled, often empirical approximations. From a theoretical perspective, the computation of energy fluxes from the collision operator of the WKE is elusive, since the collision operator itself is vanishing in a stationary state. For the KZ spectra, as explained in Zakharov et al. (1992) and in Sec. 3.1 below, there is an indeterminate expression of the type of 0/0 which requires regularization (using de L'Hôpital's rule). The flux is thus given by the coefficient of the next-order term in a Taylor-series expansion of the collision operator, centered in the KZ exponent (Zakharov et al. 1992). However, for non-KZ stationary states, which are relevant solutions e.g. in anisotropic systems like Rossby waves (Nazarenko 2011) and internal waves (Lvov et al. 2010), in general it is not clear how to calculate the flux from the collision operator. Moreover, some of the early quantifications of energy transfers failed to notice the key difference between the energy density time increment and the actual energy flux. The idea can be explained with the help of a 1D example. Let \dot{e}_p be the energy density rate of change, and F_p the energy flux, where p is the scalar wavenumber variable. In general the energy balance for an infinitesimal interval [p, p+dp] reads: $\dot{e}_p dp = F_p - F_{p+dp}$. A slightly positive \dot{e}_p could correspond to a negative or positive flux alike, as long as F_p is a decreasing function of p. When \dot{e}_p is vanishing instead – which defines stationary conditions - the flux is constant in p, but its value cannot be calculated from \dot{e}_p alone. Thus, the sign of \dot{e}_p is quite unrelated to the direction and magnitude of F_p ! This objection was put forward in Holloway (1980), arguing that close to a stationary state the small value of \dot{e}_p has nothing to do with the timescale of the energy pathways, or more precisely with the "residence time" of energy in the wavefield. This timescale is dictated by the magnitude of F_p . Even when the difference between the two quantities has been treated correctly, much more emphasis has been given in the literature to the evaluation of the rate (\dot{e}_p in the intuitive example) rather than to the actual flux (F_p) . Finally, another remarkable theoretical need is the generalization of the theory of the fluxes of conserved quantities to wave systems that are not self similar, since the bulk of the theory was mainly developed for scale-invariant spectra (Zakharov et al. 1992; Nazarenko 2011).

To summarize, the existing body of literature is focused on calculating energy fluxes in stationary isotropic scale-invariant wave turbulence systems. Yet, the kinetic equation contains a lot of information about wave-wave interactions not currently utilized. Here, we propose a way to calculate energy fluxes that is free of these limitations.

In this work, we focus on the study of *three-wave collision operators* and tackle the problem of quantifying the associated energy transfer between two generic disjoint *control volumes* in

Fourier space. We introduce a logical operator, namely the *characteristic interaction weight*; this weight allows us to extract the flux between the two control volumes from the collision operator, by singling out those triads of wavenumbers that imply a direct energetic link between the control volumes themselves. The definition of the *characteristic interaction weight* is based on a fundamental symmetry of the three-wave collision operators, namely the *detailed energy conservation* property (Kraichnan 1959). As a result, any non-vanishing energy fluxes, even in a stationary state, can be calculated by integration of a well-defined non-vanishing function. We call this function the *transfer integral* of the problem. Note that these calculations are exact: they do not employ any approximation other than the assumption of validity of the wave-turbulence parallel to the Kraichnan (1959) computation of energy fluxes for hydrodynamic turbulence at high Reynolds numbers, versions of which have been used for different models of turbulence (e.g., see Kraichnan (1975), Rose & Sulem (1978) and Eyink (1994)).

In our approach, we postulate a governing wave kinetic equation with an inertial range of scales. In support to this *kinetic assumption*, we appeal to the current fervent research toward a rigorous justification of the WKE from the deterministic equations of motion (Choi *et al.* 2004; Nazarenko 2011; Lukkarinen & Spohn 2011; Eyink & Shi 2012; Chibbaro *et al.* 2018; Onorato & Dematteis 2020; Buckmaster *et al.* 2021; Rosenzweig & Staffilani 2022; Deng & Hani 2021*a,b*; Banks *et al.* 2022).

The manuscript is organized as follows. In the remainder of Sec. 1, we set up the stage by introducing the WKE and its relevant properties. Sec. 2 contains our *Main Statement* in the form of a formula for the computation of energy transfers between two generic control volumes in spectral space. Its application to isotropic systems is treated in Sec. 3, where the standard flux formula of isotropic wave turbulence is derived rigorously as a particular case of the *Main Statement* for adjacent control volumes, and the concept of transfer integral is defined. In Sec. 4 we illustrate the results for the surface-capillary-wave example, including a detailed quantification of the locality properties of the system. Sec. 5 is devoted to the application to anisotropic systems, followed by a practical illustration for the internal wave problem in Sec. 6. In Sec. 7 we exploit the transfer-integral formulas previously derived to calculate the convergence conditions for the energy flux and to define a number w quantifying the level of locality of the energy transfer. We discuss and summarize our results in Sec. 8.

1.1. Wave kinetic equation

We start from the Wave Kinetic Equation of a system with three-wave resonant interactions (Zakharov *et al.* 1992; Nazarenko 2011),

$$\frac{\partial n_{\mathbf{p}}}{\partial t} = \int_{\mathbb{R}^{d} \times \mathbb{R}^{d}} d\mathbf{p}_{1} d\mathbf{p}_{2} \mathcal{J}(\mathbf{p}; \mathbf{p}_{1}, \mathbf{p}_{2}), \quad \mathcal{J}(\mathbf{p}; \mathbf{p}_{1}, \mathbf{p}_{2}) = \mathcal{R}_{12}^{0} - \mathcal{R}_{02}^{1} - \mathcal{R}_{01}^{2}, \quad (1.1)$$
where $\mathcal{R}_{12}^{0} = 4\pi |V_{12}^{0}|^{2} f_{12}^{0} \delta(\mathbf{p}_{12}^{0}) \delta(\omega_{12}^{0}), \quad f_{12}^{0} = n_{1}n_{2} - n_{\mathbf{p}}(n_{1} + n_{2}),$

and $\mathbf{p}_{12}^0 = \mathbf{p} - \mathbf{p}_1 - \mathbf{p}_2$, $\omega_{12}^0 = \omega_{\mathbf{p}} - \omega_1 - \omega_2$. The variable $n_{\mathbf{p}}$ is the *d*-dimensional wave-action spectral density at wavenumber $\mathbf{p} \in \mathbb{R}$. For simplicity we denote p_i by its index *i* in subscripts and superscripts, and the wavenumber variable \mathbf{p} by index 0. Action can be viewed as the "number" of waves with a given wavenumber. The function $\omega_{\mathbf{p}}$ is the linear dispersion relation of the system, taking the positive branch by convention. Consequently, wave action multiplied by frequency $\omega_{\mathbf{p}}n_{\mathbf{p}}$ is the quadratic spectral energy density. Note that wavenumbers are vectors in \mathbb{R}^d , while frequencies are always positive scalars. The factor V_{12}^0 is the interaction matrix element (or scattering cross-section) describing the transfer of wave action among the members of a triad composed of three wavenumbers $\mathbf{p}, \mathbf{p}_1, \mathbf{p}_2$. V_{12}^0 is invariant under permutation of the indeces 1 and 2, and therefore so is \mathcal{R}_{12}^0 . We refer to $\mathcal{J}(\mathbf{p}; \mathbf{p}_1, \mathbf{p}_2)$ as the interaction kernel (or collision integrand) associated with the given WKE. The r.h.s. of (1.1) is then called the collision integral, a quadratic functional in the action density n_p . The collision integral captures the irreversible transfers of action between different modes as the outcome of nonlinear interactions between triads of wavenumbers *in resonance* with each other.

1.2. Resonant manifold

Let the dispersion relation of the system be of the form $\omega_{\mathbf{p}} = \omega(|p_1|, ..., |p_d|)$, positive definite, monotonic in each component, and such that it allows for non-trivial solution of the three resonant conditions

(I):
$$\begin{cases} \mathbf{p} = \mathbf{p}_1 + \mathbf{p}_2, \\ \omega_{\mathbf{p}} = \omega_1 + \omega_2, \end{cases}$$
(II):
$$\begin{cases} \mathbf{p}_1 = \mathbf{p} + \mathbf{p}_2, \\ \omega_1 = \omega_{\mathbf{p}} + \omega_2, \end{cases}$$
(III):
$$\begin{cases} \mathbf{p}_2 = \mathbf{p} + \mathbf{p}_1, \\ \omega_2 = \omega_{\mathbf{p}} + \omega_1. \end{cases}$$
(1.2)

For instance, limited to power-law dispersion relations $\omega(\mathbf{p}) \propto |\mathbf{p}|^{\alpha}$, the condition $\alpha > 1$ is necessary and sufficient for the existence of solutions to Eqs. (1.2) (Zakharov *et al.* 1992).

Note that the invariance upon permutation of the indices 1, 2 in $|V_{12}^0|$ and f_{12}^0 allows to express the interaction kernel as $\mathcal{J}(\mathbf{p}; \mathbf{p}_1, \mathbf{p}_2) = \mathcal{R}_{12}^0 - 2\mathcal{R}_{02}^1$. This, in turn allows in a completely general way only have to deal with resonance types I (i.e. the sum interactions), and II (i.e. the difference interactions). To simplify the notation in the following, let us denote by $\mathcal{J}^{(l)}(\mathbf{p}, \mathbf{p}_1, \mathbf{p}_2)$, with l =I, II, III, the three terms $\mathcal{R}_{12}^0, -\mathcal{R}_{02}^1, -\mathcal{R}_{01}^2$, respectively.

In general, the WKE can then be reduced to

$$\frac{\partial n_{\mathbf{p}}}{\partial t} = \sum_{l} \int_{\Omega_{l}} d\Omega_{l} J^{(l)}, \quad \text{with } l = \text{I}, \text{II}, \text{III}, \qquad (1.3)$$

where $J^{(l)}$ is the result of analytical integration of the (d + 1) independent delta functions and Ω_l is a (d - 1)-dimensional parameterization of the respective branch of the resonant manifold. Note that each of the resonant conditions in (1.2) can have multiple independent solutions (c.f. Sec. 6), in which case in Eq. (1.3) a summation over the independent solutions of each branch is implicit. Once the WKE collision integral is suitably expressed in the form (1.3), integration over the remaining d - 1 degrees of freedom can be performed. The integration can be performed either analytically or numerically depending on the particular situation.

1.3. Detailed energy conservation

We end this introductive section highlighting a fundamental property of the interaction kernel. The three-wave resonant interactions in the collision integral (1.1) satisfy *detailed energy conservation* (Onsager 1949; Kraichnan 1959; Hasselmann 1966; Rose & Sulem 1978; Eyink 1994):

Property: Detailed energy conservation. We define the quantity

$$\mathcal{Z}(\mathbf{p}_a, \mathbf{p}_b, \mathbf{p}_c) = \omega_a \mathcal{J}(\mathbf{p}_a; \mathbf{p}_b, \mathbf{p}_c) + \omega_b \mathcal{J}(\mathbf{p}_b; \mathbf{p}_a, \mathbf{p}_c) + \omega_c \mathcal{J}(\mathbf{p}_c; \mathbf{p}_a, \mathbf{p}_b).$$

Then, for any given triad of wavenumbers $\mathbf{p}_a, \mathbf{p}_b, \mathbf{p}_c$

$$\mathcal{Z}(\mathbf{p}_a, \mathbf{p}_b, \mathbf{p}_c) = 0. \tag{1.4}$$

A proof is provided in *Appendix* **A**. We note that the equality holds in the sense of distributions, since $\mathcal{Z}(\mathbf{p}_a, \mathbf{p}_b, \mathbf{p}_c)$ contains delta functions.

The physical meaning of $\mathcal{Z}(\mathbf{p}_a, \mathbf{p}_b, \mathbf{p}_c)$ is the amount of energy generated during the triadic interactions of three wave numbers. This quantity is zero due to energy conservation, as ensured by the frequency delta functions. We note that this property holds for triads of wavenumbers on the resonant manifold (1.2), as well as for triads of wavenumbers *off* the resonant manifold.

$\begin{aligned} l &= \mathbf{I} \qquad l = \mathbf{I} \qquad l = \mathbf{I} \qquad l = \mathbf{I} \qquad l = \mathbf{I} \\ \chi_B^{(1)}(\mathbf{p}_1, \mathbf{p}_2) &= \left\| \begin{cases} 1 & \text{if } \mathbf{p}_1 \in B, \mathbf{p}_2 \in B \\ \frac{\omega_1}{\omega_1 + \omega_2} & \text{if } \mathbf{p}_1 \in B, \mathbf{p}_2 \notin B \\ \frac{\omega_2}{\omega_1 + \omega_2} & \text{if } \mathbf{p}_1 \notin B, \mathbf{p}_2 \in B \\ 0 & \text{otherwise} \end{cases} \right\| \begin{cases} 1 & \text{if } \mathbf{p}_1 \in B \\ 0 & \text{if } \mathbf{p}_1 \notin B \\ 0 & \text{if } \mathbf{p}_2 \notin B \end{cases}$

Table 1: Specification of the interaction weights in Eq. (2.1).

2. Energy transfer between two disjoint sets of wavenumbers

Equation (1.1) is derived under the assumption that the quadratic energy is a good approximation of the total energy of the system. The quadratic energy density $\omega_p n_p$ is exactly preserved by the time evolution of (1.1), representing what is sometimes referred to as an adiabatic invariant (see e.g. section 8.5.1 in Nazarenko (2011)). Mathematically, this property is enforced by the frequency delta function in the collision integral, which can be interpreted as the condition of energy conservation in the triadic interactions. This is captured by the property of detailed energy conservation (1.4).

From now on we will refer to $e_{\mathbf{p}} = \omega_{\mathbf{p}} n_{\mathbf{p}}$ simply as the spectral energy density. After multiplying equation (1.1) by $\omega_{\mathbf{p}}$, the r.h.s. contains the energy transfers between wavenumber \mathbf{p} and all possible pairs of wavenumbers \mathbf{p}_1 and \mathbf{p}_2 which interact resonantly with \mathbf{p} .

Let us consider $A \subset \mathbb{R}^d$ and $B \subset \mathbb{R}^d$, with $A \cap B = \emptyset$, two disjoint closed subsets of the *d*-dimensional Fourier space. For a given specification of the action spectrum n_p , we wish to quantify how much power (energy per unit of time) is transferred instantaneously from set A to set B. The following statement holds:

Main Statement: The net power transferred instantaneously from set A to set B under the governing resonant dynamics of Eq. (1.1) is given by

$$\mathcal{P}_{A \to B} = -\int_{A} d\mathbf{p} \omega_{\mathbf{p}} \int_{\mathbb{R}^{d} \times \mathbb{R}^{d}} d\mathbf{p}_{1} d\mathbf{p}_{2} \sum_{l} \chi_{B}^{(l)}(\mathbf{p}_{1}, \mathbf{p}_{2}) \mathcal{J}^{(l)}(\mathbf{p}, \mathbf{p}_{1}, \mathbf{p}_{2}) , \qquad (2.1)$$

with l = I, II, III, where $\chi_B^{(l)}(\mathbf{p}_1, \mathbf{p}_2)$ is a characteristic interaction weight defined in Table 1. Sketch of the proof.

The structure of the collision integral can be interpreted as follows. Given any two wavenumbers \mathbf{p}_1 and \mathbf{p}_2 in resonance of type l with \mathbf{p} , the interaction kernel $\mathcal{J}^{(l)}(\mathbf{p}, \mathbf{p}_1, \mathbf{p}_2)$ quantifies how much wave-action density (per unit time) is being transferred instantaneously to \mathbf{p} by the three-wave interaction between the wavenumbers \mathbf{p}, \mathbf{p}_1 and \mathbf{p}_2 . When the term is positive, contributing to an increment of $n_{\mathbf{p}}$, wavenumber \mathbf{p} is generated as an output of the interaction. When the term is negative, contributing to a decrement of $n_{\mathbf{p}}$, wavenumber \mathbf{p} is absorbed as an input of the interaction. The type of three-wave interaction (coded by l) and the sign of the contribution are enough information to "build" the directed energy diagram associated to the triad. Then, integrating over all possible combinations of \mathbf{p}_1 and \mathbf{p}_2 provides the net action increment per unit time for mode \mathbf{p} , i.e. the l.h.s. $\dot{n}_{\mathbf{p}}$. Multiplying the contribution by $\omega_{\mathbf{p}}$ allows us to quantify the net energy increment per unit time for mode \mathbf{p} .

Thus, a triad of wavenumbers \mathbf{p} , \mathbf{p}_1 , \mathbf{p}_2 on the resonant manifold leads to an istantaneous change of $n_{\mathbf{p}}$ to $n_{\mathbf{p}} + \dot{n}_{\mathbf{p}}|_{012}dt$, where we define $\dot{n}_{\mathbf{p}}|_{012} := \mathcal{J}(\mathbf{p}; \mathbf{p}_1, \mathbf{p}_2)$ (index 0 is used here to denote wavenumber \mathbf{p}). This increases the energy at \mathbf{p} by a quantity $\dot{e}_{\mathbf{p}}|_{012}dt = \omega_{\mathbf{p}}\dot{n}_{\mathbf{p}}|_{012}dt$. The property of detailed energy conservation (1.4) can now be written equivalently as

$$\omega_{\mathbf{p}}\dot{n}_{\mathbf{p}}|_{012} + \omega_{1}\dot{n}_{1}|_{012} + \omega_{2}\dot{n}_{2}|_{012} = 0, \quad \text{or} \dot{e}_{\mathbf{p}}|_{012} + \dot{e}_{1}|_{012} + \dot{e}_{2}|_{012} = 0.$$
(2.2)

The reasoning behind the result (2.1) is the following. First, we express $\dot{e}_1|_{012}$ and $\dot{e}_2|_{012}$ as a function of $\dot{e}_0|_{012}$, quantifying how much of the energy transferred to wavenumber **p** comes from **p**₁ and how much from **p**₂. Secondly, we must consider all possible cases of whether **p**₁ and **p**₂ are or not in set *B* to quantify the energy transferred from set *B* to a generic point $\mathbf{p} \in A$. The interaction weights $\chi_B^{(l)}(\mathbf{p}_1, \mathbf{p}_2)$ appear naturally as a result of this calculation. Third, an outer integration over all points $\mathbf{p} \in A$ yields the total energy transferred from set *B* to set *A* per unit time, i.e. an istantaneous power. The key to the proof, found in *Appendix* **A**, is the detailed energy conservation property (1.4).

3. Isotropic systems

3.1. Overview on the theory of energy fluxes

We start here by revisiting the classical arguments for the spectral energy fluxes in wave turbulence. These arguments appear in Zakharov *et al.* (1992). Here we revisit these arguments to prepare the soil for additional insights into spectral energy transfers which are obtained by using our formalism. Our first application of formula (2.1) is to isotropic scale-invariant systems. We assume a power-law dispersion relation allowing for three-wave resonant interactions and scale-invariant matrix elements with homogeneity exponent *m*:

$$\omega_p = \kappa p^{\alpha}, \ \alpha > 1, \qquad \left| V_{12}^0 \right|^2 = V_0^2 p^{2m} f\left(\frac{p_1}{p}, \frac{p_2}{p}\right), \tag{3.1}$$

allowing us to look for general solutions to (1.1) of the form

$$n_p = A p^{-s} \,. \tag{3.2}$$

Let us start by reviewing some classical results for the energy fluxes in such systems, summarized in Chapter 3 of Zakharov *et al.* (1992). In direct analogy with the local energy cascades in isotropic turbulence, it is assumed that the interactions are sufficiently local in Fourier space (Kolmogorov 1941; Kraichnan 1959; Rose & Sulem 1978; Eyink 2005), so that one can assume a differential continuity equation for the 1D spectral energy density

$$\frac{\partial e_p}{\partial t} = \pi (2p)^{(d-1)} \omega_p I_p = -\frac{\partial F}{\partial p}, \qquad (3.3)$$

where the r.h.s. of the WKE is interpreted as minus the divergence of a flux F. Here, I_p is the collision integral, multiplied by the area of the *d*-dimensional sphere. Supposed there are no energy sources or sinks in an *inertial range* $[\epsilon, M]$, taking $\epsilon \to 0$ and $M \to \infty$, solving for the flux F one obtains

$$F(p) = -\pi \int_0^p dp' \ (2p')^{(d-1)} \omega'_p I_{p'} \,. \tag{3.4}$$

Interpreting the collision integral as the divergence of a pointwise flux subtends the intuition that energy transfers happen locally in Fourier space. The underlying reasoning involves the following steps. Assume a partition of Fourier space into small boxes of width Δp . Assume that the time variation of the energy contained in the box between p and $p + \Delta p$, say $\dot{e}_{[p,p+\Delta p]}$ is only due to the energy exchanges with its two adjacent boxes. Call F_p the net power exchanged at p and $F_{p+\Delta p}$ the net power exchanged at $p + \Delta p$. Express energy conservation for the box under consideration as $\dot{e}_{[p,p+\Delta p]} = F_p - F_{p+\Delta p}$. Now, take $\Delta_p \rightarrow 0$, and obtain (3.3) by standard transition to a continuum representation. In turbulence, the conditions on how fast the correlations have to decay for the transfers to be sufficiently local are studied in Kraichnan (1959) and Eyink (1994). In wave turbulence, a transposition of the same arguments leads to the statement that if the collision integral is convergent, then the interactions are sufficiently local for the differential conservation picture (3.3) to hold. For this reason, the convergence conditions for the collision integral in Eq. (1.1) are named the *locality conditions* (Zakharov *et al.* 1992). However, we are also not aware of a rigorous proof of this fact.

When locality holds, the expression for the instantaneous energy flux (3.4) is valid in general, both in stationary and nonstationary conditions. The wave turbulence theory of scale-invariant spectra (Zakharov *et al.* 1992) focusses on the stationary solutions to (1.1). These can be equilibrium (F = 0) or nonequilibrium (F = const) solutions, i.e. the Rayleigh-Jeans and the Kolmogorov-Zakharov (KZ) solutions, respectively. The KZ spectrum can be obtained dimensionally or via the Zakharov-Kraichnan conformal transformations (Zakharov & Filonenko 1967*a*; Zakharov *et al.* 1972) and we have

$$n_p^{RJ} = A p^{-\alpha}$$
, $n_p^{KZ} = A p^{-s_0}$, with $s_0 = m + d$. (3.5)

A paradox (only apparent) has to be solved: a constant flux $F \neq 0$ must result from integrating a vanishing integrand in Eq. (3.4)! It is convenient to switch to ω space using the dispersion relation as the change of variables, by defining

$$I_{\omega} = \pi (2p)^{d-1} \left(\frac{d\omega}{dp}\right)^{-1} I_p, \quad \text{so that} \quad I_{\omega} = \omega^{\sigma-2} (V_0 A)^2 \mathcal{I}(s), \tag{3.6}$$

where I(s) is a nondimensional integral that vanishes in the stationary states, and $\sigma = 2(m + d - s)/\alpha$. Now, Eq. (3.4) reads

$$F(\omega) = -\int_0^{\omega} d\omega' \,\omega' I_{\omega'} = -\omega^{\sigma} (V_0 A)^2 \frac{\mathcal{I}(s)}{\sigma} \,. \tag{3.7}$$

At the KZ solution (3.5), we have $\sigma = 0$, and therefore an indeterminate form 0/0. This indeterminate form is then regularized by Taylor-expanding I(s) to first order, or equivalently by using de L'Hôpital's rule. We thus obtain

$$F = -(V_0 A)^2 \left. \frac{dI}{ds} \right|_{s=s_0},$$
(3.8)

where the locality conditions ensure that $d\mathcal{I}/ds|_{s=s_0}$ is finite, with the property that the flux is positive if $s_0 > \alpha$, i.e. the KZ spectrum is steeper than the equilibrium spectrum. The solution does not exist if $s_0 < \alpha$. Moreover, note that *F* is independent of ω , consistently with stationarity and corresponding to a constant downscale energy flux in the wave turbulence inertial range.

3.2. Application of the Main Statement (2.1) to isotropic systems

Using integration variables in ω -space, in isotropic conditions Eq. (1.1) simplifies to

$$\frac{\partial n_p}{\partial t} = \frac{v_p}{p^{d-1}} \int_0^\infty d\omega_1 \left(J^{(I)}(\omega_p; \omega_1, \omega_p - \omega_1) + 2J^{(II)}(\omega_p; \omega_1, \omega_1 - \omega_p) \right),$$
where
$$J^{(I)}(\omega_p; \omega_1, \omega_2) = R_{12}^0, \quad J^{(II)}(\omega_p; \omega_1, \omega_2) = -R_{02}^1,$$
and
$$R_{12}^0 = 4\pi \kappa^{3(1-d)/\alpha} \frac{(\omega\omega_1\omega_2)^{\frac{d-1}{\alpha}}}{v_p v_1 v_2} \frac{|V_{12}^0|^2 f_{12}^0}{\Delta_d}.$$
(3.9)

We have used the notation $v_p = \partial \omega / \partial p$ and Δ_d is defined by angle integration of the wavenumber delta function given space isotropy, with the dimensions of a wavenumber to the *d*-th power. We

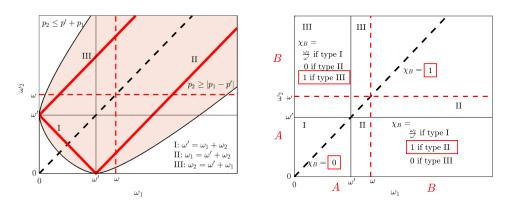


Figure 1: Left: Representation of the resonant manifold in the $\omega_1 - \omega_2$ space for triads involving wavenumbers $\omega', \omega_1, \omega_2$. Here ω demarks the separation between sets *A* and *B* (dashed red lines). The three resonant branches are represented as the three solid red lines labeled by I, II, III. The shaded area denotes the region satisfying the wavenumber delta function condition, for a value $\alpha > 1$ (if $\alpha < 1$, this area becomes disjoint from the frequency condition lines, and there are no resonances). Right: The values of the characteristic interaction weight $\chi_{B \to \omega'}$ in the different regions, as given by the *Main Statement* (2.1). Highlighted by a red rectangle are the relevant cases to each region, due to the interaction type present in that region. Exploiting the symmetry with respect to the main diagonal and considering only $\omega_2 \leq \omega_1$ (below the dashed black line), it is clear that $\chi_{B \to \omega'} = \Theta(\omega_1 - \omega)$.

assume a scale invariant solution

$$n_p = A\omega_p^{-x} \,. \tag{3.10}$$

Using these variables, saying that the interaction kernel $J(\omega_p; \omega_1, \omega_2)$ has a homogeneity exponent of $\gamma_0 - 2x$, the KZ solution has exponent $x = (\gamma_0 + 3)/2$, and the RJ solution has an exponent x = 1.

By formula (2.1), given A and B two disjoint closed subsets of Fourier space (spanned by $\omega \in \mathbb{R}^+$), the instantaneous power delivered from A to B amounts to

$$\mathcal{P}_{A\to B} = -2^{d-1}\pi \int_{A} d\omega' \,\omega' \int_{0}^{\infty} d\omega_{1} \left(\chi_{B}^{(\mathrm{I})}(\omega_{1}) J^{(\mathrm{I})}(\omega';\omega_{1},\omega'-\omega_{1}) \right. \\ \left. +2\chi_{B}^{(\mathrm{II})}(\omega_{1}) J^{(\mathrm{II})}(\omega';\omega_{1},\omega_{1}-\omega') \right) ,$$
(3.11)

where the dependence on ω_2 in the interaction weight is implicitly constrained by $\omega_2 = \omega' - \omega_1$ in the first line and by $\omega_2 = \omega_1 - \omega'$ in the second line. Let us choose $A = [0, \omega], B = [\omega, +\infty]$ to make a concrete calculation in a specific case, noting that in principle this corresponds to the computation in Eq. (3.7). As represented in the right panel of Fig. 1, this choice of sets leads to the major simplification

$$\chi_B(\omega_1) = \Theta(\omega_1 - \omega), \qquad (3.12)$$

where $\Theta(\cdot)$ denotes the Heaviside step function. Moreover, as also shown in the left panel of Fig. 1, the resonant manifold is such that $J^{(I)}(\omega; \omega_1, \omega_1 - \omega') = 0$ for $\omega_1 > \omega', J^{(II)}(\omega_p; \omega_1, |\omega' - \omega_1|) = 0$ for $\omega_1 < \omega'$. Thus, from (3.11) we obtain

$$\mathcal{P}_{[0,\omega]\to[\omega,+\infty)} = -2^d \pi \int_0^\omega d\omega' \,\omega' \int_\omega^{+\infty} d\omega_1 J^{(\mathrm{II})}(\omega';\omega_1,\omega_1-\omega') \,. \tag{3.13}$$

We are going to derive Eq. (3.7) analytically from Eq. (3.13), showing that the *Main Statement* (2.1) in Sec. 2 encompasses the standard theory of energy fluxes as a particular case. This proof relies

on the detailed conservation property (1.4), from which it descends that

$$\omega_a J(\omega_a; \omega_b, \omega_c) + \omega_b J(\omega_b; \omega_a, \omega_c) + \omega_c J(\omega_c; \omega_a, \omega_b) = 0, \qquad (3.14)$$

for any triad of wavenumbers $\mathbf{p}, \mathbf{p}_1, \mathbf{p}_2$ on the resonant manifold. An independent proof by construction for the isotropic case is given in *Appendix* **B**. We suggest to the reader to examine this proof for an intuitive graphical interpretation of detailed conservation that relies on the symmetries of the resonant manifold.

3.3. *Proof of the standard flux formula* (3.7)

Property: Vanishing self interactions. The following property holds:

$$\int_0^{\omega} d\omega' \int_0^{\omega} d\omega_1 J(\omega', \omega_1, |\omega' - \omega_1|) = 0, \qquad (3.15)$$

This follows directly from detailed conservation, as detailed in Appendix A.

The meaning of this property is that the integral (3.15) quantifies the flux from $[0, \omega]$ to $[0, \omega]$, i.e. self interactions that amount to no net transfer of energy. This leads to the following important corollary of the *Main Statement* (2.1)

Retrieving the standard flux formula for isotropic systems. The standard flux formula (3.7) that is used to calculate the energy flux in isotropic wave turbulence is a direct consequence of Eq. (2.1) (Main Statement) and Eq. (3.15).

Proof. Eq. (3.13) is derived directly from Eq. (2.1), in the particular case of isotropic systems and adjacent control intervals $A = [0, \omega], B = [\omega, +\infty]$. Exercising the freedom to add zero (i.e. Eq. (3.15)) to Eq. (3.13), we obtain

$$\mathcal{P}_{[0,\omega]\to[\omega,+\infty)} = -2^{d-1}\pi \int_0^\omega d\omega' \omega' \left[\int_\omega^{+\infty} d\omega_1 J(\omega',\omega_1,|\omega'-\omega_1|) + \int_0^\omega d\omega_1 J(\omega',\omega_1,|\omega'-\omega_1|) \right]$$

$$= -2^{d-1}\pi \int_0^\omega d\omega' \omega' \int_0^{+\infty} d\omega_1 J(\omega',\omega_1,|\omega'-\omega_1|)$$

$$= \int_0^\omega d\omega' \,\omega' I_{\omega'} = F(\omega) ,$$
(3.16)

which concludes the proof of validity of the usual flux formula (3.7) starting from the *Main Statement* (2.1).

As highlighted in (3.16), note that the classical flux expression $F(\omega)$ (3.7) contains a self interaction contribution in the interval $[0, \omega]$. This contribution is vanishing due to Eq. (3.15). Moreover, (3.7) requires regularization at the KZ solution (see (3.8)). Eq. (3.13) is free of such limitations. We elaborate on these points in Sec. 4 by considering surface capillary waves.

3.4. Quantifying locality: The transfer integral

In order to explore the full potential of the *Main Statement* (2.1), let us introduce a slight generalization of (3.13). Performing the outer integration up to a smaller frequency $\tilde{\omega} < \omega$ allows us to express the power that from the interval $[0, \tilde{\omega}]$ is delivered instantaneously to $[\omega, +\infty)$:

$$\mathcal{P}_{[0,\tilde{\omega}]\to[\omega,+\infty)} = -2^d \pi \int_0^{\tilde{\omega}} d\omega' \,\omega' \int_{\omega}^{+\infty} d\omega_1 J^{(\mathrm{II})}(\omega';\omega_1,\omega_1-\omega')\,. \tag{3.17}$$

$$\mathcal{P}_{[0,\tilde{\omega}]\to[\omega,+\infty)} = (V_0 A)^2 \,\omega^{y+1} \int_0^{\tilde{\omega}/\omega} d\Omega \, T(\Omega) \,, \tag{3.18}$$

where $y = \gamma_0 + 2 - 2x$ and

Definition: Transfer Integral.

$$T(\Omega) := -2^d \pi (V_0 A)^{-2} \Omega^y \int_{\Omega^{-1}}^{+\infty} d\xi \ J^{(\mathrm{II})} (1; \xi, \xi - 1)$$
(3.19)

is the transfer integral of the problem.

It is a non-dimensional function that captures the inter-scale "structure" of the energy transfers between two disconnected regions of Fourier space. In particular, it quantifies the direct transfer by a given frequency (smaller than ω) to all frequencies larger than ω . The integral of $T(\Omega)$ up to $\tilde{\omega}/\omega$ gives the distant-transport power exchanged between the two regions $[0, \tilde{\omega}]$ and $[\omega, +\infty)$. Because of the scale invariance of the problem, $T(\Omega)$ is uniquely defined no matter the chosen values of $\tilde{\omega}$ and ω . It only has to be computed once and then the boundaries of the two sets enter the problem as the upper integration boundary and as the scaling factor in Eq. (3.18).

Using the power \mathcal{P} between adjacent sets, by using (3.10)-(3.18), we are able to express the Kolmogorov constant of the problem (Zakharov *et al.* 1992) as a function of the transfer integral itself, for the KZ solution:

$$n_p^{KZ} = \kappa_K \sqrt{\mathcal{P}} \omega^{-x_{KZ}} \qquad \kappa_K = \left(V_0 \int_0^1 T(\Omega) d\Omega \right)^{-1} . \tag{3.20}$$

This inter-scale decomposition of the Kolmogorov constant is one of the important implications of the *Main Statement* (2.1).

How fast $\mathcal{P}_{[0,\bar{\omega}]\to[\omega,+\infty)}$ tends to zero as $\tilde{\omega}/\omega \to 0$ describes how "local" or "diffuse" the energy cascade is (Kraichnan 1959). This scaling is going to be dictated by the asymptotics of $T(\Omega)$, and allows us to improve the binary notion of locality (i.e. local/nonlocal) toward a more quantitative description. How wide should the separation between forcing and dissipation regions be in order to have an inertial range sufficiently disconnected from direct interaction with the boundaries? The transfer integral $T(\Omega)$ provides a key perspective to tackle this type of questions, as will be illustrated in the next sections.

4. Isotropic illustration: surface capillary waves

4.1. Application of the Main Statement (2.1): transfer integral and the Kolmogorov constant

Let us consider the problem of surface capillary waves in isotropic conditions (Pushkarev & Zakharov 2000), for which d = 2. This system has dispersion relation with $\alpha = \frac{3}{2}$, allowing for three-wave resonances. After writing the equation in frequency variables and averaging over the angles in **p**-space like in (3.9), the interaction kernel has homogeneity exponent $\gamma_0 - 2x$, with $\gamma_0 = \frac{8}{3}$. Therefore, the stationary states of the system, in the form $n_p = A\omega^{-x}$, are the RJ equilibrium spectrum with x = 1 and the KZ spectrum with $x = (\gamma_0 + 3)/2 = \frac{17}{6}$. The convergence conditions of the collision integral determine the locality interval $[\frac{5}{6}, 5]$, which includes both stationary solutions. For the explicit form of the WKE we refer the reader to Pushkarev & Zakharov (2000). We perform the analytical calculations of the locality conditions in *Appendix* **C**. These calculations are not new per se, as they are implied in Pushkarev & Zakharov (2000). Since we were not able to find these calculations in the literature, we included them here. In the left panel of Fig. 2, we show a numerical evaluation of the nondimensional collision

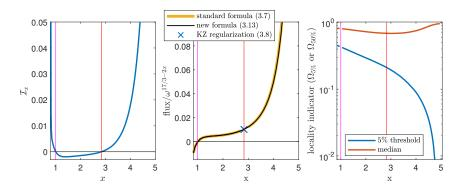


Figure 2: Left: values of the non-dimensional collision integral I(x) as a function of the spectral exponent *x* in the locality interval. The two zeros are the RJ and KZ solutions and are indicated by a magenta and a red vertical lines, respectively. Center: Energy flux normalized by its scaling in ω , as a function of *x*. The figure shows perfect agreement between the numerical evaluation of the standard flux formula and our formula. Moreover, note that the latter does not need to be regularized at the KZ solution because it does not contain an indeterminate form 0/0, and the result is identical to the regularization by De L'Hopital rule. Right: We represent the metrics introduced in formula (4.1) to characterize how local the energy transfers are. All solutions are local for $x \in [5/6, 5]$ intended as having an integrable collision operator. However, locality as quantified by (4.1) is stronger for small values of *x*, increasing as $x \to 5$ (where $\Omega_{5\%} \to 0$).

integral I(x), vanishing in the two stationary states. In the central panel we show the numerically calculated energy flux between two adjacent sets. This is done in two ways, according to Eq. (3.7) and to Eq. (3.13), showing perfect agreement between the two as proven analytically in (3.16). With the precision adopted, the numerical value so obtained at the KZ solution via formula (3.13) is identical to the value from the regularization formula (3.8), up to a relative error of the order of 1/1000. Via the inversion (3.20), this value relates directly to the Kolmogorov constant of the capillary-wave problem (Pushkarev & Zakharov 2000). In the most up-to-date estimates, a direct comparison with the measured flux finds an agreement within a factor around 1.5 - 2 from numerical simulations of the equations of motion (Deike *et al.* 2014*b*; Pan & Yue 2014; Pan 2017), and within a factor of about 3 - 4 from experiments (Deike *et al.* 2014*a*).

Note that the new formula (3.13) can be applied throughout the locality interval including at the KZ solution, because it does not contain an indeterminate form "0/0", as discussed above. Moreover, the decomposition of the power in terms of the transfer integral (3.19) is now available also for the KZ solution. We point out that the integrand of the regularization formula (3.8), containing a logarithmic function, is not equivalent to the transfer-integral decomposition (3.19). Indeed, only the latter can be used to quantify locality and distant-transport scalings.

4.2. Metrics of locality and distant transport

We next exploit the formalism of section 3.4 to decompose the energy flux based on the relative separation of the frequencies involved in the transport. We define the quantities $\Omega_{5\%}$ and $\Omega_{50\%}$ as follows,

$$\int_{0}^{\Omega_{5\%}} d\Omega T(\Omega) := 0.05 \int_{0}^{1} d\Omega T(\Omega), \quad \int_{0}^{\Omega_{5\%}} d\Omega T(\Omega) := 0.5 \int_{0}^{1} d\Omega T(\Omega).$$
(4.1)

The first quantity measures the length of the tail of the transfer integral. This quantity therefore indicates how far apart two regions in Fourier space have to be for their mutual interactions to be negligible. We define "negligible" to be five percent of total flux of energy. The second quantity is the median threshold of the transfer integral: half of the energy flux is exchanged within this

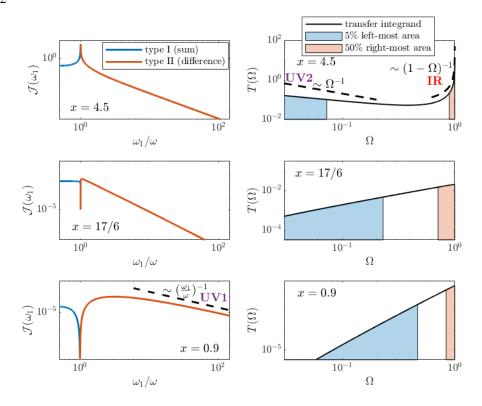


Figure 3: Interaction kernel and transfer integral for three different values of x. All plots are in log – log scale. The three solutions here represented are "local": the interaction kernel is integrable. The limiting scalings of the three locality conditions IR, UV1 and UV2 (cf Sec. 7) are represented by the black dashed lines.

threshold range and the other half is exchanged from further than this threshold. The right panel of Fig. 2 shows the dependence of $\Omega_{5\%}$ and $\Omega_{50\%}$ on the spectral exponent *x*. The median $\Omega_{50\%}$ is always quite close to 1, with a minimum around the KZ solution where $\Omega_{50\%} \simeq 0.7$. However, the tail metric $\Omega_{5\%}$ is decreasing from a value around 0.5 in the neighborhood of the RJ solution, and tends to zero as $x \rightarrow 5$. In particular, at the KZ solution we have $\Omega_{5\%} \simeq 0.2$. This means that frequencies that are separated by more than half a decade are giving a relevant contribution to direct energy transport in the KZ stationary state!

The detail of the transfer integral calculations are shown in Fig. 3, for three different values of x: 4.5, $\frac{17}{6}$ and 0.9, from top to bottom. The left panels show the magnitude of the interacion kernel. In the first two cases, the type I contributions are positive and the type II negative, corresponding to a direct cascade. In the latter case, the signs are exchanged, corresponding to inverse cascade for x < 1.

The singularity in 1 for large values of x behaves like $|\omega_1/\omega-1|^{-x+3}$. With the two integrations in Eq. (3.17), the convergence condition must be x < 5, retrieving the infrared (IR) locality condition. This implies that the transfer integral is dominated by an integrable singularity $T(\Omega) \simeq (1-\Omega)^{-x+4}$ for $\Omega \to 1$, when x > 4.

The scaling of the interaction kernel for $\omega_1/\omega \gg 1$ is given by $(\omega_1/\omega)^{-x-1/6}$ for $x \simeq 1$, and by $(\omega_1/\omega)^{-x-1/3}$ for $x \gg 1$. For the transfer integral $T(\Omega)$ to converge it must be -x - 1/6 < -1, which gives the familiar ultraviolet (UV) locality condition x > 5/6. Notice the proximity of the

case x = 0.9 to this limit scaling in the bottom left panel of Fig. 3. By Eq. (3.19), this implies an asymptotic scaling $T(\Omega) \simeq \Omega^{4-x}$ for $\Omega \ll 1$. This will be discussed further in Sec. 7.

Let us use this result to estimate the asymptotic scaling of the distant-transport power:

$$\mathcal{P}_{[0,\tilde{\omega}]\to[\omega,+\infty)} = \int_0^{\frac{\omega}{\omega}} T(\Omega) d\Omega \sim \left(\frac{\tilde{\omega}}{\omega}\right)^{5-x}, \quad \text{as } \frac{\tilde{\omega}}{\omega} \to 0.$$
(4.2)

For the KZ solution, x = 17/6, this yields $\mathcal{P}_{[0,\tilde{\omega}] \to [\omega,+\infty)} \sim \left(\frac{\tilde{\omega}}{\omega}\right)^{13/6}$.

Thus, the energy cascade at the KZ stationary solution of capillary waves can be considered quite strongly local; moreover, the energy transport for spectra that are steeper than KZ becomes more and more diffuse, while for whiter spectra it becomes more and more local (cf. Fig. 2). Around equilibrium, $x \approx 1$, the scaling decay is $\left(\frac{\tilde{\omega}}{\omega}\right)^{23/6}$. The analysis presented here suggests a viable approach to quantifying how far from the dissipation and forcing regions one should be in order for direct energy transfers with the boundaries to be fairly negligible. Taking the $\Omega_{5\%}$ as a reasonable (albeit arbitrary) cutoff for a notion of "negligibility", for KZ we would obtain at least a factor of 5 of separation from each boundary. A criterion of this sort would exclude about 1.4 orders of magnitude (half on each side) from being a part of an inertial range fairly independent of both the forcing and the dissipation regions. For surface capillary waves, which are constrained on scales from 0.5 mm to 17 mm, there are about 2.3 orders of magnitude of available frequencies, which is not much larger than 1.4. We refer the reader to Sec. 7 for further discussion.

These and similar quantifications of fluxes and associated level of locality are directly applicable to any wave-turbulence system. They open the possibility to an analysis of energy transfers that goes beyond the mere stationary states to explore transients, boundary effects, and a scale-by-scale decomposition of the energy transfer contributions.

5. Anisotropic systems

5.1. Overview on the theory of energy fluxes

A direct extension to anisotropic systems of the theory of energy fluxes reviewed in Sec. 3.1 is possible, in scale-invariant and stationary conditions. It consists of the use of generalized Zakharov-Kraichnan-Kuznetsov conformal transformations (Kuznetsov 1972) to find generalized KZ solutions (Zakharov et al. 1992; Nazarenko 2011). Each of these solutions corresponds to the stationary cascade solution of one of the positive-definite conserved quantities of the WKE. In principle, each of these positive invariants also corresponds to an independent equilibrium solution. However, at variance from the isotropic case, both these types of equilibrium and nonequilibrium stationary solutions are not the only possible stationary solutions, but only particular ones. In the case of 3D systems with two effective independent dimensions, there are two families of an infinite number of equilibrium and nonequilibrium solutions, respectively represented by the points of two 1D curves in the 2D plane of possible power-law exponents. Physical examples are the Rossby/drift waves, where there are three positive collision invariants and three KZ solutions (Balk et al. 1990; Nazarenko 2011), or the internal gravity waves, where there is one known collision invariant (the energy) and one corresponding KZ solution (Pelinovsky & Raevsky 1977; Lvov & Tabak 2001). One subsequent necessary step in the theory is the verification that these stationary solutions correspond to a convergent collision integral, i.e. that they are local. For internal gravity waves, for instance, there is only one local stationary solution which is found numerically (Lvov et al. 2010) and is different from the KZ solution.

The calculation of the fluxes for the anisotropic KZ solutions leads to a regularization similar to Eqs. (3.7)-(3.8). Here, we make use of simple-minded dimensional analysis to illustrate its properties. For concreteness, we will use the example of horizontally isotropic internal gravity

waves. In the hydrostatic approximation, the scale-invariant dispersion relation and matrix elements read (Olbers 1976; Lvov & Tabak 2004)

$$\omega_{\mathbf{p}} = \gamma \frac{k}{m}, \qquad \left| V_{12}^0 \right|^2 = V_0^2 k^{2\mu_k} m^{2\mu_m} f\left(\frac{k_1}{k}, \frac{k_2}{k}, \frac{m_1}{m}, \frac{m_2}{m}\right), \tag{5.1}$$

where γ and V_0 are dimensional constants, and k and m are the magnitude of the (2D-) horizontal and (1D-) vertical wavenumbers, respectively. Moreover, we have $\mu_k = 3/2$ and $\mu_m = -1/2$. In an inertial range where no external forcing or dissipation are present, we look for general stationary solutions for the action density of the form

$$n_{\mathbf{p}} = Ak^{-a}m^{-b} \,. \tag{5.2}$$

Let us study energy propagation in the positive quadrand k - m, by defining the horizontallyaveraged wave action $n(k,m) = 4\pi k n_{\mathbf{p}}$ and energy $e(k,m) = \omega_{\mathbf{p}} n(k,m)$. The standard use of the differential conservation equation for energy yields

$$\frac{\partial e(k,m)}{\partial t} = 4\pi k \omega_{\mathbf{p}} I_{\mathbf{p}} = -\frac{\partial F_k(k,m)}{\partial k} - \frac{\partial F_m(k,m)}{\partial m}, \qquad (5.3)$$

where the dependence on time is implicit, I_p is the collision integral, and F_k and F_m are the horizontal and vertical components of the energy flux in k - m space. Using Eqs. (5.1)-(5.2), from dimensional analysis we obtain

$$k\omega_{\mathbf{p}}I_{\mathbf{p}} = (V_0 A)^2 k^{6-2a} m^{-2b} \mathcal{I}(a, b), \qquad (5.4)$$

where I(a, b) is the non-dimensional collision integral that vanishes in the stationary states. Let us plug this into the r.h.s. of (5.3). We follow a similar reasoning as for Eq. (3.7) in the isotropic case. Let us assume that $F_k = F_k(m)$ and $F_m = F_m(k)$ – a-posteriori, the KZ solution is found to enjoy this property. Under this assumption, we integrate in k from 0 to k to obtain the horizontal component of the flux and in m from 0 to m to obtain the vertical component. We obtain:

$$F_{k} = -4\pi (V_{0}A)^{2} \frac{k^{7-2a}m^{-2b}}{7-2a} I(a,b), \quad F_{m} = -4\pi (V_{0}A)^{2} \frac{k^{6-2a}m^{1-2b}}{1-2b} I(a,b).$$
(5.5)

Using the generalized Zakharov-Kraichnan-Kuznetsov transformations, one finds out that the generalized KZ solution is the particular one for which the above denominators vanish (Lvov & Tabak 2001), setting $a_{KZ} = 7/2$, $b_{KZ} = 1/2$, the Pelinovski-Raevski spectrum (Pelinovsky & Raevsky 1977). Because for this solution also the numerators vanish, in analogy with (3.8), one can regularize the 0/0 indeterminate form by de L'Hôpital's rule to obtain (Zakharov *et al.* 1992):

$$F_{k}^{\text{KZ}} = 2\pi (V_{0}A)^{2} m^{-1} \left. \frac{\partial I}{\partial a} \right|_{(a_{0},b_{0})}, \qquad F_{m}^{\text{KZ}} = 2\pi (V_{0}A)^{2} k^{-1} \left. \frac{\partial I}{\partial b} \right|_{(a_{0},b_{0})}.$$
(5.6)

Notice that the KZ solution is the particular case for which the *k*-component is independent of k, i.e. $F_k = F_k(m)$, and the *m*-component is independent of *m*, i.e. $F_m = F_m(k)$. This spectrum is known to be nonlocal (Lvov *et al.* 2010). In particular, the point $(\frac{7}{2}, \frac{1}{2})$ in the a - b plane exhibits divergencies at both high and low wavenumbers. These divergencies can also be seen from Eq. (5.6): integrating the flux along any boundary in k - m space yields a logarithmic divergence both at low wavenumbers ($k \to 0, m \to 0$) and at large wavenumbers ($k \to \infty, m \to \infty$). Thus, the equations (5.6) can be written only in a formal way, but in practice they have no meaning. It was shown in Lvov *et al.* (2010) that there is only one stationary solution that is local, with spectral exponent values a = 3.69, b = 0. However, for this non-KZ stationary solution, Eq. (5.3) is merely stating that the divergence of the flux is zero. Therefore, it is only possible to determine the direction of the flux, but the magnitude of the flux of energy remains undetermined. This is shown in *Appendix D*.

6.1. Definition of the problem

Here, we illustrate an application of formula (2.1) to the anisotropic problem of internal gravity waves (Olbers 1976; Caillol & Zeitlin 2000; Lvov & Tabak 2004). This is nontrivial in several ways, involving: (i) physically motivated control volumes in Fourier space with a geometry that is more interesting than simple rectangles in k - m space; (ii) a relevant stationary spectrum that is not a KZ solution (the solution a = 3.69, b = 0); (iii) a renowned spectrum (the Garrett and Munk spectrum) that is not stationary under the wave kinetic equation evolution; (iv) decomposition of the fluxes in terms of transfer integrals allowing to quantify the level of locality. Each of these these points could not be analyzed fully by the standard wave turbulence theory of energy fluxes summarized in Section 5. These results were obtained intuitively in Dematteis & Lvov (2021) and Dematteis *et al.* (2022). Here, we provide firm mathematical justification for results of such type, study locality of internal wave interactions and analyze the celebrated Garrett and Munk spectrum.

The boundaries in spectral space are naturally defined for internal waves. The frequency ω takes values in the interval [f, N], where f and N are the inertial and the buoyancy frequencies, respectively. These two frequencies give the minimal and maximal frequencies ($f \ll N$) of the problem with the *inertial range* between them. The vertical wavenumber m takes values in $[m_{\min}, m_{\max}]$, where $m_{\min} = 2\pi/H$, $m_{\max} = 2\pi/h$, with H and h being the ocean depth and the vertical scale past which internal waves become unstable due to shear instability. Let us assume that the box $\mathcal{A} = [f, N] \times [m_{\min}, m_{\max}]$ is the inertial range, and for $m > m_{\min}$ and $\omega > N$ strong turbulence acts as an idealized sink. Suitable energy sources will indeed be necessary at the bottom and left boundaries of the "inertial box" \mathcal{A} , in order for an energy cascade to be sustained in time. The inertial box \mathcal{A} is shown in Fig. 4, both in k - m space and in $\omega - m$ space. The change of variables between the two spaces is prescribed by the dispersion relation (5.1). In Fig. 4, we also show the streamlines of the energy flux obtained by dimensional arguments in Appendix D, Eq. (D 1), for the stationary state with a = 3.69, b = 0. These lines give a sense of the need for a source at low frequencies and low wavenumbers for energy to be delivered to the whole inertial box. We use \mathcal{A} as our input control volume. For the output control volume, \mathcal{B} , we consider two possibilities: either $\mathcal{B}_h = \{(\omega, m) : \omega > N\}$, or $\mathcal{B}_v = \{(\omega, m) : m > m_{\max}\}$. In the first case, the power $\mathcal{P}_{\mathcal{A}\to\mathcal{B}}$ defines the quantity \mathcal{P}_h , the instantaneous power transferred "horizontally" through the boundary denoted as BC in Fig. 4. In the second case, $\mathcal{P}_{\mathcal{A}\to\mathcal{B}}$ defines the quantity \mathcal{P}_{v} , the instantaneous power transferred "vertically" through the boundary denoted as CD. The powers $P_{\rm h}$ and $P_{\rm v}$ are calculated rigorously in the next section using the *Main Statement* (2.1).

6.2. Application of the Main Statement (2.1) and transfer integrals

Applying formula (2.1), we obtain (Dematteis & Lvov 2021):

$$\mathcal{P}_{\rm h} = \int_{m_{\rm min}}^{m_{\rm max}} dm \,\mathcal{F}_{\rm h}(m) \,, \quad \mathcal{P}_{\rm v} = \int_{\frac{f}{\gamma}m_{\rm max}}^{\frac{N}{\gamma}m_{\rm max}} dk \,\mathcal{F}_{\rm v}(m) \,, \tag{6.1}$$

where

$$\mathcal{F}_{\rm h}(m) = \frac{N^2}{g} (V_0 A)^2 \left(\frac{N}{\gamma}m\right)^{7-2a} m^{-2b} \int_{\frac{f}{N}}^{1} dK \ T_{\rm h}(K) \,, \tag{6.2}$$

$$T_{\rm h}(K) = -\frac{4\pi}{(V_0 A)^2} K^{6-2a} \int d\xi_1 d\xi_2 \sum_l \chi_{\rm K}^{(l)}(\xi_1, \xi_2) J^{(l)}(\xi = 1, \mu = 1; \xi_1, \xi_2)$$
(6.3)

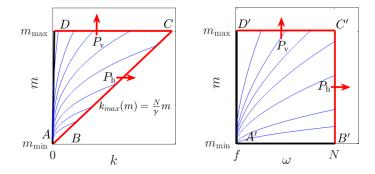


Figure 4: Representation of the 2D Fourier space for the anisotropic internal-wave problem. Left: in horizontal-vertical wave number k - m coordinates; Right: in frequency-vertical wavenumber $\omega - m$ coordinates. The streemlines represent the energy flux vector field and are drawn from Eq. (D 1) for the stationary solution a = 3.69, b = 0. Eq. (D 1) is determined up to an arbitrary factor C, but this nonetheless allows us to know the flux direction (thus, the streamlines). The change of coordinates from the k - m to the $\omega - m$ representation is given by the dispersion relation (5.1). The quantities $P_{\rm h}$ and $P_{\rm v}$ are computed rigorously in Eq. (6.1). The computations in this paper are performed in k - m space, although the physical boundaries are naturally defined in $\omega - m$ space. This

figure illustrates the equivalence between the two representations.

and

$$\mathcal{F}_{\rm v}(k) = \frac{N^2}{g} (V_0 A)^2 k^{6-2a} m_{\rm max}^{1-2b} \int_{\frac{m_{\rm min}}{m_{\rm max}}}^1 dM \, T_{\rm v}(M) \,, \tag{6.4}$$

$$T_{\rm v}(M) = -\frac{4\pi}{(V_0 A)^2} \ M^{-2b} \int d\xi_1 d\xi_2 \ \sum_l \chi_M^{(l)}(\xi_1, \xi_2) \ J^{(l)}(\xi = 1, \mu = 1; \xi_2, \xi_2) \ . \tag{6.5}$$

Here, $J^{(l)}(\xi = 1, \mu = 1; \xi_1, \xi_2)$ denotes the six resonant branches of the interaction kernel corresponding to the triad of non-dimensional horizontal wavenumbers $\xi = 1, \xi_1 = k_1/k, \xi_2 =$ k_2/k , and vertical wavenumber $\mu = 1$. The six resonant conditions determine the values of $\mu_1 = m_1/m$ and $\mu_2 = m_2/m$. The characteristic interaction weights $\chi_K^{(l)}(\xi_1, \xi_2)$ are defined by the rules in Table 1, taking $\mathcal{B}_h = \{\xi : \xi > K^{-1}\}$, with $K^{-1} > 1$. The weights $\chi_M^{(l)}(\xi_1, \xi_2)$ are defined likewise by taking $\mathcal{B}_v = \{\mu : \mu > M^{-1}\}$, with $M^{-1} > 1$, where the condition $\mu > M^{-1}$ is applied to the non-dimensional vertical wavenumbers μ_1 and μ_2 found as solution of the *l*-th resonant branch.

Using similar equations, it was shown in Dematteis & Lvov (2021) and Dematteis et al. (2022) that both the scaling and the prefactor of the total calculated power are in agreement with the observational finescale parameterization of oceanic turbulent production (Polzin et al. 2014), up to a factor 1.5 difference. In a loose sense, these calculations are equivalent to evaluating the Kolmogorov constant for the internal wave problem, i.e. expressing the explicit theoretical relationship between the energy flux and the spectral energy density.

6.3. Metrics of locality and distant transport

The methodology developed in this manuscript allows not only to compute the fluxes of energy, but also to analyze the locality of interactions. In relation to their isotropic version (3.18)-(3.19), indeed the expressions (6.1)-(6.5) feature one extra integration along the boundaries of the 2D inertial box. The quantities $\mathcal{F}_{v}(k)$ and $\mathcal{F}_{h}(m)$ are energy fluxes per unit of k and m, respectively. Thanks to scale invariance, their dependence in k and m is given by the scaling relations in (6.2)

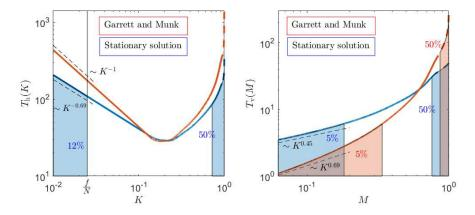


Figure 5: Transfer integrals of internal gravity waves for horizontal transport (left, Eq. (6.3)) and vertical transport (right, Eq. (6.5)). For the power-law spectrum (5.2), the stationary solution has exponents a = 3.69, b = 0, and the scale invariant limit of the Garrett and Munk spectrum has exponents a = 4, b = 0.

and (6.4). Therefore, to study level of locality of the interactions it is sufficient to study $\mathcal{F}_v(k = 1)$ and $\mathcal{F}_h(m = 1)$, whose structure is expressed in terms of the transfer integrals T_h and T_v in (6.3) and (6.5). This is represented in Fig. 5. Both for T_h and T_v , the further from the boundary at K = 1or M = 1, the more nonlocal (i.e., with large scale separation) the contribution to the energy transfer. The dashed colored lines on the right of each panel indicate the analytical leading orders (integrable singularities) from the IR region of the resonant manifold. The scalings on the left side are given by the UV leading orders, multiplied by the factor in (6.3) and (6.5). The shaded areas indicate the left-most and the right-most contributions to the total flux, in a percentage amount indicated in the figure. Two different spectra in the form (5.2) are studied below (Lvov *et al.* 2010).

• a = 3.69, b = 0 (stationary state of the internal WKE)

For the horizontal transport, despite having the right-most 50% coming from the [0.7, 1] interval (i.e. the median is about 0.7), the heavy tail implies that about 12% of the power \mathcal{P}_h is transferred directly from modes that are smaller than the left boundary of the inertial box, i.e. $\omega < f$ – if we take N/f = 40, a realistic oceanic aspect ratio. Since there are no waves at $\omega < f$, this is not possible. Nevertheless, it indicates that the horizontal transfer is highly nonlocal – even though the spectrum is "local" in terms of convergence of the collision integral. Even the lowest frequencies in the system are energetically connected with the dissipation region at high frequency in a non-negligible way.

For the vertical transport, the situation is much more local. The median is around 0.8, and the right-most 5% of the energy transfer comes from the left of approximately 0.2. Because a realistic range of vertical scales varies by a factor of the order of 200, a factor of 5 of distance from the boundary at m_{max} is relatively quite small. Thus, the vertical transport is highly local.

• a = 4, b = 0 (scale-invariant limit of the Garrett and Munk spectrum)

The horizontal transport power is marginally divergent, due to a K^{-1} singularity as $K \rightarrow 0$. Therefore, it is not meaningful to indicate percentage metrics of the contribution.

The vertical transport is highly local: more so than for the stationary spectrum. About 95% of the total power \mathcal{P}_v comes from the region within a factor of 3 from the dissipation boundary.

Let us exploit the transfer integrals to define the distant-transport fluxes, neglecting the

dimensional prefactors

$$\mathcal{F}_{\mathrm{h},[0,\tilde{\omega}]\to[\omega,+\infty)} \propto \int_{0}^{\tilde{\omega}/\omega} dK \ T_{\mathrm{h}}(K) ,$$

$$\mathcal{F}_{\mathrm{v},[0,\tilde{m}]\to[m,+\infty)} \propto \int_{0}^{\tilde{m}/m} dM \ T_{\mathrm{v}}(M) .$$
(6.6)

For horizontal transport, we know the analytical scaling $T_{\rm h}(K) \propto K^{3-a}$ as $K \to 0$ (cf. left panel of Fig. 5). This means that we have: $\mathcal{F}_{{\rm h},[0,\tilde{\omega}]\to[\omega,+\infty)} \propto \left(\frac{\tilde{\omega}}{\omega}\right)^{4-a}$, as $\frac{\tilde{\omega}}{\omega} \to 0$. This shows that the flux for the Garrett and Munk spectrum is marginally divergent (logarithmic divergence) and that the stationary spectrum has a very weak decay with scaling $\left(\frac{\tilde{\omega}}{\omega}\right)^{0.31}$. For vertical transport, we use the numerical scalings shown in the right panel of Fig. 5. These imply for $\mathcal{F}_{{\rm v},[0,\tilde{m}]\to[m,+\infty)}$ a scaling $\left(\frac{\tilde{m}}{m}\right)^{1.69}$ for the Garrett and Munk spectrum, and a scaling $\left(\frac{\tilde{m}}{m}\right)^{1.45}$ for the stationary spectrum.

We end the section by showing that even when a solution is mathematically *nonlocal*, a regularization takes place if one considers physical cutoffs. For the high wavenumber limit of the Garrett and Munk spectrum, indeed a fairly plausible oceanic condition (Le Boyer & Alford 2021; Pollmann 2020; Thakur *et al.* 2022), the integral defining the horizontal energy flux has a logarithmic divergence (considering an idealized zero minimal frequency). However, real physical systems have boundaries and other constraints that imply natural lower and upper cutoffs in Fourier space. For instance, oceanic internal waves cannot oscillate at frequencies lower than the Coriolis frequency *f*. Imposing this lower cutoff by hand, the horizontal flux in Eq. (6.6) is given by

$$\mathcal{F}_{\mathrm{h},[f,\tilde{\omega}]\to[\omega,+\infty)} \propto \int_{f/\omega}^{\tilde{\omega}/\omega} dK \; K^{3-a} \propto \frac{1}{4-a} \frac{\tilde{\omega}^{4-a} - f^{4-a}}{\omega^{4-a}} \,, \tag{6.7}$$

For a given frequency $\tilde{\omega} > f$, the flux is finite and continuous in *a*, with $\lim_{a\to 4^{\pm}} \mathcal{F}_{h,[f,\tilde{\omega}]\to[\omega,+\infty)} = |\log(f/\omega)|$. For $a \ll 4$, the contribution to the flux from $[f,\tilde{\omega}]$ is concentrated around $\tilde{\omega}$. As $a \to 4^-$, the contribution becomes less and less concentrated in $\tilde{\omega}$. For a > 4, the contribution becomes more concentrated in f than in $\tilde{\omega}$, and increasingly so as *a* increases. Since the nonlocality and boundary dependence are smooth functions of *a*, and the transition is continuous in a = 4, it is clear that interpreting this threshold as a sharp definition of physical realizability/non-realizability is quite fictitious. For a physical system with a finite available range of scales, highly nonlocal spectra will indeed show strong dependence on the boundaries, as Eq. (6.7) demonstrates. If the forcing is varying strongly in time, for instance, this will correspond to transient forcing-driven conditions, with the system being highly influenced by the forcing variability at the lower boundary of Fourier space. However, it may still be of fundamental importance to quantify the associated energy fluxes: the energy fluxes associated to highly nonlocal and transient spectra of internal waves play a crucial role for the oceanic circulation and climate at large (Polzin *et al.* 2014).

7. Integrability conditions and locality of energy transport

Here, we consider the conditions for a finite energy transfer and discuss their consistency with the standard locality conditions of wave turbulence (Zakharov *et al.* 1992). Moreover, we suggest a way to quantify the locality properties of a wave-turbulence spectrum.

Consider a generic isotropic system with distant-transport power described by (3.18)-(3.19). Defining $f(\xi) = J^{(II)}(1;\xi,\xi-1)$, assume the following definitions for the scaling exponents

19

 $\gamma_0, \gamma_1, \gamma_2, y,$

$$J^{(\text{II})}(k;k_{1},k_{1}-k) = k^{\gamma_{0}-2x} f\left(\frac{k_{1}}{k}\right), \qquad y = \gamma_{0}+2-2x,$$

$$f(\xi) \propto \xi^{\gamma_{2}-x} \text{ as } \xi \to +\infty, \qquad f(\xi) \propto (\xi-1)^{\gamma_{1}-x} \text{ as } \xi \to 1^{+}.$$
(7.1)

For the distant-power (3.18) to be finite for any $\tilde{\omega} \in [0, \omega]$, we have to impose the integrability of $T(\Omega)$ defined by (3.19), in the integration domain $[0, \omega]$. Setting the prefactor to unity for simplicity, we recall that

$$\mathcal{P}_{[0,\omega]\to[\omega,+\infty)} = \omega^{y+1} \int_0^1 d\Omega \, T(\Omega) \,, \qquad T(\Omega) = \Omega^y \int_{\Omega^{-1}}^{+\infty} d\xi \, f(\xi) \,. \tag{7.2}$$

Integrability for $\Omega \rightarrow 1$, due to double integration, gives the Zakharov *et al.* (1992) IR condition

$$x < \gamma_1 + 2. \tag{7.3}$$

Integrability of $f(\xi)$ for $\xi \to +\infty$ gives the Zakharov *et al.* (1992) UV condition (UV1)

$$x > \gamma_2 + 1. \tag{7.4}$$

Now, we have a third condition from integrability of $T(\Omega)$ for $\Omega \to 0$. This is also a UV condition (UV2) and reads

$$x < 2 + \gamma_0 - \gamma_2 \,. \tag{7.5}$$

For a scale invariant spectrum $n_{\mathbf{p}} = A\omega^{-x}$, the instantaneous power exchanged between the sets $[0, \omega]$ and $[\omega, +\infty)$ is finite if and only if the three conditions (7.3) (IR), (7.4) (UV1) and (7.5) (UV2) are simultaneously fulfilled. This result needs to be compared with the standard *locality conditions* of wave turbulence theory (Zakharov *et al.* 1992; Nazarenko 2011), which consist of Eqs. (7.3) (IR) and (7.4) (UV1). Let us use the example of the capillary-wave system, where we have $\gamma_1 = 3$, $\gamma_0 = 8/3$, $\gamma_2 = -1/6$ for x < 1 and $\gamma_2 = -1/3$ for x > 1. We provide a detailed calculation of these scalings in *Appendix* C. The three convergence conditions give x < 5, x > 5/6, x < 5, respectively. The three conditions are represented by the three black dashed lines in Fig. 3. As we see, for the case of capillary waves, the third condition is identical to the first one, showing that the integrability interval computed by imposing a finite energy transport is fully consistent with the usual locality conditions. Therefore, for the wave turbulence spectrum of any wave turbulence system to be truly local, all of these three locality conditions need to be individually checked and verified.

Using the quantities defined in Sec. 4.2, we propose the definition of a nondimensional number that quantifies the width of direct energy transport in Fourier space:

$$w = -\log_{10}\Omega_{5\%}, \tag{7.6}$$

in units of orders of magnitude. This quantity is a measure of the inter-scale width of the resonant interactions. If, for example, this quantity tends to zero, it means that the interactions are highly local. If this quantity is comparable to the range of scales that are physically available, there cannot exist an inertial range of scales where the interactions are sufficiently independent of the boundaries. This quantity diverges for spectra outside the locality interval. Using the power-law tail scaling $T(\Omega) \sim c\Omega^{1+\gamma_0-\gamma_2-x}$ as $\Omega \to 0$, and the definition (4.1), we obtain the estimate

$$w = (x - 2 - \gamma_0 + \gamma_2) \log_{10} \left(\frac{0.05}{c} (2 + \gamma_0 - \gamma_2 - x) \int_0^1 T(\Omega) d\Omega \right).$$
(7.7)

In the examples illustrated in this manuscript (cf. Figs. 3 and 5), we have $w \simeq 0.3$ near equilibrium and $w \simeq 0.7$ at the KZ solution of surface capillary waves. For the horizontal transport of internal waves, we have $w \simeq 2.1$ for the stationary solution and $w \to \infty$ for the Garrett and Munk scale

invariant limit (logarithmic divergence). For vertical transport, we have $w \simeq 0.7$ for the stationary solution and $w \simeq 0.5$ for the Garrett and Munk spectrum of internal waves. We can see that w is finite if x is in the locality interval. However, its value can vary from close to zero, when transport is highly local, to fairly large values even if the spectrum is "local" (see e.g. horizontal transport for internal waves in Sec. 6). The estimate of w can be important for understanding how wide the inertial range of wave turbulence must be in the experiments, in order to become independent of the boundaries.

8. Discussion

We introduced formula (2.1) for systematic computation of any inter-scale energy transfers in a system governed by a WKE with three-wave resonances. For isotropic systems, in Sec. 3 we showed rigorously that the formula encompasses the standard formula (3.7) for the energy flux as a particular case of adjacent control volumes in Fourier space (cf. (3.16)). Using the property of *detailed energy conservation* (3.14), we showed that the standard flux formula contains a vanishing part corresponding to self-interactions (cf. (3.15)). The new formula always allows us to compute inter-scale energy fluxes as integrals of nonzero quantities, also in the stationary states – except, naturally, for equilibrium states for which the interaction kernel is vanishing. This provides a general way to obtain the *Kolmogorov constant* for a three-wave system: In the isotropic case it is an alternative route to the KZ regularization (3.8) (cf. Fig. 2); For anisotropic systems, this paves the way to the computation of energy fluxes, including their prefactors, as shown in Sec. 6.2.

We have formalized the theoretical framework that descends from formula (2.1) with particular emphasis on the definition of the *transfer integral* (*cf.* (3.19), (6.3) and (6.5)). The transfer integral is a decomposition with respect to the scale separation of the instantaneous energy transfers between a mode and a control volume in Fourier space. Using this formalism, we reframed the so-called *locality conditions* of wave turbulence explicitly in terms of convergence conditions of the energy transfer. In Sec. 7, we showed that the IR and UV convergence conditions for the collision integral (7.3)-(7.4) are not sufficient to ensure convergence of the energy flux. A third condition (7.5) must be imposed. For the capillary wave turbulence the third condition appears to be redundant.

Via the transfer integral, we are able to express the power exchanged between distant control volumes in Fourier space – and the scaling of the power as a function of the scale separation (cf. (4.2), (6.6)). This is an important effective metric for the quantification of the locality level of energy transport (Kraichnan 1959), which goes beyond establishing a binary local/nonlocal status of the system. To this end, we have defined a nondimensional number w, the interaction width in Fourier space. Given a closed set of modes B in Fourier space, the number w quantifies how far away from set B one has to move in order to include the 95% fraction of the total power transferred to B via resonant interactions. Equivalently, w quantifies the distance in Fourier space past which the farthest (i.e. most scale-separated) 5% of the contribution to the energy transfer to B is confined. The width w is thus defined naturally in terms of a definite integral of the transfer integral. The 5% threshold is chosen arbitrarily as a means to roughly establish a negligibility threshold. Moreover, to emphasize the meaning of scale separation of the energy transfer, we defined w in logarithmic scale. As an example, consider B as the set of all the modes larger than a value k. A value w = 1 would mean that 95% of the energy transferred to B from modes smaller than k comes from the interval [k/10, k], and 5% comes from [0, k/10]. According to our definition, the "width" of the energy transfer would then be of one order of magnitude, or a factor of 10.

We have also shown that the link between *w* and the standard notion of locality and non-locality is quite direct: for a *local* spectrum *w* is finite, whereas for a nonlocal spectrum *w* is infinite. For

21

local spectra, the value of w gives an indication on the range of scales that is necessary if one hopes to observe a wave turbulence cascade. This opens the possibility to estimating theoretically the width of the transition region between the inertial range and the dissipation and forcing regions (*cf.* Secs. 4.2, 6.2), improving the current understanding of the realizability conditions of KZ spectra. We believe quantifications in this vein to be relevant for experiments of wave turbulence, where the range of available scales is limited and it is important to evaluate whether the scale separation between the forcing and the dissipation regions is sufficiently large for the onset of an in-between inertial range (Deike *et al.* 2014*a*; Hassaini *et al.* 2019; Monsalve *et al.* 2020; Davis *et al.* 2020; Rodda *et al.* 2022). In the examples considered in this manuscript, we have obtained values of w of about 0.3 near equilibrium and 0.7 at the KZ solution for the surface capillary waves. For internal waves, there are two directions for energy transfers: horizontally, we have $w \approx 2.1$ for the stationary solution and $w \rightarrow \infty$ for the Garrett and Munk scale invariant limit (logarithmic divergence); vertically, we have $w \approx 0.7$ for the stationary solution and $w \approx 0.5$ for the Garrett and Munk spectrum of internal waves.

For the isotropic example of surface capillary waves, where there are about 2 orders of magnitude of total available frequencies, our results imply that for the KZ solution an independent inertial range should have about a factor of 5 of separation between both the forcing and the dissipation regions. Therefore, one is likely to observe a proper wave turbulence solution associated to the KZ solution over a window of less than a decade of width in the frequency domain.

Then, the more complex anisotropic example of oceanic internal waves was chosen to show the potential of applicability of our method based on the *Main Statement* (2.1). In particular, the method expands our capability to calculate energy fluxes in several ways: (i) For stationary solutions that differ from the KZ solution (as shown for the solution a = 3.69, b = 0); (ii) for non-stationary transient solutions (as shown for the scale-invariant regime of the Garrett and Munk spectrum); (iii) for solutions that are mathematically *nonlocal*, but after regularization by a physical cutoff are associated with a finite energy flux that is important to quantify (albeit with strong dependence on the cutoff itself; this was also shown for the Garrett and Munk spectrum); (iv) the method applies also to systems that do not satisfy scale invariance.

In summary:

• We have calculated the amount of energy exchanged between two disjoint sets of wavenumbers in Fourier space. This amount is given by the *Main Statement* in Sec. 2 and equation (2.1).

• We have rederived the classical formula (3.7) for the flux of energy in scale-invariant isotropic systems. The classical formula needs to be regularized for the KZ stationary state by de L'Hôpital's rule, as it has a 0/0 indeterminacy.

• Our formalism applies to a more general case: non-scale-invariant, not isotropic, not necessarily stationary cases. The formula for the energy fluxes does not need to be regularized as it is a well defined integral of a nonzero quantity.

• Our formalism allows us to characterize the level of locality of a system, by use of what we defined as the *transfer integral*.

• We therefore introduced the number w, Eq. (7.6), which characterizes how many orders of magnitude of separation in Fourier space are necessary for two sets of modes to not be directly communicating.

• The values of w calculated in this manuscript show that a fair amount of "teleportation" in Fourier space is present also in applications where the transport is traditionally considered fully local. We believe that the estimate of w is important for the interpretation of wave turbulence experiments.

• The example of surface capillary waves was used to illustrate the application of the *Main Statement* (2.1) and the formalism of the *transfer integral* to a well known wave-turbulence problem.

• We have shown how the *transfer integral* relates to the Kolmogorov constants of wave turbulence (*c.f. Eq.* (3.20)). This equation reveals the "inter-scale structure" of the Kolmogorov constant.

• We have applied our formalism to the anisotropic problem of the internal waves in the ocean.

In conclusion, the formalism presented here allows quantification of instantaneous energy fluxes for wave turbulence systems dominated by three-wave resonant interactions. Our formalism does not require stationarity, scale invariance, or strict fulfillment of the locality conditions. The possible applications of our formalism include the improvement and the development of a firstprinciples understanding of many geophysical wave systems, with far reaching implications for weather and climate prediction.

Declaration of Interests. The authors report no conflict of interest.

Acknowledgments. This research was supported by the NSF DMS award 2009418 and by the ONR grant N00014-17-1-2852. Discussions with Dr. Kurt Polzin and Nick Salvatore are gratefully acknowledged. We are thankful to Sergey Nazarenko and two anonymous reviewers for their insightful comments, which helped us to improve significantly the clarity of the manuscript.

REFERENCES

- BALK, AM, ZAKHAROV, VE & NAZARENKO, SV 1990 Nonlocal turbulence of drift waves. *Sov. Phys. JETP* **71** (2), 249–260.
- BANKS, JW, BUCKMASTER, T, KOROTKEVICH, AO, KOVAČIČ, G & SHATAH, J 2022 Direct verification of the kinetic description of wave turbulence for finite-size systems dominated by interactions among groups of six waves. *Physical review letters* **129** (3), 034101.
- BUCKMASTER, TRISTAN, GERMAIN, PIERRE, HANI, ZAHER & SHATAH, JALAL 2021 Onset of the wave turbulence description of the longtime behavior of the nonlinear schrödinger equation. *Inventiones mathematicae* **225** (3), 787–855.
- CAILLOL, PH & ZEITLIN, V 2000 Kinetic equations and stationary energy spectra of weakly nonlinear internal gravity waves. *Dynamics of atmospheres and oceans* **32** (2), 81–112.
- CHIBBARO, SERGIO, DEMATTEIS, GIOVANNI & RONDONI, LAMBERTO 2018 4-wave dynamics in kinetic wave turbulence. *Physica D: Nonlinear Phenomena* **362**, 24–59.
- CHOI, YEONTAEK, LVOV, YURI V & NAZARENKO, SERGEY 2004 Probability densities and preservation of randomness in wave turbulence. *Physics Letters A* **332** (3-4), 230–238.
- DAVIS, G, JAMIN, T, DELEUZE, J, JOUBAUD, S & DAUXOIS, T 2020 Succession of resonances to achieve internal wave turbulence. *Physical Review Letters* **124** (20), 204502.
- DEIKE, LUC, BERHANU, MICHAEL & FALCON, ERIC 2014*a* Energy flux measurement from the dissipated energy in capillary wave turbulence. *Physical Review E* **89** (2), 023003.
- DEIKE, LUC, FUSTER, DANIEL, BERHANU, MICHAEL & FALCON, ERIC 2014b Direct numerical simulations of capillary wave turbulence. *Physical review letters* **112** (23), 234501.
- DEMATTEIS, GIOVANNI & LVOV, YURI V. 2021 Downscale energy fluxes in scale-invariant oceanic internal wave turbulence. *Journal of Fluid Mechanics* **915**, A129.
- DEMATTEIS, GIOVANNI, POLZIN, KURT & LVOV, YURI V 2022 On the origins of the oceanic ultraviolet catastrophe. *Journal of Physical Oceanography* **52** (4), 597–616.
- DENG, YU & HANI, ZAHER 2021a Full derivation of the wave kinetic equation. arXiv preprint arXiv:2104.11204.
- DENG, YU & HANI, ZAHER 2021b Propagation of chaos and the higher order statistics in the wave kinetic theory. *arXiv preprint arXiv:2110.04565*.
- DÜRING, GUSTAVO, JOSSERAND, CHRISTOPHE & RICA, SERGIO 2006 Weak turbulence for a vibrating plate: can one hear a kolmogorov spectrum? *Physical review letters* **97** (2), 025503.
- EYINK, GREGORY L 1994 Energy dissipation without viscosity in ideal hydrodynamics i. fourier analysis and local energy transfer. *Physica D: Nonlinear Phenomena* **78** (3-4), 222–240.
- EYINK, GREGORY L 2005 Locality of turbulent cascades. *Physica D: Nonlinear Phenomena* 207 (1-2), 91–116.

22

- EYINK, GREGORY L & SHI, YI-KANG 2012 Kinetic wave turbulence. *Physica D: Nonlinear Phenomena* 241 (18), 1487–1511.
- GALTIER, SÉBASTIEN 2003 Weak inertial-wave turbulence theory. Physical Review E 68 (1), 015301.
- GARABATO, ALBERTO NAVEIRA & MEREDITH, MICHAEL 2022 Ocean mixing: oceanography at a watershed. In *Ocean Mixing*, pp. 1–4. Elsevier.
- GREGG, MC 1989 Scaling turbulent dissipation in the thermocline. *Journal of Geophysical Research: Oceans* **94** (C7), 9686–9698.
- HASSAINI, ROUMAISSA, MORDANT, NICOLAS, MIQUEL, BENJAMIN, KRSTULOVIC, GIORGIO & DÜRING, GUSTAVO 2019 Elastic weak turbulence: From the vibrating plate to the drum. *Physical Review* E **99** (3), 033002.
- HASSELMANN, K 1962 On the non–linear energy transfer in a gravity–wave spectrum. Part I: General theory. *J. Fluid Mech.* **12**, 481–500.
- HASSELMANN, K 1966 Feynman diagrams and interaction rules of wave-wave scattering processes. *Reviews* of Geophysics **4** (1), 1–32.
- HASSELMANN, SUSANNE & HASSELMANN, KLAUS 1981 A symmetrical method of computing the nonlinear transfer in a gravity wave spectrum .
- HASSELMANN, SUSANNE & HASSELMANN, KLAUS 1985 Computations and parameterizations of the nonlinear energy transfer in a gravity-wave spectrum. part i: A new method for efficient computations of the exact nonlinear transfer integral. *Journal of Physical Oceanography* **15** (11), 1369–1377.
- HENYEY, FRANK S 1991 Scaling of internal wave model predictions for. In *Dynamics of Oceanic Internal Gravity Waves: Proc. 'Aha Huliko'a Hawaiian Winter Workshop*, pp. 233–236.
- HOLLOWAY, GREG 1980 Oceanic internal waves are not weak waves. *Journal of Physical Oceanography* **10** (6), 906–914.
- HOLLOWAY, P. MÜLLER G., HENYEY, F. & POMPHREY, N. 1986 Nonlinear interactions among internal gravity waves. *Rev. Geophys.* 24, 493–536.
- HRABSKI, ALEXANDER & PAN, YULIN 2022 On the properties of energy flux in wave turbulence. *Journal of Fluid Mechanics* **936**.
- JANSSEN, PETER 2004 The interaction of ocean waves and wind. Cambridge University Press.
- KOLMOGOROV, ANDREY NIKOLAEVICH 1941 The local structure of turbulence in incompressible viscous fluid for very large reynolds numbers. *Cr Acad. Sci. URSS* **30**, 301–305.
- Komen, Gerbrand J, Cavaleri, Luigi, Donelan, Mark, Hasselmann, Klaus, Hasselmann, S & Janssen, PAEM 1996 Dynamics and modelling of ocean waves.
- KRAICHNAN, ROBERT H 1959 The structure of isotropic turbulence at very high reynolds numbers. *Journal* of Fluid Mechanics **5** (4), 497–543.
- KRAICHNAN, ROBERT H 1975 Remarks on turbulence theory. Advances in Mathematics 16 (3), 305–331.
- KUZNETSOV, E. A. 1972 Sov. Phys. JETP 35, 310.
- LE BOYER, ARNAUD & ALFORD, MATTHEW H 2021 Variability and sources of the internal wave continuum examined from global moored velocity records. *Journal of Physical Oceanography* **51** (9), 2807–2823.
- LUKKARINEN, JANI & SPOHN, HERBERT 2011 Weakly nonlinear schrödinger equation with random initial data. *Inventiones mathematicae* **183** (1), 79–188.
- Lvov, Y. V. & TABAK, E. 2001 "hamiltonian formalism and the garrett-munk spectrum of internal waves in the ocean". *Physics Review Letters* 87.
- LVOV, Y. V. & TABAK, E. 2004 A hamiltonian formulation for long internal waves. Physica D 195, 106.
- LVOV, Y. V., TABAK, E., POLZIN, K. L. & YOKOYAMA, N. 2010 The oceanic internal wavefield: Theory of scale invariant spectra. J. Physical Oceanography 40, 2605–2623.
- MACKINNON, JENNIFER A, ZHAO, ZHONGXIANG, WHALEN, CAITLIN B, WATERHOUSE, AMY F, TROSSMAN, DAVID S, SUN, OLIVER M, ST. LAURENT, LOUIS C, SIMMONS, HARPER L, POLZIN, KURT, PINKEL, ROBERT & OTHERS 2017 Climate process team on internal wave–driven ocean mixing. Bulletin of the American Meteorological Society 98 (11), 2429–2454.
- McComas, C.H. & Müller, P. 1981 The dynamic balance of internal waves. J. Phys. Oceanogr. 11, 970–986.
- MCCOMAS, C. H. & BRETHERTON, F. P. 1977 Resonant interaction of oceanic internal waves. J. Geophys. Res. 83, 1397–1412.
- MONSALVE, EDUARDO, BRUNET, MAXIME, GALLET, BASILE & CORTET, PIERRE-PHILIPPE 2020 Quantitative experimental observation of weak inertial-wave turbulence. *Physical Review Letters* **125** (25), 254502.

- MUSGRAVE, RUTH, POLLMANN, FRIEDERIKE, KELLY, SAMUEL & NIKURASHIN, MAXIM 2022 The lifecycle of topographically-generated internal waves. In *Ocean Mixing*, pp. 117–144. Elsevier.
- NAZARENKO, S. 2011 Wave turbulence. Springer.
- OLBERS, DIRK J 1976 Nonlinear energy transfer and the energy balance of the internal wave field in the deep ocean. *Journal of Fluid mechanics* **74** (2), 375–399.
- ONORATO, M & DEMATTEIS, G 2020 A straightforward derivation of the four-wave kinetic equation in action-angle variables. *Journal of Physics Communications* **4** (9), 095016.
- ONSAGER, LARS 1949 Statistical hydrodynamics. Il Nuovo Cimento (1943-1954) 6 (2), 279-287.
- PAN, YULIN 2017 Understanding of weak turbulence of capillary waves. PhD thesis, Massachusetts Institute of Technology.
- PAN, YULIN & YUE, DICK KP 2014 Direct numerical investigation of turbulence of capillary waves. *Physical review letters* **113** (9), 094501.
- PELINOVSKY, EN & RAEVSKY, MA 1977 Weak turbulence of internal waves in the ocean. Atm. Ocean Phys.-Izvestija 13, 187–193.
- POLLMANN, FRIEDERIKE 2020 Global characterization of the ocean's internal wave spectrum. *Journal of Physical Oceanography* **50** (7), 1871–1891.
- POLZIN, KURT L 2009 An abyssal recipe. Ocean Modelling 30 (4), 298-309.
- POLZIN, KURT L, GARABATO, ALBERTO C NAVEIRA, HUUSSEN, TYCHO N, SLOYAN, BERNADETTE M & WATERMAN, STEPHANIE 2014 Finescale parameterizations of turbulent dissipation. *Journal of Geophysical Research: Oceans* **119** (2), 1383–1419.
- POLZIN, KURT L, TOOLE, JOHN M & SCHMITT, RAYMOND W 1995 Finescale parameterizations of turbulent dissipation. *Journal of physical oceanography* **25** (3), 306–328.
- PUSHKAREV, A.N. & ZAKHAROV, V.E. 2000 Turbulence of capillary waves theory and numerical simulations. *Physica D.* **135**, 98–116.
- RESIO, D & PERRIE, W 1991 A numerical study of nonlinear energy fluxes due to wave-wave interactions part 1. methodology and basic results. *Journal of Fluid Mechanics* **223**, 603–629.
- RODDA, COSTANZA, SAVARO, CLÉMENT, DAVIS, GÉRALDINE, RENEUVE, JASON, AUGIER, PIERRE, SOMMERIA, JOËL, VALRAN, THOMAS, VIBOUD, SAMUEL & MORDANT, NICOLAS 2022 Experimental observations of internal wave turbulence transition in a stratified fluid. *arXiv preprint arXiv:2209.03616*.
- Rose, HA & SULEM, PL 1978 Fully developed turbulence and statistical mechanics. *Journal de Physique* **39** (5), 441–484.
- ROSENZWEIG, MATTHEW & STAFFILANI, GIGLIOLA 2022 Uniqueness of solutions to the spectral hierarchy in kinetic wave turbulence theory. *Physica D: Nonlinear Phenomena* **433**, 133148.
- SAGDEEV, ROAL'D ZINNUROVIČ & GALEEV, ALBERT A 1969 Nonlinear plasma theory. Nonlinear Plasma Theory .
- THAKUR, RITABRATA, ARBIC, BRIAN K, MENEMENLIS, DIMITRIS, MOMENI, KAYHAN, PAN, YULIN, PELTIER, W RICHARD, SKITKA, JOSEPH, ALFORD, MATTHEW H & MA, YUCHEN 2022 Impact of vertical mixing parameterizations on internal gravity wave spectra in regional ocean models. *Geophysical Research Letters* p. e2022GL099614.
- THORPE, STEVE A 2005 *The turbulent ocean*. Cambridge University Press.
- WHALEN, CAITLIN B, DE LAVERGNE, CASIMIR, GARABATO, ALBERTO C NAVEIRA, KLYMAK, JODY M, MACKINNON, JENNIFER A & SHEEN, KATY L 2020 Internal wave-driven mixing: governing processes and consequences for climate. *Nature Reviews Earth & Environment* 1 (11), 606–621.
- ZAKHAROV, V.E., L'VOV, V.S. & FALKOVICH, G. 1992 Kolmogorov spectra of turbulence. Berlin: Springer-Verlag.
- ZAKHAROV, VLADIMIR E & FILONENKO, NN 1967*a* Weak turbulence of capillary waves. *Journal of applied mechanics and technical physics* **8** (5), 37–40.
- ZAKHAROV, V E & FILONENKO, N N 1967b Energy Spectrum for Stochastic Oscillations of the Surface of a Liquid. In Soviet Physics Doklady, , vol. 11, p. 881.
- ZAKHAROV, VLADIMIR E & PITERBARG, LI 1988 Canonical variables for rossby waves and plasma drift waves. *Physics Letters A* **126** (8-9), 497–500.
- ZAKHAROV, V. E. & SAGDEEV, R. Z. 1970 On spectrum of acoustic turbulence. *Doklady Akad. Nauk S.S.S.R.* **192** (2), 297–300.
- ZAKHAROV, VLADIMIR E & OTHERS 1972 Collapse of langmuir waves. Sov. Phys. JETP 35 (5), 908–914.
- ZIMAN, JOHN M 2001 *Electrons and phonons: the theory of transport phenomena in solids*. Oxford university press.

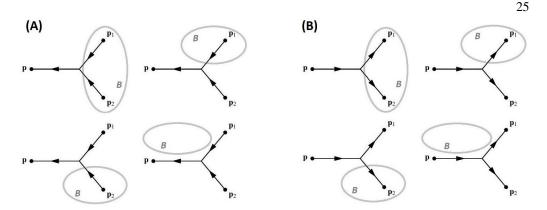


Figure 6: Diagrams associated with the triadic Type I "sum" interactions ($\mathbf{p} = \mathbf{p}_1 + \mathbf{p}_2$) for a point $\mathbf{p} \in A$, depending on the sign of the contribution and on whether \mathbf{p}_1 and \mathbf{p}_2 are in set *B*. (A) $\mathcal{J}^{(I)}(\mathbf{p}, \mathbf{p}_1, \mathbf{p}_2) > 0$. (B) $\mathcal{J}^{(I)}(\mathbf{p}, \mathbf{p}_1, \mathbf{p}_2) < 0$.

Appendix A.

A.1. Proof of the Detailed energy conservation property (1.4)

Using the definition in (1.1), we have

$$\mathcal{Z}(\mathbf{p}_{a},\mathbf{p}_{b},\mathbf{p}_{c}) = \omega_{a}(\mathcal{R}_{bc}^{a} - \mathcal{R}_{ca}^{b} - \mathcal{R}_{ab}^{c}) + \omega_{b}(\mathcal{R}_{ca}^{b} - \mathcal{R}_{ab}^{c} - \mathcal{R}_{bc}^{a}) + \omega_{c}(\mathcal{R}_{ab}^{c} - \mathcal{R}_{bc}^{a} - \mathcal{R}_{ca}^{b})$$
$$= (\omega_{a} - \omega_{b} - \omega_{c})\mathcal{R}_{bc}^{a} + (\omega_{b} - \omega_{c} - \omega_{a})\mathcal{R}_{ca}^{b} + (\omega_{c} - \omega_{a} - \omega_{b})\mathcal{R}_{ab}^{c}.$$
(A1)

Since \mathcal{R}^{a}_{bc} contains a $\delta(\omega_{a} - \omega_{b} - \omega_{c})$, \mathcal{R}^{b}_{ca} contains a $\delta(\omega_{b} - \omega_{c} - \omega_{a})$ and \mathcal{R}^{c}_{ab} contains a $\delta(\omega_{c} - \omega_{a} - \omega_{b})$, each of the three terms vanishes identically (indeed, in the sense of distributions), proving Eq. (1.4). \Box .

A.2. Proof of the Main Statement (2.1)

In the following, we provide a proof to the *Main Statement* (2.1) in three steps.

Step 1

Consider a triad of type I with two wavenumbers \mathbf{p}_1 and \mathbf{p}_2 interacting to generate \mathbf{p} , for which Eq. (2.2) holds. This relation has a meaning of energy conservation restricted to the particular triad $\mathbf{p}, \mathbf{p}_1, \mathbf{p}_2$ (or *detailed energy conservation*). Note that for the action rate of wavenumber \mathbf{p} we have:

$$\dot{n}_{\mathbf{p}}|_{012} = \mathcal{J}(\mathbf{p}; \mathbf{p}_1, \mathbf{p}_2) = \mathcal{R}_{12}^0 - \mathcal{R}_{02}^1 - \mathcal{R}_{01}^2 = \mathcal{R}_{12}^0, \qquad (A\,2)$$

since \mathcal{R}_{02}^1 and \mathcal{R}_{01}^2 are vanishing for $\omega_{\mathbf{p}} = \omega_1 + \omega_2$. For the action rate of wavenumber \mathbf{p}_1 we have:

$$\dot{n}_1|_{012} = \mathcal{J}(\mathbf{p}_1; \mathbf{p}, \mathbf{p}_2) = \mathcal{R}_{02}^1 - \mathcal{R}_{12}^0 - \mathcal{R}_{01}^2 = -\mathcal{R}_{12}^0 = -\dot{n}_{\mathbf{p}}|_{012}.$$
 (A 3)

Finally, for the action rate of wavenumber \mathbf{p}_2 we have:

$$\dot{n}_2|_{012} = \mathcal{J}(\mathbf{p}_2; \mathbf{p}, \mathbf{p}_1) = \mathcal{R}_{01}^2 - \mathcal{R}_{12}^0 - \mathcal{R}_{02}^1 = -\mathcal{R}_{12}^0 = -\dot{n}_{\mathbf{p}}|_{012}.$$
(A4)

Therefore, x amount of action with energy $\omega_1 x$ interacts with x amount of action with energy $\omega_2 x$ producing x amount of action with energy $\omega_p x = (\omega_1 + \omega_2)x$. Equivalently, of the energy supplied to wavenumber **p**, a fraction ω_1/ω_p comes from wavenumber **p**₁ and a fraction ω_2/ω_p comes from wavenumber **p**₂.

Step 2

In order to quantify how much of the fraction of the energy being transferred to wavenumber **p**

through a resonant triad $(\mathbf{p}, \mathbf{p}_1, \mathbf{p}_2)$ comes directly from set B, we introduce the weight function $\chi_{B\to \mathbf{p}}^{(l)}(\mathbf{p}_1, \mathbf{p}_2)$. We need to classify all of the possible interactions and define the weight function $\chi_{B\to \mathbf{p}}^{(l)}(\mathbf{p}_1, \mathbf{p}_2)$ consistently with detailed energy conservation.

(i) Type I ($p = p_1 + p_2$)

(a) $\mathcal{J}^{(I)}(\mathbf{p}, \mathbf{p}_1, \mathbf{p}_2) > 0$

The four possible configurations analyzed below are depicted in Fig. 6(A). The weight quantifies what fraction of the energy transferred to **p** comes from set *B*.

i. $\mathbf{p}_1 \in B$, $\mathbf{p}_2 \in B$: all of the energy going to \mathbf{p} comes from B, and therefore $\chi_{B\to\mathbf{p}}^{(\mathrm{I})^{-}}(\mathbf{p}_{1},\mathbf{p}_{2})=1;$

ii. $\mathbf{p}_1 \in B$, $\mathbf{p}_2 \notin B$: of the energy going to \mathbf{p} , only the fraction contained in \mathbf{p}_1 comes from *B*, and therefore $\chi_{B\to\mathbf{p}}^{(1)}(\mathbf{p}_1, \mathbf{p}_2) = \omega_1/\omega_{\mathbf{p}} = \omega_1/(\omega_1 + \omega_2)$;

iii. $\mathbf{p}_1 \notin B$, $\mathbf{p}_2 \in B$: like in the previous case, but exchanging the indices 1 and 2, therefore $\chi_{B\to \mathbf{p}}^{(1)}(\mathbf{p}_1, \mathbf{p}_2) = \omega_2/\omega_{\mathbf{p}} = \omega_2/(\omega_1 + \omega_2);$ iv. $\mathbf{p}_1 \notin B, \mathbf{p}_2 \notin B$: none of the energy going to \mathbf{p} comes from B, and therefore

 $\chi_{B\to\mathbf{p}}^{(\mathrm{I})}(\mathbf{p}_1,\mathbf{p}_2)=0.$

(b)
$$\mathcal{J}^{(I)}(\mathbf{p},\mathbf{p}_1,\mathbf{p}_2) < 0$$

The four possible configurations analyzed below are depicted in Fig. 6(B). Since the resulting contribution to n_p is negative, the weight quantifies what fraction of the energy lost from wavenumber **p** is transferred to set *B*.

i. $\mathbf{p}_1 \in B$, $\mathbf{p}_2 \in B$: all of the energy lost from **p** is transferred to *B*, and therefore $\chi_{B\to\mathbf{p}}^{(\mathrm{I})^{-}}(\mathbf{p}_{1},\mathbf{p}_{2})=1;$

ii. $\dot{\mathbf{p}}_1 \in B, \mathbf{p}_2 \notin B$: of the energy lost from \mathbf{p} , only the fraction contained in \mathbf{p}_1 is transferred to *B*, and therefore $\chi_{B\to \mathbf{p}}^{(1)}(\mathbf{p}_1, \mathbf{p}_2) = \omega_1/\omega_{\mathbf{p}} = \omega_1/(\omega_1 + \omega_2)$; iii. $\mathbf{p}_1 \notin B, \mathbf{p}_2 \in B$: like in the previous case, but exchanging the indices 1 and 2,

therefore $\chi_{B\to \mathbf{p}}^{(I)}(\mathbf{p}_1, \mathbf{p}_2) = \omega_2/\omega_{\mathbf{p}} = \omega_2/(\omega_1 + \omega_2);$

iv. $\mathbf{p}_1 \notin B$, $\mathbf{p}_2 \notin B$: none of the energy lost from **p** is transferred to *B*, and therefore $\chi_{B\to\mathbf{p}}^{(\mathrm{I})}(\mathbf{p}_1,\mathbf{p}_2)=0.$

Note that in cases (a) and (b) the values taken by the weight in the four sub-cases (i), (ii), (iii), (iv) are respectively the same, independent of whether the contribution is positive or negative. These weights are summarized in Table 1.

(ii) Type II (
$$\mathbf{p} = \mathbf{p}_1 - \mathbf{p}_2$$
)

(a)
$$\mathcal{J}^{(\mathrm{II})}(\mathbf{p},\mathbf{p}_1,\mathbf{p}_2) > 0$$

The four possible configurations analyzed below are depicted in Fig. 7(A). The weight quantifies what fraction of the energy transferred to \mathbf{p} comes from set B. Notice that wavenumbers **p** and **p**₂ are "generated" by a decay of wavenumber \mathbf{p}_1 , but there is no net energy exchange between \mathbf{p} and \mathbf{p}_2 .

i. $\mathbf{p}_1 \in B$, $\mathbf{p}_2 \in B$: all of the energy going to **p** originates from point \mathbf{p}_1 , which is in set *B*, and therefore $\chi_{B\rightarrow \mathbf{p}}^{(\text{II})}(\mathbf{p}_1, \mathbf{p}_2) = 1;$

ii. $\mathbf{p}_1 \in B$, $\mathbf{p}_2 \notin B$: like above, again all of the energy that is transferred to \mathbf{p} originates from point $\mathbf{p}_1 \in B$, and therefore $\chi_{B \to \mathbf{p}}^{(\text{II})}(\mathbf{p}_1, \mathbf{p}_2) = 1$;

iii. $\mathbf{p}_1 \notin B, \mathbf{p}_2 \in B$: all of the energy that is transferred to \mathbf{p} originates from point $\mathbf{p}_1 \notin B$, and therefore $\chi_{B \to \mathbf{p}}^{(\text{II})}(\mathbf{p}_1, \mathbf{p}_2) = 0$;

iv. $\mathbf{p}_1 \notin B$, $\mathbf{p}_2 \notin B$: none of the energy going to **p** comes from *B*, and therefore $\chi_{B\to\mathbf{p}}^{(\mathrm{II})}(\mathbf{p}_1,\mathbf{p}_2)=0.$

(b)
$$\mathcal{J}^{(\text{II})}(\mathbf{p}, \mathbf{p}_1, \mathbf{p}_2) < 0$$

The four possible configurations analyzed below are depicted in Fig. 7(B). Since the contribution is negative, the weight quantifies what fraction of the energy lost from wavenumber **p** is transferred to set *B*. Again, notice that wavenumbers **p** and **p**₂ interact together to "generate a wave" of wavenumber **p**₁, but there is no net energy exchange between **p** and **p**₂.

i. $\mathbf{p}_1 \in B$, $\mathbf{p}_2 \in B$: all of the energy lost from \mathbf{p} ends up being transferred to \mathbf{p}_1 , which is in set *B*, and therefore $\chi_{B \to \mathbf{p}}^{(II)}(\mathbf{p}_1, \mathbf{p}_2) = 1$;

ii. $\mathbf{p}_1 \in B$, $\mathbf{p}_2 \notin B$: like above, again all of the energy lost from \mathbf{p} ends up being transferred to $\mathbf{p}_1 \in B$, and therefore $\chi_{B \to \mathbf{p}}^{(II)}(\mathbf{p}_1, \mathbf{p}_2) = 1$;

iii. $\mathbf{p}_1 \notin B, \mathbf{p}_2 \in B$: all of the energy that is lost from \mathbf{p} is transferred to $\mathbf{p}_1 \notin B$, and therefore $\chi_{B \to \mathbf{p}}^{(II)}(\mathbf{p}_1, \mathbf{p}_2) = 0$;

iv. $\mathbf{p}_1 \notin B$, $\mathbf{p}_2 \notin B$: none of the energy lost from \mathbf{p} is transferred to B, and therefore $\chi_{B \to \mathbf{p}}^{(II)}(\mathbf{p}_1, \mathbf{p}_2) = 0$.

Again, in cases (a) and (b) the values taken by the weight in the four sub-cases (i), (ii), (iii), (iv) are respectively the same, independent of the contribution being positive or negative. In particular, the weight is independent of the location of wavenumber \mathbf{p}_2 , as summarized in Table 1.

(iii) Type III ($p = p_2 - p_1$)

Upon permutation of the indices 1 and 2, the situation is identical to Type II resonances, as summarized in Table 1.

In all cases, the weight $\chi_{B\to \mathbf{p}}^{(l)}(\mathbf{p}_1, \mathbf{p}_2)$ is expressed solely as a function of \mathbf{p}_1 and \mathbf{p}_2 , independent of \mathbf{p} . Thus, the dependence on \mathbf{p} can be dropped from the notation, indicating the characteristic interaction weight simply by $\chi_B^{(l)}(\mathbf{p}_1, \mathbf{p}_2)$ in Table 1.

Step 3

Integrating the interaction kernel multiplied by the weighting function χ_B over all possible combinations of \mathbf{p}_1 and \mathbf{p}_2 , we obtain the total energy density time increment of wavenumber \mathbf{p} corresponding to direct outflow of energy from set B,

$$\mathcal{P}_{B\to\mathbf{p}} = \omega_{\mathbf{p}} \int_{\mathbb{R}^{d}\times\mathbb{R}^{d}} d\mathbf{p}_{1} d\mathbf{p}_{2} \sum_{l} \chi_{B\to\mathbf{p}}^{(l)}(\mathbf{p}_{1},\mathbf{p}_{2}) \mathcal{J}^{(l)}(\mathbf{p},\mathbf{p}_{1},\mathbf{p}_{2}) \,. \tag{A5}$$

This expression is valid for all $\mathbf{p} \in A$, for a given closed set A such that $A \cap B = \emptyset$. Performing an outer integration over all $\mathbf{p} \in A$, we obtain the total instantaneous net flow of spectral energy density per unit time (in short, the power) from B to A,

$$\mathcal{P}_{B\to A} = \int_{A} d\mathbf{p} \, \mathcal{P}_{B\to \mathbf{p}} \,. \tag{A6}$$

By energy conservation, this equals the opposite of the power from A to B,

$$\mathcal{P}_{A\to B} = -\mathcal{P}_{B\to A} = -\int_{A} d\mathbf{p} \,\mathcal{P}_{B\to \mathbf{p}}\,,\tag{A7}$$

Using Eq. (A 5), this finally proves Eq. (2.1). \Box

A.3. *Proof of Eq.* (3.15) (vanishing self interactions)

Consider any three given frequency values ω_a , ω_b , ω_c , such that $\omega_c < \omega_b < \omega_a < \omega$, with $\omega_a = \omega_b + \omega_c$. In the double integration (3.15), ω' and ω_1 can take the three values ω_a , ω_b and ω_c in six different combinations:

- $\omega' = \omega_a, \omega_1 = \omega_b$, and $\omega' = \omega_a, \omega_1 = \omega_c$, giving $2\omega_a J(\omega_a; \omega_b, \omega_c)$;
- $\omega' = \omega_b, \omega_1 = \omega_a$, and $\omega' = \omega_b, \omega_1 = \omega_c$, giving $2\omega_b J(\omega_b; \omega_a, \omega_c)$;
- $\omega' = \omega_c, \omega_1 = \omega_a$, and $\omega' = \omega_c, \omega_1 = \omega_b$, giving $2\omega_c J(\omega_c; \omega_a, \omega_b)$.

Thus, the contribution to the integral (3.15) from the triad $\omega_a, \omega_b, \omega_c$, is given by

$$2\left[\omega_a J(\omega_a;\omega_b,\omega_c) + \omega_b J(\omega_b;\omega_a,\omega_c) + \omega_c J(\omega_c;\omega_a,\omega_b)\right] = 0, \tag{A8}$$

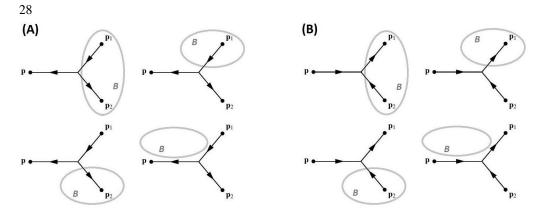


Figure 7: Diagrams associated with the triadic Type II "difference" interactions $(\mathbf{p} = \mathbf{p}_1 - \mathbf{p}_2)$ for a point $\mathbf{p} \in A$, depending on the sign of the contribution and on whether \mathbf{p}_1 and \mathbf{p}_2 are in set *B* or not. Left: $\mathcal{J}^{(II)}(\mathbf{p}, \mathbf{p}_1, \mathbf{p}_2) > 0$. Right: $\mathcal{J}^{(II)}(\mathbf{p}, \mathbf{p}_1, \mathbf{p}_2) < 0$

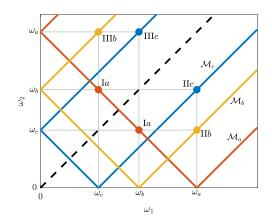


Figure 8: Representation of the resonant solutions of wavenumbers $\mathbf{p}_a, \mathbf{p}_b, \mathbf{p}_c$, such that $\mathbf{p}_a = \mathbf{p}_b + \mathbf{p}_c$ and $\omega_a = \omega_b + \omega_c$. In the $\omega_1 - \omega_2$ space, there are six solutions: two for each of the resonant manifolds corresponding to $\omega = \omega_a, \omega = \omega_b$ and $\omega = \omega_c$.

a vanishing contribution by the detailed conservation property (3.14). Since this is true for any arbitrary choice of $\omega_a, \omega_b, \omega_c$, Eq. (3.15) follows.

Appendix B. Detailed conservation for isotropic systems

Property: Detailed conservation for isotropic wave turbulence. Any triad of wavenumbers $\mathbf{p}, \mathbf{p}_1, \mathbf{p}_2$ on the resonant manifold is internally conservative, i.e. it satisfies

$$\omega_a J(\omega_a; \omega_b, \omega_c) + \omega_b J(\omega_b; \omega_a, \omega_c) + \omega_c J(\omega_c; \omega_a, \omega_b) = 0.$$
(B1)

Proof. Consider three fixed values of frequency $\omega_a > \omega_b > \omega_c$ satisfying the resonance condition – because they are positive, the only possibility is that $\omega_a = \omega_b + \omega_c$. Since ω_a is the largest frequency, we have $\omega_a J(\omega_a; \omega_b, \omega_c) = \omega_a J^{(1)}(\omega_a; \omega_b, \omega_c) = \omega_a R_{bc}^a$, using the definitions in Eq. (3.9). Graphically, this condition is shown in Fig. 8 as the red points on the branch I of the resonant manifold \mathcal{M}_a built on ω_a . One has horizontal coordinate $\omega_1 = \omega_b$ and vertical coordinate $\omega_2 = \omega_c$, and the other is its symmetric with respect to the main diagonal. The same solutions can be represented as the yellow points on the branches II and III of the resonant manifold

 \mathcal{M}_b built on ω_b . Because of symmetry, for each of these points we have $\omega_b J(\omega_b; \omega_a, \omega_c) = \omega_b J^{(\text{II})}(\omega_b; \omega_a, \omega_c) = -\omega_b R^a_{bc}$. Analogous reasoning allows us to express the contribution from the two resonant solutions on \mathcal{M}_c as $\omega_c J(\omega_c; \omega_a, \omega_b) = \omega_c J^{(\text{III})}(\omega_c; \omega_a, \omega_b) = -\omega_c R^a_{bc}$. Notice that all three cases have two independent solutions, which can be accounted for as the same solution (in the region $\omega_1 > \omega_2$) by reflection along the main diagonal and multiplication by a factor of 2.

Putting the above expressions together, we obtain

$$\omega_a J(\omega_a; \omega_b, \omega_c) + \omega_b J(\omega_b; \omega_a, \omega_c) + \omega_c J(\omega_c; \omega_a, \omega_b)$$

= $(\omega_a - \omega_b - \omega_c) R^a_{b,c} = (\omega_a - \omega_a) R^a_{b,c} = 0,$ (B2)

which proves detailed conservation for isotropic systems. \Box

Appendix C. Ultraviolet and infrared integrability conditions for capillary waves

Starting from the expression (27) in Pushkarev & Zakharov (2000) and assuming a power-law solution $n(\omega) = \omega^{-x}$, we write the nondimensional collision operator of the isotropic (after angle-averaging) capillary-wave problem as

$$I(x) = \int_0^1 S_{12}^0 f_{12}^0 / \Delta_2 d\xi - 2 \int_1^{+\infty} S_{02}^1 f_{02}^1 / \Delta_2 d\xi , \qquad (C1)$$

where

$$S_{12}^{0} = (\xi(1-\xi))^{4/3} \left[\left(1 + \frac{1-\xi^{4/3}-(1-\xi)^{4/3}}{2\xi^{2/3}(1-\xi)^{2/3}} \right) (\xi(1-\xi))^{1/3} - \left(1 - \frac{1+\xi^{4/3}-(1-\xi)^{4/3}}{2\xi^{2/3}} \right) \frac{\xi^{1/3}}{1-\xi} \right] (\xi(1-\xi))^{1/3} - \left(1 - \frac{1-\xi^{4/3}+(1-\xi)^{4/3}}{2(1-\xi)^{2/3}} \right) \frac{(1-\xi)^{1/3}}{\xi^{2/3}} \right], \quad (C2)$$

$$S_{02}^{1} = (\xi(\xi-1))^{4/3} \left[\left(1 + \frac{-1+\xi^{4/3}-(\xi-1)^{4/3}}{2(\xi-1)^{2/3}} \right) \frac{\xi^{1/3}}{\xi-1} \right] \frac{\xi^{1/3}}{\xi} - (1 - \frac{1+\xi^{4/3}+(\xi-1)^{4/3}}{2\xi^{2/3}} \right) (\xi(\xi-1))^{1/3} \right], \quad (C2)$$

$$- \left(1 - \frac{1+\xi^{4/3}-(\xi-1)^{4/3}}{2\xi^{2/3}} \right) \frac{\xi^{1/3}}{\xi-1} - \left(1 - \frac{-1+\xi^{4/3}+(\xi-1)^{4/3}}{2\xi^{2/3}(\xi-1)^{2/3}} \right) (\xi(\xi-1))^{1/3} \right], \quad \Delta_{2} = \frac{1}{2} \sqrt{4\xi^{4/3}|\xi-1|^{4/3}-(1-\xi^{4/3}-|\xi-1|^{4/3})^{2}}, \quad (C3)$$

and

$$f_{12}^{0} = (\xi(1-\xi))^{-x} - (\xi^{-x} + (1-\xi)^{-x}))$$

$$f_{12}^{0} = (\xi-1)^{-x} - \xi^{-x}(1+(\xi-1)^{-x})).$$
(C4)

Ultraviolet condition

We first consider integrability of (C1) as $\xi \to \infty$. One can check the following asymptotics as $\xi \to \infty$: $S_{02}^1 \sim \frac{25}{36}\xi^{4/3}$, $\Delta_2 \sim \xi^{2/3}$. Moreover, for x < 1 and $x \simeq 1$, we have that $f_{02}^1 \sim 3(1-x)\xi^{-x-5/6}$. Using these results, we obtain:

$$S_{02}^{1} f_{02}^{1} / \Delta_{2} \sim \frac{25}{12} \xi^{-x-1/6}, \quad \text{as} \quad \xi \to +\infty$$
 (C 5)

which is integrable at $+\infty$ if x > 5/6. This determines the value $\gamma_2 = -1/6$ that we use in (7.4) in Section 7. However, for x > 1 the correct asymptotic scaling for the spectrum-dependent term is $f_{02}^1 \sim x\xi^{-x-1}$, resulting into a different value $\gamma_2 = -1/3$ which has to be used in (7.5).

Infrared condition

Let us now consider the limit as $\xi \to 1$. We notice that the integrand enjoys reflection symmetry in the interval [0, 1] with respect to its center 1/2. Therefore, we can equivalently consider integration in the interval [1/2, 1] multiplying the first integral in (C 1) by a factor of 2. As $\xi \to 1^-$, we pose $t = 1 - \xi$, and we have as $t \to 0^+$:

$$2S_{12}^{0}f_{12}^{0}/\Delta_{2} \simeq 2\left(\frac{25}{36}t^{8/3} - \frac{35}{27}t^{10/3} - \frac{25}{54}t^{11/3}\right)t^{-x}\left(xt + \frac{1}{2}x(x+1)t^{2}\right)t^{-2/3}$$
(C6)

Likewise, as $\xi \to 1^+$, we pose $t = \xi - 1$, and we have as $t \to 0^+$:

$$-2S_{02}^{1}f_{02}^{1}/\Delta_{2} \simeq -2\left(\frac{25}{36}t^{8/3} - \frac{35}{27}t^{10/3} + \frac{25}{54}t^{11/3}\right)t^{-x}\left(xt - \frac{1}{2}x(x+1)t^{2}\right)t^{-2/3}$$
(C7)

Both expressions have to be integrated in the $t \rightarrow 0^+$ limit. There are exact cancellations between the two, and the lowest order terms to not cancel exactly provides the finite-point singularity

$$2S_{12}^0 f_{12}^0 / \Delta_2 - 2S_{02}^1 f_{02}^1 / \Delta_2 \simeq \frac{25}{108} x (3x - 1)t^{4-x}, \quad \text{as} \quad t \to 0.$$
 (C8)

The corresponding infrared integrability condition is x < 5. Notice that if we are looking at the scaling of the singularity as $\xi \to 1^+$, as it is done in formula (7.1), there is no cancellation and the leading order is $O(t^{3-x})$, leading to the value of $\gamma_1 = 3$ to be used in Eq. (7.3). Because of double integration in the alternative method of Section 7, this leads to the same infrared integrability condition x < 5.

Appendix D. Limitations of the dimensional approach in anisotropic systems

Notice that the KZ solution is the particular case for which the k-component is independent of k, i.e. $F_k = F_k(m)$, and the m-component is independent of m, i.e. $F_m = F_m(k)$. However, for a general stationary solution for which $F_k = F_k(k,m)$, $F_m = F_m(k,m)$, Eq. (5.3) is merely stating that the divergence of the flux is zero. Therefore, this approach determines the direction of the flux. The magnitude of the flux of energy remains undetermined. Expanding on ideas from Dematteis *et al.* (2022), we use Eqs. (5.3)-(5.4) and stationarity, with the same dimensional ansatz in Eq. (5.5), to find a self consistent closure for the energy flux. For any stationary solution with power-law determined by (a, b), the energy flux inherits the following form (Dematteis *et al.* 2022):

$$F_k(k,m) = (1-2b)Ck^{7-2a}m^{-2b}, \quad F_m(k,m) = (2a-7)Ck^{6-2a}m^{1-2b},$$
 (D1)

for an arbitrary constant *C*. One can check directly that the energy flux (D 1) is divergence free and satisfies the dimensional constraints of Eqs. (5.3)-(5.4). However, the value of *C* cannot be determined by (5.3) (notice that the KZ spectrum is the only case for which (D 1) is singular, i.e. identically zero, and must be replaced by (5.6) instead).

The above calculation illustrates the need to quantify the energy flux for stationary spectra that are not a KZ solution such as the stationary solution a = 3.69, b = 0, since the constant C remains to be determined.