Enhanced Global Optimization with Parallel Global and Local Structures

Haowei Wang^{*a*}, Songhao Wang^{*b*}, Qun Meng^{*a*}, Szu Hui Ng^{*a*}

^{*a*} Department of Industrial Systems Engineering and Management, National University of Singapore, Singapore 117576

^b Department of Information Systems and Management Engineering, Southern University of Science and Technology, No. 1088 Xueyuan Ave., Shenzhen, China 518000

Abstract

In practice, objective functions of real-time control systems can have multiple local minimums or can dramatically change over the function space, making them hard to optimize. To efficiently optimize such systems, in this paper, we develop a parallel global optimization framework that combines direct search methods with Bayesian parallel optimization. It consists of an iterative global and local search that searches broadly through the entire global space for promising regions and then efficiently exploits each local promising region. We prove the asymptotic convergence properties of the proposed framework and conduct an extensive numerical comparison to illustrate its empirical performance.

Keywords: Parallel global optimization; direct search; Bayesian optimization; global and local search

1 INTRODUCTION

Significant advances in computing power and the resulting increasing efficiency of simulation models have allowed more simulation models to be applied to real-time control systems: to reflect the complex dynamics of these systems better and to enable more effective control of the systems. Efficient control of these real-time systems requires effective responses to system changes over time, and the objective function f(x) is usually continuous and possibly multimodal. A global optimization problem is to find x^* such that $x^* = \arg \min_{x \in \mathbb{X}_{\Omega}} f(x)$, where $\mathbb{X}_{\Omega} \in \mathbb{R}^d$ is the design space. For stochastic simulation models with random noise, the goal is to find $x^* = \arg \min_{x \in \mathbb{X}_{\Omega}} E(y(x))$, where y(x) is an observation of the objective function corrupted with noise.

When a control system changes dramatically in real-time, it requires an optimization algorithm that can adapt to the changes quickly. For example, the Safe Sea Traffic Assistant (S2TA) detects potential conflicts for vessels using an agent-based simulation model (Pedrielli et al., 2019). If a potential risky conflict is detected, the optimizer is called to find an alternative safer trajectory within five minutes. Similar problems also arise in other transportation systems, such as the automated guided vehicle systems where real-time control is required to respond to dynamically changing transportation requests and avoid potential congestion and deadlock in the systems (Fazlollahtabar and Saidi-Mehrabad, 2015).

In order to achieve a short response time, the optimization algorithm needs to return solutions quickly. Locally convergent direct optimization algorithms like random search (Andradóttir, 1995), pattern search (Torczon, 1997; Taddy et al., 2009) and COMPASS (Hong and Nelson, 2006, 2007) can be applied given their fast speed. However, when the problems are multimodal, the locally convergent algorithms can get stuck in low-quality solutions (Rees et al., 2002). A common approach to overcome this is to design restart schemes where the direct search restarts when the search is trapped in sub-optimal areas (Martí, 2003; György and Kocsis, 2011). While restarting the local search can better explore and provide a broader search of the function space, the selection of the restart locations is still almost random and largely independent of previously visited locations that have valuable information. Previously visited locations can provide information on nonpromising locations (to avoid) and give a global picture of the objective function. Hence, a more intelligent approach to executing the local search can be achieved by learning from previous information.

Advances in computing power has enabled the employment of multiple computing cores to do parallel optimization for faster decision-making. With the same wall clock time, parallel optimization can search the design space more adequately and facilitate the potential discovery of multiple local solutions to return a better decision. Like the restart scheme mentioned above, in parallel optimization, a critical issue is to design multiple search procedures running on the multiple computing cores, e.g., select multiple starting points for each paralleled local search. An intelligent paralleled search scheme requires efficient use of the previous information in each local core and adequate sharing of information among different cores.

In this work, we propose a parallel optimization framework that combines fast locally

search algorithms and a Bayesian parallel optimization method. This framework leverages both global and local information from the Additive Global and Local Gaussian Process (AGLGP) model, which stores information of previous observations, to intelligently determine locations to start the paralleled direct search. The AGLGP model will be refitted with additional observations after an iteration of a global search and a local search, which forms a natural way to communicate between different cores. Such an approach offers a robust and effective alternative to algorithms based only on either a global search or a local search.

There are three main contributions of this work. First, we provide a Parallel Global and Local Optimization (PGLO) framework where a Bayesian parallel Optimization method is used to help intelligently select locations to start the direct search algorithms. This parallel implementation helps to explore the function space more quickly to provide more robust solutions. Second, we provide a theoretical convergence guarantee for the proposed framework where any local direct search methods with good empirical performance can be adopted. To test this framework, a specific PGLO with pattern search (PS) is used for an illustration (PGLO-PS). The third contribution of this paper is an extensive numerical study of PGLO when using one, four, and eight processors on 5 test problems. We first test PGLO-PS empirically and then compare its performance with three metamodel-based optimization algorithms: Two-stage Sequential Optimization (TSSO) (Quan et al., 2013), Expected Quantile Improvement (EQI) (Picheny et al., 2013) and Combined Global and Local Search for Optimization (CGLO) (Meng et al., 2021) with one processor. We further compare it with multi-expected improvement (Ginsbourger et al., 2008) and two multistart implementations of parallel pattern search methods (Hough et al., 2001) on 5 test problems with 1,4 and 8 processors. Although we test the examples specifically with pattern search, our parallel framework has theoretical guarantee for a general class of direct search methods.

This work follows the paper (Meng and Ng, 2017) that was published in the Proceedings of the 2017 Winter Simulation Conference. With respect to the conference paper, this manuscript goes beyond in the following main aspects:

1. This manuscript formalizes the PGLO algorithm which was only superficially presented in Meng and Ng (2017). Furthermore, Meng and Ng (2017) only focused on the enhanced pattern search algorithm. In our current paper we generalize the algorithm so that a wider variety of direct search methods, can be adopted in the proposed PGLO framework.

- 2. This manuscript also provides for the first time the comprehensive convergence proofs and asymptotic properties of the proposed framework. These results apply to the general class of direct search methods (including pattern search).
- 3. The empirical analysis is conducted over a wider range of experiments (including higher order examples) with a wider set of competitive algorithms including several serial meta-model bases algorithms, parallel BO algorithms and traditional parallel direct search algorithms.

The rest of the paper is organized as follows. Section 2 discusses the desirable properties of global and local search for global optimization algorithms. The direct search methods and the AGLGP model are also reviewd. Section 3 presents the PGLO algorithm and Section 4 shows its global convergence. Sections 5 presents the numerical experiments. Section 6 concludes the whole paper.

2 Backgrounds and basics

2.1 Motivating example for combining global and local search

Consider the following example for $x \in [0, 1]$:

$$y(x) = (2x + 9.96)\cos(13x - 0.26) + \epsilon(x).$$
(1)

Here, $\epsilon(x) \sim N(0, 4)$ represents the normal noise. The local and global minimums are at 0.2628 and 0.7460, respectively. Seven points from a Latin Hypercube Design, with 10 replications at each of them, are given as initial design points for illustration.

Fast locally convergent direct search methods are good at quickly identifying and exploiting local optimal regions. Take pattern search (Torczon, 1997) as an example. It quickly selects points near the current best with a specified lattice for evaluation. Figure 1 shows that the pattern search method selects a sequence of points exploiting one local optimal region, following the given initial design points. In this experiment, the point with the smallest sample mean (current best) among the seven initial points is around 0.38, which is closer to the local optimal solution (0.2628) than the true global optimal solution (0.7460). Starting from this 'current best', pattern search gets stuck in the wrong global optimal region. It can be expected that if multiple pattern search procedures, with additional computing resources, are performed in different local optimal regions simultaneously, the entire space will be explored more sufficiently to find the global optimum. This motivates us to develop a framework to first identify several promising local regions and then use direct search methods to exploit these regions in parallel.

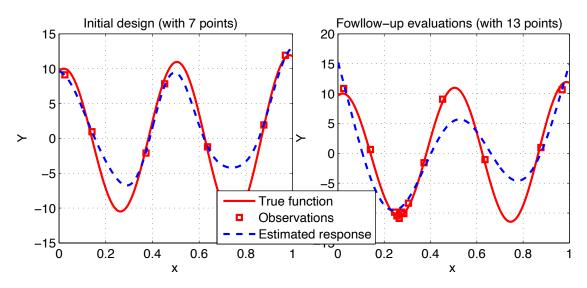


Figure 1: An illustration of classic pattern search with the seven initial design points and following 6 points chosen by classic pattern search

Specifically, we are inspired by a recent Bayesian optimization algorithm, Combined Global and Local Search for Optimization (CGLO) (Meng et al., 2021). CGLO employs the AGLGP model to seperately emulate the global and local information of the objective functions (see Section 2.3). CGLO first finds the promising region (i.e., the region with low values or high uncertainty) with the global model and then refines the search with the local model in that region. If several promising regions can be identified with the global model, the direct search algorithms can be used to search these regions in parallel. Take the same example in Equation (1) for illustration. Left panel of Figure 2 shows the the modified expected improvement (mEI) function (Quan et al., 2013), the searching criterion used in CGLO, based on the same initial design points as above. Points with larger mEI values are believed to bring more improvement, and thus the point maximizing the mEI function will be selected by CGLO for evaluation. Suppose we have two parallel processors and further suppose that each processor exploits the neighborhood of one of the two local optimizers of the mEI criterion. The two series of design points selected by the two parallel pattern search procedures are shown in Figure 2 right. We observe that the true global optimal region is explored and the optimization process is much improved. Hence, combining pattern search and the global search under the AGLGP model can potentially better explore the whole design space to quickly locate the global optimum.

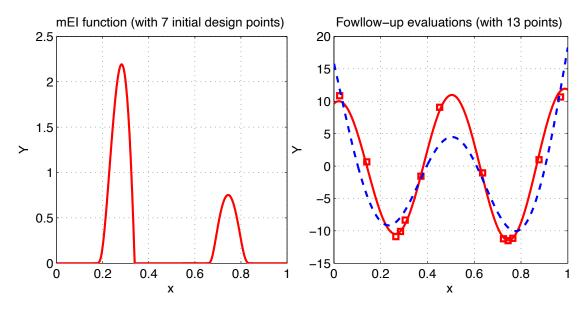


Figure 2: The mEI criterion with the seven initial design points and following 6 points chosen by parallel pattern search

Here, we simply choose the two local maximums of the mEI as starting points for the direct search methods. We will propose a more sophisticated q-points selection criterion, q-mEI, in Section 3.2.1. Moreover, the incorporation of pattern search is a specific example for illustration in the development of PGLO. In fact, any general direct search method with good empirical performance can be adopted within our proposed framework.

2.2 Direct Search Methods

We now present some desirable properties of the direct search algorithms that can be incorporated in PGLO. As discussed in Section 2.1, the direct search methods are expected to exploit local optimal areas more efficiently. Locally convergent random search algorithms, such as random search (Andradóttir, 1995), COMPASS (Hong and Nelson, 2006), the adaptive hyperbox algorithm (Xu et al., 2013), and the R-SPLINE algorithm (Wang et al., 2013), often focus on a local neighborhood to find better solutions. To encourage efficient exploitation, such algorithms need to satisfy the following desirable conditions. Define the *a*-neighboorhood of $x \in X_{\Omega}$ as

$$a - \mathcal{LN}(x) = \{ x' : x' \in \mathbb{X}_{\Omega} \text{ and } \| x - x' \| \le a \}.$$

$$\tag{2}$$

We then call x a local minimizer if $x \in \mathbb{X}_{\Omega}$ and $f(x) \leq f(x')$ for all $x' \in a - \mathcal{LN}(x)$ for some a > 0. Denote \mathbb{M} as the set of local minimizers in \mathbb{X}_{Ω} . Locally convergent algorithms are guaranteed to converge to solutions in \mathbb{M} . Hong and Nelson (2007) gave a general framework for local convergence and argued that selection of a feasible solution need to satisfy following conditions: for iteration j of the direct search,

[C1] there exists a deterministic sequence of nested sets, $\mathcal{B}_1 \subset \mathcal{B}_2 \subset \cdots$, such that the candidate set \mathcal{C}_j , where the feasible solution is chosen from, satisfy $\mathcal{C}_j \subset \mathcal{B}_j$, and $\mathbb{X}_{\Omega} \subset \bigcup_{j=1}^{\infty} \mathcal{B}_j$;

[C2] the sampling distribution F_j guarantees that $Pr\{x \in S_j\} \geq \epsilon$ for all $x \in [a-\mathcal{LN}(x_{j-1}^*) \setminus S_{j-1}]$ for some $\epsilon > 0$ that is independent of j, where S_{j-1} is the set of solutions estimated through iteration j-1.

C1 ensures that the candidate set C_j is bounded. It prevents sampling points that are arbitrarily far away. C2 ensures that all local neighbors of x_{j-1}^* that have not been evaluated through iteration j - 1 have a probability of being chosen that is bounded away from zero. See Hong and Nelson (2007) for detailed discussions.

Algorithms satisfying C1 and C2 have desirable local convergent properties. However, other algorithms without this guaranteed convergence can also have efficient practical performance, as noted in Hong and Nelson (2007). These algorithms are still attractive to employ in practice and improve practical overall convergence. We note that such algorithms can also be applied in PGLO. With the explorative characteristic of the global model, we show later in Section 4 that PGLO built on direct search methods with unknown local convergence will also converge to the global optimal point.

2.3 Additive Global and Local Gaussian Process (AGLGP) Model

The AGLGP model proposed by Meng and Ng (2015) can capture both the global and local trends of the responses, providing an effective surrogate model for non-stationary stochastic systems. It models the response as follows:

$$y(x) = f(x) + \epsilon(x) = f_{global}(x) + \sum_{k=1}^{K} w_k f_{local}^k(x) + \epsilon(x), \quad w_k = \begin{cases} 1, & x \in \mathbf{D}_k \\ 0, & x \notin \mathbf{D}_k \end{cases}$$

where f(x) is the mean response and $\epsilon(x) \sim N(0, \sigma_{\epsilon}^2(x))$ is the random noise. Here, $f_{global}(x)$ models the global trend and $f_{local}^k(x), k = 1, \dots, K$, models the residual process in region \mathbf{D}_k , where $\bigcup_{k=1}^{K} \mathbf{D}_k = \mathbb{X}_{\Omega}$. AGLGP assumes that $f_{global}(x)$ is a deterministic GP model with mean μ and covariance $R_g(x_i, x_j) = \sigma^2 \operatorname{corr}_g(x_i, x_j; \boldsymbol{\theta})$, and that the local model $f_{local}^k(x)$ is a stochastic GP model with 0 mean and covariance $R_l^k(x_i, x_j) = \tau_k^2 \operatorname{corr}_l^k(x_i, x_j; \boldsymbol{\alpha}_k)$. Here, σ^2 and τ_k^2 are the variances of $f_{global}(x)$ and $f_{local}^k(x)$, respectively; $\boldsymbol{\theta}$ and $\boldsymbol{\alpha}_k$ are the sensitivity parameters of $f_{global}(x)$ and $f_{local}^k(x)$, respectively. The three different components, $f_{global}(x), f_{local}^k(x)$, and $\epsilon(x)$, are mutually independent.

Suppose we have n initial design points through Latin Hypercube Sampling over the entire space. K nonoverlapping local regions are selected to segment the entire space via K-means clustering and Support Vector Machine. The key idea of the AGLGP model is to choose m inducing points first based on the initial design points to estimate the global model, and then model the residuals in each local region with a local model. Readers can refer to the original paper of Meng and Ng (2015) for details on how to choose the local regions and inducing points. The overall AGLGP predictor $\hat{y}(x)$ for $\forall x \in \mathbf{D}_k$ can be derived as follows:

$$\hat{y}(x) = \hat{y}_g(x) + \hat{y}_l(x)$$
 (3)

$$\hat{y}_g(x) = \mu + \mathbf{g}' \mathbf{Q}_{\mathbf{m}}^{-1} \mathbf{G}_{\mathbf{mn}} (\mathbf{\Lambda} + \boldsymbol{\Sigma}_{\boldsymbol{\epsilon}})^{-1} (\mathbf{y} - \mathbf{1}' \mu),$$
(4)

$$\hat{s}_g^2(x) = \sigma^2 - \mathbf{g}' \mathbf{G}_{\mathbf{m}}^{-1} \mathbf{g} + \mathbf{g}' \mathbf{Q}_{\mathbf{m}}^{-1} \mathbf{g}$$
(5)

$$\hat{y}_l(x) = \mathbf{l}'(\mathbf{L} + \boldsymbol{\Sigma}_{\boldsymbol{\epsilon}})^{-1} (\boldsymbol{\Lambda} + \boldsymbol{\Sigma}_{\boldsymbol{\epsilon}} - \mathbf{G}_{\mathbf{nm}} \mathbf{Q}_{\mathbf{m}}^{-1} \mathbf{G}_{\mathbf{mn}}) (\boldsymbol{\Lambda} + \boldsymbol{\Sigma}_{\boldsymbol{\epsilon}})^{-1} (\mathbf{y} - \mathbf{1}' \boldsymbol{\mu}),$$
(6)

$$\hat{s}_l^2(x) = \tau_k^2 - \mathbf{l}' (\mathbf{L} + \boldsymbol{\Sigma}_{\boldsymbol{\epsilon}})^{-1} \mathbf{l}$$
(7)

where $\mathbf{g} = [R_g(x, x_g^i), \cdots, R_g(x, x_g^m)]', \mathbf{G_m} \in \mathbb{R}^{m \times m}$ is a covariance matrix with (i, j)thentry $R_g(x_g^i, x_g^j), \mathbf{l_k} = [R_l^k(x, x_l^i), \dots R_l^k(x, x_l^{N(\mathbf{D}_k)})]', N(\mathbf{D}_k)$ is the number of design points in region \mathbf{D}_k , n is the total number of design points: $n = \sum_{k=1}^K N(\mathbf{D}_k)$. $\mathbf{L_k}$ is the covariance matrix within a local region $\mathbf{D_k}, \mathbf{Q_m} = \mathbf{G_m} + \mathbf{G_{mn}}(\mathbf{\Lambda} + \mathbf{\Sigma_e})^{-1}\mathbf{G_{nm}}$. $\mathbf{G_{mn}} \in \mathbb{R}^{m \times n}$ is a covariance matrix with (i, j)th entry $R_g(x_g^i, x^j), \mathbf{G_n} \in \mathbb{R}^{n \times n}$ is a covariance matrix with (i, j)th entry $R_g(x^i, x^j), \mathbf{\Lambda} = diag\{\mathbf{G_n} - \mathbf{G_{nm}}\mathbf{G_m^{-1}}\mathbf{G_{mn}}\},$ $\mathbf{l}' = [\mathbf{0}_{N(\mathbf{D}_1)}, \dots, \mathbf{0}_{N(\mathbf{D}_{k-1})}, \mathbf{1}'_{N(\mathbf{D}_k)}, \dots, \mathbf{0}_{N(\mathbf{D}_K)}] (\mathbf{0}_{N(\mathbf{D}_k)})$ is a $1 \times N(\mathbf{D}_k)$ vector of all 0), $\mathbf{L} = diag\{\mathbf{L}_1, \cdots, \mathbf{L_K}\}$ and $\mathbf{\Sigma_e} = diag(\sigma_e^2(x^1), \dots, \sigma_e^2(x^n))$. Figure 3 shows an fitting of the AGLGP model for the function $y(x) = \sin(30(x - 0.9)^4)\cos(2(x - 0.9)) + (x - 0.9)/2$.

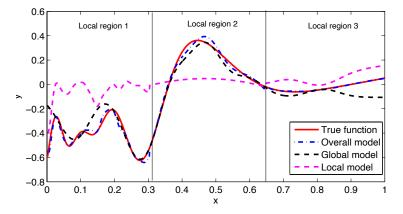


Figure 3: The AGLGP model for $y(x) = \sin(30(x-0.9)^4)\cos(2(x-0.9)) + (x-0.9)/2$

3 Parallel Global and Local Optimization (PGLO)

In this section, we present the PGLO framework. The initialization of PGLO is to build an initial AGLGP model with a set of n_0 initial design points (generated from Latin Hypercube Design). The remaining process of PGLO consists of three stages: a global search stage, a parallel local search stage, and an allocation stage. The global search stage employs the global model (4) to find several promising local regions (have either low predicted values or high prediction uncertainty) and distribute the multiple computing cores to them. The local search stage then uses the overall model (3) to start each thread of direct search procedure on one computing core. The allocation stage can reduce the noise level to improve the estimation in the previous two steps.

Suppose that one master and q worker processors are available. Denote T as the total

Algorithm 1 PGLO framework

Step 1: (Initialization) Run a Latin hypercube design to obtain n_0 initial evaluation points, with r replications at each point. Set iteration t = 0Step 2: (Validation) Fit an AGLGP model, and use cross-validation (e.g. Leave-one-out cross validation) to ensure a valid AGLGP model. while Simulation budget is available: set t = t + 1 do Step 3: (Global Search Stage) Select q points x_1^q, \dots, x_q^q based on the multi-point global expected improvement (q - gEI). Suppose q_k points among x_1^g, \dots, x_q^g are located in local region $\mathbf{D}_{\mathbf{k}}$, then $\mathbf{D}_{\mathbf{k}}$ is assigned with q_k processors for the local search. Set $n_t = 0$. Step 4: (Local Search Stage) 4a). (Update Local Models) Update the local models at $\mathbf{D}_{\mathbf{k}}$ with $q_k > 0$. (*Select the Starting Points for Direct Search*) In each $\mathbf{D}_{\mathbf{k}}$, select q_k starting points based on the multi-point modified expected improvement (q-mEI) criterion. Evaluate these starting points in parallel with r replications at each point. Set $n_t = n_t + q$. 4c). (Select the Follow-up Points by Direct Search) while $n_t < n_{max}$, continue the direct search thread on each processor for one further step, i.e., select and evaluate a new point in each of the q processors. Set $n_t = n_t + q$. Step 5: (Allocation Stage) Allocate available budget to all the selected points. Step 6: (Return) Return the evaluated point with best sample mean.

budget (in terms of number of function evaluations) and n_{max} as the budget per iteration. Table 1 lists the key notations for PGLO and Algorithm 1 provides a summary of the proposed framework. In the next subsections, we describe in detail the global search stage (Step 3), the local search stage (Step 4), and the allocation stage (Step 5).

Table 1: Key notations for PGLO						
Inputs	Definition					
K	the number of local regions					
T	the total simulation budget					
n_0	the number of initial evaluation points $(Step 1)$					
r	the number of replications at each initial evaluation point (Step 1)					
n_{max}	the budget in each iteration (Step 4)					
Parameters	Definition					
t	the index of simulation iterate					
q	the number of the worker processors (Step 3)					
k	the index of local region (Step 3)					
n_t	the number of evaluation points in iteration t					
N_t	the total number of evaluated points until iteration t					

TT 1 1 1 TZ DOLO

3.1 Global Search Stage

PGLO evaluates the promisingness of each local region in this stage, based on which the qprocesses are allocated. Specifically, the optimizer of the multi-point global expected improvement is first determined, i.e., q-points are selected by jointly optimizing the searching criterion, and the promisingness of each local region is then quantified by the number of points selected in that region. Suppose the local region $\mathbf{D}_{\mathbf{k}}$ region has q_k selected points, then q_k processors are allocated to that region. As the global model has smoothed out the local variations, the global search can avoid being stuck in one local region with multiple local optimums.

3.1.1 Multi-points Global Expected Improvement

To select the q points to explore simultaneously, we propose the following searching criterion called multi-point global expected improvement (q-gEI) as an extension of the single-point global expected improvement (Meng et al., 2021):

$$q - g EI(x_1^g, \dots, x_q^g) = \mathbb{E}\{\max\{(y_{gmin} - y_g(x_1^g))^+ \cdot \frac{1}{1 + e^{n_a(x_1^g)/v - 5}}, \cdots, (y_{gmin} - y_g(x_q^g))^+ \cdot \frac{1}{1 + e^{n_a(x_q^g)/v - 5}}\}\}.$$
 (8)

Here, y_{gmin} is the best global model value at the inducing points, and $y_g(x)$ is normally distributed with mean (4) and variance (5). $(y_{gmin} - y_g(x_i^g))^+$ evaluates the global expected improvement of point x. The penalty factor $\frac{1}{1+e^{n_a(x_i^g)/v-5}}$ gives diminishing returns for points with many existing evaluations around it, where $n_a(x)$ is the number of neighbour design points of x (see Equation (2)) and v is the penalty parameter.

It is very computationally expensive to maximize the expectation of Equation (8) with q points (of dimension $q \times d$). As a remedy, we select the q points sequentially by optimizing the gEI functions as follows:

$$x_{1}^{g} = \arg\max_{x \in \mathbb{X}_{\Omega}} gEI(x) = \arg\max_{x \in \mathbb{X}_{\Omega}} E\{(y_{gmin} - y_{g}(x))^{+} \cdot \frac{1}{1 + e^{n_{a}(x)/v - 5}}\},$$

$$x_{i+1}^{g} = \arg\max_{x \in \mathbb{X}_{\Omega}} gEI(x) = \arg\max_{x \in \mathbb{X}_{\Omega}} E\{(y_{gmin} - y_{g}(x))^{+} \cdot \frac{1}{1 + e^{n_{a}(x)/v - 5}} | x_{1}^{g}, ..., x_{i}^{g}, y(x_{1}^{g}), ..., y(x_{i}^{g})\}$$

When optimizing the gEI function to obtain x_{i+1}^g , the gEI function depends on points x_1^g, \dots, x_i^g , and the responses at these points, which are obviously unavailable yet. In this work, we approximate $y(x_i^g)$ following the similar idea of the kriging believer (Ginsbourger et al., 2010), i.e. $y(x_i^g) = \hat{y}(x_i^g)$, the AGLGP overall model prediction in Equation (3). It is possible that the q candidate points selected are not distinct. To avoid this, if a repeated candidate point is selected, \tilde{n}_i artificial points will be added to the penalty factor such that

$$gEI(x_i^g) = E\{(y_{gmin} - y_g(x_i^g))^+\} \cdot \frac{1}{1 + e^{(n_a(x_i) + \tilde{n}_i))/v - 5}} \le \max_{x \in \mathbb{X}_\Omega \setminus x_i^g} gEI(x).$$
(9)

Equivalently, this is to assume that there will be additional \tilde{n}_i points selected around x_i^g during the local search stage. This is quite reasonable as at each local search stage, the promising area around x_i^g will be exploited. With a global model that smooths out local variation and a sparse distribution of the global candidates, the algorithm can search in multiple local regions rather than exploiting in a single region.

3.2 Parallel Local Search Stage

This section details the local search stage (Step 4). Recall that in the global search step, q_k processors have been assigned to the local region $\mathbf{D}_{\mathbf{k}}$ and $\sum_k q_k = q$. The larger the q_k is, the more promising the $\mathbf{D}_{\mathbf{k}}$ is. In this local search stage, we first select q_k points from $\mathbf{D}_{\mathbf{k}}$ based on a multi-point modified expected improvement function (q-mEI). Each of these q_k points will be allocated with a computing core and a follow-up direct search is then started from each of the selected points.

3.2.1 Starting Points for Direct Search

The starting points selected should have either lower predicted values or higher prediction uncertainty to facilitate the follow-up direct search to quickly converge to better solutions. Here, we choose the q_k starting points with the following searching criterion, multi-point modified expected improvement (extended from the mEI criterion (Quan et al., 2013)):

$$q_k - mEI(x_1, ..., x_{q_k}) = \mathbb{E}\{\max\{(y_{min}^k - z(x_1))^+, ..., (y_{min} - z(x_{q_k}))^+\}\}$$
(10)

where y_{min}^k is the minimum sample mean value in \mathbf{D}_k , and z(x) is normally distributed whose mean is Equation (3) and variance is $\hat{s}_z^2(x) = \tau_k^2 - \mathbf{l'L^{-1}l}$. In order to reduce the computation effort to find a batch $(x_1, \dots x_{q_k})$, similar to optimizing the q-gEI in the above, we select the q_k points by maximizing mEI(x) sequentially as follows:

$$x_{1} = \arg \max_{x \in \mathbf{D}_{\mathbf{k}}} mEI(x) = \arg \max_{x \in \mathbf{D}_{\mathbf{k}}} E\{(y_{min} - z(x))^{+}\},\$$
$$x_{i+1} = \arg \max_{x \in \mathbf{D}_{\mathbf{k}}} mEI(x) = \arg \max_{x \in \mathbf{D}_{\mathbf{k}}} E\{(y_{min} - z(x))^{+} | x_{1}, ..., x_{i}, y_{1}, ..., y_{i}\}.$$

We can observe that the selection of x_{i+1} depends on the selected points $x_1, ..., x_i$ as well as their observations $y_1, ..., y_i$, which are obviously unavailable when we choose the q_k starting points simultaneously. Here, we again adopt the *kriging believer* assumption, i.e. we approximate the 'observations' y_i to be $\hat{y}(x_i)$ in Equation (3). This will help avoid selecting new points near existing ones, since the updated variance $\hat{s}_z^2(x)$ (with the artificial observations) at these locations will be reduced.

3.2.2 Follow-up Points Selection by Direct search

After the q starting points are selected by q-mEI, from each of them will start a direct search procedure on one computing core. As a result, each round of these q parallel direct search procedures will select q new points to be evaluated.

Here, we use one of the well-applied direct search methods – pattern search (PS) to illustrate our PGLO framework. We detail the PGLO-PS algorithm where PS is used as the direct search method. PS is characterized by its mesh, a lattice where the search is restricted, and polling conditions that specify how the mesh will change. The mesh selection satisfies [C1] and [C2] in Section 2.2. The general steps for PS at iteration j are:

- 1. Generate several candidate points Q_j within a mesh \mathcal{M}_j around the current best point x_j .
- 2. (a) Evaluate Q_j with the true models.
 - (b) If ∃x_{j+1} ∈ Q_j such that f(x_{j+1}) < f(x_j), the search is successful.
 Else, the search fails and the mesh is refined, e.g. M_{j+1} = M_j/2. Repeat Step (a)
- 3. Update the current best.

The lattices to generate the candidates are predefined and independent of the response f and existing observed points. The PS can spend most of the computational time on

function evaluations as generating trial points is very fast. Therefore, it can exploit a small area efficiently by evaluating a lot of points. However, it has the tendency to get stuck in the local optimal area, especially for multimodel functions. Our PGLO framework can help select the appropriate starting points for PS to improve its efficiency.

Specifically, after selecting q starting points through the q-mEI, we initialize q PS procedures on the selected starting points simultaneously and monitor the progress by recording their mesh sizes, denoted as \mathcal{M}_{j}^{i} , $i = 1, \dots, q$ at iteration j. At the beginning of each pattern search, the starting point is used as the current best point and the evaluation points are generated from \mathcal{M}_{j}^{i} . The mesh size will shrink if the iteration fails, i.e., no better solution is found. To avoid overly exploiting in unsuccessful areas, the PS stops when

$$\min_{i} \mathcal{M}_{j}^{i} \le \mathcal{M}_{min},\tag{11}$$

where \mathcal{M}_{min} is a predefined threshold (Torczon, 1997). If PS stops when there is remaing budget, i.e., $n_t < n_{max}$, we restart the local search stage. This restart allows the algorithm to jump out of the current local optimums.

Remark It is worth mentioning that all kinds of direct search methods can be adopted under the PGLO framework. Here, we use the pattern search method for illustration.

3.3 Allocation Stage

To reduce the stochastic noise, we use the Optimal Computing Budget Allocation (OCBA) rule (Chen and Lee, 2010) to allocate additional simulation replications to all the already evaluated N_t points after the local search stage. Suppose the point x_i has a sample mean \bar{y}_i and a sample variance $\hat{\sigma}_{\epsilon}^2(x_i)$. According to Theorem 1 in Chen and Lee (2010), OCBA can optimize the Approximate Probability of Correct Selection (APCS) asymptotically with the following allocation rule:

$$\frac{N_{OCBC}(x_i)}{N_{OCBC}(x_j)} = \left(\frac{\hat{\sigma}_{\epsilon}(x_i)/\Delta_{b,i}}{\hat{\sigma}_{\epsilon}(x_j)/\Delta_{b,j}}\right)^2, i, j \in \{1, 2, ..., N_t\}, i \neq j \neq b$$

$$N_{OCBC}(x_b) = \hat{\sigma}_{\epsilon}(x_b) \sqrt{\sum_{i=1, i \neq b}^n \left(\frac{N_{OCBC}(x_i)}{\hat{\sigma}_{\epsilon}(x_i)}\right)^2} \sum_i N_{OCBC}(x_i) = B_{t,a}$$
(12)

where x_b is the best observed point with the best sample mean \bar{y}_b , $\Delta_{b,i} = \bar{y}_i - \bar{y}_b$, and $N_{OCBC}(x_i)$ is the number of replications at x_i decided by OCBA. $B_{t,a}$ is total budget. OCBA attempts to evaluate more at points with low sample mean or high sample variance as they are more likely to be optimal.

OCBA was designed to allocate resources to finite alternatives. In PGLO, the design space is assumed to be continuous (with infinite alternatives) and thus an additional assumption should be made to ensure convergence. Denote $M_t(x)$ as the total number of replications received by design point x in the first t iterations. We state the following assumption on the allocation rule:

Assumption 1. Suppose the noise variance $\sigma_{\epsilon}^2(x)$ among the input space \mathbb{X}_{Ω} is bounded, i.e., $\max_{x \in \mathbb{X}_{\Omega}} \sigma_{\epsilon}^2(x) < \infty$. There exists a sequence $\{\kappa_1, ..., \kappa_i, ...\}$ such that $\kappa_{i+1} \geq \kappa_i$, $\kappa_i \to \infty$ as $i \to \infty$ and that $\sum_{i=1}^{\infty} i \exp(-h \cdot \kappa_i) < \infty$, $\forall h > 0$. It follows that $M_t(x) \geq \kappa_{N_t}$ for every of the N_t design points in iteration t.

In the numerical studies (Section 5), we select the sequence $\{\kappa_i = 0.05i\}$. To satisfy this assumption, at each evaluation stage, we first ensure that all the N_t evaluated design points receive at least κ_{N_t} replications. Then the OCBA is used to allocate the $B_{t,a}$ replications to the N_t design points. These modifications to the budget allocation for each iteration ensures the convergence of the PGLO algorithm.

4 Convergence of the PGLO Algorithm

In this section, we show that the PGLO framework is convergent as the number of iterations increases, under some mild conditions. We first list some general assumptions that are used for the analysis in this section. Assumption 2. (a) The true response f is bounded.

(b) The variance parameter (σ^2, τ_k^2) and lengthscale parameter $(\boldsymbol{\theta}, \boldsymbol{\alpha}_k)$ for both global and local models are bounded away from zero.

(c) The noise variances $\sigma_{\epsilon}^2(x)$ are known.

Assumptions 2(a) and 2(b) are used in the Efficient Global Optimization (EGO) algorithm to provide convergence guarantee for deterministic response (Jones et al., 1998). Assumption 2(c) is to facilitate the analysis. When $\sigma_{\epsilon}^2(x)$ is unknown, the convergence has only been studied empirically to the best of our knowledge (Kleijnen et al., 2012; Pedrielli et al., 2020).

The proof of PGLO framework convergence can be divided into three parts. First, in Lemma 1, we prove that for each local region, if the budget is infinite, the selected design points within the regions are dense.

Lemma 1. Under Assumptions 1 and 2, the sequence of design points within each local region is dense if this region is given infinitely large budget.

Next, we prove that in the global step, each local region will be selected as the promising region infinitely often.

Lemma 2. Under Assumptions 1 and 2, each local region will be selected infinitely often as the promising region to conduct local search.

Combining Lemmas 1 and 2, we see that the sequence of design points will be everywhere dense in the whole design space X_{Ω} . Finally, in Theorem 1, we prove the convergence of PGLO.

Theorem 1. Under Assumptions 1 and 2, the optimal value found by PGLO converges to the true global optimum: $\bar{y}_t^* \to f(x^*)$ w.p.1. as $t \to \infty$, where \bar{y}_t^* is the current best value and $x^* = \arg \min_{x \in \mathbb{X}_{\Omega}} f(x)$ is the true global optimal solution.

Details of the proofs are provided in the appendices.

5 Numerical Studies

5.1 Alternative Global Optimization Methods

In this section, we conduct an extensive comparison with a variety of alternative global optimization methods, including both Gaussian process (GP) based global optimization methods, parallel global optimization methods, and direct search methods. When evaluating functions, a wait-time of 0.01 seconds is added to mimic a fast simulation model.

We first compare our proposed PGLO-PS with alternative GP based global optimization algorithms, including TSSO (Quan et al., 2013), EQI (Picheny et al., 2013) and CGLO (Meng et al., 2021), that are applicable for problems with heteroscadestic case. We then compare its performance with other parallel pattern search methods. Specifically, we include the popular MultPPS-LHS (MATLAB Global Optimization Toolbox, 2020), i.e. multistart parallel pattern search (*MultPPS*) initialized with Latin Hypercube Sample (LHS), and MultPPS-qEI, i.e. *MultPPS* initialized with the q-EI of the AGLGP model. MultPPS-LHS is a direct application of the pattern search method and served as a benchmark algorithm. MultPPS-qEI is compared to evaluate the benefit of using an iterative of global and local search against a single-level search using q-EI. Besides, Multi-point expected improvement (q-EI) (Ginsbourger et al., 2008) is selected as the alternative parallel global optimization method.

5.2 Results and Discussions

To evaluate the performances of different algorithms, we define a reasonable level of accuracy and compute the wall clock time required to find such a solution for each algorithm. Denote f^* as the global optimum and \hat{f} as the estimated optimum, a reasonable solution should has a relative error $|f^* - \hat{f}|/f < 1\%$. Also, we use *Speedup* to quantify the enhancement of parallel algorithms. It is defined by SP = T(1)/T(q), where T(1) is the time consumed for a sequential optimization on only one processor and T(q) is the that for that on q parallel processors. We use 30 macro-replications to evaluate the performance. A t-test with a significant level of $\alpha = 0.05$ is used to test the significance of difference among different algorithms.

Table 2: Average wall clock time (in seconds) to get a relative error < 1% with one processor

PGLO-PS	TSSO	EQI	CGLO
210.36	1139.13	1156.52	252.17

Table 3: Average wall clock time (in seconds) to get a relative error < 1% with different number q of processors

q	PGLO-PS	MultPPS-LHS	MultPPS-qEI	q-EI
1	210.36	272.17	252.25	686.70
4	42.43	92.11	53.16	434.92
8	37.07	47.93	39.65	213.17

First, we adopt the following example from Sun et al. (2014),

$$\max_{0 \le x_1, x_2 \le 100} f(x_1, x_2) = 10 \cdot \frac{\sin^6(0.05\pi x_1)}{2^{((x_1 - 90)/50)^2}} + 10 \cdot \frac{\sin^6(0.05\pi x_2)}{2^{((x_2 - 90)/50)^2}}.$$
(13)

The global optimum is $f^*(90, 90) = 20$ and the second best is f(70, 90) = f(90, 70) = 18.95. The objective function has 25 local optimal solutions, making it hard for classic optimization methods to find the optimum. The noise term is set to be normally distributed with mean 0 and variance $\sigma_{\epsilon}^2(\mathbf{x}_1, \mathbf{x}_2) = 3(1 + \mathbf{x}_1/100)^2(1 + \mathbf{x}_2/100)^2$.

Table 2 presents the average wall clock time for several GP based global optimization algorithms where the PGLO-PS performs the best with one processor. Table 3 presents the average wall clock time for several parallelized algorithms. With only one or four processors, it is difficult for the MultPPS-LHS to explore the entire space as the objective is highly multimodal. Its performance improves a lot with eight processors. The MultPPS-qEI also performs significantly worse than PGLO-PS with one and four processors. With both a global and local search stage, the PGLO-PS can better explore the entire space. The global stage of PGLO-PS helps smooth out the local variations and identify several promising local regions which will be further exploited simultaneously in the local search stage. Therefore, it achieves a balance of exploration and exploitation. In contrast, the MultPPS-qEI with only one search stage could easily get stuck in one of the many local regions. When the number of processors increases to 8, there is no significant difference between the two algorithms as MultPPS-qEI can explore more local regions. The q-EI performs the least efficiently for all cases among different parallelized algorithms. Optimizing the q-EI criterion requires a much longer time, and thus it is more suitable for optimizing functions whose simulation evaluation is very time-consuming. In this work, our focus is on optimizing objective functions that can be quickly evaluated, for which fast direct search methods have the advantage of evaluating more points. In the following example, we omit q-EI as it is not suitable for our problems.

Ί	able	e 4: Speedup	of parallel optim	ization algorithm
	q	PGLO-PS	MultPPS-LHS	MultPPS-qEI
	4	4.96	2.96	4.75
	8	5.68	5.79	6.46

11 1

Table 4 gives a summary of the speedup with q = 4 and q = 8, which measures how well a parallel algorithm scales with additional processors against its sequential counterpart. Both PGLO-PS and MultPPS-qEI have considerable speedup with four processors, but there is a diminishing return with an extra of four processors. This may because that the two algorithms end up exploits the same optimal area even with additional processors. In contrast, the speedup of MultPPS-LHS with eight processors achieves significant improvement compared to four processors as it has more resources to explore the entire space better.

To comprehensively evaluate the performance of different parallel algorithms, we conduct a more extensive experiment with four commonly used multimodal test functions: Griewank, Ackley, Levy, and Schwefel. All of the four functions have a lot of widespread local minima. Griewank, Ackley, and Levy functions have small local variations and large global variations. The local minima values of the Griewank functions decrease at a regular pace towards its center. The outer areas of the Ackley are nearly flat, and the function values decrease dramatically around its center. Levy function has a huge variation with respect to one dimension but is very stable with the other. The Schwefel function has both large local and global variations and is more complex compared to the other three functions. We consider two levels of the noise variance (small and large) for the four test functions based on their global variations. Specifically, the small and noise large variance cases are set to having a maximum of 1% and 10% of the range values of each function respectively.

Table 5 and 6 show the average wall clock time and speedup for the four test functions with small and large noise variances, respectively. In general, PGLO has the smallest average wall clock time compared to MultPPS-LHS and MultPPS-qEI for all the test func-

Test	q	PGLO	-PS	MultPPS	S-LHS	MultPP	S-qEI
		W.C. Time	speedup	W.C. Time	speedup	W.C. Time	speedup
	1	23.25	-	36.70	-	27.49	-
Griwank	4	11.20	2.08	30.07	1.22	11.64	2.36
	8	10.41	2.23	28.31	1.30	10.54	2.61
	1	21.06	-	58.98	-	31.92	-
Ackley	4	12.84	1.64	25.62	2.31	16.27	1.96
	8	11.82	1.78	21.58	2.73	12.25	2.61
	1	28.49	-	62.50	-	37.24	-
Levy	4	15.54	1.83	37.00	1.69	18.63	2.00
	8	15.34	1.86	31.96	1.96	15.71	2.37
	1	56.63	-	178.32	-	68.25	-
Schwefel	4	23.65	2.39	57.87	3.08	30.25	2.26
	8	18.62	3.04	32.84	5.43	22.14	3.08

Table 5: Average wall clock time (in seconds) and relative speedup to get a relative error < 1% (*small* noise)

Table 6: Average wall clock time (in seconds) and relative speedup to get a relative error < 1% (*large* noise)

Test	<i>q</i>	PGLO-PS		MultPPS-LHS		MultPPS-qEI	
rest		W.C. Time	speedup	W.C. Time	speedup	W.C. Time	speedup
	1	33.18	-	56.15	-	32.97	-
Griwan	k4	17.51	1.90	48.71	1.15	23.33	1.41
	8	17.18	1.93	49.26	1.14	18.61	1.77
	1	54.77	-	128.24	-	59.87	-
Ackley	4	21.43	2.56	66.97	2.31	21.31	2.81
	8	16.81	3.26	52.35	2.73	18.40	3.25
	1	72.58	-	150.65	-	53.39	-
Levy	4	23.98	3.03	79.51	2.95	33.68	1.58
	8	14.56	4.98	53.33	3.87	25.87	2.06
	1	110.85	-	298.36	-	148.73	-
Schwefe	el4	35.32	3.14	105.25	2.82	35.86	4.15
	8	23.57	4.70	48.80	5.38	26.99	5.51

tions with different numbers of processors and different levels of noise. This indicates that when the objective functions exhibit high non-stationarity, the PGLO framework that combines the direct search with both global and local metamodels is more efficient than classic paralleled direct search methods and the direct search method guided by only a global metamodel. It is worth mentioning that the speedup values for PGLO are small for the Griwank, Ackley and Levy functions with four and eight processors for the small noise case. This is because that all the three functions have unique global minimum that is much smaller than other local minimums. When adopting the AGLGP to smooth out small local variations, it is very easy for the PGLO to identify the global minimum even with only one processor. Focusing on exploiting one promising local region, the MultPPS-qEI and the PGLO-PS have comparable performance in terms of both wall clock time and speedup. For the Schwefel function which has a more complex structure, the PGLO-PS performs significantly better than the other two algorithms. Comparing different noise levels, the wall clock time for large noise case is usually larger than those with small noise, as more evaluations are needed to optimize more noisy functions. The speedup of the large noise case is generally better than that of the small noise case. This may be because that the accuracy of the AGLGP model is improved with additional evaluations, which helps further to better locate the global optimum.

6 Summary

We propose a parallel global and local optimization (PGLO) framework in which the global and local information in the AGLGP model is used to guide the direct search method in selecting starting points. The resulting enhanced direct search optimization method can explore the entire space more efficiently and adequately. We theoretically prove the consistency of the proposed algorithm. A comprehensive numerical study is then conducted, and the PGLO performs the best when applied to optimize several classic numerical functions.

References

- Andradóttir, S. (1995). A method for discrete stochastic optimization. Management Science 41(12), 1946–1961.
- Chen, C.-H. and L. H. Lee (2010). Stochastic Simulation Optimization: An Optimal Computing Budget Allocation. World scientific.
- Fazlollahtabar, H. and M. Saidi-Mehrabad (2015). Methodologies to optimize automated guided vehicle scheduling and routing problems: a review study. *Journal of Intelligent* & Robotic Systems 77(3), 525–545.
- Ginsbourger, D., R. Le Riche, and L. Carraro (2010). Kriging is well-suited to parallelize optimization. In *Computational Intelligence in Expensive Optimization Problems*, pp. 131–162. Springer.

- Ginsbourger, D., R. L. Riche, L. Carraro, and D. Mi (2008). A multi-points criterion for deterministic parallel global optimization based on gaussian processes. *HAL preprint hal-00260579*.
- György, A. and L. Kocsis (2011). Efficient multi-start strategies for local search algorithms. Journal of Artificial Intelligence Research 41, 407–444.
- Hong, L. J. and B. L. Nelson (2006). Discrete optimization via simulation using COMPASS. Operations Research 54(1), 115–129.
- Hong, L. J. and B. L. Nelson (2007, sep). A framework for locally convergent random-search algorithms for discrete optimization via simulation. ACM Transactions on Modeling and Computer Simulation 17(4), 19.
- Hough, P. D., T. G. Kolda, and V. J. Torczon (2001). Asynchronous parallel pattern search for nonlinear optimization. *SIAM Journal on Scientific Computing* 23(1), 134–156.
- Jones, D. R., M. Schonlau, and W. J. Welch (1998). Efficient global optimization of expensive black-box functions. *Journal of Global optimization* 13(4), 455–492.
- Kleijnen, J. P., W. Van Beers, and I. Van Nieuwenhuyse (2012). Expected improvement in efficient global optimization through bootstrapped kriging. *Journal of global optimization* 54(1), 59–73.
- Locatelli, M. (1997). Bayesian algorithms for one-dimensional global optimization. Journal of Global Optimization 10(1), 57–76.
- Martí, R. (2003). Multi-start methods. In *Handbook of metaheuristics*, pp. 355–368. Springer.
- MATLAB Global Optimization Toolbox (2020). Matlab global optimization toolbox.
- Meng, Q. and S. H. Ng (2015). An additive global and local gaussian process model for large data sets. In L. Yilmaz, W. K. V. Chan, I. Moon, T. M. K. Roeder, C. Macal, and M. D. Rossetti (Eds.), *Proceedings of the 2015 Winter Simulation Conference*, Huntington Beach, California, pp. 505–516. IEEE Press.
- Meng, Q. and S. H. Ng (2017). Enhancing pattern search for global optimization with an additive global and local gaussian process model. In 2017 Winter Simulation Conference (WSC), pp. 2092–2103. IEEE.
- Meng, Q., S. Wang, and S. H. Ng (2021). Combined global and local search for optimization with gaussian process models. to appear in INFORMS Journal on Computing.
- Pedrielli, G., S. Wang, and S. H. Ng (2020). An extended two-stage sequential optimization approach: Properties and performance. *European Journal of Operational Research*.
- Pedrielli, G., Y. Xing, J. H. Peh, K. W. Koh, and S. H. Ng (2019). A real time simulation optimization framework for vessel collision avoidance and the case of singapore strait. *IEEE Transactions on Intelligent Transportation Systems* 21(3), 1204–1215.

- Picheny, V., D. Ginsbourger, Y. Richet, and G. Caplin (2013, February). Quantile-based optimization of noisy computer experiments with tunable precision. *Technometrics* 55(1), 2–13.
- Quan, N., J. Yin, S. H. Ng, and L. H. Lee (2013, July). Simulation optimization via kriging: a sequential search using expected improvement with computing budget constraints. *IIE Transactions* 45(7), 763–780.
- Rees, L. P., A. G. Greenwood, and F. C. Siochi (2002). A best-first search approach for determining starting regions in simulation optimization. *Iie Transactions* 34(3), 283–295.
- Sun, L., L. J. Hong, and Z. Hu (2014). Balancing Exploitation and Exploration in Discrete Optimization via Simulation Through a Gaussian Process-Based Search. Operations Research 62(6), 1416–1438.
- Taddy, M. a., H. K. H. Lee, G. a. Gray, and J. D. Griffin (2009). Bayesian Guided Pattern Search for Robust Local Optimization. *Technometrics* 51(4), 389–401.
- Torczon, V. (1997). On the convergence of pattern search algorithms. SIAM Journal on optimization 7(1), 1–25.
- Wang, H., R. Pasupathy, and B. W. Schmeiser (2013). Integer-ordered simulation optimization using r-spline: Retrospective search with piecewise-linear interpolation and neighborhood enumeration. ACM Transactions on Modeling and Computer Simulation (TOMACS) 23(3), 17.
- Xu, J., B. L. Nelson, and L. J. Hong (2013). An adaptive hyperbox algorithm for highdimensional discrete optimization via simulation problems. *INFORMS Journal on Computing* 25(1), 133–146.

A Proof of Lemma 1

Let's consider local region $\mathbf{D}_{\mathbf{k}}$ and suppose unlimited budget is given to this region. This means that $\mathbf{D}_{\mathbf{k}}$ has been selected as one promising region infinitely often and thus for infinite number of iterations, we will perform local search procedures in this region. Recall that to start the local search procedures, PGLO will first select one or several starting points of the local search (depending on the number of processors assigned to this region from the global search step). To select the starting point(s), PGLO uses multi-point mEI criterion, and if several starting points should be selected, the kirging believer strategy will be adopted. Therefore, the first starting point will always be selected by a traditional mEI criterion applied to this region and this point will be evaluated in the following local search procedure starting from itself. Let us then only focus on this single 'first' starting point. In each iteration when $\mathbf{D}_{\mathbf{k}}$ is selected as promising region, PGLO will evaluate a point selected by the original mEI criterion (and of course several other points from the following procedures in the local search steps). As $\mathbf{D}_{\mathbf{k}}$ will be selected as promising region infinitely often, there are infinite points that are selected by the original mEI criterion. As long as the series of 'first mEI points' are dense, all the design points selected in the region will be dense.

The following proof will be divided into three parts following that of Lemma 1 in Meng et al. (2021) and that of Theorem 1 in Locatelli (1997). First, Section A.1 gives an upper boundthat of the mEI value at any unsampled point in $\mathbf{D}_{\mathbf{k}}$. Section A.2 then constructs a region close to a evaluated point where all the unobserved points have bounded mEI values. Section A.3 finally finished the proof.

A.1 The upper bound for mEI value at any unsampled point

The mEI at x is:

$$mEI(x) = E(\max[y_{min} - z(x)], 0) = \hat{s}_z(x)\phi(\frac{y_{min} - \hat{\mu}(x)}{\hat{s}_z(x)}) + (y_{min} - \hat{\mu}(x))\Phi(\frac{y_{min} - \hat{\mu}(x)}{\hat{s}_z(x)}),$$
(A.0)

where y_{min} is the current best in $\mathbf{D}_{\mathbf{k}}$, $\hat{s}_z^2(x) = \tau_k^2 - \mathbf{l'}\mathbf{L}^{-1}\mathbf{l}$ is the local spatial uncertainty, $\hat{\mu}(x) = \hat{y}_g(x) + \hat{y}_l(x)$, if $\underline{M} \leq \hat{y}_g(x) + \hat{y}_l(x) \leq \overline{M}$; $\hat{\mu}(x) = \underline{M}$ if $\hat{y}_g(x) + \hat{y}_l(x) < \underline{M}$; $\hat{\mu}(x) = \overline{M}$ if $\hat{y}_g(x) + \hat{y}_l(x) > \overline{M}$. This is the overall predictor constrained in $[\underline{M}, \overline{M}]$ (to avoid severe under or over estimation of the predictor, see details in Meng et al. (2021)).

According to Assumption 2(a), the response is bounded. We then select a large value M such that both observations \mathbf{y} and prediction $\hat{\mu}(x)$, are bounded in (-M, M) for all x. Therefore, we see

$$-2M < y_{min} - \widehat{\mu}(x) < 2M. \tag{A.1}$$

On the other hand, denote x_0 as the nearest design point in $\mathbf{D}_{\mathbf{k}}$ to x. We can find that

$$\hat{s}_z^2(x) = \tau_k^2 - \mathbf{l'L^{-1}l} < \tau_k^2 - \tau_k^2 corr_l^k(x, x_0).$$

Define $\hat{s}_0^2 := \tau_k^2 - \tau_k^2 \operatorname{corr}_l^k(x, x_0)$. Note that mEI(x) is an increasing function of $(y_{min} - \hat{\mu}(x))$ and $\hat{s}_z(x)$. It follows that,

$$mEI(x) \le \hat{s}_0(x)\phi(\frac{2M}{\hat{s}_0(x)}) + 2M\Phi(\frac{2M}{\hat{s}_0(x)}) := U(x;x_0).$$

As a result, we find an upper bound for mEI(x) considering x_0 .

A.2 Local region centered at design points with bounded mEl values

As \hat{s}_0^2 is an increasing function with respect to the distance between x and x_0 , and that $U(x; x_0)$ increases with \hat{s}_0^2 , we see that $U(x; x_0)$ increases as the distance between x and x_0 increases. Hence, we can build a region around x_0 such that within this region, $U(x; x_0)$ values for all unsampled points are smaller than a threshold c:

$$R(x_0, c) := \{ x \in \mathbf{D}_k | U(x; x_0) < c \}.$$

Therefore, we find regions centered at any design points in $\mathbf{D}_{\mathbf{k}}$ such that the mEI values within are smaller than c. With $R(x_0, c)$, we can apply Lemma 1 and Theorem 1 from Locatelli (1997) that if the algorithm stops when the maximum of mEI is smaller than predefined threshold c, the points within $R(x_0, c)$ for all x_0 will never be selected, and thus the algorithm will terminate with a finite iteration.

A.3 Proof of density

Next, we prove that for any point x_a in $\mathbf{D}_{\mathbf{k}}$ and any $\epsilon > 0$, there exist a large value K such that at least one design point x_1 is selected before iteration K in region $S = \{x | |x_a - x_1| < \epsilon\}$. If before K, at one design point have already be selected, the condition holds. Otherwise, according to (A.1), we can find an lower bound for mEI value at x_a :

$$mEI(x_a) \ge \widehat{s}_1(x_a)\phi(\frac{-2M}{\widehat{s}_1(x_a)}) - 2M\Phi(\frac{-2M}{\widehat{s}_1(x_a)}) := P(x_a),$$

where $\hat{s}_1^2(x_a) > 0$ is the predictive variance if all points in $\mathbf{D}_k \setminus S$ are selected as design points, which serves as a lower bound for $\hat{s}_z^2(x_a)$. Moreover, it is easy to check that $P(x_a) > 0$ given $\hat{s}_1^2(x_a) > 0$. In this case, by setting $c < P(x_a)$ and selecting large K, within finite iterations K - 1, the mEI values at all points in $\mathbf{D}_k \setminus S$ will be smaller than c. Therefore, the next design point must be chosen from S. It follows that,

$$\mathbb{P}[\min_{x_1 \in D} |x_1 - x_a| > \epsilon \ i.o.] = 0, \tag{A.2}$$

where D is the design set and *i.o.* is shorthand for infinitely often. With Equation (A.2), we see that design points are dense almost surely.

B Proof of Lemma 2

In each global search step of PGLO, multiple global candidate points will be selected through q-gEI criterion. This q-gEI criterion is an extension of the gEI criterion proposed in CGLO (Meng et al., 2021) to the cases of multiple candidate points. This extension essentially employs the kriging believer technique. It will select the first candidate point using the original gEI criterion and then treat the prediction from the global model as the true global observation at this candidate. To select the following candidate points, the first candidate will be treated as a known point. Therefore, we see that in each iteration of PGLO, there is a candidate point selected by the original gEI criterion and thus the region this point belongs to will be selected as a promising region for local search. We also note that there can be other regions chosen as the promising regions in the same iteration, at least one local region is selected using the original gEI criterion. We next consider this 'first gEI region' in each iteration and we prove that each local region will be selected as this first gEI region in unlimited number of iteration. The remianing proof of this lemma will follow that of Lemma 2 in Meng et al. (2021) and we will repeat it here.

With a limited number of regions and an infinitely large budget, there must exist some local regions that are chosen as promising regions with infinite times. Otherwise, the algorithm will terminate once each local region is chosen finite times. We prove this lemma by contradiction. Assume there are only two local regions $\mathbf{D_1}$ and $\mathbf{D_2}$ where $\mathbf{D_1}$ is chosen infinite times and $\mathbf{D_2}$ is chosen as promising region K_1 times (for more than 2 regions, $\mathbf{D_1}$ is the union of regions selected infinitely and $\mathbf{D_2}$ is the union of regions selected finite times).

First, we prove that after chosen K_1 times, the gEI value at any points in $\mathbf{D}_2 \cap \mathbb{X}_G$ has

an lower bound. We rewrite the gEI function as follows:

$$gEI(x) = E\{\max(y_{gmin} - y_g(x)), 0\} \cdot \frac{1}{1 + e^{n_i/v - 5}} := gEI_v(x) \cdot gEI_p(x),$$

where $gEI_v(x)$ is obtained from the EI function and $gEI_p(x)$ is the penalty term. Note that as $\mathbf{D}_2 \cap \mathbb{X}_G$ is no longer selected after K_1 times, the $gEI_p(x)$ value will not be further updated. Define $g_p := \min_{x \in \mathbf{D}_2} gEI_p(x)$.

In addition, we see that

$$\hat{s}_g^2(x_0) = \sigma^2 - \mathbf{g}' \mathbf{G}_{\mathbf{m}}^{-1} \mathbf{g} + \mathbf{g}' \mathbf{Q}_{\mathbf{m}}^{-1} \mathbf{g}$$

The first two terms $\sigma^2 - \mathbf{g'} \mathbf{G}_{\mathbf{m}}^{-1} \mathbf{g}$ have a positive lower bound $\hat{s}_{g,1}^2(x)$. This lower bound is attained when all the points in $\mathbf{D}_1 \cap \mathbb{X}_G$ in the following iterations are selected as inducing points. For the third term, we prove it is positive since $\mathbf{Q}_{\mathbf{m}}$ is positive definite. Recall that,

$$\mathbf{Q}_{\mathbf{m}} = \mathbf{G}_{\mathbf{m}} + \mathbf{G}_{\mathbf{mn}} (\mathbf{\Lambda} + \mathbf{\Sigma}_{\boldsymbol{\epsilon}})^{-1} \mathbf{G}_{\mathbf{nm}}$$

In this equation, $\mathbf{G}_{\mathbf{m}}$ is positive definite as it is a covariance matrix. In addition, $(\mathbf{\Lambda} + \boldsymbol{\Sigma}_{\boldsymbol{\epsilon}})$ is a diagonal matrix whose diagonal entries are all positive, and thus, $\mathbf{pG}_{\mathbf{mn}}(\mathbf{\Lambda} + \boldsymbol{\Sigma}_{\boldsymbol{\epsilon}})^{-1}\mathbf{G}_{\mathbf{nm}}\mathbf{p}' > 0$ for any vector \mathbf{p} . It follows that $\mathbf{Q}_{\mathbf{m}}$ is positive definite. Therefore, we find a positive lower bound $\hat{s}_{q,1}^2(x)$ for $\hat{s}_q^2(x)$.

With the lower bound, following the same reasoning with Appendix A, we find the following positive lower bound for gEI(x) for an arbitrary point x in $\mathbf{D}_2 \cap \mathbb{X}_G$:

$$gEI(x) > \{\widehat{s}_{g,1}(x)\phi(\frac{-2M}{\widehat{s}_{g,1}(x)}) - 2M\Phi(\frac{-2M}{\widehat{s}_{g,1}(x)})\} \cdot g_p := T(x).$$

Let's next consider the gEI value for any point $x' \in \mathbf{D}_1 \cap \mathbb{X}_G$. As \mathbf{D}_1 is selected as promising region infinitely, according to Lemma 1, the design points within are dense. Specifically, we can select a large number of K_2 such that for iteration $t > K_2$, for any $x' \in \mathbf{D}_1 \cap \mathbb{X}_G$, there will be at least N design points in $\mathbb{B}(x')$ (recall that $\mathbb{B}(x')$ denotes the neighbors set of x', see Section 4.1) such that

$$gEI(x') = gEI_v(x) \cdot \frac{1}{1 + e^{N/v - 5}} < \sigma^2 \frac{1}{1 + e^{N/v - 5}} < T(x),$$

where x is an arbitrary point in $\mathbf{D}_2 \cap \mathbb{X}_G$. It follows that, $\max_{x \in \mathbf{D}_2 \cap \mathbb{X}_G} gEI(x) > \max_{x' \in \mathbf{D}_1 \cap \mathbb{X}_G} gEI(x')$. Therefore, in the next iteration, \mathbf{D}_2 will be chosen as promising region, which contradicts the assumption that \mathbf{D}_2 will never be selected again and finishes the proof.

C Proof of Theorem 1

With Lemma 1 and Lemma 2, we observe that the design points in the entire design space will be dense asymptotically. The proof of the theorem will then follow that of Theorem 1 in CGLO (Meng et al., 2021). We will repeat the proof as follows.

In iteration t, there are N_t design points in total (we denote the whole design point set as D_t). Denote \hat{x}_t as the current best solution such that $\bar{y}_t^* = \bar{y}_t(\hat{x}_t) = \min_{x \in D_t} \bar{y}_t(x)$. In addition, denote x_0^t as the true best in D_t such that $f(x_0^t) = \min_{x \in D_t} f(x)$. This theorem states that $\bar{y}_t^* \to f(x^*)$ w.p.1 as $t \to \infty$, where $x^* = \arg \min_{x \in \mathbb{X}_\Omega} f(x)$. We fist prove $\bar{y}_t^* - f(x_0^t) \to 0$ w.p.1 in Section C.1 and then $f(x_0^t) - f(x^*) \to 0$ w.p.1 in Section C.2. Finally in Section C.3, we finish the proof.

C.1 Proof that $\bar{y}_t^* - f(x_0^t) \to 0$ w.p.1 as $t \to \infty$

The sufficient condition is that $\sum_{t=1}^{\infty} \mathbb{P}[|\bar{y}_t^* - f(x_0^t)| > \delta] < \infty$, for any $\delta > 0$. Note that

$$\mathbb{P}[|\bar{y}_t^* - f(x_0^t)| > \delta] = \mathbb{P}[|\bar{y}_t(\hat{x}_t) - f(\hat{x}_t) + f(\hat{x}_t) - f(x_0^t)| > \delta] < \mathbb{P}[|\bar{y}_t(\hat{x}_t) - f(\hat{x}_t)| > \frac{\delta}{2}] + \mathbb{P}[|f(\hat{x}_t) - f(x_0^t)| > \frac{\delta}{2}]$$
(C.1)

We first bound the first term in (C.1). Define $\sigma_0^2 := \max_{x \in \mathbb{X}_\Omega} \sigma_{\epsilon}^2(x)$. For any $x \in D_t$, $\bar{y}_t(x) - f(x)$ is a Gaussian variable $\mathcal{N}(0, \sigma_{\epsilon}^2(x)/M_t(x))$, and thus (recall N_t is the total number of design points in iteration t)

$$\mathbb{P}[|\bar{y}_t(x) - f(x)| > \frac{\delta}{2}] \le 2\exp(-\frac{\delta^2 M_t(x)}{8\sigma_\epsilon^2(x)}) \le 2\exp(-\frac{\delta^2 \kappa_{N_t}}{8\sigma_0^2}).$$

Therefore,

$$\mathbb{P}[\max_{x \in D_t} |\bar{y}_t(x) - f(x)| > \frac{\delta}{2}] \le \sum_{i=1}^{N_t} \mathbb{P}[|\bar{y}_t(x_i) - f(x_i)| > \frac{\delta}{2}] \le 2N_t \exp(-\frac{\delta^2 \kappa_{N_t}}{8\sigma_0^2}).$$
(C.2)

Hence,

$$\mathbb{P}[|\bar{y}_t(\hat{x}_t) - f(\hat{x}_t)| > \frac{\delta}{2}] < \mathbb{P}[\max_{x \in D_t} |\bar{y}_t(x) - f(x)| > \frac{\delta}{2}] \le 2N_t \exp(-\frac{\delta^2 \kappa_{N_t}}{8\sigma_0^2}).$$

To bound the second term in (C.1), define sets $A := \{ |\bar{y}_t(\hat{x}_t) - f(\hat{x}_t)| < \frac{\delta}{5} \}$ and $B := \{ |\bar{y}_t(x_0^t) - f(x_0^t)| < \frac{\delta}{5} \}$. Thus,

$$\mathbb{P}[|f(\hat{x}_t) - f(x_0^t)| > \frac{\delta}{2}] = \mathbb{P}[\{|f(\hat{x}_t) - f(x_0^t)| > \frac{\delta}{2}\} \bigcap \{A \bigcap B\}] + \mathbb{P}[\{|f(\hat{x}_t) - f(x_0^t)| > \frac{\delta}{2}\} \bigcap \{A \bigcap B\}^{\complement}]$$
(C.3)

We prove the first term in (C.3) is zero by contradiction. When $f(\hat{x}_t) - f(x_0^t) > \frac{\delta}{2}$, $|\bar{y}_t(\hat{x}_t) - f(\hat{x}_t)| < \frac{\delta}{5}$ (set A) and $|\bar{y}_t(x_0^t) - f(x_0^t)| < \frac{\delta}{5}$ (set B), it must be that $\bar{y}_t(\hat{x}_t) > \bar{y}_t(x_0^t)$. This contradict that $\bar{y}_t(\hat{x}_t)$ is the current best. Therefore the first term in (C.3) is zero. Consider the second term in (C.3),

$$\mathbb{P}[\{|f(\hat{x}_t) - f(x_0^t)| > \frac{\delta}{2}\} \bigcap \{A \bigcap B\}^{\complement}] < \mathbb{P}[\{A \bigcap B\}^{\complement}] < 2 - \mathbb{P}[A] - \mathbb{P}[B] < 4N_t \exp(-\frac{\delta^2 \kappa_{N_t}}{50\sigma_0^2}).$$

The last inequality results from the same reasoning with (C.2) that $1 - \mathbb{P}[A] = \mathbb{P}[|\bar{y}_t(\hat{x}_t) - f(\hat{x}_t)| > \frac{\delta}{5}] < 2N_t \exp(-\frac{\delta^2 \kappa_{N_t}}{50\sigma_0^2})$ (similarly for $1 - \mathbb{P}[B]$). Therefore, we find a bound for the

second term in (C.1):

$$\mathbb{P}[|f(\hat{x}_t) - f(x_0^t)| > \frac{\delta}{2}] < 4N_t \exp(-\frac{\delta^2 \kappa_{N_t}}{50\sigma_0^2}).$$

Hence,

$$\mathbb{P}[|\bar{y}_t^* - f(x_0^t)| > \delta] < 6N_t \exp(-\frac{\delta^2 \kappa_{N_t}}{50\sigma_0^2})$$

$$\mathbb{P}[|\bar{y}_t^* - f(x_0^t)| > \delta] < 2N_t \exp(-\frac{\delta^2 \kappa_{N_t}}{8\sigma_0^2}) + 4N_t \exp(-\frac{\delta^2 \kappa_{N_t}}{50\sigma_0^2}) < 6N_t \exp(-\frac{\delta^2 \kappa_{N_t}}{50\sigma_0^2})$$

As a result, by Assumption 1,

$$\sum_{t=1}^{\infty} \mathbb{P}[|\bar{y}_t^* - f(x_0^t)| > \delta] < 6 \sum_{t=1}^{\infty} N_t \exp(-\frac{\delta^2 \kappa_{N_t}}{50\sigma_0^2}) < \infty.$$

C.2 Proof that $f(x_0^t) - f(x^*) \to 0$ w.p.1 as $t \to \infty$

Suppose that the global optimal solution x^* lies in region $\mathbf{D}_{\mathbf{k}}$. For any $\delta > 0$, we can select a region $S \subset \mathbf{D}_{\mathbf{k}}$, such that for all $x \in S$, $|f(x) - f(x^*)| \leq \delta$ and that $|x - x^*| < \eta$ (assuming the response f is continuous).

According to Lemma 1, for any $\epsilon > 0$, we can select a large number K such that there exists at least one design point within region S in the first K selected design points in $\mathbf{D}_{\mathbf{k}}$. By Lemma 2, we can find a large number K_2 , such that in the first K_2 iterations of CGLO, the region $\mathbf{D}_{\mathbf{k}}$ will be selected as promising region at least K times. Therefore, at least one design point in S can be selected before iteration K_2 . It follows that,

$$\mathbb{P}[|f(x_0^t) - f(x^*)| > \delta \ i.o.] = 0.$$

Therefore, $f(x_0^t) - f(x^*) \to 0$ w.p.1 as $t \to \infty$.

C.3 Proof that $\bar{y}_t^* - f(x^*) \to 0$ w.p.1 as $t \to \infty$

$$\{|\bar{y}_t^* - f(x^*)| > 2\delta\} \subset \{|\bar{y}_t^* - f(x_0^t)| > \delta\} \bigcup \{|f(x_0^t) - f(x^*)| > \delta\}$$

$$\cup_{t=n}^{\infty} \{ |\bar{y}_t^* - f(x^*)| > 2\delta \} \subset \left\{ \bigcup_{t=n}^{\infty} \{ |\bar{y}_t^* - f(x_0^t)| > \delta \} \right\} \bigcup \left\{ \bigcup_{t=n}^{\infty} \{ |f(x_0^t) - f(x^*)| > \delta \} \right\}.$$

From D.1, we get,

$$\lim_{n \to \infty} \mathbb{P}[\bigcup_{t=n}^{\infty} \{ |\bar{y}_t^* - f(x_0^t)| > \delta \}] = 0$$

From D.2, we get,

$$\lim_{n \to \infty} \mathbb{P}[\bigcup_{t=n}^{\infty} \{ |f(x_0^t) - f(x^*)| > \delta \}] = 0$$

Therefore,

$$\begin{split} &\lim_{n\to\infty} \mathbb{P}[\cup_{t=n}^{\infty}\{|\bar{y}_t^* - f(x^*)| > 2\delta\}] < \lim_{n\to\infty} \mathbb{P}[\cup_{t=n}^{\infty}\{|\bar{y}_t^* - f(x_0^t)| > \delta\}] + \lim_{n\to\infty} \mathbb{P}[\cup_{t=n}^{\infty}\{|f(x_0^t) - f(x^*)| > \delta\}] = 0. \end{split}$$
 It follows that $\bar{y}_t^* - f(x^*) \to 0$ w.p.1 as $t \to \infty$.