A Georgi-Machacek Interpretation of the Associate Production of a Neutral Scalar with Mass around 151 GeV

François Richard¹

Université Paris-Saclay, CNRS/IN2P3, IJCLab2, 91405 Orsay, France

Ongoing work presented at the ILC Workshop on Potential Experiments (ILCX2021), october 2021

Abstract: Following an investigation of several indications for new physics from LHC data, an extended version of the Georgi-Machacek (GM) model was elaborated in a previous publication. This framework is used here to interpret the findings of Crivellin et al., which were obtained by combining the 2 photon mass spectrum from ATLAS and CMS, adding extra conditions, the most efficient one being the presence of >90 GeV missing transverse energy. The claim is a \sim 5 s.d. excess at 151 GeV. The GM models naturally explains this as coming from the cascade A(400)->H(151)Z, where H(151) is an **isosinglet** predicted by this model and where the accompanying signal comes from the decay of a Z boson, in particular in neutrino pairs. A precise estimate of the branching ratio BR(H->2 γ) is computed, taking into account the loops due to the charged scalars of GM. Consequences of these findings are explored for what concerns future searches at HL-LHC. A spectacular occurrence of signals is predicted at an e+e- collider operating up to 1 TeV, an energy sufficient to cover the whole scenario.

Introduction

In my interpretation of the various LHC indications [1] within the Georgi Machacek model, GM, there was an essential missing element: an isosinglet H, partner of h(125), as predicted within this model.

Since then, a new scalar has been convincingly observed with a mass of 151 GeV in its two photons decay mode [2]. This signal was not apparent in the genuine spectra but was obtained by requiring additional features like transverse missing energy, presence of two additional jets, leptons, b jets.

¹ richard@lal.in2p3.fr

² Laboratoire de Physique des 2 Infinis Irène Joliot-Curie

This analysis combines ATLAS and CMS data. This is a "premiere" since this work, performed outside the two official collaborations, includes the integrated luminosities recorded by both experiment at 13 TeV.

The search of [2] originates from a detailed analysis of LHC data [3], which revealed various **topological excesses** comprising same sign leptons, leptons + b jets etc... These were interpreted as coming from cascades in which a heavy scalar decays into a lighter one with a mass of order 150 GeV. This prediction constitutes a strong point for this result, which does not suffer from the "look elsewhere" syndrome and can therefore claim a global evidence, at the **4.8 s.d. level, the highest so far observed at LHC, excluding the SM h(125).** Figure 1 summarizes this result where one also observes an additional \sim 2 s.d. contribution from the Z γ channel.

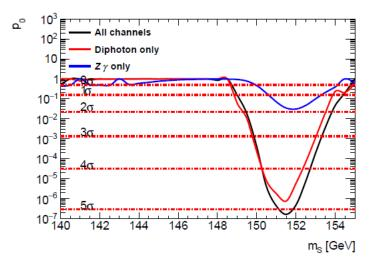
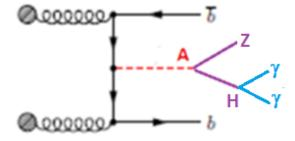


Figure 1: Combined local p-value as a function of the scalar mass from [2]

The question to which the present note attempts to answer are twofold:

- Is this scalar the isosinglet H predicted by GM?
- Is it produced through the cascade predicted by this model A(400)->HZ?

Recall that in [1] the main conclusion was that there are two heavy scalar candidates. One, a CP-even neutral scalar of a fiveplet, **H5(660)**, identified in the ZZ mode selecting four leptons and, as expected, observed in the VBF mode. Another one, CP-odd neutral of a triplet, **A(400)**, identified in top pairs, tau pairs and Zh(125), the two latter being accompanied by b-jets. The Zh mode, which justifies the CP-odd interpretation, is most clearly seen by requesting an additional b-jet. A natural expectation is the process A->ZH(151) which would constitute a perfect candidate to explain the findings of [2]. The following picture summarizes this interpretation:



Recall the observation of ATLAS: A(400)bb->h(125)+Z+b-tag, with a cross section of a few 100 fb. GM predicts that A(400)->H(151)+Z should be enhanced by a factor ~20 with respect to h(125)Z as shown

in the following table from [1]. Noticeable is the predicted deviation from the SM for the coupling h(125)bb. This aspect belongs to section V.

Туре	coupling/SM	$s\alpha$ =-0.15 sH=0.5		
h(125)WW/ZZ	cαcH- 1.63sαsH	0.99		
H(151)WW/ZZ	sαcH+1.63cαsH	0.68		
h(125)tt,bb	cα/cH	1.14		
H(151)tt,bb	sα/cH	0.17		
Zh(125)A	1.63(sαcH+0.6cαsH)	0.28		
ZH(151)A	1.63(cαcH- 0.6sαsH)	1.48		
Wh(125)H3+	1.63(sαcH+0.6cαsH)	0.28		
WH(151)H3+	1.63(cαcH- 0.6sαsH)	1.48		

The table predicts that the WW coupling to H(151) is reduced with respect to the SM, meaning that H should have a narrow total width, ~6 MeV.

Furthermore the main decay modes of H(151) are ZZ with BR $^{\sim}$ 10% and WW with BR $^{\sim}$ 90% and almost negligible into bb and $\tau\tau$, as expressed in the same table. The coupling to tt being also suppressed, the gg production cross section is 50 times smaller than for h(125), hence not observable in the standard ZZ and WW analyses performed at LHC.

This low mass for H allows fulfilling **the unitary constraints** of GM as will be argued in section II, while this would not be the case for heavier scalars. One therefore concludes that H(151) fulfils the criteria to be identified as the missing neutral isosinglet of the GM model.

H(151)-> $\gamma\gamma$ receives a contribution from the standard WW exchange with almost no cancelling contribution from the top pair exchange. It also receives substantial extra contributions from the charged scalar triplets and 5-plets of the GM sector as explained in the Appendix which predicts BR(**H(151)->** $\gamma\gamma$)~0.2%.

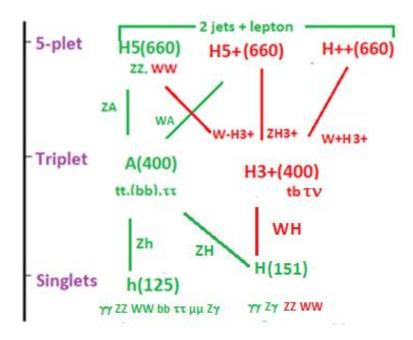
Recall that A->h(125)Z has been observed by requiring a spectator b-jet, a trick which also applies to H(151) to further reduce the background.

For what concerns future e+e- colliders, the process e+e- ->ZH(151) is produced with half the cross section of a genuine SM Higgs and is fully accessible at ECM=250 GeV, a centre of mass energy provided by all projects under study, which could therefore act as factories for the two scalars h(125) and H(151).

Section I Quantitative interpretation of the 151 GeV signal

In [1], the following diagram was summarizing the particle content of the GM models and the transitions expected between 5-plets and 3-plets and 3-plets and singlets. In this work, I will identify

the scalar found in [2] with the missing singlet H. In green are shown identified particles and processes.



An obvious comment is the absence of charged Higgs indications, which I will interpret in section III.

Section I.1 Branching ratios of H(151)

With the exception of the decay into 2γ and $Z\gamma$, rates are calculable, once the masses are fixed, in terms of two parameters:

- The mixing angle α between h and H which needs to be small to preserve h SM properties
- A mixing angle θ H which fixes the vacuum expectation of the triplets

These two parameters were chosen as $\sin\alpha$ =-0.15 and $\sin\theta$ H =0.5 in [1].

An extra input was needed in [1] to explain the fermionic couplings observed for the decays of A(400). I therefore have added two new ingredients:

- An extra doublet, to allow the usual flexibility on fermion couplings, well known from MSSM
- The concept of Aligned-Two-Higgs-Doublet-Scheme [4] mechanism **A2HDS**, which allows to vary separately the couplings for top, bottom and τ .

In [4] it becomes possible to adjust separately these couplings by factors called ζf . This new scheme is called EGM, for Extended Georgi Machacek model.

The boson H decays primarily into WW and ZZ as shown in the table below. This is due to the low mixing angle between h and H.

Solution	Γ Htot MeV	BR(WW) %	BR(ZZ) %	BR(bb) %	BR(ττ) %	BR(γγ) %	BR(gg) %
I	6	89	10	0.4	0.046	0.3	0.2

Note the large BR(H->2 γ) which comes from an absence of cancellation of the WW by the top contribution. In the Appendix the charged scalar loop contributions are estimated and found to decrease BR($\gamma\gamma$) to 0.2%.

Section I.2 Branching ratios of A(400)

In the present interpretation, one assumes that A(400) cascades into ZH(151) accompanied by two spectator b-jets. The spectator Z produces events with missing transverse energy, ETmiss, best observed in [2], from decays into neutrinos in 20% of the cases. To reproduce the rates seen at LHC, one can adjust the three following parameters from EGM: ζt , ζb and $\zeta \tau$. This is summarized in the picture below:

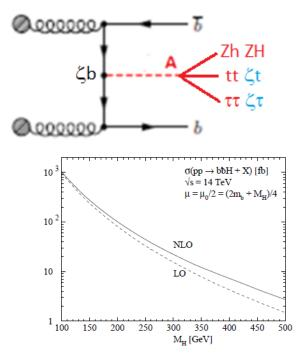


Figure 2: Cross section at LHC for the production of a SM Higgs boson associated to a pair b̄δ from [5].

Channel	Cross sec. [fb]	Obs. lim.	Exp. lim.
$S(\gamma \gamma)$	4.1 ± 2.6	9.0	5.4
$S(\gamma \gamma) + E_{miss}^{T} > 90 \text{ GeV}$	0.42 ± 0.13	0.65	0.22
$S(\gamma\gamma) + V \rightarrow jj$	0.28 ± 0.28	0.80	0.57
$S(\gamma\gamma) + b$ -jets	0.08 ± 0.08	0.22	0.16
$S(\ell\ell\gamma) + V \rightarrow \ell\nu \text{ or } \ell\ell$	1.3 ± 0.7	2.8	1.7
$S(b\overline{b}) + 150 < E_{miss}^{T} < 250 \text{ GeV}$	0.90 ± 0.79	2.2	1.6
$S(4\ell)$	0 ± 0.15	0.28	0.33

TABLE I: Extracted cross sections in fb for each final state considered here (see main text for details). The observed and expected limits on fiducial cross-section at 95% confidence level are also provided. For the second and the last category total cross sections are quoted while for the associate production channels fiducial ones are given. The $S \to 4\ell$ is not included in the fit but rather given as a constraint.

The previous table summarizes the results from [2].

The production process [5] depends on $\zeta \mathbf{b}$: $\sigma(gg\text{->Abb})=10(\zeta b)^2$ fb. The two dominant BR of A are H(151)Z and tt. The width $\Gamma(A\text{->tt})$ depends on $\zeta \mathbf{t}$, which is taken as 0.7 to reproduce the cross section of gg->A->tt measured by CMS.

ГАtot GeV	BR(HZ) %	BR(hZ) %	BR(tt) %	ζt	BR(ττ) %	ζτ	BR(bb) %	ζb	σAbb fb	σ(H->2γ) fb
31	62	12	19.5	0.7	1.3	22	5.3	17 (≤10 from 4ℓ)	3000 (≤1000 fb from 4€)	4.1±2.6

 ζ **b** can be adjusted to reproduce the two main observations: the two photon signal cross section, 4.1±2.6 fb, and the stringent upper limit on the four lepton search which leads to $\sigma(4\ell)$ ≤0.28 fb.

From $\sigma(H\rightarrow2\gamma)$ one deduces that $\sigma Abb^{\sim}3000$ fb, hence $\zeta b=17$, in agreement with [1]. Taking the 4ℓ upper limit one finds $\sigma Abb\leq1000$ fb, hence $\sigma(H\rightarrow2\gamma)\leq1.4$ fb, which is barely compatible with the measurement from [2] 4.1 ± 2.6 fb. Applying ETMiss>90 GeV, [2] measures 0.42 ± 0.13 fb, that is $\sim10\%$ of the total cross section 4.1 fb. Given that BR(Z->invis)=20%, this corresponds to a $\sim50\%$ efficiency. This efficiency is qualitatively understood given the large pZ*=157 GeV for the decay A(400)->H(151)Z but the corresponding cross section appears incompatible with upper limit deduced from the four lepton limit.

From this tension, and following [2], one tends to deduce that the GM prediction for BR(H->2 γ) is too small by a factor ~3, implying that there could be extra loop terms. This result does not come as a surprise since the GM model alone cannot be the whole story. Various U.V. completions of this phenomenology have been proposed, which naturally encompass scalar triplets [16]. They presumably could provide the additional contributions needed to match the LHC data.

In the following, I will assume that σAbb≤1000 fb, as deduced from the 4ℓ limit.

Section I.3 ZWW and WWW final states originating from A(400)

These states are produced in the process A->ZH, which has a cross section BR(A->HZ) σ Abb≤600 fb. This process produces in ~90% of the cases a ZWW final state. This state is often accompanied by visible b-jet and in the analysis presented in section IV, there is a veto against b-jets, meaning that a large fraction of these events is lost. This is not the case for the Higgsstrahlung process $q\bar{q}$ ->ZH(151), which has a smaller cross section, ~200 fb.

The process $q\bar{q}$ ->WH(151) has a larger cross section, ~450 fb, which is close to the SM cross section. I shall come back to this in section IV.

Cascades like H5->AZ and H5+ -> AW+ will produce even more exotic topologies like ZZWW and ZWWW, which have so far not been reconstructed. The production cross section for H5 is about 250 fb and the branching ratio in AZ ~50%, meaning that this sort of cascade contribution is not entirely negligible.

Section II Unitary constraints

In this section, I will indicate how the GM model allows constraining the mass of H(151). As already mentioned in [1], unitarity arguments allow to put stringent upper limits on the masses of the 5-plets and triplets m5 and m3. Here I will show that, knowing m5 and m3, it is possible to predict a narrow interval on the mass of the singlet H.

In the appendix are given the detailed formulae for this derivation, in the convention of [14]. The main equation needed for this derivation reads:

$8(3\lambda 3+2\lambda 4)v^2\chi=m5^2+2(mH^2\cos\alpha^2+mh^2\sin\alpha^2)-3\cos\theta H^2m3^2$

where v=246 GeV and where m3 and m5 are deduced from LHC indications, m5=660±20 GeV and m3=420±20 GeV.

Note that this equation is independent of the two other parameters, M1 and M2, which enter in the GM scalar potential (see Appendix).

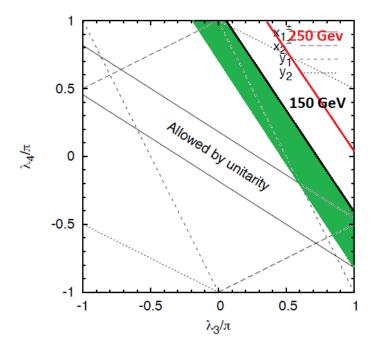


Figure 3 : Regions allowed by unitarity for the couplings $\lambda 3/\pi$ and $\lambda 4/\pi$ of the GM potential. The thick black line corresponds to the 150 GeV solution for an isosinglet, the red one to mH=250 GeV. The green area gives the lower part of the uncertainty on the GM parameters.

From this equation, one can draw in the plane $\lambda 3/\pi$ and $\lambda 4/\pi$, straight lines for each value of mH. Figure 3 shows that the line mH=150 GeV is compatible, within errors, to the unitarity band, while, for instance, the line 250 GeV is excluded by this criterion. This result shows that the allowed domain for mH is relatively narrow, which comforts our interpretation of H as a valid **isosinglet** candidate.

Note also that the preferred values for $\lambda 3/\pi$ is positive and between 1/2 and 4/5, the later limit comes from unitarity. $\lambda 4/\pi$ should be negative and above the unitarity limit -16/25.

Note also that this method does not allow to set a limit against mH<150 GeV, for instance against the CMS 96 GeV candidate.

A similar strategy can be followed for $\lambda 2$ and $\lambda 5$, which, after eliminating the parameter M1, reads:

$4\lambda 2-\lambda 5 = \sin 2\alpha (mH^2-mh^2)/2\sqrt{3}v\chi v\phi + 2m^23/v^2$

Together with the combination of LHC results on h->2 γ , which gives $\kappa\gamma$ =1.11+0.10-0.09 (PDG 2020), one sees that it is already possible to have a precise determination of λ 2 and λ 5.

A full derivation of the parameters of the GM potential is given in the Appendix, which allows computing BR(H-> 2γ).

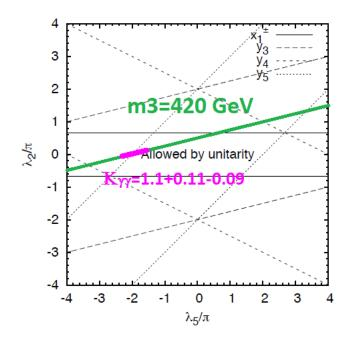


Figure 4 : Area allowed by unitarity for the couplings $\lambda 2/\pi$ and $\lambda 5/\pi$ of the GM potential. The green line corresponds to an estimate deduced from the LHC indications. The magenta line gives the region allowed by the LHC measurements of h(125)->2 γ .

In conclusion, this analysis comforts the interpretation of H(151) as a GM isosinglet.

Section III Expectations for LHC

What else can be expected after this interpretation of the 151 GeV scalar as a GM singlet?

III.1 Immediate consequences

One can try to use this interpretation to further improve the analysis presented in [2]. The large production cross section of A(400)bb seems to offer various additional opportunities. In particular, one can:

- Require in all cases the presence of b-jets and see if the ratio signal/background is improved
- Require that events with leptons or 2 jets be compatible with the Z boson mass and then reconstruct the A(400) mass

These selections have an obvious cost in efficiency but their effects could provide a useful check of the GM interpretation.

III.2 WWW and ZWW channels

ATLAS and CMS have searched for processes like ZWW and WWW. In the SM, the WWW process receives a contribution from h(125) which can decay into WW. The presence of H(151) should add a contribution of ~400 fb, not at all negligible in comparison the expected SM cross section ~500 fb.

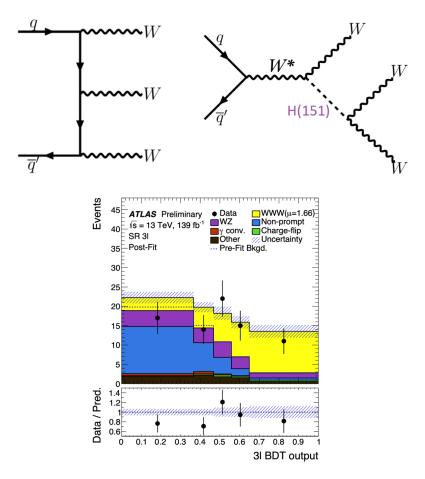


Figure 5: Results showing, in yellow, the estimated contribution of the WWW given by ATLAS vs. the BDT output for the 3 leptons final states.

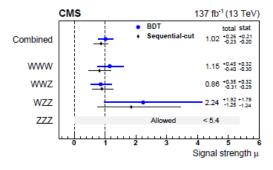
Recently ATLAS [6], using a BDT selection process, has measured the following cross section:

$$\sigma(pp \rightarrow WWW) = 850 \pm 100 \text{ (stat.)} \pm 80 \text{ (syst.)} \text{ fb.}$$

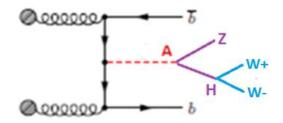
with a 2.4 s.d. excess (μ =1.66), compatible with the GM prediction.

The cleanest channel for this analysis is the 3 leptons channel shown in figure 5.

In the analysis performed by CMS [7], no excess in WWW is reported, noting however that errors are such that the results of the two experiments are not incompatible.



When one considers the ZWW final state, the Higgstrahlung process is smaller, ~200 fb, but one also expects a contribution from:



with a cross section ≤500 fb (assuming the four lepton upper limit as discussed in section I). This channel, when accompanied by two b-quark jets, is vetoed in ATLAS and CMS analyses in order to reduce the top contamination. It is however likely that such a veto cannot be effective enough to reduce by much more than 50% this contribution.

From this, I tend to conclude that there is some tension with CMS for both channels, worrying but not allowing yet a definite conclusion. One should also not forget that a BDT method takes into account some features, which may quite distinct from SM distributions when H(151) gives a substantial contribution.

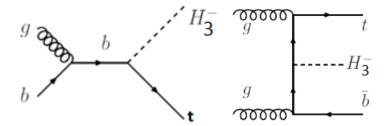
A suggestion would be to try a ZWW analysis requesting the presence of a b-quark jet.

Remark: H5, H5+, which can decay into AZ and AW, give small extra contributions, which can be neglected at the present level of this analysis. Bearing in mind that H(151) mostly decays into WW, these contributions will feed into the 4-boson final states, perhaps detectable in the future.

In conclusion, the presence of H(151) should reflect into the WWW and ZWW final states, which offers important prospects for an independent approach of these GM searches.

III.3 Search for H3+

As mentioned in the introduction, it is intriguing that searches for a charged Higgs have been sterile so far. In an MSSM scenario, these particles have been searched in the tb and τv modes. There are two mechanisms to produce a single H3+:



Within GM, H3+ can decay into H(151)W+, therefore going mainly into WWW accompanied by a top and a b, which allows a clear distinction from the MSSM case.

Taking into account the ζt and ζb parameters defined in section I, the cross sections are small, which reflects the need to produce a spectator top quark: ~100 fb for the first process, 60 fb for the second one. These modest values and a dominant decay mode of H3+ into WWW, could explain the absence of evidence in present searches, where only tb and τv final states were considered.

III.4 Searches for H5+ and H5++

The scalars of the 5-plet are produced through the VBF mechanism. The absence of signal in like-sign W [8], which seems to eliminate the present scenario, is easily interpreted given that:

- sinθH=1 was assumed by [8], meaning that the cross section should be divided by four for sinθH=0.5
- $sin\theta H=1$ also implies that the decays are 100% into ZW+ and W+W+, while for $sin\theta H=0.5$ ZH3+,W+A and H3+W+ contribute to about 50% of the BR.

meaning that the cross sections that were assumed for H5++ and H5+ need to be divided by almost an order of magnitude, therefore implying that the present scenario is not yet covered by these CMS searches.

III.5 Topological excesses

At LHC, Abb->ZH(151)bb has a large cross section, ≤600 fb. While exclusive reconstruction may look rather challenging (but perhaps not impossible), one can identify the presence of this channel using various **topological selections**: like-sign leptons, multi leptons, missing transverse energy and b jets as was done in [3]. Note that **b jets** can come from Z decays but also from the **production mechanism** itself.

Selection	Best-fit β_g^2	Significance
ATLAS Run 1 SS $\ell\ell$ and $\ell\ell\ell$ + b -jets	6.51 ± 2.99	2.37σ
ATLAS Run 1 OS $e\mu$ + b -jets	4.09 ± 1.37	2.99σ
CMS Run 2 SS $e\mu$, $\mu\mu$ and $\ell\ell\ell$ + b-jets	1.41 ± 0.80	1.75σ
CMS Run 2 OS $e\mu$	2.79 ± 0.52	5.45σ
${\rm CMS} {\rm Run} 2 \ell\ell\ell + E_{\rm T}^{\rm miss} (WZ)$	9.70 ± 3.88	2.36σ
ATLAS Run 2 SS $\ell\ell$ and $\ell\ell\ell$ + b -jets	2.22 ± 1.19	2.01σ
ATLAS Run 2 OS $e\mu + b$ -jets	5.42 ± 1.28	4.06σ
ATLAS Run 2 $\ell\ell\ell + E_{\mathrm{T}}^{\mathrm{miss}}$ (WZ)	9.05 ± 3.35	2.52σ
Combination	2.92 ± 0.35	8.04σ

The simplidied model seems to describe the discrepancies in different corners of the phase-space with large differences in cross-sections, eg, OS and SS di-leptons

To this contribution, one should add the cascades between the 5-plet and triplet, which correspond to smaller, but not negligible contributions.

To conclude, a very plausible interpretation of the various anomalies recorded by [3] is provided by the present GM scenario, which needs to be worked out in detail and compared to above table for a full confirmation.

Section IV Expectations at lepton colliders

IV.1 Annihilation process

Figure 6 shows the cross sections expected for the SM Higgs boson and the two lowest mass scalars indicated by LHC data. It is remarkable that the H(151)Z cross section is similar to the SM cross section while it is suppressed by a factor 50 at LHC.

In the three cases, given the high rates, it will be possible to achieve "exquisite" accuracies on the parameters of these scalars, as for h(125): for the **total width**, the **invisible width**, the **couplings to vector bosons and fermions.**

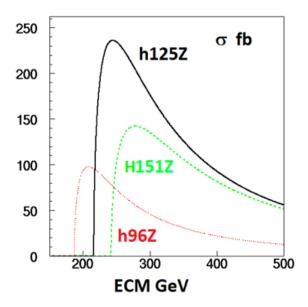


Figure 6: Predicted e+e- cross sections in fb vs. the centre of mass energy ECM for the SM Higgs, the isosinglet H(151) and the scalar h(96) indicated by CMS and LEP2 data.

Interference effects between h(125) and H(150) should exist but be easy to control since the dominant final states are different: bb for h(125), WW for H(151).

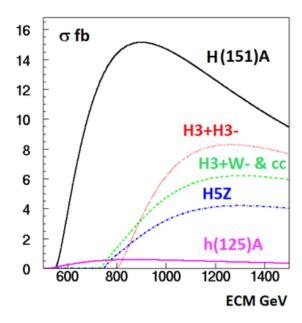
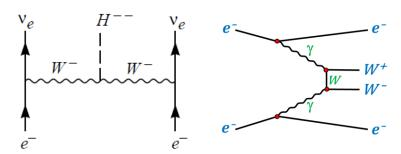


Figure 7: Predicted e+e- cross sections vs. ECM for the various processes expected within the GM model.

Figure 7 shows the cross sections expected for the heavier scalars. These cross sections are much lower, meaning a challenge for future e+e- colliders. On top of that, final states are much more complex and also challenge the detectors for a full solid angle coverage, in particular for b-tagging, up to now a weakness of most solenoidal systems built so far. A full study, with realistic simulations

of the various channels and a careful evaluation of efficiencies and backgrounds is therefore highly desirable to evaluate the performances of the various detectors on the market.

IV.2 Case for an e-e- collider



The process $e+e \rightarrow H++ H--$ requires reaching ~1.5 TeV. An alternate is to consider VBF single H--production at 1 TeV, the process shown above:

- One of the largest backgrounds, shown above, is easily removed by appropriate cuts, e.g. by requiring a large missing transverse momentum of the final state and no spectator e+/e-[9]
- The decay mode H--(660)->H3-(400)W- with H3-->tb, is easily separated from most backgrounds using b-tagging and applying a multijet selection

Furthermore:

- $\mathcal{L}e-e^{-70}$ % $\mathcal{L}e+e-$ seems feasible [10]
- The cross section for this process reaches 3.5 fb at 1 TeV for $\sin\theta H=0.5$
- With polarized beams, 80% for e-, one can achieve a luminosity gain 1.8² for the W-W-luminosity, hence a cross section above 10 fb
- Switching from e+e- to e-e- will require changing polarity of many magnets, which seems manageable if anticipated
- An ERL scheme [11] seems feasible

V Precision measurements

SM couplings of h(125) are modified within the GM model as shown by the table of couplings given in the introduction. At LHC, where the total width cannot be measured, precision accuracies need to be taken with a grain of salt. Nevertheless, it is fair to say that the retained solution significantly differs from the SM predictions and offer good prospects for HL-LHC. A prominent example is the hbb coupling.

On top of tree level effects, there are loop effects as described, for instance, in [12], which gives the two examples of hy γ and hZZ.

In the Appendix, the loop contributions from GM charged Higgs to h(125)->2 γ are given and it is shown that one can easily generate effects at the 10% level since the SM process itself is at the loop level. Less trivial will be the case of hZZ, but in this case the measurement from e+e- factories is at the few per mill level.

Section VI Prospects

The GM interpretation obviously offers a promising harvest of discoveries for HL-LHC. Is there more to it? An answer to this question is most probably YES. Recall that in [1] it was shown that the fermion couplings to A(400) were requesting an additional doublet, implying additional charged scalar H2+, neutral scalar H2 and pseudoscalar A2, where the index 2 refers to a doublet component. This brings more complexity in the definition of the GM potential and requires an input from theory to define rigorously this extended model. The physical states are presumably mixing between the doublet and the triplet component of GM. In particular, as was done in section II, one can hope to use **unitarity** to constrain the masses of these new scalars. Naively, one can think since that A3 and A2 should mix to produce the right pattern for fermions of A(400), their masses should lie nearby.

The experimental status and interpretation of h(96) still need to be clarified. Is it simply an additional isosinglet which, in particular, is expected to mix with h(125)? Or a Radion [13]? How can we distinguish between the two hypotheses?

Finally, one may wonder why Nature has been so generous to add this large family of scalars to the abundant family of fermions. Since the fermionic sector is, by itself, unable to explain the primordial **electroweak transition and the baryogenesis process**, one is tempted to attribute to these scalars this mission. In particular measuring **CP violation** in this sector will be a capital but difficult mission ascribed to e+e- colliders.

Summary and conclusion

A **consistent interpretation** of the 151 GeV candidate found by [2] is provided within an extended GM framework. More than the actual statistical significance of this signal, always disputable, this mere fact contributes to increase our confidence in this finding. A simple cascade mechanism, A->HZ, is proposed to explain the findings of [2], without arbitrarily introducing extra invisible particles.

The present interpretation reconciles the **topological approach** [3] and the **spectroscopic approach** [1], providing a reliable consolidation of the various **evidences for BSM physics at LHC** discussed in these three references.

Together with the other indications of a CP-odd scalar A(400) and of a CP even scalar H5(660), this new evidence provides the isosinglet component of the **GM spectrum**, called here H(151). Given its low mass, it opens a wide range of new opportunities, which will be exploited at HL-LHC or, even before, with Run3 and/or by combining the Run2 data of the two collaborations as was done in [2].

From LHC experiments one expects a full confirmation of H(151), A(400), H5(660) and, possibly, S(96) and an exploration of WWW and ZWW final states and even more complex multi-boson final states.

Needless to repeat that an e+e- machine reaching 1 TeV will provide an ideal tool to investigate this new zoology and achieve very precise measurements of the parameters of these particles and their CPV properties. The doubly charged boson H5- - predicted by GM can be singly produced with a 1 TeV collider operating in the e-e- mode with a luminosity similar to that of e+e-.

There are **demanding** extra **requirements on detectors**, calling for an almost perfect solid angle coverage, indispensable for efficiently reconstructing events with **up to 10 jets**, in clear distinction to

what is presently achievable for a Higgs factory. This coverage includes b-quark identification and appears very challenging.

An important input from this work are the parameters of the **complex scalar GM potential.** The present solution appears to satisfy the **unitarity constraints** in a non-trivial way, which would not be the case if the H particle had been heavier, say with a mass above 250 GeV. Using the process h(125)->2 γ measured at LHC, it is shown that even with the present accuracy, one can already tightly constraint some parameters of the Higgs potential. It is shown that a precise measurement of BR(H->2 γ), provided by LHC, gives indirectly access to the loop contributions coming from the charged scalars of GM and, eventually, other BSM contributions.

More generally, precision measurement will also play a critical role in providing the final assessment of the GM interpretation. As an example, this analysis predicts a ~15% deviations on the h(125)bb coupling, already observable at HL-LHC.

If such GM indications are confirmed, the **international initiatives** towards future e+e- colliders should be greatly boosted toward using the linear collider approach to reach an appropriate centre of mass energy.

Acknowledgements: I am grateful to my colleagues from IJCLab M. Davier, A. Falkowski, R. Poeschl, D. Zerwas and Z. Zhang for kindly encouraging this work. I also thank G. Moultaka from Université de Montpellier L2C, for providing his expertise on the Georgi-Machacek model.

References:

[1]Global interpretation of LHC indications within the Georgi-Machacek Higgs model, Talk presented at the International Workshop on Future Linear Colliders (LCWS2021), 15-18 March 2021. C21-03-15.1

François Richard (IJCLab, Orsay)(Mar 22, 2021) Contribution to: LCWS 2021

e-Print: 2103.12639

[2]Accumulating Evidence for the Associate Production of a Neutral Scalar with Mass around 151 GeV Andreas Crivellin (Zurich U. and PSI, Villigen and CERN), Yaquan Fang (Beijing, Inst. High Energy Phys. and Beijing, GUCAS), Oliver Fischer (Liverpool U.), Abhaya Kumar (U. Witwatersrand, Johannesburg, Sch. Phys.), Mukesh Kumar (U. Witwatersrand, Johannesburg, Sch. Phys.)et al. (Sep 6, 2021) e-Print: 2109.02650

[3]Stefan Buddenbrock (U. Witwatersrand, Johannesburg, Sch. Phys.), Alan S. Cornell (Witwatersrand U.), Yaquan Fang (Beijing, Inst. High Energy Phys.), Abdualazem Fadol Mohammed (Witwatersrand U. and Beijing, Inst. High Energy Phys. and Beijing, GUCAS), Mukesh Kumar (Witwatersrand U.) et al. (Jan 16, 2019)

Published in: JHEP 10 (2019) 157

e-Print: <u>1901.05300</u>

[4]Antonio Pich (Valencia U. and Valencia U., IFIC), Paula Tuzon(Valencia U. and Valencia U., IFIC)

(Aug, 2009)

Published in: Phys.Rev.D 80 (2009) 091702

e-Print: 0908.1554

[5]The Anatomy of electro-weak symmetry breaking. I: The Higgs boson in the standard model

Abdelhak Djouadi (Montpellier U. and Orsay, LPT) (Mar, 2005)

Published in: Phys.Rept. 457 (2008) 1-216

e-Print: <u>hep-ph/0503172</u>

[6]Observation of WWW production in pp collisions at sqrt(s)=13 TeV with the ATLAS detector

ATLAS Collaboration

ATLAS-CONF-2021-039 (25 Aug 2021)

[7]Observation of the Production of Three Massive Gauge Bosons at sqrt {s}=13 TeV

CMS Collaboration

Albert M Sirunyan (Yerevan Phys. Inst.) et al. (Jun 19, 2020)

Published in: Phys.Rev.Lett. 125 (2020) 15, 151802

e-Print: 2006.11191

[8]Search for charged Higgs bosons produced in vector boson fusion processes and decaying into

vector boson pairs in proton–proton collisions at sqrt{s} = 13TeV

CMS Collaboration

Albert M Sirunyan (Yerevan Phys. Inst.) et al. (Apr 10, 2021)

Published in: Eur.Phys.J.C 81 (2021) 8, 723

e-Print: 2104.04762

[9]Production of weak bosons and Higgs bosons in e- e- collisions

Vernon D. Barger (Wisconsin U., Madison), John F. Beacom (Wisconsin U., Madison), King-man

Cheung(Northwestern U.), Tao Han (UC, Davis) (Apr, 1994)

Published in: Phys.Rev.D 50 (1994) 6704-6712

e-Print: hep-ph/9404335

[10]Potential BSM searches in e-e- collisions at ILC

A. Drutskoy (LPI, Moscow)

ILC Workshop on Potential Experiments (ILCX 2021) October 26-29, 2021

https://agenda.linearcollider.org/event/9211/contributions/49249/

[11]A high luminosity superconducting twin $e+e-e^++e^-$ linear collider with energy recovery

V.I. Telnov (Novosibirsk, IYF and Novosibirsk State U.) (May 23, 2021)

Contribution to: LCWS 2021

e-Print: *2105.11015*

[12]Probing extended scalar sectors with precision $e+^{+}+e^{-}-^{-}\rightarrow Zh$ and Higgs diphoton studies Michael J. Ramsey-Musolf (Tsung-Dao Lee Inst., Shanghai and Shanghai Jiaotong U. and Shanghai Jiao Tong U. and SKLPPC, Shanghai and KLPAC, Shanghai and Massachusetts U., Amherst and Caltech, Kellogg Lab), Jiang-Hao Yu (Beijing, Inst. Theor. Phys. and Beijing, GUCAS and Peking U., CHEP and HIAS, UCAS, Hangzhou and ICTP-AP, Beijing), Jia Zhou (Massachusetts U., Amherst)

(Apr 21, 2021) Published in: JHEP 10 (2021) 155

e-Print: 2104.10709

[13]Search for a light radion at HL-LHC and ILC250

Francois Richard (Orsay, LAL)(Dec 18, 2017)

e-Print: <u>1712.06410</u>

[14]The decoupling limit in the Georgi-Machacek model

Katy Hartling(Ottawa Carleton Inst. Phys.), Kunal Kumar(Ottawa Carleton Inst. Phys.), Heather E.

Logan(Ottawa Carleton Inst. Phys.)(Apr 9, 2014)

Published in: Phys.Rev.D 90 (2014) 1, 015007

e-Print: 1404.2640

[15]Scalar decays to $\gamma\gamma$ gamma $\gamma\gamma$, $Z\gamma Z$ gamma $Z\gamma$, and $W\gamma W$ gamma $W\gamma$ in the Georgi-Machacek model

Celine Degrande(CERN), Katy Hartling (Ottawa Carleton Inst. Phys.), Heather E. Logan (Ottawa Carleton Inst. Phys.) (Aug 29, 2017)

Published in: Phys.Rev.D 96 (2017) 7, 075013, Phys.Rev.D 98 (2018) 1, 019901 (erratum)

Print: 1708.08753 [hep-ph]

[16]A UV Complete Compositeness Scenario: LHC Constraints Meet The Lattice

Luigi Del Debbio (Edinburgh U.), Christoph Englert (Glasgow U.), Roman Zwicky (Edinburgh U.)(Mar

17, 2017) Published in: JHEP 08 (2017) 142

e-Print: 1703.06064

APPENDIX

Since the conventions used for the GM model greatly vary from author to author, I will recall below the ones used in the present analysis and derive some results deduced from the various LHC indications.

Defining [14] the following doublet and the two triplets of GM:

$$\Phi = \begin{pmatrix} \phi^{0*} & \phi^{+} \\ -\phi^{+*} & \phi^{0} \end{pmatrix},
X = \begin{pmatrix} \chi^{0*} & \xi^{+} & \chi^{++} \\ -\chi^{+*} & \xi^{0} & \chi^{+} \\ \chi^{++*} & -\xi^{+*} & \chi^{0} \end{pmatrix}$$

One writes the potential:

$$\begin{split} V(\Phi,X) &= \frac{\mu_2^2}{2} \mathrm{Tr}(\Phi^\dagger \Phi) + \frac{\mu_3^2}{2} \mathrm{Tr}(X^\dagger X) + \lambda_1 [\mathrm{Tr}(\Phi^\dagger \Phi)]^2 + \lambda_2 \mathrm{Tr}(\Phi^\dagger \Phi) \mathrm{Tr}(X^\dagger X) \\ &+ \lambda_3 \mathrm{Tr}(X^\dagger X X^\dagger X) + \lambda_4 [\mathrm{Tr}(X^\dagger X)]^2 - \lambda_5 \mathrm{Tr}(\Phi^\dagger \tau^a \Phi \tau^b) \mathrm{Tr}(X^\dagger t^a X t^b) \\ &- M_1 \mathrm{Tr}(\Phi^\dagger \tau^a \Phi \tau^b) (UXU^\dagger)_{ab} - M_2 \mathrm{Tr}(X^\dagger t^a X t^b) (UXU^\dagger)_{ab}. \end{split}$$

I have used the following relations:

$$m_5^2 = \frac{M_1}{4v_\chi} v_\phi^2 + 12M_2 v_\chi + \frac{3}{2} \lambda_5 v_\phi^2 + 8\lambda_3 v_\chi^2,$$

$$m_3^2 = \frac{M_1}{4v_\chi} (v_\phi^2 + 8v_\chi^2) + \frac{\lambda_5}{2} (v_\phi^2 + 8v_\chi^2) = \left(\frac{M_1}{4v_\chi} + \frac{\lambda_5}{2}\right) v^2.$$

From LHC, the masses m3 and m5 are determined, with some uncertainties. The CP-odd meson has a mass difficult to ascertain from the ttbar analysis given interferences with the QCD background. Abb->Zhbb, which gives the best evidence, prefers 440 GeV, while other indications cluster at 400 GeV. Tentatively, I assume that m3=420±20 GeV. H5(660) is a wide resonance and, accordingly, I will assume that m5=660±20 GeV.

 $v\phi$ and $v\chi$ are the two vacuum expectations for the doublet and the two triplets, which are related to the SM vacuum expectation: $v^2 = v\phi^2 + 8v\chi^2$. Redundantly one usually defines a mixing angle θH , $\cos\theta H = v\phi/v$, with the following choice in [1]: $\sin\theta H = 0.5$.

There are two singlets, h(125) and H(151) with a mixing angle α . This mixing angle has to be small to avoid altering the properties of the SM h(125). From [1]: $\sin\alpha$ =-0.15 v ϕ =213 GeV v χ =43.5 GeV.

One writes:

$$\begin{split} \mathcal{M}_{11}^2 &= 8\lambda_1 v_{\phi}^2, \\ \mathcal{M}_{12}^2 &= \frac{\sqrt{3}}{2} v_{\phi} \left[-M_1 + 4 \left(2\lambda_2 - \lambda_5 \right) v_{\chi} \right], \\ \mathcal{M}_{22}^2 &= \frac{M_1 v_{\phi}^2}{4 v_{\chi}} - 6M_2 v_{\chi} + 8 \left(\lambda_3 + 3\lambda_4 \right) v_{\chi}^2. \end{split}$$

The mixing angle is fixed by

$$\sin 2\alpha = \frac{2\mathcal{M}_{12}^2}{m_H^2 - m_h^2},$$
$$\cos 2\alpha = \frac{\mathcal{M}_{22}^2 - \mathcal{M}_{11}^2}{m_H^2 - m_k^2},$$

with the masses given by

$$m_{h,H}^2 = \frac{1}{2} \left[\mathcal{M}_{11}^2 + \mathcal{M}_{22}^2 \mp \sqrt{ \left(\mathcal{M}_{11}^2 - \mathcal{M}_{22}^2 \right)^2 + 4 \left(\mathcal{M}_{12}^2 \right)^2} \right].$$

Using above equations, one can eliminate the parameters M1 and M2, writing that:

$4\lambda 2-\lambda 5 = \sin 2\alpha (mH^2-mh^2)/(2\sqrt{3}v\chi v\phi)+2m^23/v^2$

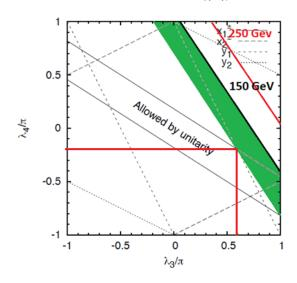


Figure 8: Same as figure 3, showing the retained solution used to compute the GM parameters.

Similarly, one can write:

$8(3\lambda 3+2\lambda 4)v^2\chi=m5^2+2(mH^2\cos\alpha^2+mh^2\sin\alpha^2)-3\cos\theta H^2m3^2$

Knowing the parameters of the second member of these equalities, one can draw straight lines in the planes $\lambda 2/\lambda 5$ and $\lambda 3/\lambda 4$ as was done in the main text. This allows deciding if these parameters fulfil the unitarity requirements defined in [14]. It turns out that they barely do it for $\lambda 3/\lambda 4$, which allows fixing these values in a narrow window.

To determine $\lambda 2/\lambda 5$, one can use the measured value of $\kappa \gamma \gamma$ for the process h-> $\gamma \gamma$ given by a recent PDG averaging of ATLAS and CMS:

$$\kappa\gamma\gamma = 1.11 + 0.11 - 0.09$$

This measurement depends on $\lambda 2/\lambda 5$, through the charged scalar loops of GM as shown from the formulae of reference [15]:

$$C_{H_3^+ H_3^{+*}h} = \frac{1}{\sqrt{3}v^2} \left\{ \sqrt{3}c_\alpha \left[(4\lambda_2 - \lambda_5)v_\phi^3 + 8(8\lambda_1 + \lambda_5)v_\phi v_\chi^2 + 4M_1 v_\phi v_\chi \right] - s_\alpha \left[8(\lambda_3 + 3\lambda_4 + \lambda_5)v_\phi^2 v_\chi + 16(6\lambda_2 + \lambda_5)v_\chi^3 + 4M_1 v_\chi^2 - 6M_2 v_\phi^2 \right] \right\},$$
(B3)

$$C_{H_3^+ H_3^{+*} H} = \frac{1}{\sqrt{3}v^2} \left\{ \sqrt{3} s_\alpha \left[(4\lambda_2 - \lambda_5) v_\phi^3 + 8(8\lambda_1 + \lambda_5) v_\phi v_\chi^2 + 4M_1 v_\phi v_\chi \right] \right\}$$

$$+c_{\alpha} \left[8(\lambda_3 + 3\lambda_4 + \lambda_5) v_{\phi}^2 v_{\chi} + 16(6\lambda_2 + \lambda_5) v_{\chi}^3 + 4M_1 v_{\chi}^2 - 6M_2 v_{\phi}^2 \right] \right\}, \tag{B4}$$

$$C_{H_{\kappa}^{+}H_{\kappa}^{+*}h} = C_{H_{\kappa}^{++}H_{\kappa}^{++*}h} = c_{\alpha} \left[(4\lambda_{2} + \lambda_{5})v_{\phi} \right] - \sqrt{3}s_{\alpha} \left[8(\lambda_{3} + \lambda_{4})v_{\chi} + 2M_{2} \right],$$
 (B5)

$$C_{H_{\epsilon}^{+}H_{\epsilon}^{+*}H} = C_{H_{\epsilon}^{++}H_{\epsilon}^{++*}H} = s_{\alpha} \left[(4\lambda_{2} + \lambda_{5})v_{\phi} \right] + \sqrt{3}c_{\alpha} \left[8(\lambda_{3} + \lambda_{4})v_{\chi} + 2M_{2} \right],$$
 (B6)

From above expressions, one can deduce that the loop contributions mainly depend on $\lambda 5$. To understand why this is so, recall again the expressions:

$$\begin{split} m_5^2 &= \frac{M_1}{4v_\chi} v_\phi^2 + 12 M_2 v_\chi + \frac{3}{2} \lambda_5 v_\phi^2 + 8 \lambda_3 v_\chi^2, \\ m_3^2 &= \frac{M_1}{4v_\chi} (v_\phi^2 + 8 v_\chi^2) + \frac{\lambda_5}{2} (v_\phi^2 + 8 v_\chi^2) = \left(\frac{M_1}{4v_\chi} + \frac{\lambda_5}{2}\right) v^2. \end{split}$$

 $\lambda 1$ is fixed from $\lambda 1 = (MH^2 \sin^2 \alpha + mh^2 \cos^2 \alpha)/8v^2 \phi$, $\lambda 3$ and $\lambda 4$ are chosen in a narrow window to satisfy the unitarity constraints as shown in figure 8. One then finds that M1 and M2 depend primarily on $\lambda 5$. $\lambda 2$ also depends on $\lambda 5$, through:

$4\lambda 2-\lambda 5 = \sin 2\alpha (mH^2-mh^2)/2\sqrt{3}v\chi v\phi + 2m^23/v^2 = 5.76\pm0.56$

In short the loop contributions depend primarily on $\lambda 5$ and figure 9 shows the dependence of BR(H>2 γ) vs this parameter. In detail, the loop from the scalar triplet H3+ adds up to the W loop contribution, while H5+ and H5++ give a cancellation, hence BR(H->2 γ)~0.2% instead of the 0.3% value due to W alone.

The following table summarizes these results, assuming the PDG value $\kappa\gamma\gamma = 1.11+0.11-0.09$, which fixes $\lambda5$:

m3 GeV	m5 GeV	sα	sH	λ1/π	λ2/π	λ5/π	λ3/π	λ4/π	M1 GeV	M2 GeV
420	660	-0.15	0.5	0.02	0.01	-1.7+0.2-0.6	0.6	-0.2	1000	1000

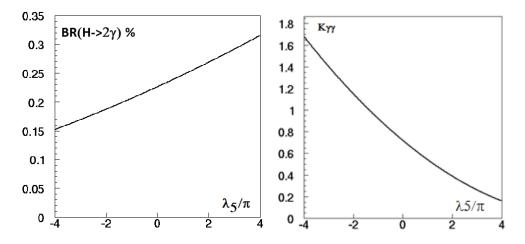


Figure 9: Variation of BR(H->2 γ) in % and $\kappa\gamma\gamma$ versus $\lambda5/\pi$

GM loops also affect the process $e+e \rightarrow Zh(125)$, which will be very precisely measured at a future Higgs factory, allowing to further constrain the Higgs potential [12].