Type-II Nodal Line Fermions in New \mathbb{Z}_2 Topological Semimetals AV_6Sb_6 (A=K, Rb, and Cs) with Kagome Bilayer

Y. Yang,¹ R. Wang,^{2,3,*} M.-Z. Shi,¹ Z. Wang,^{1,4} Z. Xiang,¹ and X.-H. Chen^{1,4,5,6}

¹Hefei National Laboratory for Physical Sciences at Microscale and Department of Physics,

and Key Laboratory of Strongly-Couple Quantum Matter Physics,

Chinese Academy of SciencesUniversity of Science and Technology of China, Hefei, Anhui 230026, China

²Institute for Structure and Function & Department of physics & Center for Quantum Materials and Devices,

Chongqing University, Chongqing 400044, China

³Chongging Key Laboratory for Strongly Coupled Physics, Chongging 400044, China

⁴CAS Center for Excellence in Superconducting Electronics (CENSE), Shanghai 200050, China

⁵CAS Center for Excellence in Quantum Information and Quantum Physics, Hefei, Anhui 230026, China

⁶Collaborative Innovation Center of Advanced Microstructures, Nanjing University, Nanjing 210093, China

The recently discovered layered kagome metals AV_3Sb_5 (A=K, Rb, and Cs) attract intensive interest due to their intertwining with superconductivity, charge-density-wave state, and nontrivial band topology. In this work, we show by first-principles calculations and symmetry arguments that unconventional type-II Dirac nodal line fermions close to the fermi level are present in another latest class of experimentally synthesized kagome compounds AV_6Sb_6 (A=K, Rb, and Cs). These compounds possess a unique kagome (V_3Sb_2) bilayer that dominates their electronic and topological properties, instead of the kagome V_3Sb monolayer in AV_3Sb_5 . Crystal symmetry guarantees that the type-II Dirac nodal lines with quantized Berry phase lie in reflection-invariant planes of the Brillouin zone. We further reveal that the type-II Dirac nodal lines remain nearly intact in the presence of spin-orbital coupling and can be categorized as a \mathbb{Z}_2 classification. The findings establish AV_6Sb_6 as a class of new fascinating prototypes, which will extend the knowledge of interplay between unconventionally topological fermions and exotic quantum ordered states in kagome systems.

Interplay of symmetry, quantum ordered states, and nontrivial topology attracts intensive interest in condensed-matter physics. Over the past decade, topological insulators and superconductors have been classified as a function of symmetry class [1], and various symmetry-protected nontrivial quasiparticles have been predicted or verified in gapless topological semimetals or metals [2–6]. Meanwhile, strict symmetries of free space are not necessarily preserved in crystalline solids, which means that unconventional topological quasiparticles without counterpart in standard model can emerge [7–12]. As a representative example, two types of lowenergy quasiparticles based on their band profiles have been identified in crystalline materials. The first type is the conventional type-I quasiparticles associated with a closed pointlike Fermi surface. The second type is the unconventional type-II quasiparticles, whose nodal points appear at the boundary of electron and hole pockets, leaving open trajectories [9]. The low-energy excitations around a type-II nodal point do not satisfy the Lorentz symmetry and can lead to exotic quantum transport phenomena such as anisotropic chiral anomaly [9–11]. Considering the diversity of crystal symmetries in crystalline solids, the realization of intertwining between unconventional topological quasiparticles and different quantum ordered states is intriguing.

The kagome lattice, possessing a two-dimensional network of tiled triangles and hexagons, is known as one of the most versatile models for studying various exotic quantum phenomena [13]. Due to its unique lattice geometry, the kagome lattice hosts linear Dirac bands and flat bands, naturally generating cooperation of manybody correlated effects and nontrivial band topology, such as quantum spin liquid [13, 14], charge density waves (CDW) [15], superconductivity [16], as well as beyond [16–23]. Recently, a new family of nonmagnetic kagome metals AV_3Sb_5 (A=K, Rb, and Cs) has been discovered to host fascinating integration of multiple quantum phenomena [24–34]. These materials possess a layered structure that crystallizes in space group P6/mmm (No. 191), with a prototypical V_3 Sb plane composed of the V kagome sublattice and Sb hexagonal sublattice. Due to the presence of vanadium kagome net, immediate studies of collective ordered states including superconductivity and CDW have been intensively carried out in these AV_3Sb_5 kagome metals [27–29]. Moreover, the theoretical calculations and angle-resolved photoemission spectroscopy measurement identified that electronic band structures of AV_3Sb_5 feature nontrivial \mathbb{Z}_2 band topology [30, 31]. While these advancements of intimate correlations between superconductivity, charge order, and nontrivial band topology in AV_3Sb_5 have been very encouraging [28, 32], unconventional topological quasiparticles and their interplay with various quantum ordered states still remains largely unexplored. In addition, multiple crossing points and relative complicated Fermi surface in the electronic band structures of AV_3Sb_5 make their understanding by theoretical and experimental difficult. Therefore, it is highly desirable to explore kagome materials with unconventional and ideal topological band structures.

Very recently, we have discovered another class of lay-

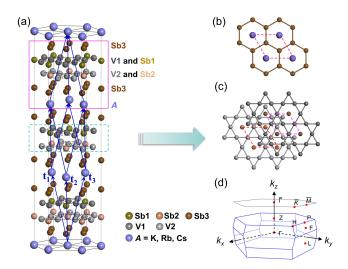


Figure 1: (a) The crystal structure of AV_6Sb_6 (A = K, Rb, and Cs) with A-Sb-V₃Sb-V₃Sb-Sb quintuple layers stacking along the crystallographic *c*-axis. $\mathbf{t}_{1,2,3}$ is the primitive lattice vectors of a rhombohedral structure with space group $R\bar{3}m$ (No. 166) [36]. (b) The graphitelike honeycomb sublattice of the Sb3 atom and hexagonal sublattice of A-site alkali metal atom. (c) The V₃Sb bilayer network composed of two V1 and V2 kagome sublattices and two Sb1 and Sb2 hexagonal sublattices. (d) The rhombohedral BZ and the corresponding (111) surface BZ. High-symmetry points (solid red points) and a high-symmetry middle plane are marked.

ered kagome compounds AV_6Sb_6 with space group $R\bar{3}m$ (No. 166) [35], which would satisfy the above criteria. These new kagome compounds AV_6Sb_6 have the same chemical compositions but different stoichiometric ratios with AV_3Sb_5 . Compared with AV_3Sb_5 , AV_6Sb_6 can be considered as interposing an additional V_3Sb plane; that is, a bilayer $(V_3Sb)_2$ stacking network is present in AV_6Sb_6 . Meanwhile, it is worth noting that the AV_6Sb_6 compounds as well as AV_3Sb_5 can be viewed as a unified A-V-Sb family with a generic chemical formula $A_{m-1}Sb_{2m}(V_3Sb)_n$ (i.e., AV_3Sb_5 with m = 2, n = 1, and AV_6Sb_6 with m = 2, n = 2), exhibiting common features of this family. Importantly, the experimental results indicates that the AV_6Sb_6 compounds exhibit superconductivity under pressure [35]. In this work, based on first-principles calculations and symmetry analysis, we identify that the AV_6Sb_6 compounds are ideal \mathbb{Z}_2 topological semimetals and possess the symmetry-protected type-II Dirac nodal line fermions close to the Fermi level, implying that AV_6Sb_6 could be expected as a promising platform for investigating exotic quantum phenomena with unconventional topological quasipariticles bevond standard model.

To elucidate topological features of the novel kagome compounds AV_6Sb_6 , we performed first-principles calculations based on the density functional theory [37] as implemented in the Vienna *ab initio* simulation package [38]. The exchange-correlation functional was described by generalized gradient approximation with Perdew-Burke-Ernzerhof formalism [39]. The core-valence interactions were treated by projector augmented-wave potentials [40], and a plane-wave basis set with a kinetic-energy cutoff of 450 eV was used. The Brillouin zone (BZ) was sampled by a $12 \times 12 \times 12$ Monkhorst-Pack grid [41]. The crystal structures were fully relaxed by minimizing forces of each atom smaller than $1.0 \times 10^3 \text{ eV/Å}$, and van der Waals interactions along the c-layer stacking direction was considered by the Crimme (DFT-D3) method [42]. The topological classification was confirmed by the \mathbb{Z}_2 invariants [43], which are calculated from the parity eigenvalues at the time-reversal invariant momenta (TRIM) points using IRVSP package [44]. We construct a Wannier tight-binding (TB) Hamiltonian based on maximally localized Wannier functions to reveal the topological features as implemented in the WANNIER90 package [45].

As illustrated in Fig. 1(a), the presence of kagome V_3Sb bilayer net makes the AV_6Sb_6 structure hosting A-Sb-V₃Sb-V₃Sb-Sb quintuple layers, which stack along the crystallographic c-axis. As a result, the AV_6Sb_6 compounds crystallize in a rhombohedral structure with space group $R\bar{3}m$ (No. 166). As shown in Fig. 1(c), the bilayer V₃Sb stacking network contains two V1 and V2 kagome sublattices, which share two equivalent Sb1 and Sb2 hexagonal sublattices. The Sb3 atom respectively forms upper and lower graphitelike honeycomb lattices that encapsulate the V_3Sb kagome bilayer, and the hexagonal sublattice of A-site alkali metal atom spontaneously fills the space between the Sb3 sublattice [see Fig. 1(b)]. As a result, the atom positions of AV_6Sb_6 structure are Wyckoff 1a of A atom, 6h of V1 and V2 atoms, and 3c of Sb1, Sb2, and Sb3 atoms. The optimized lattice constants are in excellent agreement with the experimental values (see details in Supplemental Material (SM) [36]). The rhombohedral BZ and the corresponding (111) surface BZ of AV_6Sb_6 are shown in Fig. 1(d), with high-symmetry points indicated. Since these three novel kagome materials share the similar features, we only present the results of CsV_6Sb_6 in the main text. The results of KV_6Sb_6 and RbV_6Sb_6 are included in the SM [36].

The calculated electronic band structures of CsV_6Sb_6 along high-symmetry lines are shown in Fig. 2(a). The bands show that a set of linear band crossings are present along some specific high-symmetry lines. These highsymmetry lines are coplanar with the k_z axis, forming a high-symmetry middle plane of the BZ [e.g., the $k_y \cdot k_z$ plane with $k_x = 0$ in Fig. 1(d)]. Due to the existence of inversion (\mathcal{I}) and time-reversal (\mathcal{T}) symmetries, the crossing points in CsV_6Sb_6 belong to Dirac points. All the Dirac points are slightly above the Fermi level and their maximum energy at ~0.09 eV occurs along F-Z, forming hole pockets. A deeper inspection reveals that the Dirac points can actually exist along an arbitrary line that connects the Γ/Z point and the boundary point

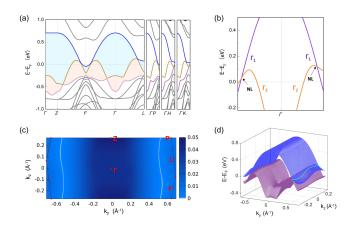


Figure 2: Electronic band structures of CsV_6Sb_6 along highsymmetry lines in the absence of SOC. Three bands close to the Fermi level are highlighted in colors. (b) The enlarged view of band crossings along an arbitrary line in the k_y - k_z plane, with irreducible representations of C_s indicated. (c) Energy difference map between the conduction band and valence band in the k_y - k_z plane. (d) Two inverted bands that form two nodal lines, indicating that band profiles along the nodal line are tilted and thus belong to type-II.

of the BZ in the k_y - k_z plane [see Fig. 2(b)]. We also plot an energy difference map between the valence band and conduction band in Fig. 2(c). A zero energy difference denoted as the white feature indicates that there are two nodal lines threading the BZ in the k_y - k_z plane. By checking the little group of the k_y - k_z plane, we find that all Dirac points are with respect to the mirror-reflection symmetry C_s . Two crossing bands belong to opposite mirror eigenvalues Γ_1 (+1) and Γ_2 (-1). By the way, we should point out that the symmetry forbids the existence of Dirac points along Γ -K though the conduction and valence bands seems to nearly touch [see Fig. 2(a)]. A three-dimensional plot of two crossing bands in the k_y k_z plane with $k_x = 0$ is present in Fig. 2(d). This figure depicts that the two inverted bands form two continuous Dirac nodal lines close to the Fermi level with tiny energy dispersion. Clearly, it can be found that band profiles near all Dirac points along the nodal lines are tilted, indicating that low-energy excitations in CsV_6Sb_6 may belong to type-II Dirac nodal line fermions.

We further examine isoenergy contours of Fermi surface to verify the presence of type-II Dirac nodal lines in CsV_6Sb_6 . The cross section of bulk isoenergy surface in the k_x - k_y plane with $k_z = 0$ is shown in Figs. 3(a) and 3(b). We can see that there are six symmetry-distributed Dirac points in the first BZ, which are generated from nodal lines across the $k_z = 0$ plane, are present in the first BZ. When tuning the chemical potential of the isoenergy surface, hole and electron pockets only touch at the energy of Dirac points E_D and exhibit open isoenergy contours [see Fig. 3(b)]. Therefore, CsV_6Sb_6 indeed hosts type-II Dirac nodal lines as its preservation of \mathcal{I} and \mathcal{T}

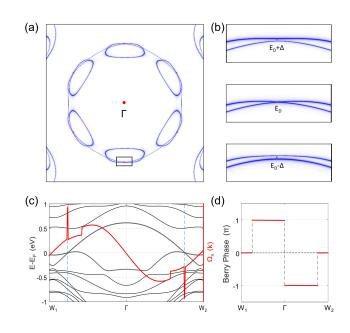


Figure 3: (a) The cross section of bulk isoenergy surface in the $k_x \cdot k_y$ plane with $k_z = 0$. (b) The enlarged view of isoenergy contours [marked by the black box in (a)] of $\Delta = 4$ meV below, at, and above the Dirac point E_D are shown in the upper, middle, and lower panels, respectively. (c) The electronic band structures as well as Berry curvature along W_1 - Γ - W_2 in the $k_y \cdot k_z$ plane. (d) A variation of Berry phase along W_1 - Γ - W_2 in the $k_y \cdot k_z$ plane. The points W_1 and W_2 are positioned at (0.0, -0.7, 0.0) and (0.0, 0.7, 0.0) Å⁻¹, respectively.

symmetries. Considering the three-fold rotational symmetry C_3 in space group $R\bar{3}m$, there are three equivalent mirror planes and six type-II Dirac nodal lines in the BZ.

Next, we carry out a symmetry argument to understand the existence of six symmetry-protected type-II Dirac nodal lines in CsV_6Sb_6 . As shown in Fig. 1(b), the nonmagnetic space group $R\bar{3}m$ contains three-fold rotational symmetry \mathcal{C}_{3z} along the z (or c) direction, three twofold rotational symmetries (i.e., one is the \mathcal{C}_{2x} along the x (or a) direction, and the other two are with respect to \mathcal{C}_{3z}), \mathcal{I} -symmetry, and \mathcal{T} -symmetry. In general, two inverted bands can be described by a two-band effective $\mathbf{k} \cdot \mathbf{p}$ Hamiltonian as

$$\mathcal{H}(\mathbf{k}) = f_0(\mathbf{k})\sigma_0 + f_x(\mathbf{k})\sigma_x + f_y(\mathbf{k})\sigma_y + f_z(\mathbf{k})\sigma_z, \quad (1)$$

where $f_0(\mathbf{k})$ is the kinetic term, σ_0 is the identity matrix, σ_i (i = x, y, z) are three Pauli matrices, $f_i(\mathbf{k})$ are real functions, and wavevector \mathbf{k} is relative to the inverted point. The kinetic term $f_0(\mathbf{k})$ only shifts Dirac points and thus can be ignored in Eq. (1) in the following. The two inverted bands have the opposite eigenvalues of little group C_s , indicating that the \mathcal{I} -symmetry can be represented as $\mathcal{I} = \sigma_z$, which constrains the Hamiltonian as

$$\mathcal{IH}(\mathbf{k})\mathcal{I}^{-1} = \mathcal{H}(-\mathbf{k}).$$
⁽²⁾

In the absence of SOC, the \mathcal{T} symmetry can be represented by $\mathcal{T} = K$, where K is the complex conjugate operator. The \mathcal{T} -symmetry indicates

$$\mathcal{TH}(\mathbf{k})\mathcal{T}^{-1} = \mathcal{H}(-\mathbf{k}). \tag{3}$$

Based on Eqs. (2) and (3), the existence of \mathcal{I} and \mathcal{T} symmetries requires

$$f_x(\mathbf{q}) \equiv 0, \quad f_y(\mathbf{k}) = -f_y(-\mathbf{k}), \quad f_z(\mathbf{k}) = f_z(-\mathbf{k}).$$
 (4)

The band crossings require $f_y(\mathbf{k}) = 0$ and $f_z(\mathbf{k}) = 0$, which indicate that there is a codimension one, and thus allowing nodal-lines in momentum space. The mirrorreflection symmetry \mathcal{M}_x can be considered as the product of \mathcal{I} and \mathcal{C}_{2x} (i.e., $\mathcal{M}_x = \mathcal{I}\mathcal{C}_{2x}$). In the k_y - k_z plane with $k_x = 0$, the commutation relation $[\mathcal{M}_x, \mathcal{H}] = 0$ indicates $f_y(0, k_y, k_z) \equiv 0$. Then, we can expand $f_z(0, k_y, k_z)$ and remain the lowest orders as

$$f_z(0, k_y, k_z) = A_z + B_z k_y^2 + C_z k_z^2 + D_z k_y k_z, \quad (5)$$

in which the parameters A_z , B_z , C_z , and D_z can be fitted from first-principles calculations. The condition of open nodal lines in the k_y - k_z plane requires that $A_z < 0$, $4B_zC_z < D_z^2$ and $B_z > 0$ or $4B_zC_z > D_z^2$ and $B_z < 0$. Similarly, the other two mirror planes can also possess two same type-II nodal lines due to C_{3z} . It should be mentioned that the stability of type-II Dirac nodal lines in CsV₆Sb₆ is topologically protected by the coexistence of \mathcal{I} and \mathcal{T} symmetries, and the additional rotational and mirror symmetries just force nodal lines to locate in the mirror planes of the BZ.

The presence of type-II Dirac nodal lines corresponds to a quantized Berry phase or winding number with π mod 2π , which is defined as [46]

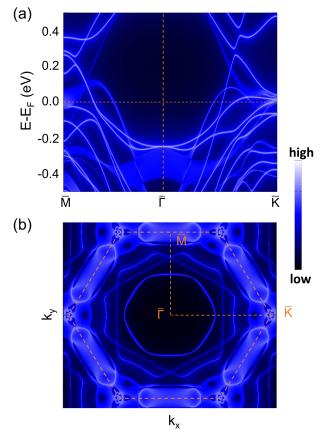
$$\gamma = \oint_{\mathcal{C}} \mathcal{A}(\mathbf{k}) \cdot d\mathbf{k}, \tag{6}$$

where $\mathcal{A}(\mathbf{k})$ is the Berry connection, and \mathcal{C} is a closed loop in three-dimensional momentum space. The corresponding Berry curvature is $\mathbf{\Omega}(\mathbf{k}) = \nabla \times \mathcal{A}(\mathbf{k})$. As shown in Fig. 3(c), we calculate the Berry curvature $\mathbf{\Omega}(\mathbf{k})$ along an arbitrary line W_1 - Γ - W_2 in the k_y - k_z plane. This figure shows that $\Omega_x(\mathbf{k})$ has opposite peaks near the momentum positions of crossing points along the opposite directions, which is in accordance with the coexistence of \mathcal{I} and \mathcal{T} symmetries. To further reveal the nontrivial type-II Dirac nodal lines in CsV₆Sb₆, we calculate a variation of Berry phase γ in the k_y - k_z plane, which corresponds to the one-dimensional system along the W_1 - Γ - W_2 . As shown in Fig. 3(d), there is a jump of π ($-\pi$) when the closed path \mathcal{C} encircles the nodal lines from W_1 (W_2) to Γ , indicating its nontrivial topology.

For the nodal lines protected by \mathcal{I} and \mathcal{T} symmetries, the spin-orbital coupling (SOC) can always gap out the nodal lines and drive the system to other topological

Figure 4: Surface states of CsV_6Sb_6 . (a) The calculated LDOS and (b) Fermi surface projected on the semi-infinite (111) surface of CsV_6Sb_6 . In panel (b), there are two Fermi arcs well separated from the bulk bands enclosed to the $\overline{\Gamma}$ point. The high-symmetry lines and the first BZ of (111) surface are marked by yellow-dashed lines.

phases, such as topological insulators, Dirac semimetals, and even topologically trivial phases [47, 48]. Indeed, the calculated band structures within SOC of CsV_6Sb_6 indicate that two crossing bands without SOC now belong to the same mirror eigenvalues Γ_4 of C_s and thus the band crossings are avoided (see Fig. S2 in the SM [36]). However, the rather weak SOC effect of CsV₆Sb₆ only leads to a band gap width less than ~ 1 meV. That is to say, its type-II Dirac nodal line fermions are nearly intact. The nodal line phases usually have the same \mathbb{Z}_2 invariant as its gapped topological phases [47]. To verify the topological classification of CsV_6Sb_6 , we calculate the parity eigenvalues of occupied bands at the time-reversal invariant momenta points (see the details in the SM[36]). The results reveal that the band gaps opened by SOC in CsV_6Sb_6 are topologically nontrivial with a (0;111) weak \mathbb{Z}_2 index. Moreover, we also find that other nontrivial bands are present near the Fermi level [36], exhibiting entangled topological features. The type-II Dirac nodal line fermions categorized as a \mathbb{Z}_2 classification are expected to give rise to exotic quantum transport phenomena.



The type-II Dirac nodal lines combining with \mathbb{Z}_2 -type nontrivial band topology in close proximity to the Fermi level can give rise to topological surface states. To illustrate this, we calculate the surface states of CsV_6Sb_6 using the iterative Green's function method based on Wannier TB Hamiltonian as implemented in the WANNIER-TOOLS package [49, 50]. The calculated local density of states (LDOS) and Fermi surface projected on the semiinfinite (111) surface of CsV_6Sb_6 are shown in Fig. 4. As depicted in Fig. 4(a), we can see that the projected type-II Dirac cones along $\overline{\Gamma} \cdot \overline{M}$ exhibit a band width due to the tiny energy dispersion of nodal-line. The surface states along $\overline{\Gamma} \cdot \overline{M}$ and $\overline{\Gamma} \cdot \overline{K}$ exhibit apparent anisotropy but are degenerate at the $\overline{\Gamma}$ point, indicating \mathbb{Z}_2 -type band topology of CsV_6Sb_6 . As shown in Fig. 4(b), the Fermi surface projected to (111) surface shows that there are two closed nontrivial Fermi arcs crossing along Γ -M. This is in accordance with Dirac nodal lines lying in the mirror planes. Importantly, the nontrivial Fermi arcs are well separated from the bulk projected bands, facilitating their detection in experiments and further exploration.

In conclusion, we have studied the electronic and topological properties of a latest class of experimentally synthesized layered compounds AV_6Sb_6 with a kagome $(V_3Sb)_2$ bilayer [35]. Based on first-principles calculations and topological analysis, we reveal that these novel AV_6Sb_6 compounds possess type-II Dirac nodal line fermions close to the fermi level and exhibit \mathbb{Z}_2 -type nontrivial band topology. Importantly, it is worth noting that AV_6Sb_6 as well as AV_3Sb_5 can be represented by a generic chemical formula $A_{m-1}Sb_{2m}(V_3Sb)_n$. Considering that superconductivity in AV_6Sb_6 was realized under pressure [35], our findings are expected to extend the knowledge toward understanding quantum ordered states and unconventional topological fermions beyond standard model in the A-V-Sb kagome family.

This work is supported by the National Natural Science Foundation of China (11888101 and 11974062), the National Key Research and Development Program of the Ministry of Science and Technology of China (2017YFA0303001, 2019YFA0704901, and 2016YFA0300201), the Anhui Initiative in Quantum Information Technologies (AHY160000), the Strategic Priority Research Program of the Chinese Academy of Sciences (XDB25000000), the Science Challenge Project of China (TZ2016004), and the Key Research Program of Frontier Sciences, CAS, China (QYZDYSSWSLH021). The DFT calculations in this work are supported by the Supercomputing Center of University of Science and Technology of China.

- * rcwang@cqu.edu.cn
- M. Z. Hasan and C. L. Kane, Rev. Mod. Phys. 82, 3045 (2010).
- [2] A. A. Burkov, M. D. Hook, and L. Balents, Phys. Rev. B 84, 235126 (2011).
- [3] X. Wan, A. M. Turner, A. Vishwanath, and S. Y. Savrasov, Phys. Rev. B 83, 205101 (2011).
- [4] Z. K. Liu, B. Zhou, Y. Zhang, Z. J. Wang, H. M. Weng, D. Prabhakaran, S.-K. Mo, Z. X. Shen, Z. Fang, X. Dai, Z. Hussain, and Y. L. Chen, Science **343**, 864 (2014).
- [5] H. Weng, C. Fang, Z. Fang, B. A. Bernevig, and X. Dai, Phys. Rev. X 5, 011029 (2015).
- [6] N. P. Armitage, E. J. Mele, and A. Vishwanath, Rev. Mod. Phys. 90, 015001 (2018).
- [7] B. Bradlyn, J. Cano, Z. Wang, M. G. Vergniory, C. Felser, R. J. Cava, and B. A. Bernevig, Science 353, 6299 (2016).
- [8] Z. Zhu, G. W. Winkler, Q. Wu, J. Li, and A. A. Soluyanov, Phys. Rev. X 6, 031003 (2016).
- [9] A. A. Soluyanov, D. Gresch, Z. Wang, Q. Wu, and M. Troyer, Nature 527, 495 (2015).
- [10] G. Autès, D. Gresch, M. Troyer, A. A. Soluyanov, and O. V. Yazyev, Phys. Rev. Lett. **117**, 066402 (2016).
- [11] Z. Wang, D. Gresch, A. A. Soluyanov, W. Xie, S. Kushwaha, X. Dai, M. Troyer, R. J. Cava, and B. A. Bernevig, Phys. Rev. Lett. **117**, 056805 (2016).
- [12] T. Zhang, Z. Song, A. Alexandradinata, H. Weng, C. Fang, L. Lu, and Z. Fang, Phys. Rev. Lett. **120**, 016401 (2018).
- [13] Y. Zhou, K. Kanoda, and T.-K. Ng, Rev. Mod. Phys. 89, 025003 (2017).
- [14] S. Yan, D. A. Huse, and S. R. White, Science **332**, 1173 (2011).
- [15] H.-M. Guo and M. Franz, Phys. Rev. B 80, 113102 (2009).
- [16] W.-H. Ko, P. A. Lee, and X.-G. Wen, Phys. Rev. B 79, 214502 (2009).
- [17] A. P. Ramirez, Annual Review of Materials Science 24, 453 (1994).
- [18] S. V. Isakov, S. Wessel, R. G. Melko, K. Sengupta, and Y. B. Kim, Phys. Rev. Lett. 97, 147202 (2006).
- [19] W.-S. Wang, Z.-Z. Li, Y.-Y. Xiang, and Q.-H. Wang, Phys. Rev. B 87, 115135 (2013).
- [20] D. F. Liu, A. J. Liang, E. K. Liu, Q. N. Xu, Y. W. Li, C. Chen, D. Pei, W. J. Shi, S. K. Mo, P. Dudin, T. Kim, C. Cacho, G. Li, Y. Sun, L. X. Yang, Z. K. Liu, S. S. P. Parkin, C. Felser, and Y. L. Chen, Science **365**, 1282 (2019).
- [21] I. Belopolski, K. Manna, D. S. Sanchez, G. Chang, B. Ernst, J. Yin, S. S. Zhang, T. Cochran, N. Shumiya, H. Zheng, B. Singh, G. Bian, D. Multer, M. Litskevich, X. Zhou, S.-M. Huang, B. Wang, T.-R. Chang, S.-Y. Xu, A. Bansil, C. Felser, H. Lin, and M. Z. Hasan, Science **365**, 1278 (2019).
- [22] N. Morali, R. Batabyal, P. K. Nag, E. Liu, Q. Xu, Y. Sun, B. Yan, C. Felser, N. Avraham, and H. Beidenkopf, Science **365**, 1286 (2019).
- [23] J.-X. Yin, M. Wenlong, T. A. Cochran, X. Xu, S. S. Zhang, H.-J. Tien, N. Shumiya, C. Guangming, K. Jiang, L. Biao, S. Zhida, G. Chang, I. Belopolski, M. Daniel, M. Litskevich, Z.-J. Cheng, X. P. Yang, B. Swidler,

H. Zhou, H. Lin, T. Neupert, Z. Wang, N. Yao, T.-R. Chang, S. Jia, and M. Z. Hasan, Nature **583**, 533 (2020).

- [24] B. R. Ortiz, L. C. Gomes, J. R. Morey, M. Winiarski, M. Bordelon, J. S. Mangum, I. W. H. Oswald, J. A. Rodriguez-Rivera, J. R. Neilson, S. D. Wilson, E. Ertekin, T. M. McQueen, and E. S. Toberer, Phys. Rev. Materials 3, 094407 (2019).
- [25] S.-Y. Yang, Y. Wang, B. R. Ortiz, D. Liu, J. Gayles, E. Derunova, R. Gonzalez-Hernandez, L. ?mejkal, Y. Chen, S. S. P. Parkin, S. D. Wilson, E. S. Toberer, T. McQueen, and M. N. Ali, Sci. Adv. 6, eabb6003 (2020).
- [26] F. H. Yu, M. D. H., W. Z. Zhou, S. Q. Liu, X. K. Wen, B. Lei, J. J. Ying, and X. H. Chen, Nat. Commun. 12, 3645 (2021).
- [27] H. Li, T. T. Zhang, T. Yilmaz, Y. Y. Pai, C. E. Marvinney, A. Said, Q. W. Yin, C. S. Gong, Z. J. Tu, E. Vescovo, C. S. Nelson, R. G. Moore, S. Murakami, H. C. Lei, H. N. Lee, B. J. Lawrie, and H. Miao, Phys. Rev. X 11, 031050 (2021).
- [28] Z. Liang, X. Hou, F. Zhang, W. Ma, P. Wu, Z. Zhang, F. Yu, J.-J. Ying, K. Jiang, L. Shan, Z. Wang, and X.-H. Chen, Phys. Rev. X 11, 031026 (2021).
- [29] H. Tan, Y. Liu, Z. Wang, and B. Yan, Phys. Rev. Lett. 127, 046401 (2021).
- [30] B. R. Ortiz, S. M. L. Teicher, Y. Hu, J. L. Zuo, P. M. Sarte, E. C. Schueller, A. M. M. Abeykoon, M. J. Krogstad, S. Rosenkranz, R. Osborn, R. Seshadri, L. Balents, J. He, and S. D. Wilson, Phys. Rev. Lett. 125, 247002 (2020).
- [31] B. R. Ortiz, P. M. Sarte, E. M. Kenney, M. J. Graf, S. M. L. Teicher, R. Seshadri, and S. D. Wilson, Phys. Rev. Materials 5, 034801 (2021).
- [32] Y.-X. Jiang, J.-X. Yin, M. M. Denner, N. Shumiya, B. R. Ortiz, G. Xu, Z. Guguchia, J. He, M. S. Hossain, X. Liu, J. Ruff, L. Kautzsch, S. S. Zhang, G. Chang, I. Belopolski, Q. Zhang, T. A. Cochran, D. Multer, M. Litskevich, Z.-J. Cheng, X. P. Yang, Z. Wang, R. Thomale, T. Neupert, S. D. Wilson, and M. Z. Hasan, Nat. Mater. 20, 1353 (2021).
- [33] H. Chen, H. Yang, B. Hu, Z. Zhao, J. Yuan, Y. Xing, G. Qain, Z. Huang, G. Li, Y. Ye, S. Ma, S. Ni, H. Zhang, Q. Yin, C. Gong, Z. Tu, H. Lei, H. Tan, S. Zhou, C. Shen, X. Dong, B. Yan, Z. Wang, and H.-J. Gao, Nature 10.1038/s41586-021-03983-5 (2021).
- [34] H. Zhao, H. Li, B. R. Ortiz, S. M. L. Teicher, T. Park, M. Ye, Z. Wang, L. Balents, S. D. Wilson, and I. Zeljkovic, Nature 10.1038/s41586-021-03946-w (2021).
- [35] M. Shi, F. Yu, Y. Yang, F. Meng, B. Lei, Y. Luo, Z. Sun, J. He, R. Wang, T. Wu, Z. Wang, Z. Xiang, J. Ying, and X. Chen, A new class of bilayer kagome lattice compounds with dirac nodal lines and pressure-induced superconductivity (2021), arXiv:2110.09782 [cond-mat.mtrl-sci].
- [36] Supplemental Material.
- [37] W. Kohn and L. J. Sham, Phys. Rev. 140, A1133 (1965).
- [38] G. Kresse and J. Furthmüller, Phys. Rev. B 54, 11169 (1996).
- [39] J. P. Perdew, K. Burke, and M. Ernzerhof, Phys. Rev. Lett. 77, 3865 (1996).
- [40] G. Kresse and D. Joubert, Phys. Rev. B 59, 1758 (1999).
- [41] H. J. Monkhorst and J. D. Pack, Phys. Rev. B 13, 5188 (1976).
- [42] S. Grimme, S. Ehrlich, and L. Goerigk, J. Comput.

Chem. **32**, 1456 (2011).

- [43] L. Fu, C. L. Kane, and E. J. Mele, Phys. Rev. Lett. 98, 106803 (2007).
- [44] J. Gao, Q. Wu, C. Persson, and Z. Wang, Comput. Phys. Commun. 261, 107760 (2021).
- [45] Y. S. L. I. S. A. A. Mostofi, J. R. Yates, D. Vanderbilt, and N. Marzari, Comput. Phys. Commun. 178, 685 (2008).
- [46] C. Fang, Y. Chen, H.-Y. Kee, and L. Fu, Phys. Rev. B 92, 081201 (2015).
- [47] Y. Kim, B. J. Wieder, C. L. Kane, and A. M. Rappe, Phys. Rev. Lett. 115, 036806 (2015).
- [48] Y.-J. Jin, R. Wang, J.-Z. Zhao, Y.-P. Du, C.-D. Zheng, L.-Y. Gan, J.-F. Liu, H. Xu, and S. Y. Tong, Nanoscale 9, 13112 (2017).
- [49] M. P. L. Sancho, J. M. L. Sancho, and J. Rubio, J. Phys.
 F: Metal Phys. 14, 1205 (1984).
- [50] Q. Wu, S. Zhang, H.-F. Song, M. Troyer, and A. A. Soluyanov, Comput. Phys. Commun. 224, 405 (2018).

Supplemental Material for

"Type-II Nodal Line Fermions in New \mathbb{Z}_2 Topological Metals AV_6Sb_6 (A=K, Rb, and Cs) with Kagome Bilayer"

In this Supplemental Materials, we present lattice parameters of AV_6Sb_6 (A=K, Rb, and Cs) compounds from first-principles calculations and experiments, electronic band structures of of RbV₆Sb₆ and KV₆Sb₆ in the absence of spin-orbital coupling (SOC), electronic band structures of CsV₆Sb₆ in the presence of SOC, and parity analysis of CsV₆Sb₆ at the time-reversal invariant momenta points.

The AV_6Sb_6 (A=K, Rb, and Cs) compounds crystallize in a rhombohedral structure with space group $R\bar{3}m$ (No. 166). The primitive lattice vectors of the rhombohedral representation can be expressed as

$$\mathbf{t}_{1} = -\frac{a}{2}\mathbf{i} - \frac{\sqrt{3}}{6}a\mathbf{j} + \frac{c}{3}\mathbf{k},$$

$$\mathbf{t}_{2} = \frac{a}{2}\mathbf{i} - \frac{\sqrt{3}}{6}a\mathbf{j} + \frac{c}{3}\mathbf{k},$$

$$\mathbf{t}_{3} = \frac{\sqrt{3}}{3}a\mathbf{j} + \frac{c}{3}\mathbf{k},$$

(S1)

where a and c are lattice constants of the hexagonal representation as included in Table SI.

Table SI: Lattice parameters of AV_6Sb_6 (A=K, Rb, and Cs) compounds from first-principles calculations and experiments. a is the lattice constant in the kagome (or hexagonal) plane and c is the lattice constant along its stacking direction. The comparison shows a good agreement.

		$\mathrm{CsV_6Sb_6}$	$ m RbV_6Sb_6$	$\mathrm{KV}_6\mathrm{Sb}_6$						
Space group	$R\bar{3}m$ (No. 166)									
a (Å)	this work	5.43	5.42	5.42						
	expt.	5.51	5.51	/						
c (Å)	this work	34.94	34.23	33.69						
	expt.	35.28	34.61	/						

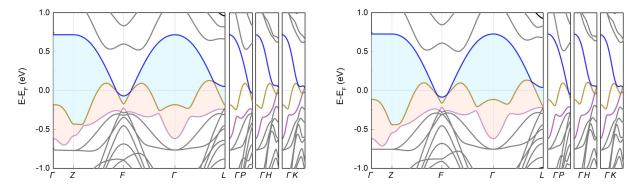


Figure S1: Electronic band structures of RbV_6Sb_6 (left panel) and KV_6Sb_6 (right panel) along high-symmetry lines in the absence of SOC. Three bands 115, 117, 119 are colored by pink, dark-yellow, and blue, respectively.

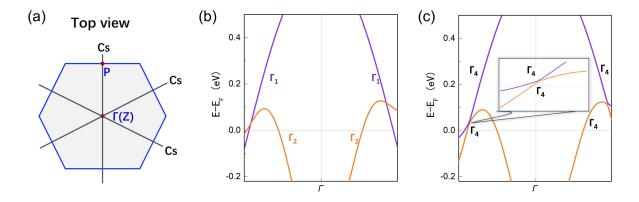


Figure S2: (a) The top views of a rhombohedral Brillouin zone (BZ). There are three high-symmetry middle planes of the BZ with little group C_s , which are with respect to three-fold rotational symmetry C_{3z} . (b) The enlarged view of bands of CsV₆Sb₆ in the absence of spin-orbital coupling (SOC) along an arbitrary line in a middle plane. Two crossing bands belong to opposite mirror eigenvalues Γ_1 (+1) and Γ_2 (-1) of C_s . (c) In the presence of SOC, two crossing bands without SOC now belong to the same mirror eigenvalues Γ_4 of C_s and thus the band crossings are avoided.

Table SII: The irreducible representations (irrep.) and parity products (prod.) of occupied bands of CsV_6Sb_6 at the timereversal invariant momenta points. The band topology between the lowest conduction band (119) and highest valence band (117) characterized by the (0;111) \mathbb{Z}_2 index. The nontrivial band topology are also present when the occupied band is band 115 or band 113, which is close to the Fermi level.

Occ. band	irrep.				Parity Prod.				Invar.
	Г	$3 \times F$	$3 \times L$	\mathbf{Z}	δ_{Γ}	δ_F	δ_L	δ_Z	\mathbb{Z}_2
	(D3d)	(C2h)	(C2h)	(D3d)					
119	Γ_4^-	$\Gamma_3^+\oplus\Gamma_4^+$	$\Gamma_3^-\oplus\Gamma_4^-$	Γ_4^+	-	-	-	-	(0;000)
117	Γ_4^+	$\Gamma_3^+\oplus\Gamma_4^+$	$\Gamma_3^-\oplus\Gamma_4^-$	Γ_4^-	+	-	+	-	(0:111)
115	Γ_4^-	$\Gamma_3^-\oplus\Gamma_4^-$	$\Gamma_3^+\oplus\Gamma_4^+$	Γ_4^+	+	-	-	+	(0;111)
113	$\Gamma_5^-\oplus\Gamma_6^-$	$\Gamma_3^-\oplus\Gamma_4^-$	$\Gamma_3^+\oplus\Gamma_4^+$	$\Gamma_5^+\oplus\Gamma_6^+$	-	+	-	+	(0;111)