Forensics for Microsoft Teams

Marco Nicoletti, Massimo Bernaschi

ABSTRACT

Microsoft Teams is a collaboration and communication platform developed by Microsoft that replaces and extends Microsoft Skype for Business. It differs from Skype for Business by the fact that it exists only as part of the Microsoft 365 products whereas Skype for Business can be deployed completely or partly on premise.

During the pandemic emergency in 2020 and 2021 Microsoft Teams has increased dramatically its base of users as most of the meetings and the communications had to be conducted in virtual environments by users working remotely. Microsoft Teams allows users to collaborate sending and sharing information virtually with anyone internal or external to the organization with PCs and mobile devices, therefore it requires a careful review of all the security configurations and procedures within the organization.

Microsoft Teams infrastructure can also be integrated with PSTN telephone services, natively within the Microsoft 365 services or by integrating other PSTN service providers. Therefore, its architecture extends the perimeter that could maliciously be exploited for an attack.

Microsoft Teams features can also be extended by Apps. There are hundreds of Apps developed by Microsoft and by other companies to address the various needs of modern collaboration. "Walkie Talkie", one of those Apps, transforms the Teams client installed in a mobile phone in a Walkie Talkie communication device for registered users.

The goal of this paper is to describe different Teams' usage scenarios and to analyse Teams' PSTN and Teams' Walkie Talkie communication scenarios describing forensics procedures to investigate inappropriate users' conducts.

Keywords: Microsoft Teams, VoIP Forensics, Walkie Talkie

1. INTRODUCTION

Microsoft Teams is a very powerful communication tool whose services can be grouped into three main categories provided to both PCs and mobile devices:

- Services for Meetings: such as the creation of Teams and Channels. Microsoft Sharepoint and Microsoft OneDrive for Business are used to store the conversations and the files, to allow users' co-authoring and to record file versioning. Microsoft Exchange is integrated to allow sending email messages to Channels, supporting the integration with Calendar, Tasks and free-busy times. The Microsoft Teams Live Event allows events up to 10.000 users, the Artificial Intelligence Cloud services allow real time speech-to-text transcription, and the translations in several languages. This category of services includes everything required to prepare, to conduct and to follow up a meeting making it efficient and productive.
- 2. Services for Real Time Communications: supports VoIP Communications with other users internal or external to the organization, Audioconferencing, Videoconferencing, and Data Sharing in real time mode. They include also the Teams PBX services such as Call Queues and Auto attendants, the voice routing policies, and the architectures to integrate PSTN phone services.
- 3. **Custom services provided by Apps**: Teams can extend its functionalities in a wide set of different scenarios by integrating external Apps provided by Microsoft and other companies. The Walkie Talkie App is an example in this category.

Microsoft Teams exists only as part of the Microsoft 365 products, and within the Microsoft 365 environment it inherits all the security policies to ensure the Access Control and Identity Protection, the Threat Protection, the Information Protection, and the Security Management. Within the Microsoft 365 environment, the Microsoft Teams specific features can be configured by **Settings** and by **Policies**: the settings determine how a feature is globally provided whereas a policy is a collection of settings that can be assigned to users or group of users.

Microsoft Teams can be managed by the Microsoft Teams Admin Center, which provides a set of Analytics Usage Reports (Figure 1) and a very detailed report for each VoIP call including information like the microphone that has been used (Figure 2), the network parameters in both directions during the conversation (Figure 3), and other information useful to address specific forensic questions¹. Figure 2 and Figure 3 specifically show analytic data about a PSTN phone call from a PC Teams client to a mobile phone: this scenario is going to be more and more common as Smart work and Modern work require users to make office phone calls from home or from remote locations as if they were from their office.

¹ All names shown in all the figures of this article are invented or belong to people who have provided their explicit approval for possible publication.

	Microsoft Teams admin center								
		≡							
ŵ	Dashboard		Analytics & reports						
දීලී	Teams	\sim	alytics and reports will help you create different types of reports to get insights and information about Teams usage. These						
\$	Devices	\sim	eports will help you better understand usage patterns so you make better business decisions. Learn more						
٢	Locations	\sim	View reports Downloads						
දිරි	Users		View reports Downloads						
Ē	Meetings	\sim	Report Date range						
Ę	Messaging policies		Apps usage Select date range Run report						
BŶ	Teams apps	\sim	PSTN blocked users						
ල	Voice	\sim	PSTN minute and SMS (pre						
Å	Policy packages		PSTN and SMS (preview) u						
	Analytics & reports	^	Teams device usage						
	Usage reports		Teams live event usage						
			Teams usage						
			Teams user activity						
			Information protection lice						

Figure 1: Analytics Usage Reports available in the Microsoft Teams admin center.

Apr 17, 2021, 10:05 AM GMT+2	2			Export repor
Nicoletti, Marco	کی Response code: N/A 00:00:12 Audio quality Good	8 +39	342379****	
Device System Connectivity	► Network	Connectivity	System	Device
Microphone				^
Device name	Realtek High	Definition Audio		
Device driver	Realtek Sem	conductor Corp.: 6.0.	3988.1	

Figure 2: Specific call details collected during a VoIP PSTN conversation.

Device System Connectivity	C CC Network	Connectivity	System	Device
etwork stream from Nicoletti, Marco	o to +39342379****			
Average round-trip time	47 ms			
Maximum round-trip time	51 ms			
Average network degradation	0 MOS			
Maximum network degradation	0 MOS			
Average jitter	1 ms			
Maximum jitter	2 ms			
Average packet loss rate	0.00%			
Maximum packet loss rate	0.00%			
letwork stream from +39342379****	to Nicoletti, Marco			,
Average round-trip time	15 ms			
Maximum round-trip time	16 ms			
Average jitter	22 ms			

Figure 3: Network parameters collected during a VoIP PSTN conversation.

The Microsoft Teams Admin Center also provides a Main Dashboard to monitor the activities and a Call Quality Dashboard to analyse the quality of the traffic in each subnet of the network, provided that the network topology had been uploaded in the Tenant. The same information can be viewed also through a Business Intelligence Desktop client (Power BI) as shown in Figure 4.



Figure 4: Call quality information accessed through Power BI.

Finally, the Microsoft Teams Admin Center allows the administrators to define which Apps can be used within Microsoft Teams.

In the present work we describe how to carry out an investigation about common Microsoft Teams activities. In particular, the paper aims at answering the following sample questions that may arise in a forensics investigation dealing with a Teams' VoIP scenario:

- 1. What is the average usage of Teams services made by a sample population of 1.000 users? What statistical analysis can be made about the Teams' usage of the sample population that may help to control the communications and prevent security breaches?
- 2. Someone reported an unsolicited communication about bullying or other types of crimes. Where and how can the investigator collect evidence about what really happened?

- 3. What are the risks of integrating the IP data network of a Microsoft Teams' environment with the external PSTN phone network? Where and how can the investigator collect evidence about what happened in a Teams-PSTN integrated environment?
- 4. Can we consider Teams Walkie Talkie communications via IP safer than traditional on-air radio Walkie Talkie communication? Is there resilient information in the Teams' environment that can help an investigator to trace a Teams' Walkie Talkie communication?

In order to answer the first two questions, we will use the Microsoft 365 Security and Compliance functionalities and the Microsoft Teams admin center looking for usage statistics and for evidence about unsolicited VoIP communications that had at least one user of the tenant as a participant.

In order to answer our third question, we will investigate a Microsoft Teams' environment integrated with the external PSTN by a certified AudioCodes Session Border Controller (SBC) using the Microsoft Teams admin center functionalities, a Wireshark software installed in a Windows Azure Virtual Server to which we redirect the SBC traffic, and a Syslog Viewer connected to the SBC.

In order to answer our fourth question, we will set up a Lab for Walkie Talkie and we will trace the network communication to/from a mobile device where it is installed a Walkie Talkie client.

The rest of the paper is organized as follows: Section 2 provides a high-level description of the Microsoft Teams architecture; Section 3 describes some basic

forensics activities whereas Section 4 and 5 describe in detail the steps of the forensics analysis of a Teams' PSTN call and of a Walkie-Talkie call, respectively; Section 6 concludes the work providing a summary of the main findings and suggest the next steps.

2. MICROSOFT TEAMS ARCHITECTURE

Microsoft Teams' architecture is provided only On-Cloud², not necessarily integrated with PSTN phone services. Additionally, Microsoft supports a native telephone PSTN connectivity by purchasing Calling Plans in Microsoft 365. Instead of purchasing the Microsoft Calling Plans, Microsoft Teams can be connected directly to a PSTN service provider, for example by a SIP Trunking solution.

Microsoft Teams can also be integrated with the PBX that already provides the phone services to the company or organization. There are two possible strategies for connecting with a local PBX: 1. "Downstream", where the local PBX remains connected to the PSTN provider and must be configured to route the calls to the Teams environment. 2. "Upstream", where a Teams certified Gateway/SBC is placed between the PSTN provider and the local PBX, and no additional configuration is required in the local PBX.

Figure 5 shows the Downstream architecture with the SBC deployed in Azure that we have used to test forensics techniques for Teams in the present work. Examples of the other Teams' architectures are discussed in Appendix A.

² There are architectures which include local devices for scenarios that plan to produce a significant amount of media traffic and want to optimize it on the premise network.

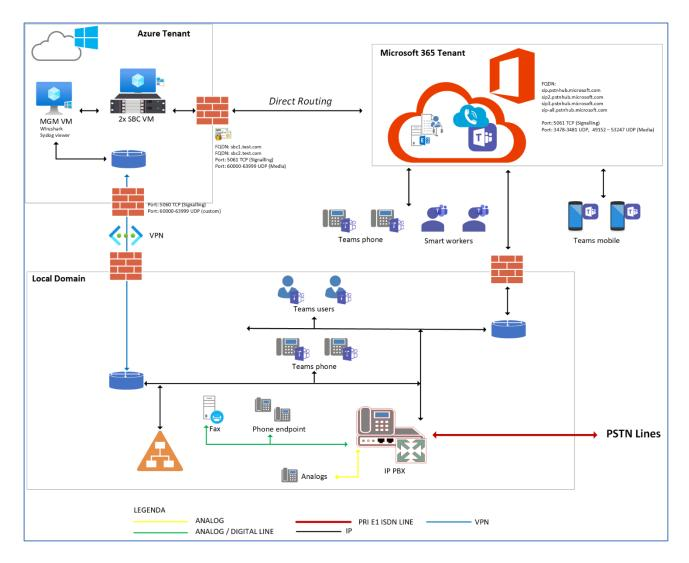


Figure 5: Direct Routing downstream architecture with SBC(s) deployed in Azure

As to the signalling, Teams uses the REST protocol within the Teams infrastructure and the Session Initiation Protocol (SIP) protocol to connect to external environments like the SBC. For Media traffic, Teams uses the Real-time Transport Protocol (RTP) preferably through the User Datagram Protocol (UDP), but if UDP ports are unavailable, then Teams tries the RTP via Transport Layer Protocol (TCP). The RTP flow is secured using Secure Real-time Transport Protocol (SRTP) in which only the payload is encrypted (Carolyn Rowe and others, 2018).

As to the Codecs, the Teams' Media traffic in the leg between the Teams' Cloud Media Processor and the SBC uses SILK, G.711, G.722 and G.729. It is possible to configure Teams also in "Media Bypass" mode, in this scenario the media traffic flows directly between the Teams' client and the SBC instead of flowing from Teams' client to Office 365 and then to SBC. The Media Bypass mode uses the same Codecs (Carolyn Rowe and others, 2021).

a. Teams and Exchange, Sharepoint, Onedrive

Microsoft Teams depends on Sharepoint, Exchange and Onedrive. Whenever a user creates a Team to collaborate, it automatically creates a Sharepoint area that stores all the files that are shared in the Channel conversations of that Team. Similarly, whenever a user creates a Channel (a channel called "General" is created by default every time a user creates a Team), it automatically creates an email account in Exchange so that everyone can send an email directly to that channel.

As to Onedrive, "For every user, the OneDrive folder Microsoft Teams Chat Files is used to store all files shared within private chats with other users (1:1 or 1:many), with permissions configured automatically to restrict access to the intended user only." (Mike Plumley and others, 2021)

3. TEAMS FORENSICS

We start with an overview about the average usage of Teams services made by a sample population of 1.000 Microsoft Office users during the first three months of 2021 in a medium pandemic scenario when most of the users have been collaborating and communicating staying at home.

We may get the Teams' usage information from the "**Usage Reports**" in the "Teams admin center" selecting the reports for "Teams user activity", "Teams device usage" and "PSTN and SMS (preview) usage" (Figure 6).

	Microsoft Teams a	dmin cent	ter
දීලී ි	Teams	\sim	
ا	Devices	\checkmark	Analytics & reports
۲	Locations	\sim	Analytics and reports will help you create different types of reports to get insights an
දර	Users		reports will help you better understand usage patterns so you make better business
÷	Meetings	\sim	View reports Downloads
Ę	Messaging policies		View reports Downloads
BŶ	Teams apps	\checkmark	Report Date range
ල	Voice	\checkmark	Select report \checkmark Select date range \checkmark
	Policy packages		Apps usage
	Analytics & reports	^	PSTN blocked users
	Usage reports		PSTN minute and SMS (pre
3	Org-wide settings	\checkmark	PSTN and SMS (preview) u Teams device usage
			Teams live event usage
			Teams usage
			Teams user activity

Figure 6: Usage Reports in the Teams admin center

Specifically, for "PSTN and SMS (preview) usage" we have selected the data about "Direct Routing" since this was the case study scenario that we are investigating.

The Microsoft Teams admin center allows us to export the reports to Excel, and this is the option we have selected. Table 1 shows a high-level summary of the data extracted.

Usage	Last 7 days	Last 30 days	Last 90 days				
Total users of Teams services	1.171	1.224	1.272				
1:1 Calls	36.368	139.960	419.001				
Total Audio time	570 days 23 hours 12 minutes	2251 days 7 hours 6 minutes	6882 days 4 hours 2 minutes				
Total Video time	225 days 9 hours 56 minutes	881 days 1 hours 56 minutes	2587 days 12 hours 1 minutes				
Average audio time per user	12	44	130				
Average video time per user	5	17	49				
Windows PC users	1.141	1.183	1.222				
Mac users	4	9	13				
iOS Phone users	247	270	294				
Android Phone users	252	280	304				
Linux users	0	0	1				
Web browser users	15	64	139				
Total number Teams PSTN calls	6.536	28.706	96.394				
Total time Teams PSTN calls	12 days 1 hours 12 minutes	53 days 21 hours 49 minutes	180 days 4 hours 49 minutes				
	Table 1: Teams' usage data						

Table 2 shows a drill down on data extracted from the Microsoft Teams Admin Center with the timings of the 10 users more active according to their usage of Audio and Video time during the last 7 days. It is apparent that there is a surprisingly large fraction of time dedicated by users for communicating with Teams and this is what we must be ready to investigate with a forensic methodology.

UserName	AudioTime	VideoTime
- C	2 days 3 hours 10 minutes	0 days 5 hours 23 minutes
	2 days 2 hours 37 minutes	1 days 2 hours 38 minutes
	1 days 23 hours 27 minutes	0 days 5 hours 37 minutes
	1 days 21 hours 58 minutes	0 days 1 hours 5 minutes
	1 days 18 hours 30 minutes	0 days 6 hours 2 minutes
▝▂▔▃▁▆▀▝▖⋛▆▙▁▔▁▋	1 days 17 hours 52 minutes	0 days 5 hours 56 minutes
∃_∃≕⊤≂≈ <mark>∎</mark> ∰≈∎≈.∎	1 days 14 hours 27 minutes	0 days 14 hours 52 minutes
1.7:00:0 • 20:0 • 0	1 days 13 hours 34 minutes	0 days 12 hours 25 minutes
= <u>_</u> =_ <u>=</u> =_=	1 days 13 hours 26 minutes	0 days 5 hours 52 minutes
n fail-lei an	1 days 13 hours 2 minutes	0 days 7 hours 48 minutes

Table 2: Sample of a drill down on Teams' usage data in the last 7 days

The **Microsoft Call Quality Dashboard** in the Microsoft 365 admin center stores additional information about the usage of Teams. It is designed to present the Teams' Overall Call Quality and it can provide the call quality data measured in each network segment³. This information might help if the forensic investigator should identify an activity that somehow temporarily compromised the performance of a sub network.

Teams stores the contents of the users (chat, files...) in Sharepoint, One Drive and Exchange according to the type of content. The knowledge of the integration between Teams and the other above-mentioned services allows the IT administrators to create the policies to maintain, delete, monitor, and search the content.

The **Content search in the Microsoft 365 compliance center** (Figure 7) allows for searching and understanding when a specific Teams' content was last accessed and by whom.

³ To get the call quality data split by network segment, the network topology must be uploaded in the Tenant.

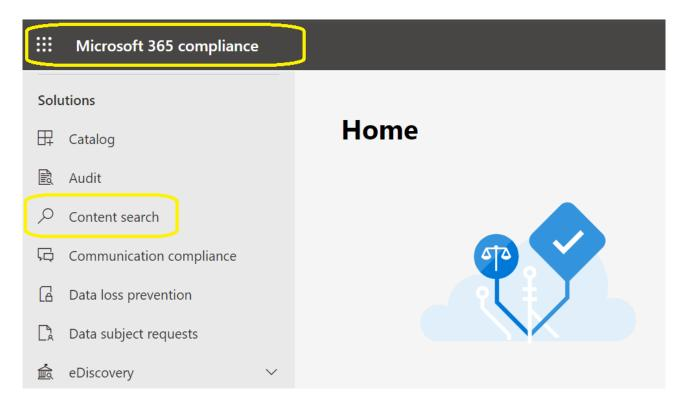


Figure 7: Content search in the Microsoft 365 compliance center

Let's create a search condition as in Figure 8, then write the keyword in a Private chat conversation and in a Channel conversation as in Figure 9 and Figure 10. We may now run our content search and find an exportable report about who has ever written that keyword and where (Figure 11).

In order to understand the results shown in Figure 11 let's remind that "For a cloud-based user, Teams chat data (also called 1x1 or 1xN chats) is saved to their primary cloud-based mailbox." (Mark Johnson and others, 2021) and "Records for messages sent in a private channel are delivered to the mailbox of all private channel members, rather than to a group mailbox. The titles of the records are formatted to indicate which private channel they were sent from." (Mark Johnson and others, 2021).

Similarly, we may use the Advanced eDiscovery in the Microsoft 365 compliance center that is "...the electronic aspect of identifying, collecting and producing electronically stored information (ESI) in response to a request for production in a lawsuit or investigation. Capabilities include case management, preservation, search, analysis, and export of Teams data. This includes chat, messaging and files, meeting and call summaries. For Teams meetings and Calls, a summary of the events that happened in the meeting and call are created and made available in eDiscovery." (Laura Williams and others, 2021). For the private nature of the data that can be discovered, using the eDiscovery functionalities requires appropriate permissions or roles that can run and export the findings. "The primary eDiscovery-related role group in Security & Compliance Center is called eDiscovery Manager. There are two subgroups within this role group. eDiscovery Managers... [and] ...eDiscovery Administrators". (Mark Johnson and others, 2021)

Edit search	
 Name and description Locations 	Define your search conditions Query language-country/region: None P
 Conditions 	
O Review your search	ENIGMA Show keyword list
	$+$ Add condition \sim
	Back Next

Figure 8: Search condition

Activity	Chat ∽ = ⊠	SS Stefano Emeri Chat Files 2 more - +] ĉ	
(=) Chat	* Recent	Today		
teams	SS Stefano - 11:12 You:	11:08 Ok,		
Calendar		11:09 Hi Stefano, I'm sending to you an information I should not tell anyone: the new device my company is launching will be called ENIGMA. Don't tell anyone!		
Calls Files				

Figure 9: Teams private chat

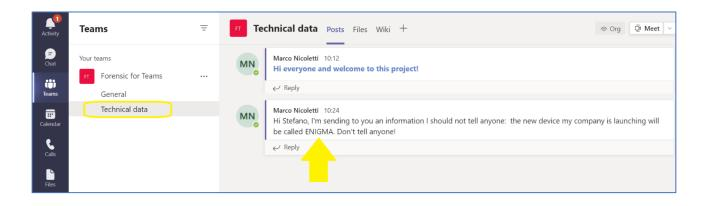


Figure 10: Teams channel conversation

	Microsoft 365 compliance						ŵ
C.S	Permissions						
Sol	utions	Forensic search	in Teams conversatior	IS			
毘	Catalog	Summary Search	statistics				
R	Audit	Search content					
P	Content search						
Ģ	Communication compliance	Condition report Download your search	condition report.				
G	Data loss prevention	Location type	Part	Condition	Locations with hits	Items	Size (MB)
D.	Data subject requests	Exchange	Primary	"ENIGMA"	3	3	0.06
Ŕ	eDiscovery 🗸 🗸	Top locations					
8	Information governance	Download your top loca	ations report.				
G	Information protection	Location		Location type	Items		Size
8⊾	Insider risk management	MarcoN@Teamsforensi	cs.onmicrosoft.com	Exchange	1		0.02
ūa	Records management	StefanoS@Teamsforens	ics.onmicrosoft.com	Exchange	1		0.02
500	Sattings	ForensicforTeams@Tear	msforensics.onmicrosoft.com	Exchange	1		0.02

Figure 11: Content search report

Let's now mention the **Legal Hold**. "When a reasonable expectation of litigation exists, organizations are required to preserve electronically stored information (ESI), including Teams chat messages that are relevant to the case. Organizations may need to preserve all messages related to a specific topic or for certain individuals... ... Within Microsoft Teams, an entire team or select users can be put on hold or legal hold. Doing that will make sure that all messages that were exchanged in those teams (including private channels) or messages exchanged by those individuals are discoverable by the organization's compliance managers or Teams Admins." (Mark Johnson and others, 2021).

The Table 3 lists the location where the Teams content is stored to help planning what locations submit to Legal Hold services.

Scenario	Content location
Teams chats for a user (for example, 1:1 chats,	User mailbox.
1:N group chats, and private channel	
conversations)	
Teams channel chats (excluding private	Group mailbox used for the team.
channels)	
Teams file content (for example, Wiki content	SharePoint site used by the team.
and files)	
Teams private channel files	Dedicated SharePoint site for private channels.
User's private content	The user's OneDrive for Business account.
Card content in chats	User mailbox for 1:1 chats, 1:N group chats, and
	private channel conversations or group mailbox
	for card content in channel messages.

Table 3: Content locations to place on legal hold to preserve Team's content. (Mark Johnson and
others, 2021)

4. FORENSICS OF A TEAMS' CALL

Every Teams' VoIP call is tracked in Microsoft 365 and the details can be accessed by the user interface of the Microsoft Teams admin center, by querying the Tenant with Microsoft Power BI (Business Intelligence), or by other specific tools like the AudioCodes One Voice Operations Center (OVOC) (AudioCodes, 2021).

Most of corporate Teams' environments allow their users to connect with Skype Consumer users and it is useful to recall that Skype Consumer users might have registered providing a fake name, and they could have connected from a public unmonitored or insecure network for which they obtained an account without providing any genuine information.

Figure 12, Figure 13 and Figure 14 show where the forensics investigator can search for the details of a VoIP call received by the user Marco Nicoletti. We see detailed information such as the drivers of microphone, speaker, and Wi-Fi of the caller's device and the network parameters registered for both parties during the call.

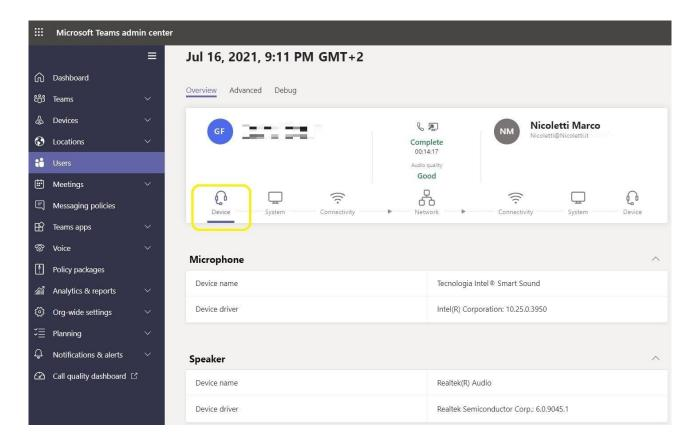


Figure 12: Sample of device parameters collected in the Microsoft Teams admin center.

	III Microsoft Teams admin center								
		≡	Users \ Nicoletti Marco \ Session						
ඛ	Dashboard		Jul 19, 2021, 9:16 PM GMT+2						
දීලී	Teams	\sim							
\$	Devices	\sim	Overview Advanced Debug						
٢	Locations	\sim							
ii	Users		GF	nplete Nicoletti @Nicoletti.it					
Ē	Meetings	\sim	00:	08:12 o quality					
Ę	Messaging policies			ood					
BŶ	Teams apps	\sim							
ල	Voice	\sim	Device System Connectivity Ne	twork Device Connectivity					
Å	Policy packages								
	Analytics & reports	\sim	Connectivity	^					
3	Org-wide settings	\sim	Network connection type	Ethernet					
Ĵ	Planning	\sim	Wi-Fi driver description	Scheda virtuale Microsoft Wi-Fi Direct;Intel(R) Wi-Fi 6 AX201 160M					
Ů	Notifications & alerts	~		Hz					
Ø	Call quality dashboard		Wi-Fi driver version	Microsoft:10.0.19041.1;Intel:22.60.0.6					
			Wi-Fi signal strength	0					

Figure 13: Sample of connectivity parameters collected in the Microsoft Teams admin center.

	Microsoft Teams adm	nin center				
		≡		Good		~
ଜ	Dashboard		Device System Connectivity		ectivity System	ر) Device
දීලී	Teams	\sim				
\$	Devices	\sim	Network stream from 🔽 💻 💻	- to Nicoletti Marco		~
	Locations	~				
Rebella	Users		Average round-trip time	14 ms		
_	Meetings	\sim	Maximum round-trip time	60 ms		
	Messaging policies		Average jitter	2 ms		
ß	Teams apps	\sim	Maximum jitter	22 ms		
	Voice	\sim	Average packet loss rate	0.07%		
	Policy packages					
<u> </u>	Analytics & reports	~	Maximum packet loss rate	1.96%		
୍ଲ ଆ	Org-wide settings	~				
ŭ ≣	Planning Notifications & alerts	~	Network stream from Nicoletti Marco t			^
	Call quality dashboard		Average round-trip time	15 ms		
ت			Maximum round-trip time	63 ms		
			Average jitter	2 ms		
			Maximum jitter	14 ms		
			Average packet loss rate	0.00%		
			Maximum packet loss rate	0.76%		

Figure 14: Network information of a call.

However, not all information is available in all scenarios: for example, the Wi-Fi driver description of the device of the caller is not available in the PSTN and Skype Consumer VoIP call scenarios. Table 4 shows the list of all the information stored in Microsoft 365 by Teams for both the caller and the recipient of the call.

Communication Detail	Notes
Microphone device name	
Microphone device driver	
Speaker device name	

Speaker device driver	
System name (Computer name)	
Operating System	
Network connection Type	Separately available for VoIP and for
	Desktop Sharing
Wi-Fi driver description	Separately available for VoIP and for
	Desktop Sharing
Wi-Fi driver version	Separately available for VoIP and for
	Desktop Sharing
Wi-Fi signal strength	Separately available for VoIP and for
	Desktop Sharing

Table 4: Information available for a call.

Whenever the investigator must collect information about a VoIP PSTN conversation from a Teams' Direct Routing Architecture (Figure 5) he/she could search for useful data also in the Session Border Controllers (SBC). The SBC acts as a gateway and a firewall for PSTN calls between Microsoft 365 and the PSTN network, therefore in the CDR history of the SBC each Inbound or Outbound call is shown subdivided into two trunks: one to Teams and the other one to the PSTN (the IP PBX in our scenario). Figure 15 shows an example of a Call-Detail Record (CDR) stored in a virtual AudioCodes SBC deployed in Azure: we may see information such as the phone number of the user who made the call, the phone number of the recipient of the call, the IP of the device that received the call in the PBX leg, the Office 365 IP that has received the call in Teams, the duration of the call and whether the call completed successfully, failed, received no answer, or terminated for other reasons. All this information can also be forwarded to a centrally managed CDR collector.

CALL END TIME	ENDPOINT TYPE	IP GROUP	CALLER	CALLEE	DIRECTION	REMOTE IP	DURATION	TERMINATION REASON	SESSION ID
13:10:18.408	SBC	IPG_PBX	+39041220440:	+390421364-	Outgoing		00:06:50	NORMAL_CALL_CLEAR	db01ef:9:65
13:10:18.408	SBC	IPG_TEAMS	+39041220440-8	+390421364~ 🗐	Incoming	52.114.75.24	00:06:50	NORMAL_CALL_CLEAR	db01ef:9:65
13:04:28.658	SBC	IPG_TEAMS	4102	+390412207	Outgoing	52.114.75.24		NO_ANSWER	db01ef:9:65
13:04:28.650	SBC	IPG_PBX	4102	+390412207	Incoming			NO_ANSWER	db01ef:9:65
13:01:18.588	SBC	IPG_PBX	+39041220440-	+390421365	Outgoing	-=132.100.50		GENERAL_FAILED	db01ef:9:65
13:01:18.588	SBC	IPG_TEAMS	+39041220448-8	+390721365	Incoming	52.114.75.24		GENERAL_FAILED	db01ef:9:65
12:54:25.078	SBC	IPG_TEAMS	+390412204384	+390412203	Incoming	52.114.75.24		BUSY	db01ef:9:65
12:54:25.078	SBC	IPG_PBX	+39041220438-	+390712203	Outgoing			BUSY	db01ef:9:65
12:20:36.392	SBC	IPG_TEAMS	4112	+390412207	Outgoing	52.114.75.24		NO_ANSWER	
12:20:36.383	SBC	IPG_PBX	4112	+390712207	Incoming			NO_ANSWER	db01ef:9:64

Figure 15: Sample of SBC CDR.

The SBC allows to collect also SIP logging. Figure 16 shows a sample of SIP logs collected during a phone call.

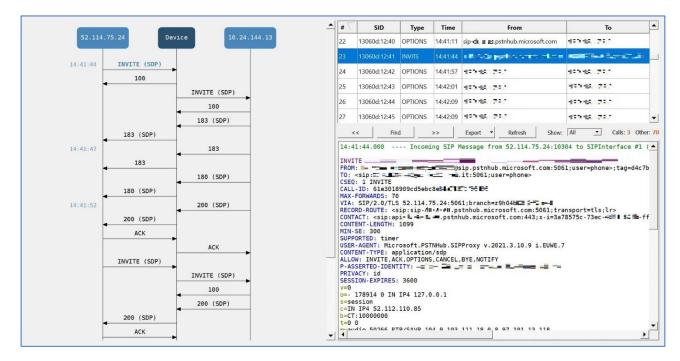


Figure 16: SBC Logging.

In the CDR of Figure 15 and in the SIP logs of Figure 16 we see remote connections with the IP 52.114.75.24 and 52.112.110.85, those are, as a matter of

fact, the IPs published by Microsoft for Office 365 Teams in the ranges 52.112.0.0/14 and 52.120.0.0/14 (Carolyn Rowe and others, 2021).

SBC logging information for an environment with one thousand regular users average to about 150-200 Mbyte of uncompressed data (about 20Mbyte compressed) every day for every SBC in use⁴. Moreover, the logging is strictly chronological and therefore several calls overlap in the logging trace. Not all the software that is available to analyse SIP messages can open very large files. It is therefore important to plan, in advance, which procedure should be used in the event of a forensic investigation, considering specific software like OVOC (AudioCodes, 2021) or custom manipulation of text files to pre-select the parts of the logging files that are relevant for the investigation.

The SBC also provides CODEC transcoding features. This means that the SBC can decrypt the SRDP traffic from Teams to PSTN and vice versa and that it is possible to collect the RDP traffic in the SBC to listen to all the voice conversations of the users in both directions. Figure 17 shows an example of reproducing the audio call made by a Teams' client to a mobile phone on PSTN through the SBC. The blue wave initiates with the tone ringing, then continues with the audio sent by the PSTN mobile device, the dark grey wave reproduces the audio from the Teams' client.

⁴ Usually in a production environment there are several SBC deployed for redundancy.

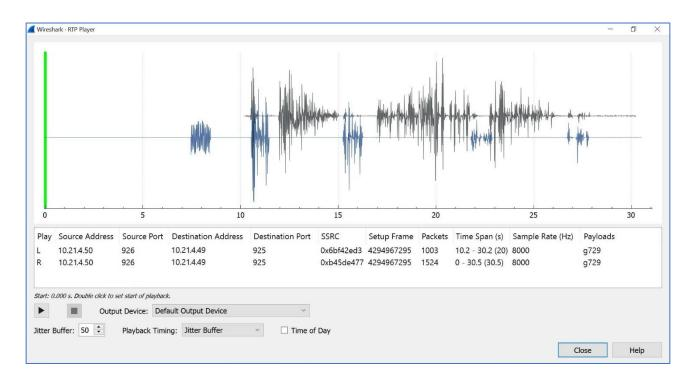


Figure 17: Collecting the Audio of PSTN calls.

In Appendix B we describe the detailed steps to configure the AudioCodes SBC to collect the CDR, the SIP Logs, and the Audio of VoIP calls.

5. WALKIE TALKIE

"The Walkie Talkie app in Teams provides instant push-to-talk (PTT) communication... Walkie Talkie allows users to connect with their team using the same underlying channels they're members of. Only users who connect to Walkie Talkie in a channel become participants and can communicate with each other using push-to-talk, one at a time." (Heidi Payne and others, 2021)

In short, the Walkie Talkie App simulates a radio device on Android, and it uses the Channels in Teams as if they were frequency channels to which the user could tune its device. Like any radio communication, only one user at a time can use the channel to speak, but every user that is connected to the channel can hear the audio conversations, exactly as if they were using a traditional walkie talkie radio. The difference is that the users of Walkie Talkie must authenticate the App in Office 365 offering the opportunity to the administrators to enforce the security and compliance controls we have so far discussed. Figure 18 shows an example of the Walkie Talkie App installed on an Android phone, connected to a Team's channel and ready to talk.



Figure 18: Walkie Talkie app on a mobile device.

We analysed the network traffic of a Walkie Talkie communication and we checked if the Microsoft Teams admin center functionalities could be used to discover the resilient information of Walkie Talkie communications. The Android Wi-Fi network traces that we collected during our test show that the walkie talkie client has been communicating with several IPs in the range published by Microsoft for Office 365 Teams. Apart from the traffic to Microsoft for Office 365, during our test the Android device with the Walkie Talkie App made traffic only to Google (not relevant for our analysis) and with the local gateway, to which the Walkie Talkie App requested the DNS entry for "walkietalkie.teams.microsoft.com", the one we could see listed most of the times when we tracked the network traffic during a Walkie Talkie communication.

Figure 19 shows the network conversation of our Walkie Talkie App (IP 192.168.1.5) with the Microsoft for Office 365 IP range 52.112.0.0/14, among which the IP 52.114.74.99 of "walkietalkie.teams.microsoft.com".

Ethernet · 1	. IPv	4 · 6	TCP · 9	UDP										
ddress A	Port A	Addre	ess B	Port B	Packets	Bytes	Packets A \rightarrow B	Bytes A \rightarrow B	Packets $B \rightarrow A$	Bytes $B \rightarrow A$	Rel Start	Duration	Bits/s A \rightarrow B	Bits/s B \rightarrow A
92.168.1.5	48851	52.114	4.104.172	443	5	683	3	433	2	250	0.727369	0.0779	44k	2
92.168.1.5	38078	52.114	4.77.33	443	34	22k	21	20k	13	2538	0.945041	24.5994	6535	82
92.168.1.5	42429	52.114	4.74.99	443	7	579	4	354	3	225	8.592562	0.0777	36k	23
92.168.1.5	42428	52.114	4.74.99	443	33	6029	15	2501	18	3528	8.633261	14.3282	1396	196
92.168.1.5	37038	52.114	4.74.97	443	6	1244	4	620	2	624	8.637498	14.2181	348	35
92.168.1.5	42472	52.114	4.74.99	443	31	11k	17	4186	14	7265	8.988481	13.7996	2426	42
92.168.1.5	42473	52.114	4.74.99	443	27	11k	14	3944	13	7214	22.991771	15.8236	1993	364
92.168.1.5	46095	52.114	4.74.181	443	3	773	1	330	2	443	28.710377	0.1775	14k	1
92.168.1.5	42433	52.114	4.74.211	443	3	273	2	172	1	101	30.795856	0.0316	43k	2
Name resol	ution		✓ Limit to	display f	ilter		bsolute start time						Conv	versation Type

Figure 19: Office 365 IPs during a Walkie Talkie session

We have also been tracking the network traffic in the scenario of two Android devices connected in the same local Wi-Fi network and communicating together with Walkie Talkie App. In such scenario we could not find any direct traffic to/from the two clients, which means that all communications had been routed by Office 365 Teams IPs to which both clients were registered. As expected, we found that there is no SIP traffic in the network.

We have also verified that the communications made by Walkie Talkie are not tracked in the Microsoft Teams admin center "Meetings and Calls" tab. Figure 20 shows an example of the listed conferences and calls made by the user Marco Nicoletti and there is no evidence of the Walkie Talkie conversations that the same user made in that timeframe.

	iii Microsoft Teams admin center										
		≡	Users \ Nicoletti Marco	is \ Nicoletti Marco							
ଜ	Dashboard										
ۇن اغ	Teams	~	Nicoletti Marc	0	7-DAY QUALIT	Y	7-DAY ACTIVITY				
₽	Devices	\sim	e	. E. 🛛	Phone number			3			
٢	Locations	\sim	Ita	- •	+39 06 🗰 🗰 🚍			Meetings			
	Users		NIM		Email MarcoN@Teamsforensics.onmi crosoft.com			8 Calls			
Ē	Meetings	~			Directory status Online			Cans			
Ę	Messaging policies				Online	🔳 Good 📕 Po	or 🔲 Unknown				
B	Teams apps	~									
ି	Voice	~	Account Voice Me	eetings & calls Policies							
?	Policy packages										
ÂÎ	Analytics & reports	~	Past meetings 63 meetings	& calls 🛈							
	Org-wide settings	\sim	Meeting or call ID	Start time ↓	When	Participants	Duration	Activity type			
	Planning	~	ad2f9289-9c96-4f23-bcc	Jun 29, 2021, 5:56 PM GMT+2	18 hours ago	🛯 1 Participant	00:00:00	Call			
	Notifications & alerts	~	b4ad39dc-7c92-4dc5-b4	Jun 29, 2021, 10:00 AM GMT+2	19 hours ago	🛯 2 Participants	00:31:25	Call			
Ø	Call quality dashboard 🖸		3910f84c-f74c-c58b-b39	Jun 29, 2021, 2:50 AM GMT+2	21 hours ago	සීපී 6 Participants	00:34:48	Conference			

Figure 20: Meeting & Call tracking tab for a Teams' user

In Appendix C we describe the lab environment that we used to track the Wi-Fi network communication to and from the Android device with the Walkie Talkie app installed.

6. CONCLUSIONS AND FUTURE ACTIVITIES

All VoIP conversations made by a Teams' client to another Teams' client or by a Teams' client to/from a PSTN device are tracked in the Microsoft 365 and a forensics analysis can be made using the services provided by the Microsoft Teams admin center or by connecting to the Microsoft 365 Tenant with Power BI tools.

The SBC logging is strictly chronological, the size of the information logged is significant. It is important to plan, in advance, which procedure should be used in the event of a forensic investigation, considering specific software or custom manipulation of log files to pre-select what may be relevant for the investigation.

All IPs and Ports used by Microsoft Teams VoIP services are known, reserved and public.

When a Teams' environment is connected to the PSTN by a Direct Routing architecture with managed SBC(s), the VoIP conversation made by a Teams' client to/from a device in the PSTN network can be tracked in the SBC(s) by the SBC administrator. Moreover, in such scenario the VoIP audio of both parties can be listened by the SBC administrator, including the initial ringing tones. The VoIP Audio can be regularly monitored using Wireshark and stored to perform further analysis later. Such investigations would be completely transparent for the PSTN provider, meaning that the PSTN provider cannot understand that the conversation of his/her customer has been tracked and listened in the SBC gateway.

The privacy and the confidentiality risks of integrating the IP data network of a Microsoft Teams' environment with the PSTN phone network can be mitigated by arranging and enforcing the available Microsoft 365 compliance rules, such as enforcing an Audit Log to track the administrators' activity and allowing the connection to the SBC(s) only from a specific server in Azure.

As a best practice, we recommend configuring the SBC(s) so that they accept connections only by the IP of a management server in Azure, to which it is possible to authenticate only trough Azure Bastion (Cheryl McGuire and Others, 2021).

The conversations made by Walkie Talkie App cannot be analysed using the services provided by the Microsoft Teams admin center. In practice, we may track a Walkie Talkie communication only by collecting the network traffic.

Compared to the traditional Walkie Talkie radio solutions, the Walkie Talkie App provides a great degree of security because the client devices register to the Teams' services, and it can be monitored in accordance with the security and compliance settings configured for the Microsoft 365 Tenant.

a. Next steps

Microsoft 365 Defender portal is available for each Microsoft tenant⁵ to group together different threat signals and to determine the full scope and impact of a threat. It consists of "…a unified pre- and post-breach enterprise defense suite that natively coordinates detection, prevention, investigation, and response across endpoints, identities, email, and applications to provide integrated protection against sophisticated attacks." (jcaparas and others, 2021).

Microsoft Defender for Endpoint is one of the suites available within the Microsoft 365 Defender portal to collect and retain for a default time of 180 days information from configured devices in a customer tenant including file data (such as file names, sizes, and hashes), process data (running processes, hashes), registry data, network connection data (host IPs and ports), and device details (such as device identifiers, names, and the operating system version). (jcaparas and others, 2021).

Our future activities will consist in creating a methodology and tools to leverage all the information discussed in this article and those available in the Microsoft 365 Defender portal to the purpose of collecting a rich and consistent set of evidence useful for any VoIP forensic analysis involving Microsoft Teams.

⁵ Specific licensing may be required.

APPENDIX A: UPSTREAM AND DOWNSTREAM ARCHITECTURES

Figure 21 shows a scheme with a typical Teams architecture with no integration of the traditional PSTN system.

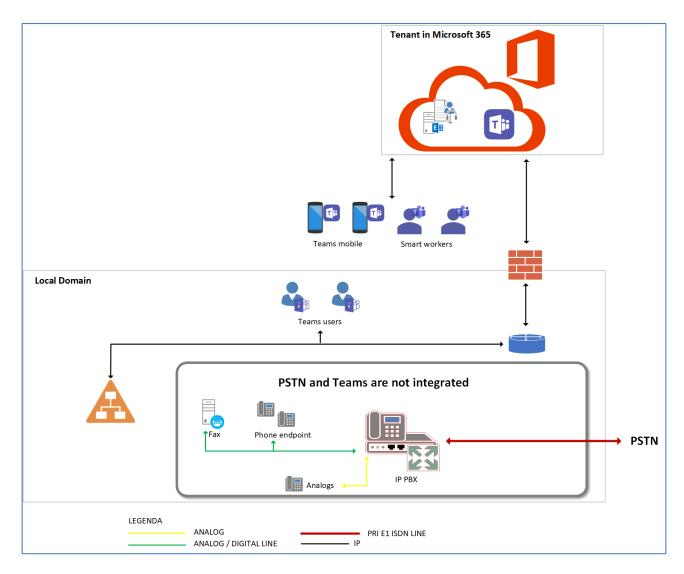


Figure 21: Teams architecture without PSTN integration

Figure 22 shows a scheme with a typical Teams architecture connected directly to a PSTN service provider.

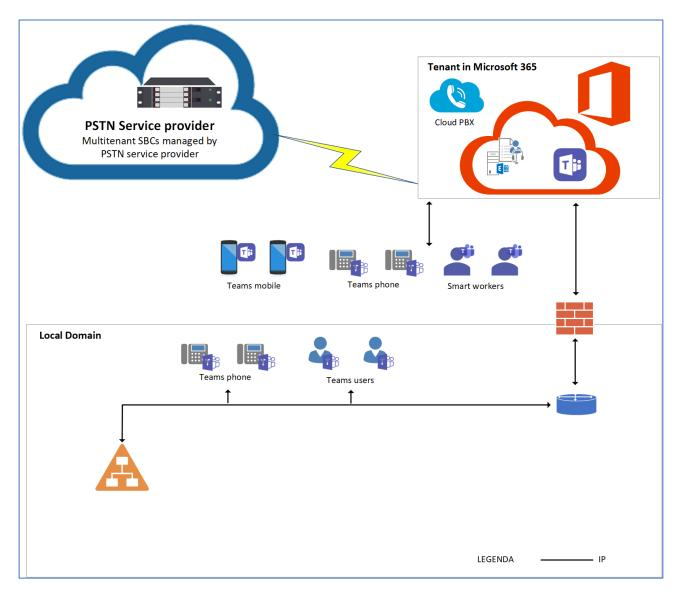


Figure 22: Teams architecture with a PSTN service provider.

Microsoft Teams can also be integrated with on-premise PBX:

- 1. "Downstream", where the local PBX remains connected to the PSTN provider;
- 2. "Upstream", where a Teams certified Gateway/SBC is placed between the PSTN provider and the local PBX.

The "Downstream" strategy offers different architectural choices, where the SBC can be virtual and placed in Azure or in an on-premises VM farm, or the SBC can be physical and placed on-premises. If the PBX has an IP interface and a license to allow IP traffic, then the connectivity between the Gateway/SBC and the PBX can be made via IP, otherwise when the Gateway/SBC is physical and placed on-premises, it is possible to connect the Gateway/SBC and the PBX using a physical BRI/PRI cable. This is a common scenario when there is an old PBX and it is not convenient to invest money to add IP connectivity on the PBX. Figure 23 shows the diagram using a BRI/PRI cable in an upstream architecture. In the "Upstream" scenario a physical component must be placed on premise to be linked to the BRI/PRI cables and/or to the PSTN, but most of the SBC services can still be provided by a virtual server placed in Azure or in a local VM farm.

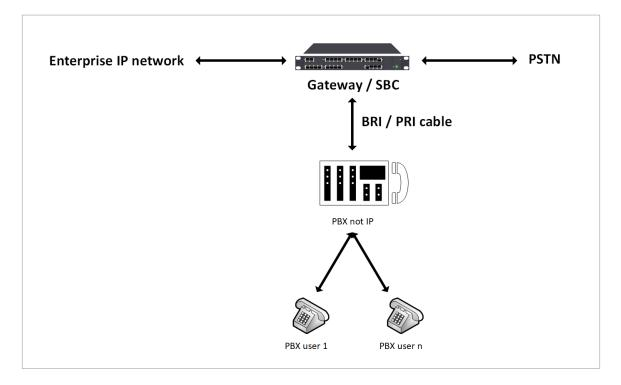


Figure 23: Sample of upstream scenario with BRI/PRI cable

APPENDIX B – METHODOLOGY FOR COLLECTING FORENSICS EVIDENCE FROM SBC

This Appendix describes how to collect Call-Detail Record (CDR), SIP Signaling logs and the Audio of a VoIP call from a virtual AudioCodes SBC deployed in Azure. This procedure would be the same for any virtual or physical AudioCodes SBC.

To collect Call-Detail Record (CDR) select "Monitor" in the main menu option of the SBC and then "SBC CDR History" as shown in Figure 24 and you will be presented with the list of the Call-Detail Record (CDR) stored in the SBC⁶. This information can also be forwarded to a centrally managed CDR collector

⁶ CDRs reset when you update firmware and reboot the SBC.

configuring the "SBC CDR Remote Servers" menu section as shown in Figure 25.

C audiocodes	SETU	P MONIT	FOR TI	ROUBLESHOOT	1			Save R	leset Act	tions 🗸 🗸 🗖	ij na s
Mediant VE SBC MONITOR										💭 Entity, para	meter, value
SRD All 👻											
PERFORMANCE MONITORING	^	CALL END TIME	ENDPOINT TYPE	IP GROUP	CALLER	CALLEE	DIRECTION	REMOTE IP	DURATION	TERMINATION REASON	SESSION
Success / Failure Ratio		13:10:18.408	SBC	IPG_PBX	+39041220440=	+390421364-	Outgoing	-E=.132.100.50	00:06:50	NORMAL_CALL_CLEAR	db01ef:9:65
Average Call Duration		13:10:18.408	SBC	IPG_TEAMS	+39041220440-5	+390421364- 🖬	Incoming	52.114.75.24	00:06:50	NORMAL_CALL_CLEAR	db01ef:9:65
Performance Profile (0)		13:04:28.658	SBC	IPG_TEAMS	4102	+390412207	Outgoing	52.114.75.24		NO_ANSWER	db01ef:9:65
User Defined Failure PM (0)		13:04:28.650	SBC	IPG_PBX	4102	+390412207	Incoming	-mu.132.100.50		NO_ANSWER	db01ef:9:65
VOIP STATUS		13:01:18.588	SBC	IPG_PBX	+39041220440=	+390421365	Outgoing	-I32.100.50		GENERAL_FAILED	db01ef.9.65
A VOIP STATUS		13:01:18.588	SBC	IPG_TEAMS	+39041220448-5	+390721365	Incoming	52.114.75.24		GENERAL_FAILED	db01ef:9:65
SBC Registered Users		12:54:25.078	SBC	IPG_TEAMS	+3904122043	+390412203	Incoming	52.114.75.24		BUSY	db01ef.9:65
Proxy Sets Status		12:54:25.078	SBC	IPG_PBX	+390412204310	+390712203	Outgoing	HER.132.100.50		BUSY	db01ef:9:65
Registration Status		12:20:36.392	SBC	IPG_TEAMS	4112	+390412207	Outgoing	52.114.75.24		NO_ANSWER	db01ef:9:64
The Bisch action is rated as		12:20:36.383	000	IPG PBX	4112	+390712207	Incoming			NO ANSWER	db01ef;9.64

Figure 24: SBC CDR History.

	AudioCodes × 🗂 e Edit View Favorites Tools Help			
		NITOR TROUBLESHOOT SBC CDR Remote Servers		Save
	Mediant VE SBC TROUBLESHOOT	SDC CDR Remote Servers		- ×
(SRD All V	GENERAL		^
	슈 MESSAGE LOG	Index	0	
		Name		
	Logging Settings	Priority	5	Ţ
	Logging Filters (2)	Address		
\gg	CALL DETAIL RECORD	Port	22	
	<i>Call Detail Record Settings</i> SBC CDR Format (0)	Username	CDRAccount ×	
٢	SBC CDR Remote Servers (0)	Password	•••••	
	FTEST CALL	Path		
	DEBUG	Connect Timeout (sec)	15	
		Max Transfer Time (sec)	120	
		Last Transfer Time		
		Last Transferred File		~
			Cancel APPLY	

Figure 25: SBC CDR Remote Servers configuration.

We can use the SBC also to track the SIP logging information. The SIP Logging can be collected real-time by a Syslog Viewer, or it can be centrally collected

and managed for further analysis. AudioCodes provides a Syslog Viewer that can be freely downloaded from the AudioCodes Utilities⁷. For collecting the real time logs used in this article we used the version 1.58 shown in Figure 26, connected to the SBC selecting "File" and "Connect To…" as shown in Figure 27 and configuring the connection parameters as shown in Figure 28.

😁 About	×
Syslog Viewer	
Utility for recording and analyzing logs produced by AudioCodes Session Border Controller (SBC), Media Gateway and IP Phone devices.	
version: 1.58 (Jul 14 2021) support: <u>syslog-viewer@audiocodes.com</u> OK	

Figure 26: AudioCodes Syslog Viewer.

😁 Syslog Viewer										
File Edit View Too	ls Help									
🤳 Clean	Ctrl+N	0	Q	1	::	*	i	2	P- <type text=""></type>	- A
🦲 Open	Ctrl+O			1				1	ľ	
Save As	Ctrl+S									
Paste Clipboard	Ctrl+V									
💾 Write Log										
Write Log As										
00 Pause										
🔗 Connect To										

Figure 27: Syslog viewer menu.

⁷ AudioCodes Utilities: http://redirect.audiocodes.com/install/index.html

😁 Web Conne	ction X
	Receive logs from SBC/Gateway's Web interface. Note that this connection method is relatively slow and is not suitable for high volume of logs. IP address or hostname of the SBC Address: 10.0.0.1 Username: SBCAdminAccount
-Session Name:	Password: ••••••••••••••••••••••••••••••••••••
Status	
<u>.</u>	Connect Cancel

Figure 28: Syslog viewer connection parameters.

To configure the SBC to send the logs to a centrally managed server, we can select the section "Troubleshoot" of the SBC and configure the settings in the menu item "Logging settings" including the IP of the remote logging server as shown in Figure 29.

ediant VE SBC TROUBLESHOOT					
SRD All					
A MESSAGE LOG	Logging Settings				
	SYSLOG			ACTIVITY TYPES TO REPORT	
Logging Settings Logging Filters (2)	Enable Syslog	Enable	~	Select All	N
) CALL DETAIL RECORD	Syslog Server IP	* 10.21.4.49		Parameters Value Change Auxiliary Files Loading	V
TEST CALL	Syslog Server Port	514		Device Reset	
DEBUG	Log Severity Level	• Debug	~	Flash Memory Burning	
P DEBUG	Syslog CPU Protection	Enabled	~	Device Software Upgrade Non-Authorized Access	N
	Syslog Optimization	• Enabled	~	Sensitive Parameters Value Change	2
	VoIP Debug Level	Detailed	~	Login and Logout	
	Debug Level High Threshold	90		CLI Activity Action Executed	N

Figure 29: SBC Configure logging to remote server.

Collecting the audio evidence from a VoIP call requires an additional effort. First, we must configure the SBC to send the RDP traffic to the machine that we will use to collect the evidence. This can be done in the "Troubleshoot" section of the SBC by configuring the "Logging Filters" to include the "Signaling & Media & PCM" as shown in Figure 30 and in Figure 31.

Coudiocodes 5	ETUP MONITOR TROUBLESHOOT				Save Reset A	actions -	
Mediant VE SBC TROUBLESHOOT						₽ Entity,	parameter, valu
SRD All V							
A MESSAGE LOG	Logging Filters (2)						
							Q
Logging Settings	+ New Edit			→ → Show 10 V records per page			L.
Logging Filters (2)	INDEX +	FILTER TYPE	VALUE	LOG DESTINATION	LOG TYPE	MODE	
CALL DETAIL RECORD	0	Any Any		Debug Recording Server Syslog Server	Signaling & Media & PCM Signaling & Media & PCM	Enable	
TEST CALL		niy		Systog server	Signaling & Media & PCM	chable	
P TEST CALL	#0					1	
> DEBUG	#0						Edit
	GENERAL						
	Filter Type	Any					
	Value						
	Log Destination	Debug Recordi	ng Server				
	Log Type	 Signaling & Me 	dia & PCM				
	Mode	Enable					

Figure 30: SBC logging filters.

	NI Logging Filters			- x /e Reset A	ctions +
Mediant VE SBC THOUBLESHOOT	GENERAL Index Filter Type Value Log Destination Log Type Mode	0 Any Signaling Media Signaling & Media & PCM PSTN Trace DSTN Trace	Y	G TYPE naling & Media & PCM naling & Media & PCM	MODE Enable

Figure 31: SBC filter to log Media.

Second, we need to install Wireshark in the computer which is going to receive the logs. For our tests we used Wireshark Version 3.4.6 to collect the logs and Wireshark Version 3.4.7 to analyse the logs. Usually, you should find 4 audio streams in a recording trace:

- Incoming from Teams to SBC
- Outgoing from SBC device to PSTN
- Incoming from PSTN to SBC
- Outgoing from SBC device to Teams

In Wireshark we need to open the captured trace, select "Telephony", "RTP", "RTP Streams" and for each VoIP call we will be presented with something like what is shown in Figure 32, where each of the lines is an RTP Stream.

C-1554	926	K21898	925	0xb45de477	g729	3048	-1524 (-100.0%)	35.583
C 150	926	KA1698	925	0x542f68bb	5	1520	0 (0.0%)	35.583
CALCER 15.3	926	ICA PARA	925	0x6bf42ed3	g729	2006	-1003 (-100.0%)	31.778
ource Address	Source Port 926	Destination Address	Destination Port 925	SSRC 0x4d819e4b	Payload g729	Packets 1003	Lost 0 (0.0%)	Max Delta (m 31.778

Figure 32: RTP streams in a Wireshark VoIP capture.

Some of the flows may have duplicated packets and in general for a forensic analysis we prefer to create a single audio file with two channels, each representing the audio of one party of the call.

Wireshark allows us to view the filters used to select each of the RTP streams as shown in Figure 33, and AudioCodes provides a useful reference guide to understand how to debug audio streams on SBC installing in Wireshark a plugin to view the debug recording packets (ACDR)⁸.

		port==926 && ip.dst==: P capture with wireshark.pcapr									
Source Address	Source Port	Destination Address	Destination Port	SSRC	Payload	Packets	Lost	Max Delta (ms)	Max Jitter	Mean Jitter	Statu
0.21.4.50	926	10.21.4.49	925	0x4d819e4b	g729	1003	0 (0.0%)	31.778	3.958	1.864	
0.21.4.50	926	10.21.4.49	925	0x6bf42ed3	g729	2006	-1003 (-100.0%)	31.778	2.650	0.932	•
0.21.4.50	926	10.21.4.49	925	0x542f68bb	g729	1520	0 (0.0%)	35.583	3.318	0.862	
0.21.4.50	926	10.21.4.49	925	0xb45de477	g729	3048	-1524 (-100.0%)	35.583	2.265	0.431	•

⁸ The AudioCodes Quick Reference Guide to Debug voice with Wireshark:

https://www.audiocodes.com/media/13565/audiocodes-quick-reference-guide-how-to-debug-voice-with-wireshark.pdf

With this information, we can now elaborate our filter to select and to merge only the RTP streams we want. For example, in our scenario we achieved the result of cleaning the trace shown in Figure 17 with the following Wireshark filter: "(acdr.trace_pt == 35 and acdr.src_id == 36) or (acdr.trace_pt == 21 and acdr.src_id == 38)".

APPENDIX C – METHODOLOGY FOR COLLECTING FORENSICS EVIDENCE FROM WALKIE TALKIE

We set up the network lab environment shown in Figure 34 to analyse with Wireshark the Wi-Fi network communication to and from a Walkie Talkie App installed on an Android mobile device.

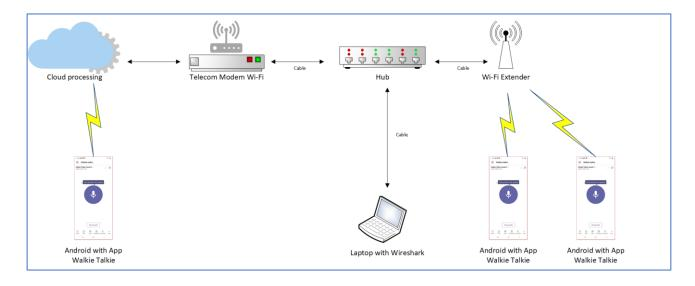


Figure 34: Lab set up to track and analyse the traffic from Teams Walkie Talkie App

The specification of the Android mobile device that we used to run the Walkie Talkie App that we monitored are listed in Table 5.

Mobile device	Galaxy M21
Android version	11
Android Kernel version	4.14.113-20747890
	#1 Tue Jan 12 22:57:51 KST 2021
Android Build version	RP1A.200720.012.M215FXXU2BUAC
Microsoft Teams version	1416/1.0.0.2021040701

Microsoft Teams Calling Software version	2021.06.01.30

Table 5: Mobile device and Microsoft Teams mobile version

The Android device with the Teams Walkie Talkie App that we monitored had the 192.168.1.5 IP address and the network traces show that the walkie talkie client has been communicating with several Office 365 Teams IPs in the range 52.112.0.0/14. By selecting in Wireshark "Statistics", "Conversations" and filtering for "(ip.addr == 52.112.0.0/14 && ip.addr == 192.168.1.5)" we got the traffic generated to/from the Walkie Talkie App during a Walkie Talkie session.

Figure 35 and Figure 36 show the traffic generated to/from the Walkie Talkie App during a Walkie Talkie session with another client connected to the same Team's Channel from outside the lab network. The MAC Address 80:58:f8:13:2b:5c belongs to the Android device where the App Walkie Talkie was installed, the IPs 52.114.x.x in the traces are all in the range of the IPs published by Microsoft for Office 365 Teams (Carolyn Rowe and others, 2021).

	irk Walkie Talkie cap	iture.pcapng										0 >
ile E	Edit View	Go Capture Ana	lyze Statistic	s Telephony W	/ireless To	ols Help						
	2 💿 📜	🗋 🔀 🙆 🔍 «	⊨ 🔿 😤 🛉	<u>↓</u> = •		R.						
(ip.ac	ddr == 52.112.	0.0/14 && ip.addr ==	192.168.1.5)								\times	-+
o.	Time	Source	Destinatio	n Protoc	ol Length	Info						
	11 0.727369	9 192.168.1.5	52.114.	104.172 TLSv1	1.2 313	Application	Data					
	12 0.761271	1 52.114.104.1	72 192.168	.1.5 TLSv1	1.2 96	Application	Data					_
	13 0.763907	7 192.168.1.5	52.114.	104.172 TCP	60	48851 → 443	[ACK]	Seq=260	Ack=43 Win=2	211 Len=0		
	14 0.800221	1 52.114.104.1	72 192.168	.1.5 TLSv1	1.2 154	Application	Data					
	15 0.805258	8 192.168.1.5	52,114.	104.172 TCP	60	48851 → 443	[ACK]	Sea=260	Ack=143 Win=	=211 Len=0		
Wirest	ark Conversations	s · Wireshark Walkie Talkie ca	nture peapor									-
	lark - Conversations	s · wirestidik walkie idikie ca	ipture.pcaping									
	nark - conversations	s · wiresnark warkie taikie ca	ipture.pcaping								3 7 76	
			UDP								_	
	ernet · 1 IPv	/4 · 6 TCP · 9	UDP	Packets A → B B	lytes A → B	Packets B → A	Bytes B	→ A Rel S	start Duration	Bits/s A \rightarrow B	Bits/s B → A	
Ether Addre	ernet · 1 IPv ess Â	/4 · 6 TCP · 9	UDP		iytes A → B 32k		1000	→ A Rel S 22k 0.72		Descrete the second		466
Ethe Addre	ernet · 1 IPv ess Â	Address B	UDP Packets Bytes		A		1000	10.00 10.00000		Descrete the second		
Ethe Addre	ernet · 1 IPv ess Â	Address B	UDP Packets Bytes		A		1000	10.00 10.00000		Descrete the second		
Ethe Addre	ernet · 1 IPv ess Â	Address B	UDP Packets Bytes		A		1000	10.00 10.00000		Descrete the second		
Ether Addre 80:58	ernet · 1 IPv ess Â b:f8:13:2b:5c	Address B F e0:b9:e5:af:08:ee	UDP 'ackets Bytes 149 54k	81	32k		1000	10.00 10.00000		Descrete the second		466
Ether Addre 80:58	ernet · 1 IPv ess Â	Address B	UDP 'ackets Bytes 149 54k		32k		1000	10.00 10.00000		Descrete the second		466

Ethernet · 1	. IPv	4 · 6	TCP · 9	UDP										
Address A	Port A	Addr	ess B	Port B	Packets	Bytes	Packets A \rightarrow B	Bytes $A \rightarrow B$	Packets $B \rightarrow A$	Bytes $B \rightarrow A$	Rel Start	Duration	Bits/s A \rightarrow B	Bits/s $B \rightarrow A$
92.168.1.5	48851	52.11	4.104.172	443	5	683	3	433	2	250	0.727369	0.0779	44k	2
92.168.1.5	38078	52.11	4.77.33	443	34	22k	21	20k	13	2538	0.945041	24.5994	6535	8
92.168.1.5	42429	52.11	4.74.99	443	7	579	4	354	3	225	8.592562	0.0777	36k	2
92.168.1.5	42428	52.11	4.74.99	443	33	6029	15	2501	18	3528	8.633261	14.3282	1396	19
92.168.1.5	37038	52.11	4.74.97	443	6	1244	4	620	2	624	8.637498	14.2181	348	3
92.168.1.5	42472	52.11	4.74.99	443	31	11k	17	4186	14	7265	8.988481	13.7996	2426	42
92.168.1.5	42473	52.11	4.74.99	443	27	11k	14	3944	13	7214	22.991771	15.8236	1993	36
92.168.1.5	46095	52.11	4.74.181	443	3	773	1	330	2	443	28.710377	0.1775	14k	1
92.168.1.5	42433	52.11	4.74.211	443	3	273	2	172	1	101	30.795856	0.0316	43k	2
Name resol	ution		☑ Limit to	display f	ilter		bsolute start time						Con	versation Type
Name resol	ution		✓ Limit to	display f	ilter		bsolute start time		Сору	 Follow St 	tream	Graph	Close	ersation

Figure 36: Office 365 IPs during a Walkie Talkie session⁹

Apart from the traffic to the IPs published by Microsoft for Office 365 Teams, the Android device with the Walkie Talkie App made traffic only to Google (not relevant for our analysis) and with the local gateway IP 192.168.1.1. This information is clearly visible in Figure 37¹⁰. The same figure also shows the evidence of the App Walkie Talkie requesting the DNS entry for "walkietalkie.teams.microsoft.com". Figure 38 shows that a public DNS query for "walkietalkie.teams.microsoft.com" returns the IP 52.114.74.99 that is in fact the one we traced in the network traffic during a Walkie Talkie communication. Figure 39 shows that there was no SIP traffic at all in the Walkie Talkie trace.

⁹ On Wireshark set the filter for the IPs to be visualized, then select "Statistics" and "Conversations" and flag "Limit the result to the visualizing filter."

¹⁰ Please note the "Not" condition before the clause ip.addr = 52.112.0.0

Wire	eshark Walkie Talkie captur	e.pcapng			- 0 ×
File	Edit View Go	Capture Analyze	Statistics Telepho	ony Wirele	ess Tools Help
4		N 🐼 🙆 ۹ 👄 🛛	⇒ 🕾 🗿 🛃	E Q C	
. (!		0/14 && ip.addr == 192			× •
No.	Time	Source	Destination	Protocol	Length Info
Г	23 2.202191	192.168.1.5	142.250.184.35	TLSv1.2	97 Encrypted Alert
	24 2.204140	192.168.1.5	142.250.184.35	ТСР	66 48485 → 443 [FIN, ACK] Seq=32 Ack=1 Win=176 Len=0 TSval=2244925 TSv
	25 2.218230	142.250.184.35	192.168.1.5	TCP	60 443 → 48485 [RST] Seq=1 Win=0 Len=0
	26 2.220126	142.250.184.35	192.168.1.5	ТСР	60 443 → 48485 [RST] Seq=1 Win=0 Len=0
	106 8.874450	192.168.1.5	192.168.1.1	DNS	92 Standard query 0x0ed9 A walkietalkie.teams.microsoft.com
	111 8.973114	192.168.1.1	192.168.1.5	DNS	241 Standard query response 0x0ed9 A walkietalkie.teams.microsoft.com
	136 9.742844	192.168.1.5	142.250.184.67	TLSv1.2	97 Encrypted Alert
	137 9.748244	192.168.1.5	142.250.184.67	TCP	66 46017 → 443 [FIN, ACK] Seq=32 Ack=1 Win=509 Len=0 TSval=2247189 TS
	138 9.758433	142.250.184.67	192.168.1.5	ТСР	60 443 → 46017 [RST] Seq=1 Win=0 Len=0
	139 9.764018	142.250.184.67	192.168.1.5	тср	60 443 → 46017 [RST] Seq=1 Win=0 Len=0
	211 20.591318	192.168.1.5	142.250.180.131	TLSv1.2	97 Encrypted Alert
	212 20.593493	192.168.1.5	142.250.180.131	TCP	66 37518 → 443 [FIN, ACK] Seq=32 Ack=1 Win=210 Len=0 TSval=2250446 TS
	213 20.609358	142.250.180.131	192.168.1.5	тср	60 443 → 37518 [RST] Seq=1 Win=0 Len=0
	214 20.611238	142.250.180.131	192.168.1.5	ТСР	60 443 → 37518 [RST] Seq=1 Win=0 Len=0
	245 22.924822	192.168.1.5	192.168.1.1	DNS	92 Standard query 0x683f A walkietalkie.teams.microsoft.com
	252 22.986687	192.168.1.1	192.168.1.5	DNS	241 Standard query response 0x683f A walkietalkie.teams.microsoft.com

Figure 37: "NOT" Office 365 IPs during a Walkie Talkie session

🔤 Administrator: Command Prompt - nslookup
C:\>nslookup
Default Server: modemtim.homenet.telecomitalia.it
Address: 192.168.1.1
> walkietalkie.teams.microsoft.com
Server: modemtim.homenet.telecomitalia.it
Address: 192.168.1.1
DNS request timed out.
timeout was 2 seconds.
DNS request timed out.
timeout was 2 seconds.
Non-authoritative answer:
Name: ip-byoip-rtlclstr-prod-weu-01-rtls-wt-hub.westeurope.cloudapp.azure.com
Address: 52.114.74.99
Aliases: walkietalkie.teams.microsoft.com
rtlswt-prod-global.trafficmanager.net
>

Figure 38: NSLOOKUP DNS query for Walkie Talkie

W	ireshark Wa	Ilkie Talkie captur	e.pcapng		🥖 Wireshark · SIP Statistics · Wireshark Walkie Talkie capt	ure.pcapng			_		- 6
File	e Edit	View Go	o Capture	An	~						
\square	6		🖹 🔀 🙆	9	Request Method / Response Code	Count	Resent	Min Setup (s)	Avg Setup (s)	Ma: ^	
	Current 6	ilter: ip.addr =		-	180 Ringing	0	0	0.000000	0.000000		
	Current I	inter: ip.addr =	== 192.168.1	.5	100 Trying	0	0	0.000000	0.000000		
No.		Time	Source		✓ SIP Requests						
	97	8.707001	52.114.7	4.97	UPDATE	0	0	0.000000	0.000000		
	98	8.707810	192.168.	1.5	SUBSCRIBE	0	0	0.000000	0.000000		
	99	8.758447	52.114.7	4.99	SPRACK	0	0	0.000000	0.000000		0 TSval=116269
	100	8.842354	52.114.7	4.99	REGISTER	0	0	0.000000	0.000000		
	101	8.842354	52.114.7	4.99	REFER	0	0	0.000000	0.000000		
	102	8.842354	52.114.7	4.99	QAUTH	0	0	0.000000	0.000000		
	103	8.842354	52.114.7	4.99	PUBLISH	0	0	0.000000	0.000000		
	104	8.844762	192.168.	1.5	PRACK	0	0	0.000000	0.000000		TSval=224692:
	105	8.871305	192.168.	1.5	OPTIONS	0	0	0.000000	0.000000		
	106	8.874450	192.168.	1.5	NOTIFY	0	0	0.000000	0.000000		osoft.com
	107	8.913717	52.114.7	4.99	MESSAGE	0	0	0.000000	0.000000		
	108	8.913717	52.114.7	4.99	INVITE	0	0	0.000000	0.000000		
	109	8.913717	52.114.7	4.99	INFO	0	0	0.000000	0.000000		
	110	8.915239	192.168.	1.5	DO	0	0	0.000000	0.000000		0 TSval=224694
	111	8.973114	192.168.	1.1	CANCEL	0	0	0.000000	0.000000		eams.microsof
	112	8.988481	192.168.	1.5	BYE	0	0	0.000000	0.000000		<pre>Ø SACK_PERM=1</pre>
	113	9.022339	52.114.7	4.99	ACK	0	0	0.000000	0.000000		=0 MSS=1440 WS
<	11/	0 022020	102 168	1 5	<					~	5va1-22/6076
	_										
		11: 313 by			Display filter:					Apply)-4202-A8CE-1D
	Ethern	et II, Sro	: Motoro	.a_1:				Сору 5	ave as	Close	
<								Сору	ave as	Close	

Figure 39: No SIP traffic in a Walkie Talkie trace

REFERENCES

- AudioCodes. (2021, 06 28). One Voice Operations Center (OVOC). Retrieved from AudioCodes Ltd. Web Site: https://www.audiocodes.com/solutions-products/products/management-products-solutions/onevoice-operations-center
- Carolyn Rowe and others. (2018, 08 06). *Microsoft Teams call flows*. Retrieved from docs.microsoft.com: https://docs.microsoft.com/it-it/microsoftteams/microsoft-teams-online-call-flows
- Carolyn Rowe and others. (2021, 07 01). *Plan Direct Routing*. Retrieved from https://docs.microsoft.com/: https://docs.microsoft.com/en-us/microsoftteams/direct-routing-plan
- Cheryl McGuire and Others. (2021, 07 12). *What is Azure Bastion?* Retrieved from https://docs.microsoft.com: https://docs.microsoft.com/en-us/azure/bastion/bastion-overview
- Heidi Payne and others. (2021, 05 13). *Walkie Talkie app in Microsoft Teams*. Retrieved from https://docs.microsoft.com/: https://docs.microsoft.com/en-us/microsoftteams/walkie-talkie
- jcaparas and others. (2021, 06 09). *Microsoft 365 Defender*. Retrieved from https://docs.microsoft.com/: https://docs.microsoft.com/en-us/microsoft-365/security/defender/microsoft-365defender?view=o365-worldwide

- jcaparas and others. (2021, 07 29). *Microsoft Defender for Endpoint data storage and privacy.* Retrieved from https://docs.microsoft.com: https://docs.microsoft.com/en-us/microsoft-365/security/defender-endpoint/data-storage-privacy?view=o365-worldwide
- Laura Williams and others. (2021, 03 23). *Security and compliance in Microsoft Teams*. Retrieved from https://docs.microsoft.com/en-us/microsoftteams/security-compliance-overview
- Mark Johnson and others. (2021, 03 17). Assign eDiscovery permissions in the Security & Compliance Center. Retrieved from https://docs.microsoft.com: https://docs.microsoft.com/en-us/microsoft-365/compliance/assign-ediscovery-permissions?view=o365-worldwide
- Mark Johnson and others. (2021, 03 23). *Place a Microsoft Teams user or team on legal hold*. Retrieved from https://docs.microsoft.com/en-us/microsoftteams/legal-hold
- Mark Johnson and others. (2021, 5 11). Search for Teams chat data for on-premises users. Retrieved from https://docs.microsoft.com/: https://docs.microsoft.com/en-us/microsoft-365/compliance/search-cloud-based-mailboxes-for-on-premises-users?view=o365-worldwide
- Mark Johnson and others. (2021, 06 09). Use Content search in Microsoft Teams. Retrieved from https://docs.microsoft.com/: https://docs.microsoft.com/en-us/microsoftteams/content-search
- Mike Plumley and others. (2021, 04 22). *How SharePoint Online and OneDrive for Business interact with Microsoft Teams*. Retrieved from doc.microsoft.com: https://docs.microsoft.com/enus/microsoftteams/sharepoint-onedriveinteract#:~:text=For%20every%20user%2C%20the%20OneDrive,to%20the%20intended%20user%2 0only.

BIOGRAPHICAL INFORMATION

Massimo BERNASCHI has been 10 years with IBM working in High Performance Computing. Currently he is with the National Research Council of Italy (CNR) as Chief Technology Officer of the Institute for Computing Applications. He is also an adjunct professor of Computer Science at "Sapienza" and LUISS Universities in Rome. Email: massimo.bernaschi@cnr.it Marco NICOLETTI holds a University Degree in Computer Science and a master's degree in Computer and Information System Security. His experience includes 15 years with MICROSOFT and 12 years with PROGE-SOFTWARE. Email: nicoletti.marco@hotmail.it

DECLARATION OF INTEREST

Declarations of interest: none.

Funding: This research did not receive any specific grant from funding agencies in the public, commercial, or not-for-profit sectors.