Quantum heat engines with complex working media, complete Otto cycles and heuristics

Venu Mehta and Ramandeep S. Johal*

Indian Institute of Science Education and Research Mohali, Department of Physical Sciences,

Sector 81, S.A.S. Nagar, Manauli PO 140306, Punjab, India

(Dated: January 3, 2022)

Quantum thermal machines make use of non-classical thermodynamic resources, one of which is interactions between elements of the quantum working medium. In this paper, we examine the performance of a quasi-static quantum Otto engine based on two spins of arbitrary magnitudes subject to an external magnetic field and coupled via an isotropic Heisenberg exchange interaction. It has been earlier shown that the said interaction provides an enhancement of cycle efficiency for two spin-1/2 particles, with an upper bound which is tighter than the Carnot efficiency. However, the necessary conditions governing engine performance and the relevant upper bound for efficiency are unknown for the general case of arbitrary spin magnitudes. Analyzing extreme-case scenarios, we formulate heuristics to infer the necessary conditions for an engine with uncoupled as well as coupled spins model. These conditions lead us to a connection between performance of quantum heat engines and the notion of majorization. Further, the study of complete Otto cycles inherent in the average cycle also yields interesting insights into the average performance.

I. INTRODUCTION

Thermodynamics originated as an empirical study of steam engines, which blossomed into a framework of exceptional generality and simplicity. Quantum thermodynamics is an emerging research field that aims to extend classical thermodynamics and statistical physics into the quantum realm—offering new challenges and opportunities in the wake of a host of non-classical features. A dominant interest is to understand energy-conversion processes at length scales and temperatures where quantum effects become imperative. Inspired by our enhanced capabilities towards nanoscale design and control, this endeavour is being pursued by scientists from diverse backgrounds, such as statistical physics, quantum information, quantum optics, many-body physics and so on.

To lay foundations for technological breakthroughs, a variety of fundamental questions are being addressed—ranging from issues of thermalisation of quantum systems to examining the validity of thermodynamic concepts, such as definitions of work, heat, efficiency and power at the nanoscale. The accord between quantum mechanics and thermodynamics is yet to fully unfold [1–3]. Its fundamental implications have inspired numerous proposals for thermal machines based on quantum working media [4–49]. Two major issues which are addressed in such proposals, are: What are the performance bounds of heat engines working in quantum regime and what are the thermodynamic properties of these quantum systems which control these bounds? The performance analysis of various quantum analogues of classical heat engines serve as test bed to study different extensions of thermodynamic ideas in the quantum world. With the recent development of quantum information technology [50–53] and a number of interesting results, the study of quantum heat engines (QHEs) has drawn much interest. In fact, the past few years witnessed conducive studies exploring how the quantum statistics, discreteness of energy levels, quantum adiabaticity, quantum coherence, quantum measurement and entanglement affect the operation of heat engines and cycles in various experimental set-ups including trapped ions, transmon qubits and more [54–83].

Finite time thermodynamic cycles [32, 34, 84–96] and the study of open quantum systems [97–104] have drawn significant attention in the recent years. These studies aim to arrive at more practical estimates of the performance measures for these machines. However, the importance of quasi-static models of QHEs lies in the fact that they provide a benchmark against which we can compare the behavior of finite time or more realistic models of heat engines. A variety of quantum working substances have been used to model these QHEs. Amongst these, the study of simple, coupled quantum systems [6, 18, 30, 31, 105–114] can yield important insights into the role of quantum interactions in enhancing the performance of model thermal machines. In particular, an upper bound ($\eta_{\rm ub}$) for quantum Otto efficiency using coupled spin-1/2 particles has been obtained which is tighter than the Carnot bound ($\eta_{\rm C}$) [6, 18]. However, this upper bound seems to be violated for coupled spins with higher magnitudes [109].

^{*} e-mail: rsjohal@iisermohali.ac.in

It is apparent that as the quantum working medium becomes complex—as for a many-body system or when the energy spectrum is non-trivial, an exact analysis may become intractable. This is especially true when the working medium is neither a few-particles system with a simple energy spectrum nor a medium close to thermodynamic limit where some scaling law may aid in mathematical simplicity [115]. Thus, to target this intermediate regime, it seems useful to formulate heuristics. The latter are of significance in various disciplines such as cognitive science, behavioral economics and computer science, to name a few. Broadly speaking, a heuristic is a rule of thumb providing insights into the behavior of a system in the face of complexity or uncertainty [116–118]. The solution suggested by a heuristic may not be optimal or may simply be an approximate solution. However, the value of a heuristic lies in providing a shortcut method that requires a simpler analysis, thus trading accuracy and completeness for speed.

Based on this understanding, we analyze complete Otto cycles (COCs) to characterize the performance of our engine. In a COC, the working medium starts and ends in the same state. In general, during thermal interaction with reservoirs, the transitions in the system are not deterministic. We show that COCs which follow the second law under a certain operation (say as an engine), also yield conditions to analyze the global or average performance of the machine.

In this paper, we carefully make use of the information discerned from the energy-level structure of the working medium, as well as general relations between the canonical probabilities arising from interactions with heat reservoirs. The worst-case or best-case scenarios (WCS/BCS) under a given situation are employed to infer necessary conditions for an Otto engine. Thus, we are able to derive positive work condition and establish consistency with the second law of thermodynamics. We also infer an upper bound for the efficiency of the Otto cycle setting new benchmarks for Otto efficiency that is tighter than Carnot limit.

The paper is organized as follows. In Section II, we introduce our model of two coupled spins (s_1, s_2) as the working substance of the Quantum Otto engine. In Section II.A, various stages of the heat cycle are described and positive work condition for the uncoupled model is discussed. The proof for the same is sketched in Appendix A. In Section III, the spins are coupled and we find the coupling range in which positive work extraction is ensured (proofs are sketched in Appendices B and C) which is related to the notion of majorization in Section III.A and further used to order the system's energy levels for $J \neq 0$ in Section III.B. In Section IV conditions for maximal enhancement of coupled system's efficiency over the uncoupled model are discussed. An upper bound to engine's efficiency is also calculated in the considered domain of coupling. A detailed proof for the positive entropy production for the coupled system is sketched in Appendix D. In Section V, an analysis is carried out using the notion of complete Otto cycles. Finally, we discuss the results of our analysis in Section VI.

II. QUANTUM OTTO CYCLE

The working substance consists of two spins with arbitrary magnitudes, s_1 and s_2 , coupled by 1-D isotropic Heisenberg exchange interaction, in the presence of an externally applied magnetic field of magnitude B along z-axis. The system Hamiltonian in the first Stage of the cycle can be written as:

$$\mathcal{H}_1 \equiv H_1 + H_{int} = 2B_1 \left(s_1^{(z)} \otimes I + I \otimes s_2^{(z)} \right) + 8J\vec{s}_1.\vec{s}_2 \tag{1}$$

where J>0 is the strength of the anti-ferromagnetic coupling. $\vec{s}_1 \equiv \{s_1^{(x)}, s_1^{(y)}, s_1^{(z)}\}$, $\vec{s}_2 \equiv \{s_2^{(x)}, s_2^{(y)}, s_2^{(z)}\}$ are the spin operators for the first and the second spin respectively. H_{int} is the interaction Hamiltonian and H_1 is the free Hamiltonian. We have taken Bohr magneton $\mu_B=1$ and the gyromagnetic ratio for both spins has been taken to be 2 [119].

Let $n=(2s_1+1)(2s_2+1)$ be the total number of energy levels with $|\psi_k\rangle$ as the corresponding energy eigenstates. When the system is in thermodynamic equilibrium with a heat bath at temperature T, the density matrix ρ_1 for the working substance can be written as:

$$\rho_1 = \sum_{k=1}^n P_k |\psi_k\rangle\langle\psi_k|,\tag{2}$$

where $P_k = e^{-E_k/T}/Z$ are the occupation probabilities of the energy levels and $Z = \sum_k e^{-E_k/T}$ is the partition function for the system. We have put the Boltzmann constant $k_{\rm B}$ equal to unity.

Let us consider the case where one spin is an integer and other is a half integer. Some examples of such spin combinations are $(\frac{3}{2}, 2)$, $(\frac{1}{2}, 2)$, $(\frac{5}{2}, 4)$. The energy eigenvalues of the Hamiltonian \mathcal{H} for a general (s_1, s_2) coupling are shown in Fig. 1. It is to be noted that a term $8s_1s_2J$ common in all the eigenvalues has been neglected as

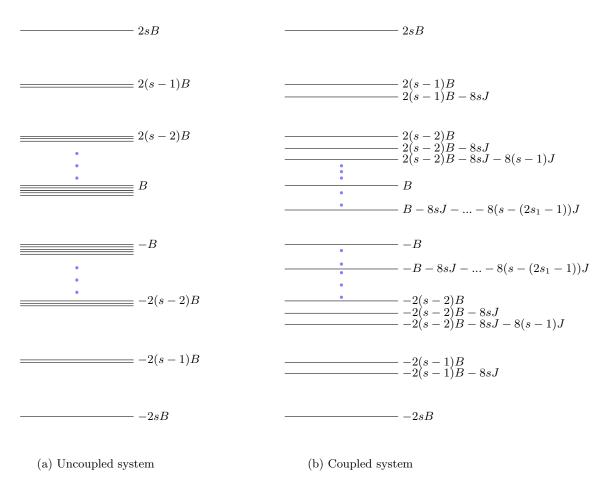


FIG. 1. The above figure shows the energy levels of the two-spins (s_1, s_2) system for (a) J = 0 and (b) J > 0. The degeneracy in the energy levels is lifted as the interaction is switched on $(J \neq 0)$. Here $s_1 < s_2$ and $s = s_1 + s_2$.

the physical properties of the system would be independent of it. The ordering of these energy levels would depend upon the conditions on the parameters which the positive work condition for the system would provide, which will be discussed in the coming sections.

II.A. The heat cycle

The four stages constituting the Otto cycle are as follows.

Stage 1: The system is at thermal equilibrium with a heat reservoir at temperature T_1 with energy e_k whose occupation probabilities are p_k and the corresponding density matrix is ρ_1 (here we are considering two non interacting spins with energy eigenvalues denoted by e_k and occupation probabilities by p_k).

Stage 2: The system undergoes a quantum adiabatic process after it is isolated from the hot bath and the magnetic field is changed from B_1 to a smaller value B_2 . Here, the quantum adiabatic theorem is assumed to hold according to which the process should be slow enough so that no transitions are induced as the energy levels change from e_k to e'_k . Stage 3: Here the system is brought in contact with a cold bath at temperature $T_2(< T_1)$. The energy eigenvalues remain at e'_k and the occupation probabilities change from p_k to p'_k with the external magnetic field at $B = B_2$ and the density matrix of the system is ρ_2 .

Stage 4: The system is detached from the cold bath and the magnetic field is changed from B_2 to B_1 with occupation probabilities remaining unchanged at $p_k^{'}$ and energy eigenvalues change back from $e_k^{'}$ to e_k such that only work is performed on the system during this step. Finally, the system is attached to the hot bath again and the cycle is completed such that the average heat absorbed is $q_{1,av} = \text{Tr}[H_1\Delta\rho]$, and the net work performed per cycle is $w_{av} = \text{Tr}[(H_1 - H_2)\Delta\rho]$. Here, $\text{Tr}[\cdot]$ denotes the trace operation, and $\Delta\rho = \rho_1 - \rho_2$. In this paper, we consider the free Hamiltonian of the form $H_i \equiv 2B_ih_0$ (i = 1, 2), where h_0 is an operator. We now have, $w_{av} = 2(B_1 - B_2)\text{Tr}[h_0\Delta\rho]$,

$\frac{1}{k}$	e_k
<u>n</u>	
1	-2sB
2,3	-2(s-1)B
4, 5, 6	-2(s-2)B
$(n/2-2s_1),,n/2$	-2(s-r)B
$(n/2+1),,(n/2+2s_1+1)$	2(s-r)B
(n-5), (n-4), (n-3)	2(s-2)B
(n-2),(n-1)	2(s-1)B
n	2sB

TABLE I. Levels indicating degeneracy and energy eigenvalues (e_k) for two uncoupled spins. Here, $s_1 < s_2$ with $s = s_1 + s_2$ and $r \equiv s - 1/2$.

and therefore, the efficiency in the absence of interaction is

$$\eta_0 = 1 - \frac{B_2}{B_1}. (3)$$

Let us first discuss about the positive work condition when s_1 and s_2 are non-interacting. The energy eigenvalues (e_k) of the free Hamiltonian, written in the order of increasing energy (if one spin is integer and the other is half integer) are listed in Table I and as can be seen many energy levels for the non-interacting system are degenerate. There is only one level with energy proportional to -s as well as s, two levels with energy proportional to -(s-1) as well as (s-1) and so on, the proportionality constant always being 2B. Therefore, denoting the degeneracy by "g" we have the following from Table I,

$$g_{|s|} = 1, \quad g_{|s-1|} = 2, \quad g_{|s-2|} = 3, ..., g_{|s-r|} = 2s_1 + 1$$
 (4)

such that the total number of energy levels are, $n=(2s_1+1)(2s_2+1)=2(g_{|s|}+g_{|s-1|}+g_{|s-2|}+\ldots+g_{|s-r|})$. The Stage 1 occupation probabilities are written as, $p_k=e^{-e_k/T_1}/z_1$, where $z_1=\sum_{k=1}^n e^{-e_k/T_1}$ is the partition function of the system which can be expressed as follows.

$$z_1 = 2\sum_{l=1}^{s+1/2} g_{|s-l+1|} \cdot \cosh\left[2(s-l+1)B_1/T_1\right].$$
(5)

The average heat exchanged with the hot reservoir is

$$q_{1,av} = \sum_{k=1}^{n} e_k \left(p_k - p_k' \right) = 2B_1 v, \tag{6}$$

where the primed probabilities are tabulated at $T = T_2$ and $B = B_2$. The average heat exchanged with the cold bath

$$q_{2,av} = \sum_{k=1}^{n} e'_k \left(p_k - p'_k \right) = 2B_2 v, \tag{7}$$

so that the work done on average is:

$$w_{av} = q_{1,av} - q_{2,av} = 2(B_1 - B_2)v. (8)$$

The explicit expression of v is given by Eq. (A.1). Since $B_1 > B_2$ is assumed, the system works as an engine on average, iff v > 0. We prove in Appendix A that the condition required to satisfy v > 0 is

$$\frac{B_2}{T_2} > \frac{B_1}{T_1}, \text{ or } B_2 > B_1 \theta,$$
 (9)

where $\theta = T_2/T_1$. Further, as proved in Appendix A, Eq. (9) implies $z_2 > z_1$ as well as

$$p_{1}^{'} > p_{1}, \quad \text{and} \quad p_{n}^{'} < p_{n}, \tag{10}$$

From the above conditions, we can make the following inferences. Positive work extraction is favoured when the occupancy of ground (top) level is more (less) at the cold bath than at the hot bath which suggests that heat is absorbed at the hot bath, decreasing (increasing) the occupancy of the ground (top) level, while heat is released at the cold bath, thus increasing (decreasing) the occupancy of the ground (top) level.

Since the working medium returns to its initial state (restoring the Hamiltonian as well as coming to be in equilibrium with the hot reservoir), the net change in entropy $\Delta S_{0,av}$ is due to the entropy changes only in the heat baths. The decrease in the entropy of the hot bath is $-q_{1,av}/T_1$ and increase in entropy of the cold bath is $q_{2,av}/T_2$. So, the net entropy change in one cycle is,

$$\Delta S_{0,av} = -\frac{q_{1,av}}{T_1} + \frac{q_{2,av}}{T_2} = \left(-\frac{B_1}{T_1} + \frac{B_2}{T_2}\right)v. \tag{11}$$

We have seen that $w_{av} > 0$ or v > 0 requires Eq. (9) to hold. Under these conditions, it follows that $\Delta S_{0,av} > 0$ and so the consistency with the second law is established at the level of average performance as an engine. Similarly, we observe that the efficiency satisfies: $\eta_0 < 1 - T_2/T_1 = \eta_C$.

III. THE COUPLED MODEL

Let us now couple the two spins, with J>0 being the anti-ferromagnetic coupling strength. The corresponding energy eigenvalues are shown in Fig. 1b, where the ordering of the eigenvalues can be considered when the coupling parameter J is small. Also, as the coupling is switched on, the degeneracy of the previously degenerate levels is now lifted. Let us express an energy eigenvalue of the coupled system as: $E_k = m_1 B - 8 m_2 J$, where $m_1 = -2s, ..., +2s$ and m_2 can only take positive values including zero, as shown in Table III in Appendix C. The values m_1 and m_2 depend on the index k, but we have omitted it here for brevity of notation.

Now, the average heat absorbed from the hot bath $(Q_{1,av})$, the heat rejected to the cold bath $(Q_{2,av})$ and the average work done in one cycle, $W_{av} = Q_{1,av} - Q_{2,av}$, are given as

$$Q_{1,av} = 2B_1X + 8JY,$$

$$Q_{2,av} = 2B_2X + 8JY,$$

$$W_{av} = 2(B_1 - B_2)X,$$
(12)

where

$$X = \frac{1}{2} \sum_{k=1}^{n} m_1(P_k - P_k'), \quad Y = \sum_{k=2}^{n-2} m_2(P_k' - P_k).$$
(13)

The spin dependent factors m_1 and m_2 are obtained from the expressions of the equilibrium occupation probabilities of the energy levels E_k (shown in Fig. 1), which in general are written as,

$$P_k = \frac{e^{-m_1 B_1/T_1 + 8m_2 J/T_1}}{Z_1}. (14)$$

For explicit expressions of P_k , refer to Table II in Appendix B. Z_1 is the *Stage 1* partition function of the system whose expression may be rewritten as,

$$Z_{1} = \begin{cases} \mathcal{Z}_{1} + 2\cosh\left[2(s-1)B_{1}/T_{1}\right] \cdot e^{8sJ/T_{1}} + \\ 2\cosh\left[2(s-2)B_{1}/T_{1}\right] \cdot \left(e^{8sJ/T_{1}} + e^{8(s-1)J/T_{1}}\right) + \dots + \\ 2\cosh\left[2(s-r)B_{1}/T_{1}\right] \cdot \left(e^{8sJ/T_{1}} + e^{8(s-1)J/T_{1}} + \dots + e^{8(s-(2s_{1}-1))J/T_{1}}\right), \end{cases}$$

$$(15)$$

where $\mathcal{Z}_1 \equiv 2\sum_{k=1}^{s+1/2} \cosh\left[2(s-k+1)B_1/T_1\right]$. Similarly, we can define P_k' , the canonical probabilities due to cold bath, by replacing $B_1 \to B_2$ and $T_1 \to T_2$ in the above expressions for P_k .

For the proof of PWC for the coupled model (Appendix B), we show that for the so-called worst case scenario (WCS), given by

$$P'_{k} < P_{k}, \ k = 2, 3, ..., n, \text{ and } P'_{1} > P_{1},$$
 (16)

along with Eq. (9), it follows that X > 0. Consistent with Eqs. (16) and (C.1), we then calculate the strictest condition on the allowed range of J (Appendix C) which is given by

$$0 < J < \frac{B_2 - B_1 \theta}{4s \left(1 - \theta\right)} \equiv J_c. \tag{17}$$

Therefore, we conclude that X > 0 or PWC is satisfied under Eqs (9) and (17) with the latter constituting the sufficient condition for the coupled system to work as an engine.

III.A. Majorization

Majorization [120] is a powerful mathematical concept that defines a preorder on the vectors of real numbers. It is particularly useful to compare two probability distributions. We will highlight its occurance in the context of the working regime of our engine by comparing the two equilibrium probability distributions.

Now, for the uncoupled model, the relevant probability distributions are the canonical probabilities $\{p_k\}$ and $\{p_k'\}$, which, at finite temperatures, are ordered as: $p_n < p_{n-1} < \cdots < p_1$ and $p_n' < p_{n-1}' < \cdots < p_1'$, respectively. In Lemma 2 of Appendix A, we proved that Eq. (9) is a necessary condition that ensures $w_{av} > 0$, in the regime of the so-called worst case scenario (WCS), given by

$$p'_{k} \leq p_{k}, \quad k = 2, 3, ..., n \quad \text{and} \quad p'_{1} \geq p_{1},$$

where the equality holds for $B_2/T_2 = B_1/T_1$. Therefore, the above relations imply

$$p'_{n} \leq p_{n},$$

$$p'_{n} + p'_{n-1} \leq p_{n} + p_{n-1},$$

$$\vdots$$

$$\sum_{k=1}^{n-1} p'_{k} \leq \sum_{k=1}^{n-1} p_{k},$$

$$\sum_{k=1}^{n} p'_{k} = \sum_{k=1}^{n} p_{k}.$$
(M)

The above set of conditions (M) is summarised by stating that $\{p_k^{'}\}$ majorizes $\{p_k\}$, and denoted as $\{p_k\} \prec \{p_k^{'}\}$. As a powerful tool, majorization can be used to prove other results too. Intuitively, it indicates that the distribution $\{p_k\}$ is more mixed than $\{p_k^{'}\}$. Thus, as an important consequence, $\{p_k\} \prec \{p_k^{'}\}$ implies that $S(p_k) \geq S(p_k^{'})$, where S(p) is the Shannon entropy of the distribution $\{p\}$ (proportional to the thermodynamic entropy of the working medium in equilibrium with a reservoir). In fact, this is expected, since the flow of heat for the engine is on the average from hot to cold. Then, along with heat, thermodynamic entropy is also lost to the cold reservoir. However, the condition of majorization is more general than the above mentioned relation between the entropies.

Similarly for the coupled model, we have shown that Eqs. (9) and (17) ensure $W_{av} > 0$ under the conditions: $P_k^{'} < P_k, \forall \ k=2,3,...,n$ and $P_1^{'} > P_1$. In general, we may write

$$P_{k}^{'} \le P_{k}; \quad k = 2, 3, ..., n \quad \text{and} \quad P_{1}^{'} \ge P_{1}.$$
 (18)

Thus, for the coupled model too, we can write down the set of conditions equivalent to Eq. (M), and infer that $\{P_k\} \prec \{P_k'\}$, which implies $S(P_k) \geq S(P_k')$. In other words, if the *Stage 3* equilibrium distribution majorizes *Stage 1* equilibrium distribution, then we have positive work extraction from the coupled system.

It is possible to find a range of parameter values which satisfy Eq. (18). In Fig. 2, we show the behavior of $(P_k - P_k')$ for (1/2, 1) system. It is observed that $(P_2 - P_2')$ changes sign within the range $[0, J_c]$, indicating that every condition of Eq. (18) may not hold in this range, especially at high bath temperatures. However, we observe that the majorization conditions continue to hold and $\{P_k\} \prec \{P_k'\}$, even if $P_2' > P_2$ (see Fig. 3).

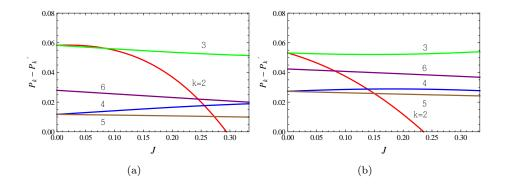


FIG. 2. (a) Variation of $P_k - P_k^{'}$ with the coupling factor J for (1/2,1) system, with k values ranging from 2 to 6. The parameters are set at $B_1 = 4$, $B_2 = 3$, with temperatures, a) $T_1 = 4$, $T_2 = 2$ and b) $T_1 = 6$, $T_2 = 3$. Here, $J_c = 1/3$. The value of J for which $P_2 - P_2^{'}$ (red curve) changes sign (from positive to negative) approaches J_c for lower temperatures (see also Fig. 3).

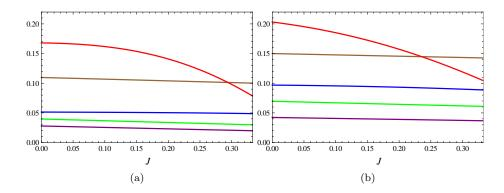


FIG. 3. (a) Majorization conditions shown by positivity of all quantities $P_6 - P_6'$ (purple), $\sum_{k=5}^6 P_k - P_k'$ (green), $\sum_{k=4}^6 P_k - P_k'$ (blue), $\sum_{k=3}^6 P_k - P_k'$ (brown), and $\sum_{k=2}^6 P_k - P_k'$ (red) as function of the coupling strength J for (1/2, 1) system of Fig. 2. The point where the red curve intersects the lower curve is where $P_2' = P_2$. It is seen that for higher bath temperatures (for a given ratio T_2/T_1), this point shifts to lower J values.

III.B. Energy level ordering

The actual arrangement of the energy eigenvalues depends on the positive work conditions derived above. As for the relative position of 2sB energy level, it will not change, because it is the highest energy eigenvalue of the system regardless of the coupling strength J. The ground state or the minimum energy state will be decided as follows.

There are two energy levels -2sB and -2(s-1)B - 8sJ which can possibly form the ground state of the coupled system, and their energy gap is |2B - 8sJ|. Given that $B_1 > B_2$ and $0 < J < J_c$, we can check that

$$J < J_c < \frac{B_2}{4s} < \frac{B_1}{4s}. (19)$$

The above implies that 2B-8sJ>0, thereby making -2sB as the lowest energy of the system and -2(s-1)B-8sJ as the energy of the first excited state. Now, Eq. (19) opens different possibilities for the arrangement of other energy levels. For example, the levels -2(s-2)B-8sJ-8(s-1)J and -2(s-1)B have an energy gap |-2B+8sJ+8(s-1)J|, and either of them can be at higher energy state than the other, and both the arrangements are acceptable. For concreteness, we assume the condition that there is no level crossing when B_1 is changed to a lower value B_2 . One way of arranging the energy levels, in accordance with Eq. (19), is shown in Fig. 1, which is assumed for the discussion that follows.

The net entropy production in one cycle ΔS_{av} for the coupled system, $\Delta S_{av} = -Q_{1,av}/T_1 + Q_{2,av}/T_2$, can be

written as:

$$\Delta S_{av} = 2X \left(\frac{B_2}{T_2} - \frac{B_1}{T_1} \right) + 8JY \left(\frac{1}{T_2} - \frac{1}{T_1} \right). \tag{20}$$

In the above expression, due to Eq. (9), the first term is always positive, but since $T_1 > T_2$, the sign of the second term depends on Y which may not be positive.

We will consider the WCS whereby under Eq. (16), all terms in the defining sum Y (Eq. (13)) are negative, thus making Y negative definite (note that $m_2 > 0$ for all k). Defining

$$Y_1 = -Y/s, \quad a = 2\left(\frac{B_2}{T_2} - \frac{B_1}{T_1}\right) > 0 \quad b = 8sJ\left(\frac{1}{T_2} - \frac{1}{T_1}\right) > 0,$$

we have, $\Delta S_{av} = aX - bY_1$. The condition, given by Eq. (17), on the coupling strength which ensures $W_{av} > 0$, implies that a > b. Then, for $Y_1 > 0$, we have shown in Appendix D that PWC for the coupled system encapsulated in Eqs (9) and (17) suffice to prove $X > Y_1$ and hence $\Delta S_{av} > 0$. This establishes the consistency of our engine with the second law, in the considered domain.

IV. EFFICIENCY ENHANCEMENT AND THE UPPER BOUND

In the above, we have established conditions for work extraction in the quantum Otto cycle for the coupled system and verified consistency with the second law. In this section, we explore how the coupling between the spins may enhance the efficiency of the engine.

The heat absorbed from the hot reservoir is given by: $Q_{1,av} = 2B_1X + 8JY$, where X and Y are as defined in Eq. (13). From the energy levels diagram, it is clear that the contribution 8JY to the exchanged heat comes solely from levels which depend on parameter J, apart from the field B. Now, since, $Q_{2,av} = 2B_2X + 8JY$, this 'extra' contribution to heat is not available for conversion into work, and is wasted if 8JY > 0. However, it may be utilized to enhance the efficiency of the cycle if 8JY < 0, thus effectively decreasing the heat absorbed from the hot reservoir. Remarkably, the WCS considered earlier implies that all terms entering the sum for Y are negative, and so with J > 0, we have $Y \le 0$. Thus, the WCS directly leads to regime where we can expect an enhancement of the efficiency. Thus, for the operational regime discussed in previous sections, we can rewrite the expression for efficiency, $\eta = 1 - Q_{2,av}/Q_{1,av}$ as follows.

$$\eta = \frac{\eta_0}{1 + \frac{8JY}{2XB_1}} = \frac{\eta_0}{1 - \frac{4sJY_1}{XB_1}} \tag{21}$$

where $Y_1 = -Y/s > 0$. We have proved in Appendix D that $X > Y_1$. With $B_1 > 4sJ$ (Eq. (19)), we obtain

$$\eta < \frac{\eta_0}{1 - 4sJ/B_1} < 1 - \frac{T_2}{T_1} = \eta_C,$$
(22)

where the second inequality follows due to the permissible range of J (Eq. (17)). Thus, the expression

$$\eta_{ub} = \frac{\eta_0}{1 - 4sJ/B_1} \tag{23}$$

constitutes an upper bound to the system's efficiency which is tighter than Carnot efficiency, and within the coupling range $0 < J < J_c$.

The above expression bounding the efficiency of Otto cycle is our main result of the paper. This expression is validated with numerical calculations in the discussion section. Note that η_{ub} given by Eq. (23) is dependent solely on the field values and the total spin of the two particles while it is independent of the bath temperatures. This expression generalizes the upper bound derived earlier in Ref. [6] for the $(\frac{1}{2}, \frac{1}{2})$ system.

We close this section with a remark on the three possible spin combinations for our (s_1, s_2) system.

- when one spin value is half-integral and other is integral
- when both valus are half-integral or both are integral

• when both are of the same magnitude (both as half-integral or integral)

In this paper, we have discussed the first case only. The only difference between the present case and the other two cases is that for the latter, when the spins are uncoupled, an energy level with zero energy and $2s_1 + 1$ -fold degeneracy occurs but that does not affect the performance of the system. The reason is that after the coupling is turned on between the spins, this energy state splits into $2s_1 + 1$ non-degenerate energy levels which depend only on the coupling factor J. Since J is kept fixed during the cycle, therefore these levels do not shift in a cycle and hence do not contribute to the average work resulting in the same PWC as already derived for the first case. Similarly, it can be seen that these levels do not change the condition for maximal efficiency enhancement and same upper bound can be obtained, whatever be the spin combination.

V. COMPLETE OTTO CYCLES

The working medium for the classical Otto cycle is usually a macroscopic system amenable to thermodynamic treatment. This medium may be a collection of statistically independent, non-interacting individual quantum systems or *elements*, such as spin-1/2 particles, or harmonic oscillators and so on. In the adiabatic step of the Otto cycle, the thermodynamic entropy of the working medium stays constant. This implies that there is no intrinsic control on the transitions experienced by individual elements of the working medium.

On the other hand, the working medium of a quantum Otto engine consists of individual elements. In a quasi-static cycle, the isochoric steps are stochastic while the adiabatic steps are deterministic. The quantum adiabatic step is executed slowly enough such that no transition is induced between energy levels of the element which continues to occupy its initial state throughout the process. Thus at the level of the ensemble, the occupation probabilities do not change during this process. Such a process thus imposes maximal control on the evolution of the isolated element, and it is described by a quantum unitary process.

Still, due to the stochastic nature of the contact with the reservoirs, the element may not return to its initial state, after the four steps of the cycle. Usually, we are interested in the average properties of the cycle by which the quantities like heat and work are defined at the ensemble level. In this section, we focus on the complete Otto cycles (COCs) inherent in the average Otto cycle considered in earlier sections. The reason that Otto cycle is so often studied in the quantum thermodynamics literature is that the contributions towards heat and work can be clearly separated into different steps—which helps in the analysis. This distinction also holds at the level of COCs; the interaction of the working medium with a reservoir involves only exchange of heat with the reservoir, whereas the quantum adiabatic step involves only work.

Consider, the COC shown as an engine in Fig. 4. If the working medium starts in energy level e_i , then by the end of the four stages, it is again found in level e_i . Such a cycle can either run forward as an engine, or backwards as a refrigerator. Analysing the performance of COCs is much easier since we are dealing with only two levels at a time without invoking occupation probabilities of the levels and any average quantities. Let us represent an energy eigenvalue of the uncoupled system as, $e \equiv m_1 B$, where m_1 varies from $m_1 = -2s, ..., \pm 2s$. Based on the final (f) and initial (i) values of m_1 , let us define the quantity $x = m_{1,f} - m_{1,i}$, ranging as $x = \pm 2, ..., \pm 4s$. Let q_1, q_2, w respectively denote the heat exchanged with the hot bath, cold bath and the work performed:

$$q_{1} = e_{f} - e_{i} = xB_{1},$$

$$q_{2} = e'_{f} - e'_{i} = xB_{2},$$

$$w = q_{1} - q_{2} = x(B_{1} - B_{2}).$$
(24)

With $B_1 > B_2 > 0$, we have $q_h, q_c > 0$ and w > 0, if x > 0. It is clear that for x > 0 (x < 0), a COC runs as an engine (refrigerator). The net entropy change (ΔS_0) is contributed only by the reservoirs. Thereby, we obtain

$$\Delta S_0 = -\frac{q_1}{T_1} + \frac{q_2}{T_2} = x \left(-\frac{B_1}{T_1} + \frac{B_2}{T_2} \right). \tag{25}$$

Now, for x > 0, the condition $B_2/T_2 > B_1/T_1$ ensures that $\Delta S_0 > 0$, or we may say that the second law is then satisfied at the level of COC. Note that there is a subtle difference in the statement about the second law at the level of a COC versus the average performance level. In the former case, x > 0 guarantees the operation of an engine, whereas the additional condition, $B_2/T_2 > B_1/T_1$, makes this operation consistent with the second law. On the other hand, for the average operation as an engine, we require v > 0 which itself requires the condition (9). The latter then automatically ensures consistency with the second law at the level of average performance.

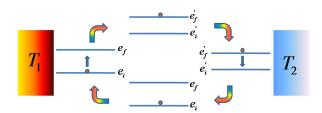


FIG. 4. Schematic of a complete Otto cycle (COC) as an engine using two heat reservoirs $(T_1 > T_2)$, involving two energy levels of the working medium. The heat absorbed from the hot reservoir is $q_1 = e_f - e_i$, while the heat rejected to the cold bath is $q_2 = e_f' - e_i'$. The work extracted per complete cycle is $w = q_1 - q_2$.

Also note that we do not impose the second law at the level of a COC, and the net entropy change for a COC may be negative, as for instance, with x < 0 or a COC operating as a refrigerator, if $B_2/T_2 > B_1/T_1$. Thus, we do not imply that COCs with $\Delta S_0 < 0$ do not happen. These observations lead to the following interesting conclusion about the uncoupled model. A consistency with the second law for the average performance as engine ensures consistency with the second law for a COC as engine, and vice versa.

Let us study the effect of coupling between the spins. Now, there are no degenerate levels. Expressing an energy eigenvalue of the coupled system as, $E \equiv m_1 B - 8 m_2 J$, where m_1, m_2 values are given in Table III. The levels with same m_1 were originally degenerate in the uncoupled model. For the coupled model, energy levels belong to the same band if they have the same value of m_1 , but have different values of m_2 . Also note that in every band, there is one level that stays at the same energy even after the coupling is switched on.

Now, for a COC between any two energy levels of the coupled system, the general forms of heat exchanged with the reservoirs, Q_1 , Q_2 , and the work performed, $W = Q_1 - Q_2$, can be written as

$$Q_1 = xB_1 + 8Jy,$$

 $Q_2 = xB_2 + 8Jy,$
 $W = x(B_1 - B_2),$ (26)

with $x = m_{1,f} - m_{1,i}$ and $y = m_{2,f} - m_{2,i}$. The net entropy change in one cycle is

$$\Delta S = -\frac{Q_1}{T_1} + \frac{Q_2}{T_2} = x \left(\frac{B_2}{T_2} - \frac{B_1}{T_1} \right) + 8Jy \left(\frac{1}{T_2} - \frac{1}{T_1} \right). \tag{27}$$

We discuss the possible COCs as below.

- 1. $\mathbf{x} \neq \mathbf{0}, \mathbf{y} = \mathbf{0}$: These cycles occur between any two different energy bands having the same m_2 . Therefore, if such a cycle proceeds as an engine (x > 0), its efficiency is $W/Q_1 = 1 B_2/B_1 = \eta_0$. From Eq. (27), this COC is consistent with the second law, for $B_2 > B_1\theta$.
- 2. $\mathbf{x} = \mathbf{0}, \mathbf{y} \neq \mathbf{0}$: These cycles are possible between energy levels of the same band i.e having same m_1 . The work performed is zero, and the heat exchanged is, $Q_1 = 8Jy = Q_2$. Thus, for y > 0, the corresponding efficiency is also zero.
- 3. $\mathbf{x}, \mathbf{y} \neq \mathbf{0}$ with the same sign: These cycles are possible between different bands for levels with different m_1 and m_2 . If such cycles proceed as engine i.e x > 0 (and y > 0), then the corresponding efficiency is

$$\eta = \frac{\eta_0}{1 + \frac{8yJ}{xB_1}} < \eta_0. \tag{28}$$

From Eq. (27), this type of COC is consistent with the second law for $B_2 > B_1\theta$, without imposing any further condition on the coupling strength $J \ge 0$. Therefore, if the second law allows COCs with $\eta = \eta_0$, then it also allows

COCs with $\eta < \eta_0$.

4. $\mathbf{x}, \mathbf{y} \neq \mathbf{0}$ with opposite signs: These cycles occur between energy levels of different bands with different m_1 and m_2 . If x > 0 for such cycles (and y < 0), the corresponding efficiency is

$$\eta = \frac{\eta_0}{1 - \frac{8|y|J}{xB_1}} > \eta_0. \tag{29}$$

From Eq. (27), this COC is allowed by the second law, if $B_2 > B_1\theta$ and

$$0 < J < \frac{x(B_2 - B_1 \theta)}{8|y|(1 - \theta)} \equiv J_a. \tag{30}$$

Now, we look for the values of x and y which place the most stringent condition on the second law (Eq. (27)), or, in other words, which make ΔS as the least positive. This will be the worst-case scenario (WCS) in this context, as other values of x and y would yield a larger upper bound J_a . Thus, the range imposed by the WCS will hold for all COCs, making all of them consistent with the second law.

The first term in Eq. (27) takes the minimum value if x = 2. For the second term, let $y_{\min} < 0$ denote the minimum value of y. Then, we obtain $-y_{\min} = [s + (s - 1) + ... + (s - (2s_1 - 1))] = s_1(2s_2 + 1)$. Substituting the above values of x and y in Eq. (30), we obtain the following range of J:

$$0 < J < \frac{B_2 - B_1 \theta}{4s_1(2s_2 + 1)(1 - \theta)} \equiv J_x. \tag{31}$$

Therefore, it follows that for $B_2 > B_1\theta$ and within the range $0 < J < J_x$, all the COCs perform as an engine and satisfy the second law.

Now, from the probabilistic or average analysis, we concluded that the conditions $B_2 > B_1\theta$ and the coupling range $0 < J < J_c$, ensure the average performance as an engine. To compare the two ranges for J, note that $s_1(2s_2+1) \ge s$, where the equality is obtained for $s_1 = 1/2$ implying that, in general, $J_x \le J_c$. This has the following important consequence. The range for the parameter J, in which the machine behaves as an engine on average, subsumes the range for J in which all COCs, performing as an engine, are also consistent with the second law. Conversely, if we restrict to the range $0 < J < J_x$, allowing all COCs running as engine to follow the second law, then the average operation as an engine, in that range of parameters, is also consistent with the second law.

Also, from Section V, we learn that out of all the possible COCs with $\eta > \eta_0$, the maximum possible value of efficiency is obtained from Eq. (29) for minimum x i.e x = 2 and $|y_{min}| = s_1(2s_2 + 1)$, given by

$$\eta_{\text{max}} = \frac{\eta_0}{1 - \frac{4s_1(2s_2 + 1)J}{B_1}}.$$
(32)

This cycle is allowed by the second law for the condition $B_2 > B_1\theta$ and in the $0 < J < J_x$ range of coupling. Interestingly, the coupling range required for $W_{av} > 0$ goes beyond $J = J_x$, since $J_x \le J_c$. The case of $J_a = J_c$ is obtained when we substitute x = 2, |y| = s in Eq. (30), and out of all the COCs allowed in this range, the maximum efficiency is given as, $\eta_0/(1-4sJ/B_1)$. The latter value is same as the upper bound, η_{ub} , inferred by analysing the average performance of the system. As can be seen, $\eta_{ub} \le \eta_{max}$. For the special case of $(1/2, s_2)$ working medium, J_x and J_c values coincide irrespective of the value of s_2 , leading to $\eta_{max} = \eta_{ub}$.

VI. DISCUSSION

We have analyzed the performance of a quantum Otto engine based on a working medium with a complex energy spectrum. An insight into the possible operational regimes is hard to obtain analytically for such a system. Using a heuristic-based approach and employing techniques such as worst-case/best-case reasoning, we have highlighted a regime in which the machine definitely works as an engine on average. These set of conditions can be related to the concept of majorization for the given model. Thereby, we find that majorization serves as a more robust criterion for positive work extraction from our engine.

We also introduced an analysis based on complete Otto cycles (COCs). Compared to the probabilistic analysis, the COC approach is much simpler and straightforward. The latter utilizes much less information than the 'average'

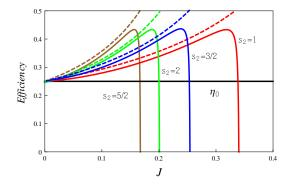


FIG. 5. Variation of efficiency (solid lines) for different values of spin s_2 , with $s_1 = 1/2$, $B_1 = 4$, $B_2 = 3$, $T_1 = 1$ and $T_2 = 0.5$. The corresponding upper bounds (η_{ub}) have been shown by dashed lines. The uncoupled efficiency (η_0) shown by horizontal black line.

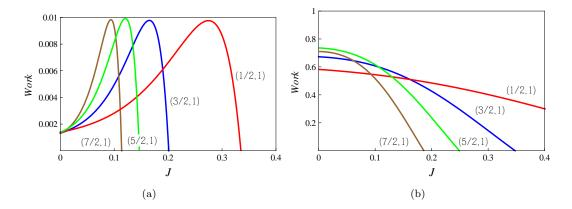


FIG. 6. Variation of extracted work with coupling strength J for different spin combinations (s_1, s_2) . The fields are set at values $B_1 = 4$, $B_2 = 3$ and the bath temperatures are: (a) $T_1 = 1$, $T_2 = 0.5$ (b) $T_1 = 6$, $T_2 = 3$.

analysis, and the conclusions so obtained may not be as general. However, as a starting point, the criteria for COCs may serve as a useful heuristic to gain insight into the average performance of the Otto machine. As we have seen, there is an interesting correspondence between the COCs and the average Otto cycle with regard to the validity of the second law. One of our main results is an explicit expression for the upper bound of Otto efficiency for the coupled system. This expression reduces to the one found for (1/2, 1/2) case, with s = 1 [6], or to the case of coupled, effective two-level systems [18]. The dependence of the average efficiency on coupling factor J and validity of the upper bound is demonstrated in Fig. 5.

Besides the above analytic approaches, we may also numerically study the implications of using higher spins on the performance of thermal machines. To make a few observations, we note that the higher "s" values shift the maximum of work to the weak coupling regimes as shown in Fig. 6a. Thus, higher magnitudes of spin may be a useful resource to achieve more work output for weak coupling strengths. Numerical analysis also shows that increasing the bath temperatures may increase the work output by orders of magnitude (see Fig. 6b). We also observe an extended regime of positive work extraction from the system at high temperatures and this effect is more pronounced for lower "s" values. Along these lines, variations of the efficiency and work output with the coupling factor J, may be studied where s_1 and s_2 are varied for a fixed s value. Fig. 7 shows different cases for the case of s = 7/2. Note that η_{ub} and J_c (which depend on s and not on the values of individual spins) are same for a given s.

Finally, other possible domains of operation such as refrigerator and accelerator may be addressed using the techniques explored in this paper. The study of local thermodynamics of individual spins relative to the global performance, and other models of coupled spins featuring different interactions are some of the potential avenues of future inquiry.

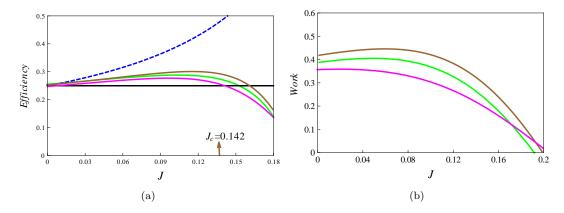


FIG. 7. Variation of (a) efficiency and (b) work with coupling strength J for different spin combinations (s_1, s_2) where s = 7/2 is held fixed. The solid pink, green and brown lines respectively show the variation for (1/2,3), (1,5/2) and (3/2,2) cases. The parameters are set at values $B_1 = 4, B_2 = 3, T_1 = 4, T_2 = 2$. Here, $J_c = 0.142$. The upper bound and the uncoupled efficiency are respectively shown by dashed blue and black lines in (a). The Carnot efficiency is 0.5.

Appendix A: PWC for the uncoupled model

The net work extracted from the system when s_1 and s_2 are uncoupled, is given as, $w_{av} = 2(B_1 - B_2)v$. Since we assume $B_1 > B_2$, we need to find conditions for v > 0 to hold, i.e.

$$v = \begin{cases} s\left(p'_{1} - p_{1} + p_{n} - p'_{n}\right) + \\ (s-1)\left(p'_{2} - p_{2} + p'_{3} - p_{3} + p_{n-2} - p'_{n-2} + p_{n-1} - p'_{n-1}\right) + \dots + \\ (s-r)\left(p'_{n/2-2s_{1}} - p_{n/2-2s_{1}} \dots + p'_{n/2} - p_{n/2} + \\ p_{n/2+1} - p'_{n/2+1} + \dots + p_{n/2+2s_{1}+1} - p'_{n/2+2s_{1}+1}\right) \end{cases} > 0,$$
(A.1)

where r = s - 1/2. Let us denote the term in v with the largest coefficient s, as $L \equiv (p'_1 - p_1 + p_n - p'_n)$. We will show that L < 0 implies v < 0 or in other words if the term with largest coefficient in w_{av} is negative, the system cannot work as an engine.

$Lemma\ 1:\ L<0\ implies\ v<0$

Let us look at the explicit expression of $L \equiv (p'_1 - p'_n) - (p_1 - p_n)$:

$$L = \frac{e^{2sB_2/T_2} - e^{-2sB_2/T_2}}{z_2(B_2/T_2)} - \frac{e^{2sB_1/T_1} - e^{-2sB_1/T_1}}{z_1(B_1/T_1)},$$
(A.2)

where $z_i(B_i/T_i)$ is the partition function for the system given by Eq. (5). The above expression is of the form,

$$L = f(B_2/T_2) - f(B_1/T_1). (A.3)$$

Let us observe the function $f(B_1/T_1) = p_1 - p_n$. First, due to canonical form of probabilities, we know that $p_1 > p_n$, and so $f(B_1/T_1) > 0$. Then, for a given value B_1 , if we increase the temperature T_1 , thereby decreasing B_1/T_1 , we know that the difference $p_1 - p_n$ decreases and vice versa. This implies that $f(B_1/T_1)$ is a monotonically increasing function of B_1/T_1 . The same is also true for $f(B_2/T_2)$.

Since f(B/T) > 0 is a monotonic increasing function of B/T > 0, so if L < 0, the following condition must hold:

$$\frac{B_2}{T_2} < \frac{B_1}{T_1}.$$
 (A.4)

The above condition further implies $z_2 < z_1$, and so

$$p_n - p_n' = \frac{e^{-2sB_1/T_1}}{z_1} - \frac{e^{-2sB_2/T_2}}{z_2} < 0, \tag{A.5}$$

$$p_{1}^{'} - p_{1} = \frac{1}{\sum_{l=0}^{2s} g_{|s-l|} e^{-2lB_{2}/T_{2}}} - \frac{1}{\sum_{l=0}^{2s} g_{|s-l|} e^{-2lB_{1}/T_{1}}} < 0.$$
(A.6)

We now rewrite the expression of v as follows

$$v = \begin{cases} s \left[p_{1}' \left(1 - e^{-4sB_{2}/T_{2}} \right) - p_{1} \left(1 - e^{-4sB_{1}/T_{1}} \right) \right] + \\ (s - 1) \left\{ \left(p_{2}' + p_{3}' \right) \left(1 - e^{-4(s-1)B_{2}/T_{2}} \right) - (p_{2} + p_{3}) \left(1 - e^{-4(s-1)B_{1}/T_{1}} \right) \right] + \dots + \\ (s - r) \left[\left(p_{n/2 - 2s_{1}}' + \dots + p_{n/2}' \right) \left(1 - e^{-2B_{2}/T_{2}} \right) - \left(p_{n/2 - 2s_{1}} + \dots + p_{n/2} \right) \left(1 - e^{-2B_{1}/T_{1}} \right) \right]. \end{cases}$$

$$(A.7)$$

Now, if L < 0 and so Eq. (A.4) holds, then in the first term above, accompanying the coefficient s, we have

$$1 - e^{-4sB_2/T_2} < 1 - e^{-4sB_1/T_1}$$
.

Similarly, in the second term of the expression for v,

$$1 - e^{-4(s-1)B_2/T_2} < 1 - e^{-4(s-1)B_1/T_1}.$$

and so on, till we have

$$1 - e^{-2B_2/T_2} < 1 - e^{-2B_1/T_1}$$

in the last term.

It is important to note that Eq. (A.4) does not imply any definite relation between p_k and p'_k for k = 2, ..., n/2. On the other hand, it is clear from Eq. (A.7) that $p'_k > p_k$ for all k = 2, ..., n/2, would favor the case v > 0. So, assuming L < 0, we will now consider the BCS (Best Case Scenario), mathematically written as,

$$p_k' > p_k \quad \forall \quad k = 2, ..., n/2,$$
 (A.8)

and show that v < 0. The proof is as follows.

Proof: It has been noted earlier that L < 0 implies Eq. (A.4) and $z_2 < z_1$. From inspection of the form of canonical probabilities, this further leads to $p_k < p_k^{'}$, $\forall \ k = n/2 + 1, ..., n$. Using these relations in the normalization condition of probabilities given as, $\sum_{k=1}^{n} (p_k^{'} - p_k) = 0$, we have, $s \sum_{k=1}^{n/2} (p_k^{'} - p_k) < 0$ along with the following:

$$(s-r)(p_{n/2+1}-p'_{n/2+1}) < 0, \quad \dots \quad (s-1)(p_{n-1}-p'_{n-1}) < 0, \quad s(p_n-p'_n) < 0.$$

Also, under BCS, we have

$$(-1).\left(p_{2}^{'}-p_{2}\right)<0,\quad (-1).\left(p_{3}^{'}-p_{3}\right)<0,\quad ...,\quad (-r).\left(p_{n/2}^{'}-p_{n/2}\right)<0.$$

Adding all the above inequalities, we arrive at the result v < 0, thereby proving Lemma 1.

Lemma 2: L > 0 implies v > 0

Using the monotonic property of L, it is obvious that if L > 0, the following must hold:

$$\frac{B_2}{T_2} > \frac{B_1}{T_1}.$$
 (A.9)

It can be seen that the above condition implies $p'_1 > p_1$ and $p_n > p'_n$. Eq. (A.9) favors v > 0 as it leads to the condition

$$1 - e^{-2m_1B_2/T_2} > 1 - e^{-2m_1B_1/T_1}$$
.

in all the terms in Eq. (A.7), as $m_1 > 0$ for all the upper-half levels i.e for k = n/2 + 1, ..., n (see Table 3). Also under Eq. (A.9), positivity of Eq. (A.7) is always favored irrespective of the relation between p_k and $p_k^{'}$ for all k = n/2 + 1, ..., n. As for the rest of the occupation probabilities, Eq. (A.9) does not imply any relation between them except for $p_1^{'} > p_1$. But it is obvious from Eq. (A.7) that $p_k^{'} < p_k$ for all k = 2, ..., n/2 would not favor v > 0.

So, assuming L > 0, we will now consider the WCS (Worst Case Scenario), mathematically written as,

$$p_k' < p_k \quad \forall \quad k = 2, 3..., n/2,$$
 (A.10)

and then show v > 0. This would prove Lemma 2.

Proof: The condition L > 0 yields Eq. (A.9), leading to $z_2 > z_1$ which further implies

$$p_k' < p_k, \quad k = n/2 + 1, ..., n.$$
 (A.11)

Thus, we can write

$$p_k' < p_k, \quad k = 2, ..., n.$$
 (A.12)

These inequalities, along with the normalization of each probability distribution, imply

$$p_1 < p_1^{'}.$$
 (A.13)

Now, using Eq. (A.11) and the normalization of probability distributions, we can write

$$s\sum_{k=1}^{n/2}(p_{k}^{'}-p_{k})>0,$$

along with the following conditions:

$$(s-r)(p_{n/2+1}-p_{n/2+1}^{'})>0, \quad ..., \quad (s-1)(p_{n-1}-p_{n-1}^{'})>0, \quad s(p_n-p_n^{'})>0.$$

Also, under WCS, we have:

$$(-1).\left(p_{2}^{'}-p_{2}\right)>0,\quad (-1).\left(p_{3}^{'}-p_{3}\right)>0,\quad ...,\quad (-r).\left(p_{n/2}^{'}-p_{n/2}\right)>0.$$

Adding all the above inequalities, we obtain v > 0, thereby proving Lemma 2 and concluding that L > 0, or Eq. (A.9), is a necessary and sufficient condition for positive work extraction from the uncoupled spin system.

Appendix B: PWC for the coupled model

When the spins are interacting, the work extracted is given as

$$W_{av} = 2(B_1 - B_2)X,$$

where $X = \frac{1}{2} \sum_{k=1}^{n} m_1 (P_k - P_k')$. The explicit expressions of occupation probabilities are given in Table II. With $B_1 > B_2$, we need to find the condition for which we have X > 0, where

$$X = \begin{cases} s\left(P_{1}^{'} - P_{1} + P_{n} - P_{n}^{'}\right) + \\ (s-1)\left(P_{2}^{'} - P_{2} + P_{3}^{'} - P_{3} + P_{n-2} - P_{n-2}^{'} + P_{n-1} - P_{n-1}^{'}\right) + \dots + \\ (s-r)\left(P_{n/2-2s_{1}}^{'} - P_{n/2-2s_{1}}\dots + P_{n/2}^{'} - P_{n/2} + \\ P_{n/2+1} - P_{n/2+1}^{'} + \dots + P_{n/2+2s_{1}+1} - P_{n/2+2s_{1}+1}^{'}\right). \end{cases}$$
(B.1)

As shown in Appendix A, for the uncoupled spins case, the term with the largest coefficient (s) must be positive, i.e L > 0, for the system to run as an engine and that is possible if the system's parameters satisfy Eq. (A.9). Now, we are interested to seek additional conditions which ensure positive work extraction for the coupled case, provided that the uncoupled model works as an engine.

For completeness, we first show that the same conditions as (A.9) also serve as PWC for the coupled model. To prove it, consider the term $L_X \equiv (P_1^{'} - P_1 + P_n - P_n^{'})$. We will first show that the opposite condition, given by Eq. (A.4) yields $L_X < 0$ and so X < 0. Assuming Eq. (A.4), we have $Z_2 < Z_1$ as well as

$$P_n - P_n' = \frac{e^{-2sB_1/T_1}}{Z_1} - \frac{e^{-2sB_2/T_2}}{Z_2} < 0.$$
(B.2)

Now, it can be seen from the explicit expressions of P_1 and P_1' that for $T_1 > T_2$, Eq. (A.4) implies $P_1' < P_1$.

Therefore we conclude that, under Eq. (A.4), L_X is negative definite. Consider now the expression of X, rewritten as

$$X = \begin{cases} s \left[P_1' \left(1 - e^{-4sB_2/T_2} \right) - P_1 \left(1 - e^{-4sB_1/T_1} \right) \right] + \\ (s-1) \left[\left(P_2' + P_3' \right) \left(1 - e^{-4(s-1)B_2/T_2} \right) - \left(P_2 + P_3 \right) \left(1 - e^{-4(s-1)B_1/T_1} \right) \right] + \dots + \\ (s-r) \left[\left(P_{n/2-2s_1}' + \dots + P_{n/2}' \right) \left(1 - e^{-2B_2/T_2} \right) - \left(P_{n/2-2s_1} + \dots + P_{n/2} \right) \left(1 - e^{-2B_1/T_1} \right) \right]. \end{cases}$$
(B.3)

As can be seen, Eq. (A.4) or $L_X < 0$ implies, that the following conditions

$$1 - e^{-4m_1B_2/T_2} < 1 - e^{-4m_1B_1/T_1}$$

hold in all the terms in Eq. (B.3), since $m_1 > 0$. Similar to the uncoupled case, the sign of X does not depend on the relation between P_k and P_k' for all k = n/2 + 1, ..., n. However, a definite relation between P_k and P_k' for k = 2, 3..., n/2 is not apparent under Eq. (A.4).

Considering the BCS, mathematically written as,

$$P_k^{'} > P_k; \quad k = 2, 3..., n/2$$
 (B.4)

and then showing X < 0 will prove that $L_X < 0$ or Eq. (A.4) cannot make the coupled system work as an engine. Now Eq. (B.4) leads to the following conditions

$$P_{k}^{'} > P_{k}; \quad k = n/2 + 1, ..., n - 1$$
 (B.5)

For example using Eq. (A.4) and $P'_2 > P_2$ (due to Eq. (B.4)) we have,

$$P_{n-1}^{'} = P_{2}^{'} \cdot e^{-4(s-1)B_{2}/T_{2}} > P_{n-1} = P_{2} \cdot e^{-4(s-1)B_{1}/T_{1}}.$$

In this manner, all the relations given by Eq. (B.5) follow from Eqs. (A.4) and (B.4). Also, as noted above, Eq. (A.4) implies $P'_n > P_n$. Therefore, using all these relations in the normalization condition of probabilities we obtain

$$s\sum_{k=1}^{n/2}(P_{k}-P_{k}^{'})>0.$$

Relations (B.5) along with $P'_n > P_n$ imply the following

$$(s-r)(P_{n/2+1}-P'_{n/2+1}) < 0, ..., (s-1)(P_{n-1}-P'_{n-1}) < 0, s(P_n-P'_n) < 0.$$

Under BCS, we have

$$(-1).\left(P_{2}^{'}-P_{2}\right)<0, (-1).\left(P_{3}^{'}-P_{3}\right)<0, ..., (-r).\left(P_{n/2}^{'}-P_{n/2}\right)<0.$$

Adding all the above inequalities, we obtain the result that X < 0. This means that under Eq. (A.4), L_X as well as X are negative definite.

On the other hand, Eq. (A.9) implies $Z_2 > Z_1$, which further yields $P_n > P'_n$. However, unlike the case with the uncoupled model, this does not determine the relative magnitudes of the ground state probabilities P_1 and P'_1 (explicit expressions of these probabilities are given in Table II). Therefore, here we cannot be sure of the sign of the quantity L_X .

Now, due to Eq. (A.9), we note that

$$1 - e^{-4m_1B_2/T_2} > 1 - e^{-4m_1B_1/T_1}$$
.

holds in all the terms in Eq. (B.3). Also note that X > 0 is always favored under this condition irrespective of the relation between P_k and P_k' for all k = n/2 + 1, ..., n. The relation between P_k and P_k' for k = 2, 3..., n/2 is also not apparent under Eq. (A.9). As in the uncoupled case, here also we will consider the WCS, written as

$$P_{k}^{'} < P_{k}; \quad k = 2, 3..., n/2.$$
 (B.6)

```
\begin{split} P_1 &= e^{2sB_1/T_1}/Z_1 \\ P_2 &= e^{2(s-1)B_1/T_1 + 8sJ/T_1}/Z_1 \\ P_3 &= e^{2(s-1)B_1/T_1}/Z_1 \\ P_4 &= e^{2(s-2)B_1/T_1 + 8sJ/T_1}/Z_1 \\ P_5 &= e^{2(s-2)B_1/T_1 + 8sJ/T_1}/Z_1 \\ P_6 &= e^{2(s-2)B_1/T_1}/Z_1 \\ \vdots \\ \vdots \\ P_{n/2-2s_1} &= e^{B_1/T_1}/Z_1 \\ \vdots \\ \vdots \\ P_{n/2-2s_1} &= e^{B_1/T_1 + 8sJ/T_1 + 8J(s-1)/T_1 + 8J(s-2)/T_1 + \dots + 8J(s-(2s_1-1))/T_1}/Z_1 \\ \vdots \\ \vdots \\ P_{n/2} &= e^{B_1/T_1}/Z_1 \\ P_{n/2+1} &= e^{-B_1/T_1 + 8sJ/T_1 + 8J(s-1)/T_1 + 8J(s-2)/T_1 + \dots + 8J(s-(2s_1-1))/T_1}/Z_1 \\ \vdots \\ \vdots \\ P_{n/2+2s_1+1} &= e^{-B_1/T_1}/Z_1 \\ \vdots \\ P_{n-2} &= e^{-2(s-2)B_1/T_1 + 8sJ/T_1 + 8(s-1)J/T_1}/Z_1 \\ P_{n-4} &= e^{-2(s-2)B_1/T_1 + 8sJ/T_1}/Z_1 \\ P_{n-3} &= e^{-2(s-2)B_1/T_1 + 8sJ/T_1}/Z_1 \\ P_{n-2} &= e^{-2(s-1)B_1/T_1 + 8sJ/T_1}/Z_1 \\ P_{n-1} &= e^{-2(s-1)B_1/T_1}/Z_1 \\ P_{n-2} &= e^{-2(s-1)B_1/T_1}/Z_1 \\ P_{n-2} &= e^{-2(s-1)B_1/T_1}/Z_1 \\ P_{n-1} &= e^{-2(s-1)B_1/T_1}/Z_1 \\ P_{n-2} &= e^{-2(s-1)B_1/T_1}/Z_1 \\ P_{n-1} &= e^{-2(s-1)B_1/T_1}/Z_1 \\ P_{n-2} &= e^{-2(s-1)B_1/T_1}/Z_1 \\ P_{n-2} &= e^{-2(s-1)B_1/T_1}/Z_1 \\ P_{n-3} &= e^{-2(s-1)B_1/T_1}/Z_1 \\ P_{n-4} &= e^{-2(s-1)B_1/T_1}/Z_1 \\ P_{n-5} &= e^{-2(s-1)B_1/T_1}/Z_1 \\ P_{n-6} &= e^{-2(s-1)B_1/T_1}/Z_1 \\ P_{n-7} &= e^{-2(s-1)B_1/T_1}/Z_1 \\ P_{n-8} &= e^{-2(s-1)B_1/T_1}/Z_1 \\ P_{n-9} &= e^{-2(s-1)B_1/T_1}/Z_1 \\ P_{n-9}
```

TABLE II. Stage 1 occupation probabilities of the energy levels E_k of the coupled spin system. s_1 is smaller of the two spins in the terms involving the factor $2s_1 + 1$.

Now, WCS leads to the following conditions

$$P_k' < P_k; \quad k = n/2 + 1, ..., n - 1.$$
 (B.7)

For example, using Eq. (A.9) and $P_2 > P_2'$ (from (B.6)) we have

$$P_{n-1}^{'} = P_{2}^{'}.e^{-4(s-1)B_{2}/T_{2}} < P_{n-1} = P_{2}.e^{-4(s-1)B_{1}/T_{1}}$$

and thus, all the relations given by Eq. (B.7) follow from Eqs. (A.9) and (B.6). Also Eq. (A.9) implies $P_n > P_n'$ as shown above. Thus, in total, we get

$$P_k^{'} < P_k; \quad k = 2, 3, 4, ..., n.$$
 (B.8)

Thereby, due to the normalization condition on probabilities, we conclude

$$P_{1}^{'} > P_{1}.$$
 (B.9)

In this manner, the WCS provides definite relations between the two probability distributions. We may combine Eqs. (B.8) and (B.9), to write

$$\frac{P_k'}{P_1'} < \frac{P_k}{P_1} \implies \frac{e^{-E_k'/T_2}}{e^{2sB_2/T_2}} < \frac{e^{-E_k/T_1}}{e^{2sB_1/T_1}}, \quad k \neq 1.$$
(B.10)

Now, as shown in Appendix C, the above inequality yields the strictest condition on the permissible range of J, which is obtained for k = 2, and is given as

$$0 < J < \frac{(B_2 - B_1 \theta)}{4s (1 - \theta)} \equiv J_c. \tag{B.11}$$

It implies that for J to be in the above range, all inequalities (B.10) hold good.

Now, using Eq. (B.7) and $P_n > P'_n$ in the normalization condition of probabilities we have,

$$s\sum_{k=1}^{n/2}(P_{k}^{'}-P_{k})>0.$$

Eq. (B.8) implies the following

$$(s-r)(P_{n/2+1}-P'_{n/2+1}) > 0, ..., (s-1)(P_{n-1}-P'_{n-1}) > 0, s(P_n-P'_n) > 0,$$

$$(-1).\left(P_{2}^{'}-P_{2}\right),(-1).\left(P_{3}^{'}-P_{3}\right),...,(-r).\left(P_{n/2}^{'}-P_{n/2}\right)>0.$$

Adding all the above inequalities, we have X > 0. Therefore, we conclude that for WCS, the following conditions ensure X > 0: $B_2 > B_1\theta$ and $0 < J < J_c$, where $\theta = T_2/T_1$.

Let us sum up the above discussion. There are two relevant cases:

- a) $B_2 < B_1\theta$, which implies the following:
- 1. $L_X \equiv (P_1' P_1) + (P_n P_n') < 0.$
- 2. X < 0, thereby proving that under $B_2 < B_1\theta$, it is not possible for the coupled system to work as an engine at all.
- b) $B_2 > B_1 \theta$, which implies that:
- 1. L_X does not bear a definite sign. Although the term $(P_n P'_n)$ in L_X is positive definite, yet the sign of the other term $(P'_1 P_1)$ is not definite.
- 2. Under WCS, we are able to prove X > 0 for $B_2 > B_1\theta$, thereby implying that it is a necessary condition for $W_{av} > 0$. But, WCS also demands $P_1' > P_1$ or $0 < J < J_c$. Therefore, the latter constitutes a sufficient condition for $W_{av} > 0$.
- 3. When $P_1^{'} > P_1$ does not hold, L_X does not have definite sign. So, depending on the control parameters, other terms in X can be positive. In this case, we cannot predict the sign of W_{av} .

We therefore conclude the following regarding positive work extraction for the coupled model:

- a. If, $L_X < 0$ (which happens for $B_2 < B_1\theta$), then $W_{av} < 0$.
- b. If $L_X > 0$ (which happens for $B_2 > B_1\theta$ and $0 < J < J_c$), then $W_{av} > 0$.
- c. If no definite sign can be assigned to L_X (which may happen even when $B_2 > B_1\theta$ holds, but with no condition on the range of J), the system may or may not work as an engine.

Appendix C: Condition on J from $W_{av} > 0$

From the conditions given by Eqs. (B.8) and (B.9), we obtained Eq. (B.10), which leads to the following

$$\frac{E_k}{T_1} - \frac{E_k'}{T_2} < 2s \left(\frac{B_2}{T_2} - \frac{B_1}{T_1}\right). \tag{C.1}$$

The above condition yields different possible ranges for J corresponding to different energies E_k . Out of these, the shortest range will clearly be permissible for *all* energy levels. Thus, we will find the strictest condition on J that ensures $W_{av} > 0$. Let us express an energy eigenvalue as,

$$E_k = m_1 B_1 - 8m_2 J, \quad E'_k = m_1 B_2 - 8m_2 J.$$
 (C.2)

As can be seen from Fig. 1, there are energy bands in the spectrum of the coupled system such that the energy levels corresponding to the same band have an identical value of m_1 , but different values of m_2 . From the spectrum, we observe that m_1 varies from the minimum value of -2s up to 2s, while m_2 can only take positive values (see Table III) Eq. (C.1) now takes the following form

$\overline{m_1}$	m_2	k
-2s	0	1
-2(s-1)	s, 0	2,3
-2(s-2)	[s+(s-1)], s, 0	4, 5, 6
-2(s-3)	[s + (s - 1) + (s - 2)], [s + (s - 1)], s, 0	7,,10
-2(s-r)	$[s + (s - 1) + + (s - (2s_1 - 1))],, 0$	$n/2 - 2s_1,, n/2$
2(s-r)	$[s + (s - 1) + + (s - (2s_1 - 1))],, 0$	$n/2+1,,n/2+2s_1+1$
<u>.</u>		
2(s-3)	[s + (s - 1) + (s - 2)], [s + (s - 1)], s, 0	(n-9),,(n-6)
2(s-2)	[s+(s-1)], s, 0	(n-5), (n-4), (n-3)
2(s-1)	s, 0	(n-2),(n-1)
2s	0	n

TABLE III. Spin dependent factors m_1 and m_2 when the energy eigenvalues of the coupled system are expressed as: $E_k = m_1 B - 8 m_2 J$. The energy levels "k" which fall within the same band (i.e having same m_1) have also been specified.

$$8m_2\left(\frac{1}{T_2} - \frac{1}{T_1}\right)J < (2s + m_1)\left(\frac{B_2}{T_2} - \frac{B_1}{T_1}\right) \implies J < \frac{(2s + m_1)(B_2 - B_1\theta)}{8m_2(1 - \theta)}.$$
 (C.3)

Now within one band (fixed value of m_1), it is obvious that the highest m_2 value will give the strictest condition on J. Now, by referring to the spectrum, we infer that for $m_1 = -2(s-q)$, where q = 0, 1, 2, ..., the largest value of m_2 , denoted by $m_{2,L}$ is

$$m_{2,L} = s + (s-1) + \dots + (s-q+1) = \frac{q}{2}(2s-q+1).$$

Substituting these values on R.H.S of Eq. (C.3), we get the upper limit on J as

$$\frac{1}{2(2s-q+1)} \frac{B_2 - B_1 \theta}{1 - \theta}.$$

Now, the strictest condition on the range of J will be obtained for the lowest permissible value of q, i.e. q = 1 (since $m_2 = 0$ for q = 0). Thus, we obtain

$$0 < J < \frac{1}{4s} \cdot \frac{B_2 - B_1 \theta}{1 - \theta} \equiv J_c.$$
 (C.4)

Therefore, we conclude that for the above range we have $W_{av} > 0$. Note that Eq. (C.4) is obtained for $m_1 = -2(s-1)$ and $m_2 = s$, which corresponds to the first excited state of the coupled system.

Appendix D: Proof for $X > Y_1$

As discussed in the main text, for proving $\Delta S_{av} > 0$ we need to show,

$$X > Y_1$$

$$\Rightarrow X - Y_1 > 0 \Rightarrow X + (Y/s) > 0$$

for a case where all the terms of Y are negative.

We will show that the PWCs, given by Eqs (9) and (17), derived for the coupled model are enough to show the above

k	$m_3 = s + m_4$
1	S
2,3	s, (s-1)
4, 5, 6	$(s-\frac{1}{s}), (s-1), (s-2)$
7, 8, 9, 10	$(s-\frac{1}{s}-\frac{2}{s}), (s-1-\frac{1}{s}), (s-2), (s-3)$
$(n/2-2s_1),,n/2$	$\left[s - (r - 2s_1) - \frac{1}{s} - \dots - \frac{(2s_1 - 1)}{s}\right], \dots, (s - r)$

TABLE IV. Coefficients m_3 of the terms $(P'_k - P_k)$ in U with k varying from 1, 2, ..., n/2.

relation and hence $\Delta S_{av} > 0$. As already proved in the previous sections that with $B_2 > B_1\theta$, the condition $J < J_c$ is obtained by combining the following set of conditions and then substituting k = 2:

$$P_k^{'} < P_k; \quad k \ge 2 \tag{D.1}$$

$$P_1^{'} > P_1$$

Eq. (D.1) also implies maximally negative Y. $U \equiv X + Y/s > 0$ will now be proved using Eq. (D.1) where X and Y are given by Eq. (13).

Before starting the proof, note that all the levels contribute to X but only the J dependent levels contribute to Y/s. The steps followed for proving U > 0 under relations Eq. (D.1) are:

1. We first consider the lower half levels. With m_1 being negative for all k = 1, ..., n/2 (see Table III), the total contribution from these levels to X takes the form,

$$\frac{1}{2}\sum_{k=1}^{n/2}|m_1|(P_k^{'}-P_k)$$

Similarly, the coefficients of these terms in Y/s can be calculated from Table III as m_2/s (note that $m_2 > 0$ holds for all k).

Now we add these to get the coefficients of these terms in U, denoted by $m_3 \equiv \frac{|m_1|}{2} + \frac{m_2}{s}$, which have been listed in Table IV. As can be seen, m_3 has a positive part given by "s" and a negative part, say m_4 . The total contribution from the lower half levels to U is therefore written as,

$$\sum_{k=1}^{n/2} \left(\frac{|m_1|}{2} + \frac{m_2}{s} \right) (P_k^{'} - P_k) = \sum_{k=1}^{n/2} m_3 (P_k^{'} - P_k)$$

$$= \sum_{k=1}^{n/2} (s + m_4)(P_k^{'} - P_k) = s \sum_{k=1}^{n/2} (P_k^{'} - P_k) + \sum_{k=1}^{n/2} m_4(P_k^{'} - P_k)$$

With $m_4 < 0$, the second part is positive because of Eq. (D.1) and the first part is considered later on.

2. We now consider the upper half levels. The total contribution of these levels to X and Y/s is considered separately. The former is given as,

$$\sum_{k=n/2+1}^{n} \frac{m_{1}}{2} (P_{k} - P_{k}^{'})$$

With m_1 being positive (Table III) for all k = n/2 + 1, ..., n, the above expression is positive because of Eq. (D.1). As for these levels' contribution to Y/s, it is given as,

$$\sum_{k=n/2+1}^{n-2} \frac{m_2}{s} (P_k^{'} - P_k) \equiv \sum_{k=n/2+1}^{n-2} (m_5 + m_6) (P_k^{'} - P_k) = \sum_{k=n/2+1}^{n-2} m_5 (P_k^{'} - P_k) + \sum_{k=n/2+1}^{n-2} m_6 (P_k^{'} - P_k)$$

k	$m_2/s = m_5 + m_6$	m_5
$(n/2+1),,(n/2+2s_1+1)$	$2s_1 - \frac{1}{s} - \dots - \frac{(2s_1 - 1)}{s}, \dots, 0$	$2s_1,, 0$
		•
(n-9), (n-8), (n-7), (n-6)	$(3-\frac{1}{s}-\frac{2}{s}), (2-\frac{1}{s}), 1, 0$	3, 2, 1, 0
(n-5), (n-4), (n-3)	$(2-\frac{1}{s}), 1, 0$	2, 1, 0
(n-2),(n-1)	1,0	1,0
\overline{n}	0	0

TABLE V. Coefficients m_2/s (obtained from Table III) of the terms $(P'_k - P_k)$ in Y/s with k running over all upper half energy levels i.e k = n/2 + 1, ..., n.

Note that not all the levels contribute to Y because many levels do not explicitly depend on J. Here m_5 and m_6 are respectively the positive and negative parts of m_2/s (see Table V). The second part in the above equation is positive because of (D.1) and the first part is considered later on.

3. Adding up the total contribution to U from all the energy levels we have,

$$\sum_{k=1}^{n/2} (s+m_4)(P_k^{'} - P_k) + \sum_{k=n/2+1}^{n} \frac{m_1}{2} (P_k - P_k^{'}) + \sum_{k=n/2+1}^{n-2} (m_5 + m_6)(P_k^{'} - P_k)$$

From the first and second points, we now have two parts which are yet to be proved positive. Their sum is given as,

$$\sum_{k=1}^{n/2} s(P_k^{'} - P_k) + \sum_{k=n/2+1}^{n-2} m_5(P_k^{'} - P_k)$$
(D.2)

Using relations like $P'_n < P_n$ and $P'_{n-1} < P_{n-1}$ (from Eq. (D.1)), and $P'_1 > P_1$ in the normalization condition of probabilities

$$\sum_{k=1}^{n} (P_{k}^{'} - P_{k}) = 0$$

we have,

$$\sum_{k=1}^{n/2} s(P_k' - P_k) + \sum_{k=n/2+1}^{n-2} s(P_k' - P_k) > 0.$$

As shown below, $m_5 < s$. Therefore, with $P'_k < P_k$, we can safely replace s by m_5 in the above inequality, thereby proving U > 0.

1. Proof for $m_5 < s$

To prove $m_5 < s$, consider as an example, the k = n - 5 level, the explicit expression of the occupation probability is,

$$P_{n-5} = e^{-2(s-2)B_1/T_1 + 8sJ/T_1 + 8J(s-1)/T_1}/Z_1$$

and $m_5 = 2$ (see Table V). On carefully observing the energy spectrum, it can be seen that the energy level corresponding to this occupation probability exists only if the sum of spins "s" in the power of the exponent satisfies, 2 < s. Similarly 1 < s holds in P_{n-2} , 3 < s holds in P_{n-9} , ..., P_{n-6} . So this is true for all the energy eigenvalues. Since $\left(P'_{n-5} - P_{n-5}\right) < 0$ (Eq. (D.1)) therefore we have

$$s\left(P_{n-5}^{'}-P_{n-5}\right)<2\left(P_{n-5}^{'}-P_{n-5}\right).$$

$$E_{6} = 2sB$$

$$E_{5} = 2(s-1)B$$

$$E_{4} = 2(s-1)B - 8sJ$$

$$E_{3} = -2(s-1)B$$

$$E_{2} = -2(s-1)B - 8sJ$$

$$E_{1} = -2sB$$

FIG. 8. Energy levels E_k of the coupled two-spins system (1/2, 1), where s = 3/2.

m_1	m_2	k
-2s	0	1
-2(s-1)	s, 0	2, 3
2(s-1)	s, 0	4,5
2s	0	6

TABLE VI.

Similarly we have the following:

$$s\left(P'_{n-2} - P_{n-2}\right) < 1\left(P'_{n-2} - P_{n-2}\right),$$

$$s\left(P'_{n-4} - P_{n-4}\right) < 1\left(P'_{n-4} - P_{n-4}\right),$$

$$\vdots$$

$$s\left(P_{n/2+1}^{'}-P_{n/2+1}\right) < 2s_1\left(P_{n/2+1}^{'}-P_{n/2+1}\right).$$

The last inequality follows from the fact $s_1 < s_2$. This proves $m_5 < s$.

Case study:
$$s_1 = 1/2, s_2 = 1$$

As an illustration of the above proof for the upper bound of Otto efficiency, we consider the (1/2, 1) coupled system (Fig. 8), where n = 6. The Stage 1 equilibrium occupation probabilities of these levels are of the form: $P_k = e^{-m_1B_1/T_1 + 8m_2J/T_1}/Z_1$, where the spin-dependent factors m_1 and m_2 have been specified in Table VI and the partition function is

$$Z_1 = \mathcal{Z}_1 + 2 \cosh \left[2(s-1)B_1/T_1 \right] .e^{8sJ/T_1}$$

with

$$\mathcal{Z}_1 \equiv 2 \sum_{k=1}^{s+1/2} \cosh\left[2(s-k+1)B_1/T_1\right] = 2\left(\cosh\left[2sB_1/T_1\right] + \cosh\left[2(s-1)B_1/T_1\right]\right).$$

The heat absorbed from the hot bath and average work are given as,

$$Q_{1,av} = 2B_1X + 8JY, \quad W_{av} = 2(B_1 - B_2)X,$$

where

$$X = \frac{1}{2} \sum_{k=1}^{n=6} m_1(P_k - P_k^{'}), \quad Y = \sum_{k=2}^{(n-2)=4} m_2(P_k^{'} - P_k) = (P_2^{'} - P_2) + (P_4^{'} - P_4).$$

Proof for $X > Y_1$

As discussed in the main text, we will be proving U = X + (Y/s) > 0 using Eq. (D.1) and the condition $P'_1 > P_1$. Note that all levels contribute to X but only the J dependent levels (E_2 and E_4) contribute to Y. The steps followed for proving U > 0 under relations Eq. (D.1) are:

1. We first consider the lower half (k = 1, 2, 3) of the levels. With m_1 being negative (see Table VI), the total contribution from these levels to X takes the form,

$$\frac{1}{2}\sum_{k=1}^{3}|m_{1}|(P_{k}^{'}-P_{k})=s(P_{1}^{'}-P_{1})+(s-1)(P_{2}^{'}-P_{2}+P_{3}^{'}-P_{3})$$

Similarly contribution of lower half levels to Y/s is written as,

$$Y/s = \frac{m_2}{s}(P_2' - P_2) = (P_2' - P_2)$$

Total contribution of lower half levels to U is,

$$U = X + Y/s = s(P_{1}^{'} - P_{1}) + (s - 1)(P_{2}^{'} - P_{2} + P_{3}^{'} - P_{3}) + (P_{2}^{'} - P_{2})$$

$$U = s(P_{1}^{'} - P_{1}) + s(P_{2}^{'} - P_{2}) + (s - 1)(P_{3}^{'} - P_{3}) = \sum_{k=1}^{3} s(P_{k}^{'} - P_{k}) + (-1)(P_{3}^{'} - P_{3})$$

The second part is positive because of Eq. (D.1) and the first part is considered later on.

2. We now consider the upper half levels. The total contribution of these levels to X and Y/s is considered separately. The former is given as,

$$\sum_{k=4}^{6} \frac{m_1}{2} (P_k - P_k') = (s-1)(P_4 - P_4' + P_5 - P_5') + s(P_6 - P_6')$$

The above expression is positive because of Eq. (D.1).

As for these levels' contribution to Y/s, it is given as,

$$Y/s = \frac{m_2}{s}(P_4' - P_4) = (P_4' - P_4)$$

This part is negative and will be considered later on.

3. From points 1. and 2., the following terms in U are yet to be shown positive,

$$\sum_{k=1}^{3} s(P_{k}^{'} - P_{k}) + (P_{4}^{'} - P_{4})$$

Using relations like $P_6' < P_6$, $P_5' < P_5$ (from Eq. (D.1)) and $P_1' > P_1$ in the normalization condition of probabilities, given as,

$$\sum_{k=1}^{6} (P_{k}^{'} - P_{k}) = 0$$

we have,

$$\sum_{k=1}^{4} s(P_{k}^{'} - P_{k}) > 0 \implies \sum_{k=1}^{3} s(P_{k}^{'} - P_{k}) + s(P_{4}^{'} - P_{4}) > 0$$

With $P'_4 < P_4$ and 1 < s (s = 3/2 for the present case), we can safely replace s by 1 in the the above expression thereby proving U > 0.

^[1] J. Gemmer, M. Michel, and G. Mahler, Quantum thermodynamics: Emergence of thermodynamic behavior within composite quantum systems, Vol. 784 (Springer, 2009).

- [2] R. Kosloff, Entropy 15, 2100 (2013).
- [3] F. Binder, L. A. Correa, C. Gogolin, J. Anders, and G. Adesso, Fundamental Theories of Physics 195 (2018).
- [4] H. T. Quan, Y.-x. Liu, C. P. Sun, and F. Nori, Phys. Rev. E 76, 031105 (2007).
- [5] A. E. Allahverdyan, R. S. Johal, and G. Mahler, Phys. Rev. E 77, 041118 (2008).
- [6] G. Thomas and R. S. Johal, Phys. Rev. E 83, 031135 (2011).
- [7] M. Esposito, N. Kumar, K. Lindenberg, and C. Van den Broeck, Phys. Rev. E 85, 031117 (2012).
- [8] M. Kolář, D. Gelbwaser-Klimovsky, R. Alicki, and G. Kurizki, Phys. Rev. Lett. 109, 090601 (2012).
- [9] A. Levy and R. Kosloff, Phys. Rev. Lett. 108, 070604 (2012).
- [10] A. Hewgill, A. Ferraro, and G. De Chiara, Phys. Rev. A 98, 042102 (2018).
- [11] G. S. Agarwal and S. Chaturvedi, Phys. Rev. E 88, 012130 (2013).
- [12] L. A. Correa, J. P. Palao, G. Adesso, and D. Alonso, Phys. Rev. E 87, 042131 (2013).
- [13] A. Del Campo, J. Goold, and M. Paternostro, Scientific reports 4, 1 (2014).
- [14] D. Gelbwaser-Klimovsky, R. Alicki, and G. Kurizki, Phys. Rev. E 87, 012140 (2013).
- [15] D. Venturelli, R. Fazio, and V. Giovannetti, Phys. Rev. Lett. 110, 256801 (2013).
- [16] R. Long and W. Liu, Phys. Rev. E 91, 062137 (2015).
- [17] C. Ou and S. Abe, EPL (Europhysics Lett.) 113, 40009 (2016).
- [18] V. Mehta and R. S. Johal, Phys. Rev. E 96, 032110 (2017).
- [19] P. A. Erdman, F. Mazza, R. Bosisio, G. Benenti, R. Fazio, and F. Taddei, Phys. Rev. B 95, 245432 (2017).
- [20] G. Watanabe, B. P. Venkatesh, P. Talkner, and A. del Campo, Phys. Rev. Lett. 118, 050601 (2017).
- [21] S. Chand and A. Biswas, Phys. Rev. E 95, 032111 (2017).
- [22] B. K. Agarwalla, J.-H. Jiang, and D. Segal, Phys. Rev. B 96, 104304 (2017).
- [23] W. Niedenzu, V. Mukherjee, A. Ghosh, A. G. Kofman, and G. Kurizki, Nature communications 9, 1 (2018).
- [24] K. Zhang and W. Zhang, Phys. Rev. A 95, 053870 (2017).
- [25] H. Xu and M.-H. Yung, Physics Lett. B 801, 135201 (2020).
- [26] D. Türkpençe and F. Altintas, Quantum Information Processing 18, 255 (2019).
- [27] B. Çakmak and O. E. Müstecaplioğlu, Phys. Rev. E 99, 032108 (2019).
- [28] H. Xu and M.-H. Yung, Physics Lett. B 801, 135201 (2020).
- [29] R. J. de Assis, J. S. Sales, U. C. Mendes, and N. G. de Almeida, Journal of Physics B: Atomic, Molecular and Optical Physics (2020).
- [30] X. Huang, A. Yang, H. Zhang, S. Zhao, and S. Wu, Quantum Information Processing 19, 1 (2020).
- [31] Y. Zhang, Physica A: Statistical Mechanics and its Applications 559, 125083 (2020).
- [32] S. Lee, M. Ha, J.-M. Park, and H. Jeong, Phys. Rev. E 101, 022127 (2020).
- [33] S. Chand and A. Biswas, Phys. Rev. E 98, 052147 (2018).
- [34] Y. Hong, Y. Xiao, J. He, and J. Wang, Phys. Rev. E **102**, 022143 (2020).
- [35] A. Dey, D. S. Bhakuni, B. K. Agarwalla, and A. Sharma, Journal of Physics: Condensed Matter 32, 075603 (2019).
- [36] C. L. Latune, I. Sinayskiy, and F. Petruccione, Quantum Science and Technology 4, 025005 (2019).
- [37] R. J. de Assis, T. M. de Mendonça, C. J. Villas-Boas, A. M. de Souza, R. S. Sarthour, I. S. Oliveira, and N. G. de Almeida, Phys. Rev. Lett. 122, 240602 (2019).
- [38] J.-M. Park, S. Lee, H.-M. Chun, and J. D. Noh, Phys. Rev. E 100, 012148 (2019).
- [39] C. V. Johnson, Classical and Quantum Gravity 37, 034001 (2020).
- [40] O. Abah, M. Paternostro, and E. Lutz, Phys. Rev. Research 2, 023120 (2020).
- [41] V. Singh, T. Pandit, and R. S. Johal, Phys. Rev. E **101**, 062121 (2020).
- [42] N. M. Myers and S. Deffner, Phys. Rev. E 101, 012110 (2020).
- [43] Q. Wang, Phys. Rev. E **102**, 012138 (2020).
- [44] D. N. Makarov, Phys. Rev. E 102, 052213 (2020).
- [45] F. J. Peña, D. Zambrano, O. Negrete, G. De Chiara, P. A. Orellana, and P. Vargas, Phys. Rev. E 101, 012116 (2020).
- [46] Y. Shirai, K. Hashimoto, R. Tezuka, C. Uchiyama, and N. Hatano, Phys. Rev. Research 3, 023078 (2021).
- [47] P. A. Camati, J. F. G. Santos, and R. M. Serra, Phys. Rev. A 102, 012217 (2020).
- [48] D. Gelbwaser-Klimovsky, W. Kopylov, and G. Schaller, Phys. Rev. A 99, 022129 (2019).
- [49] G. Jiao, S. Zhu, J. He, Y. Ma, and J. Wang, Phys. Rev. E 103, 032130 (2021).
- [50] G. Adesso, S. Ragy, and A. R. Lee, Open Systems & Information Dynamics 21, 1440001 (2014).
- [51] G. Scappucci, C. Kloeffel, F. A. Zwanenburg, D. Loss, M. Myronov, J.-J. Zhang, S. De Franceschi, G. Katsaros, and M. Veldhorst, Nature Rev.s Materials , 1 (2020).
- [52] J. Goold, M. Huber, A. Riera, L. Del Rio, and P. Skrzypczyk, Journal of Physics A: Mathematical and Theoretical 49, 143001 (2016).
- [53] X. Liu and M. C. Hersam, Nature Rev.s Materials 4, 669 (2019).
- [54] J. Roßnagel, S. T. Dawkins, K. N. Tolazzi, O. Abah, E. Lutz, F. Schmidt-Kaler, and K. Singer, Science 352, 325 (2016).
- [55] G. Maslennikov, S. Ding, R. Hablützel, J. Gan, A. Roulet, S. Nimmrichter, J. Dai, V. Scarani, and D. Matsukevich, Nature communications 10, 1 (2019).
- [56] K. Ono, S. Shevchenko, T. Mori, S. Moriyama, and F. Nori, Phys. Rev. Lett. 125, 166802 (2020).
- [57] V. Cimini, S. Gherardini, M. Barbieri, I. Gianani, M. Sbroscia, L. Buffoni, M. Paternostro, and F. Caruso, npj Quantum

- Information 6, 1 (2020).
- [58] G. Benenti, G. Casati, K. Saito, and R. S. Whitney, Physics Reports 694, 1 (2017).
- [59] D. Gelbwaser-Klimovsky, W. Niedenzu, and G. Kurizki, in Advances In Atomic, Molecular, and Optical Physics, Vol. 64 (Elsevier, 2015) pp. 329–407.
- [60] J. Roßnagel, O. Abah, F. Schmidt-Kaler, K. Singer, and E. Lutz, Phys. Rev. Lett. 112, 030602 (2014).
- [61] D. Gelbwaser-Klimovsky, A. Bylinskii, D. Gangloff, R. Islam, A. Aspuru-Guzik, and V. Vuletic, Phys. Rev. Lett. 120, 170601 (2018).
- [62] Y. Zheng and D. Poletti, Phys. Rev. E 92, 012110 (2015).
- [63] J.-P. Brantut, C. Grenier, J. Meineke, D. Stadler, S. Krinner, C. Kollath, T. Esslinger, and A. Georges, Science 342, 713 (2013).
- [64] A. Roulet, S. Nimmrichter, J. M. Arrazola, S. Seah, and V. Scarani, Phys. Rev. E 95, 062131 (2017).
- [65] C. Cherubim, F. Brito, and S. Deffner, Entropy 21, 545 (2019).
- [66] J. P. Peterson, T. B. Batalhão, M. Herrera, A. M. Souza, R. S. Sarthour, I. S. Oliveira, and R. M. Serra, Phys. Rev. Lett. 123, 240601 (2019).
- [67] N. Van Horne, D. Yum, T. Dutta, P. Hänggi, J. Gong, D. Poletti, and M. Mukherjee, npj Quantum Information 6, 1 (2020).
- [68] A. Ronzani, B. Karimi, J. Senior, Y.-C. Chang, J. T. Peltonen, C. Chen, and J. P. Pekola, Nature Physics 14, 991 (2018).
- [69] J. Klatzow, J. N. Becker, P. M. Ledingham, C. Weinzetl, K. T. Kaczmarek, D. J. Saunders, J. Nunn, I. A. Walmsley, R. Uzdin, and E. Poem, Phys. Rev. Lett. 122, 110601 (2019).
- [70] D. Von Lindenfels, O. Gräb, C. T. Schmiegelow, V. Kaushal, J. Schulz, M. T. Mitchison, J. Goold, F. Schmidt-Kaler, and U. G. Poschinger, Phys. Rev. Lett. 123, 080602 (2019).
- [71] L. Hicks and M. S. Dresselhaus, Phys. Rev. B 47, 12727 (1993).
- [72] G. Mahan and J. O. Sofo, Proceedings of the National Academy of Sciences 93, 7436 (1996).
- [73] L. Hicks and M. S. Dresselhaus, Phys. Rev. B 47, 16631 (1993).
- [74] F. Hartmann, P. Pfeffer, S. Höfling, M. Kamp, and L. Worschech, Phys. Rev. Lett. 114, 146805 (2015).
- [75] H. Thierschmann, R. Sánchez, B. Sothmann, F. Arnold, C. Heyn, W. Hansen, H. Buhmann, and L. W. Molenkamp, Nature nanotechnology 10, 854 (2015).
- [76] G. Jaliel, R. Puddy, R. Sánchez, A. Jordan, B. Sothmann, I. Farrer, J. Griffiths, D. Ritchie, and C. Smith, Phys. Rev. Lett. 123, 117701 (2019).
- [77] J. Prance, C. Smith, J. Griffiths, S. Chorley, D. Anderson, G. Jones, I. Farrer, and D. Ritchie, Phys. Rev. Lett. 102, 146602 (2009).
- [78] I. Bloch, J. Dalibard, and S. Nascimbene, Nature Physics 8, 267 (2012).
- [79] J. I. Cirac and P. Zoller, Nature Physics 8, 264 (2012).
- [80] R. Blatt and C. F. Roos, Nature Physics 8, 277 (2012).
- [81] A. Ciani, B. M. Terhal, and D. P. DiVincenzo, Quantum Science and Technology 4, 035002 (2019).
- [82] Q. Bouton, J. Nettersheim, S. Burgardt, D. Adam, E. Lutz, and A. Widera, Nature Communications 12, 1 (2021).
- [83] A. Solfanelli, A. Santini, and M. Campisi, arXiv preprint arXiv:2106.04388 (2021).
- [84] V. Singh and R. S. Johal, Phys. Rev. E 98, 062132 (2018).
- [85] A. Pozas-Kerstjens, E. G. Brown, and K. V. Hovhannisyan, New Journal of Physics 20, 043034 (2018).
- [86] S. Deffner, Entropy **20**, 875 (2018).
- [87] P. A. Camati, J. F. Santos, and R. M. Serra, Phys. Rev. A 99, 062103 (2019).
- [88] V. Mukherjee, U. Divakaran, A. del Campo, et al., Phys. Rev. Research 2, 043247 (2020).
- [89] L. Chen, X. Liu, Y. Ge, F. Wu, H. Feng, and S. Xia, Physica A: Statistical Mechanics and its Applications 550, 124140 (2020).
- [90] M. Beau, J. Jaramillo, and A. Del Campo, Entropy 18, 168 (2016).
- [91] J. Wang, J. He, and Y. Ma, Phys. Rev. E **100**, 052126 (2019).
- [92] S. Chand, S. Dasgupta, and A. Biswas, Phys. Rev. E 103, 032144 (2021).
- [93] T. Denzler and E. Lutz, arXiv preprint arXiv:2007.01034 (2020).
- [94] A. Alecce, F. Galve, N. L. Gullo, L. Dell'Anna, F. Plastina, and R. Zambrini, New Journal of Physics 17, 075007 (2015).
- [95] J. C. Schön, Entropy **22** (2020), 10.3390/e22101066.
- [96] A. Das and V. Mukherjee, Phys. Rev. Research 2, 033083 (2020).
- [97] F. A. Pollock, C. Rodríguez-Rosario, T. Frauenheim, M. Paternostro, and K. Modi, Phys. Rev. A 97, 012127 (2018).
- [98] G.-L. Ingold, P. Hänggi, and P. Talkner, Phys. Rev. E 79, 061105 (2009).
- [99] B. M. Butanas Jr, in AIP Conference Proceedings, Vol. 2286 (AIP Publishing LLC, 2020) p. 040002.
- [100] A. Sone, Y.-X. Liu, and P. Cappellaro, Phys. Rev. Lett. 125, 060602 (2020).
- [101] C. Latune, I. Sinayskiy, and F. Petruccione, Phys. Rev. A **99**, 052105 (2019).
- [102] Á. Rivas, Phys. Rev. Lett. 124, 160601 (2020).
- [103] G. Thomas, N. Siddharth, S. Banerjee, and S. Ghosh, Phys. Rev. E 97, 062108 (2018).
- [104] T. F. Santos, F. Tacchino, D. Gerace, M. Campisi, and M. F. Santos, arXiv preprint arXiv:2103.09723 (2021).
- [105] X. Huang, L. Wang, X. Yi, $et\ al.,$ Phys. Rev. E $\bf 87,\,012144$ (2013).
- [106] A. Das and S. Ghosh, Entropy **21** (2019), 10.3390/e21111131.

- [107] X.-L. Huang, X.-Y. Niu, X.-M. Xiu, and X.-X. Yi, The European Phys. Journal D 68, 32 (2014).
- [108] F. Altintas, A. Ü. Hardal, and Ö. E. Müstecaploglu, Phys. Rev. E 90, 032102 (2014).
- [109] F. Altintas and Ö. E. Müstecaplioglu, Phys. Rev. E 92, 022142 (2015).
- [110] E. Ivanchenko, Phys. Rev. E 92, 032124 (2015).
- [111] L.-M. Zhao and G.-F. Zhang, Quantum Information Processing 16, 216 (2017).
- [112] F. Alet, M. Hanada, A. Jevicki, and C. Peng, arXiv preprint arXiv:2001.03158 (2020).
- [113] T. R. de Oliveira and D. Jonathan, arXiv:2008.11694v2 (2020).
- [114] X. L. Huang, L. C. Wang, and X. X. Yi, Phys. Rev. E 87, 012144 (2013).
- [115] M. Campisi and R. Fazio, Nat. Comm. 7, 11895 (2016).
- [116] G. Polya, Archives de Philosophie 34, 623 (1971).
- [117] H. Simon and A. Newell, Operations Research 6, 1 (1958).
- [118] G. Gigerenzer, R. Hertwig, and T. P. (Eds.), Heuristics: The Foundations of Adaptive Behavior (Oxford University Press, 2011).
- [119] S. Ferrara, M. Porrati, and V. L. Telegdi, Phys. Rev. D 46, 3529 (1992).
- [120] A. W. Marshall, I. Olkin, and B. C. Arnold, *Inequalities: theory of majorization and its applications*, Vol. 143 (Springer, 1979).