arXiv:2104.04245v2 [cond-mat.str-el] 14 Jun 2021

Spatially modulated, orbital selective ferromagnetism in La₅Co₂Ge₃

Giuseppe Cuono¹, * Carmine Autieri¹, and Marcin M. Wysokiński¹, [†]

¹International Research Centre MagTop, Institute of Physics, Polish Academy of Sciences,

Aleja Lotników 32/46, PL-02668 Warsaw, Poland

(Dated: December 4, 2021)

We present density functional theory calculations for low- T_c metallic ferromagnet La₅Co₂Ge₃ at ambient and applied pressures. Our investigations reveal that the system is a quasi-one-dimensional ferromagnet with a peculiar coexistence of two different orbital-selective magnetic moments at two crystallographically inequivalent cobalt atoms, Co1 and Co2. Namely, due to different crystal-field splitting, the magnetic moment of Co1 atoms predominantly derives from d_{xz} orbital whereas of Co2 atoms from d_{xy} orbital. Consequently, Co1 and Co2 atoms develop unequal net magnetic moments, a feature that gives rise to a periodic, spatial modulation of magnetization along crystallographic cdirection. The amplitude of the spatial modulation, small at ambient pressure, drastically increases with applied pressure, until Co2 atoms become nonmagnetic. With the help of a toy model mimicking found orbital-selective ferromagnetic order, we demonstrate that the increasing amplitude of spatial modulation provides a consistent interpretation to the recently observed resistivity anomaly emerging at applied pressure identified as the appearance of the *new state*. Although, proposed here structural origin of the spatial modulation of magnetic moments in $La_5Co_2Ge_3$ is an alternative one to the advocated for this material ferromagnetic quantum criticality avoidance, the effects of quantum fluctuations can still play an important role at pressure larger than up-to-date measured 5GPa.

I. INTRODUCTION

Low- T_c metallic ferromagnets are systems in which quantum fluctuations can play a key role in understanding of their macroscopic properties when tuned with clean, i.e. not introducing disorder, means such as pressure or magnetic field¹. Namely, it has been theoretically predicted that ferromagnetic quantum critical point (QCP) in these systems is generically avoided and at low temperature a first order transition² or other, likely spatially modulated phases^{3–5} should appear instead. Moreover, quantum-fluctuation driven pressure-magnetic-field-temperature phase diagrams of low- T_c itinerant ferromagnets can have a so-called tricritical wing structure⁶.

Multiple experiments on metallic ferromagnets have shown consistency between measured properties and theoretical expectations relying on avoided QCP scenario. Namely, at low temperatures there have been observed: (*i*) change from a second to first-order ferromagnet (FM) to paramagnet transition⁷⁻¹⁰, (*ii*) emergence of spatially modulated phase¹¹⁻¹⁶ and (*iii*) appearance of tricritical wings^{8-10,14,17-19}. Very recently itinerant ferromagnet $La_5Co_2Ge_3$, that is the focus of the current work, has joined the above list as an example of emergence of the new, potentially spatially modulated, phase out of FM under pressure²⁰.

For the proper description of metallic ferromagnets there has been also proposed a Stoner type of approach based on common among them electronic structure property that is mixing of correlated and uncorrelated orbitals in the vicinity of the Fermi level. This approach, just as QCP avoidance approach, is able to rationalize observations of first order transition^{21,22}, tricritical wings^{22,23}, and spatially modulated phase²⁴ under pressure. Although more restricted by the materialspecific input parameters, this microscopic approach has an advantage as it captures the appearance of the two distinct FM phases ubiquitous among metallic ferromagnets^{7,8,14,17,25}. Moreover, the approach inspired the proposal of a consistent theory of the superconductivity in UGe₂.²⁶

Possible ambiguity in the microscopic foundations of generic features among metallic ferromagnets calls for critical and thorough theoretical investigations of each of the compounds separately in order to provide a conclusive interpretation of particular observations. In this light recently reported measurements for low- T_c metallic ferromagnet La₅Co₂Ge₃ indicating the appearance of a partially gapped, presumably due to an emergent antiferromagnetic (AFM) component, high-pressure magnetic *new state*²⁰, raised a question about the underlying mechanism responsible for this novel phase. Therefore, in the current work, by means of the density functional theory (DFT) calculations we analyze electronic and magnetic properties of La₅Co₂Ge₃ in order to shed a light on the origin of this enigmatic high pressure magnetic phase.

Our results confirm that the high pressure phase in La₅Co₂Ge₃ as suggested in Ref. 20 is indeed characterized with a spatial modulation of magnetic moments. However, the origin of a spatial modulation according to our calculations is structural and attributed to the *d*-orbital selectivity stemming from a presence of crystallographically inequivalent cobalt atoms, Co1 and Co2 (see Fig. 1), rather than to purely electronic-like mechanism as in QCP avoidance³⁻⁵ or correlated-uncorrelated orbitals mixing²⁴ scenarios. We have found that ferromagnetism in La₅Co₂Ge₃, due to different crystal fields on cobalt sites, predominantly derives from d_{xz} orbital of Co1 atoms whereas from d_{xy} orbital of Co2 atoms. In

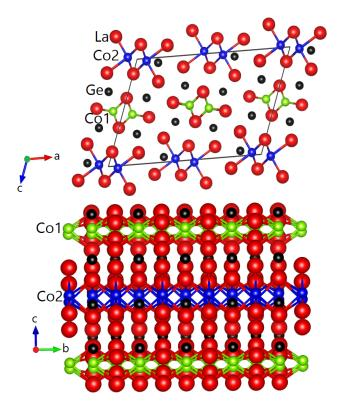


FIG. 1: Crystal structure of $La_5Co_2Ge_3$. Green and blue spheres denote Co1 and Co2 atoms, while red and black spheres La and Ge atoms. Co1 and Co2 atoms form chains along *b*-direction.

consequence, these two types of atoms develop a difference between net magnetic moments, what gives rise to the spatial modulation of a magnetization along c-axis; situation, which is formally equivalent to a presence of an antiferromagnetic component. The modulation amplitude, at ambient pressure rather small, substantially grows with an unit cell contraction, until Co2 atoms becomes nonmagnetic. We demonstrate, with a help of a toy-model capturing found orbital selective ferromagnetic order, that large amplitude of a spatial modulation is consistent with the recent observation of the resistivity anomaly in La₅Co₂Ge₃ indicating presence of a highpressure $new \ state^{20}$. Although, our results indicate that quantum fluctuations do not play a leading role in the interpretation of recent observations in La₅Co₂Ge₃, we note that the ferromagnetic quantum criticality avoidance can take place at pressure larger than up-to-date measured 5GPa.

II. COMPUTATIONAL DETAILS

We have performed DFT calculations by using the VASP package^{27–29}. The core and the valence electrons were treated within the Projector Augmented Wave³⁰ method with a cutoff of 400 eV for the plane wave basis. Calculations are done for the system at ambient and ap-

plied pressure. Because the experimental atom positions are known only for La₅Co₂Ge₃ at ambient pressure³¹ we have performed structural relaxation. For this purpose we have used a revised Perdew-Burke-Ernzerhof functional for solids (PBEsol) that improves the equilibrium properties of bulk systems^{32–36}. Due to the lack of available experimental positions of the atoms in La₅Co₂Ge₃ under pressure, we account for applied pressure by the proportional contraction of the total volume, i.e. we keep unchanged ratios between lattice constants. Choice of PBEsol functional in the studied case of La₅Co₂Ge₃ is supported by its good performance for a structural relaxation at ambient pressure as compared to known atomic positions, a feature that is later demonstrated in Fig. 6 as well as in the Appendix A.

After relaxation, the Local Density Approximation (LDA) with the Perdew–Zunger 37 parametrization of the Ceperly-Alder³⁸ data have been considered. These calculations have been performed using a $2 \times 12 \times 4$ k-point grid, in such a way to have 96 k-points in the first Brillouin zone. For the Brillouin zone integration, we have used the tetrahedron method³⁹ in order to get the partial density of states (PDOS) and the magnetic properties of the system. Here, the choice of the different functional for the electronic properties determination is dictated by the DFT community experience with other metallic ferromagnets. In general, LDA returns smaller magnetic moments as compared to other exchange functionals as shown for instance for elemental Fe, Co or Ni^{40,41}. For metallic magnetic transition-metal compounds without high-spin configuration, PBEsol tends to strongly overestimate the experimental magnetic moment while LDA usually gives a better $agreement^{34,42-45}$. Recently, the LDA was also used for other Ge-based transition-metal compounds⁴⁶. For the sake of completeness, in the Appendix A we demonstrate a performance of PBEsol for the determination of magnetic moments in La₅Co₂Ge₃. We show that the mismatch between experimental magnetic moments and these obtained by LDA (cf. Fig. 6) is smaller than the one provided by PBEsol.

III. STRUCTURAL AND ELECTRONIC PROPERTIES AT AMBIENT PRESSURE

The crystal structure of La₅Co₂Ge₃ (shown in Fig. 1) belongs to the R₅Co₂Ge₃ family with the symbol mS40^{31,47}. The y coordinates for all atoms in this structure equal to zero, namely the atoms in this structure are located either on planes at y = 0 or y = 1/2 arising from the C center in space group C2/m. The lattice constants are a=18.3540 Å, b=4.3479 Å and c=13.2790 Å.³¹ Important information for the future discussion is that in La₅Co₂Ge₃ there are two crystallographically inequivalent cobalt atoms Co1 and Co2 forming chains along the *b*-axis, as shown in the bottom panel of Fig. 1.

Regarding electronic properties of $La_5Co_2Ge_3$ we start our analysis by showing in Fig. 2a the partial densities

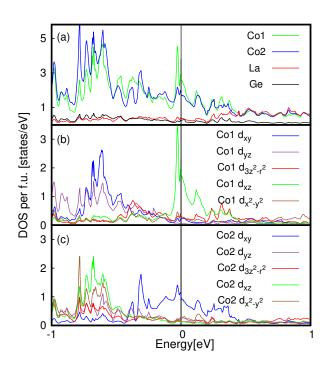


FIG. 2: (a) Nonmagnetic partial densities of states (PDOS) of *d*-orbitals of Co1 and Co2 atoms and combined PDOS of s, p and d orbitals of La and Ge atoms. The Fermi level is set at the zero energy. (b,c) Contributions of the d orbitals of (a) Co1 and (b) Co2 to the nonmagnetic density of states.

of states for the dominant orbitals in the vicinity of the Fermi level: d orbitals of Co1 and Co2 and combined s, p and d orbitals of La and Ge. It is clear that d orbitals of Co1 and Co2 atoms by far dominate electronic properties in the vicinity of the Fermi level. Moreover, the calculation shows no charge transfer (no oxidation state), and therefore, due to the crystal field the $4s^23d^7$ electronic configuration of the elemental Co moves to $3d^9$. These properties indicate that the low energy states can be reduced to the d-states of the d^9 Co atoms, and in result possible magnetic moment in the system can be equal 1 $\mu_B/$ Co (Bohr magneton per Co atom) at maximum.

Cobalt *d*-orbital PDOS in Fig. 2a as expected for a metallic Stoner ferromagnet provides a large peak at the Fermi level. However, different PDOS at the Fermi level for Co1 and Co2 suggest spatially nonuniform magnetic properties of the system, i.e. more fragile magnetism of Co2 than of Co1 atoms. In order to have more insight into that feature in Figs. 2b,c we plot PDOS contributions from crystal field split *d* orbitals at Co1 and Co2 atoms. Although all orbitals are mixed, clearly only d_{xz} of Co1 and the d_{xy} of Co2 present a sufficiently large peak at the Fermi level to satisfy Stoner criterion. Therefore, in Fig. 3 we show the non-magnetic band structure in the vicinity of the Fermi level with marked in color contributions from d_{xz} orbital of Co1 and the d_{xy} orbital of Co2 and the d_{xy} orbital of Co1 and the d_{xy} orbital of Co3 and the d_{xy} orbital of Co4 and the d_{xy} orbital of Co5 and the d_{xy} orbital of Co5 atoms.

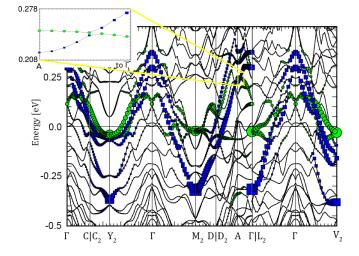


FIG. 3: Non-magnetic band structure of La₅Co₂Ge₃ in the vicinity of the Fermi level with marked contributions from selected *d* orbitals: d_{xz} of Co1 (green circles) and the d_{xy} of Co2 (blue squares). Size of the symbol correspond to the level of contribution to the particular band. With yellow rectangular we mark exemplary gap (zoomed in the inset) appearing due to hybridization between leading *d* orbitals along *A*- Γ direction (corresponding to *c*-direction in real space).

lar to the *b*-direction, bonding between these orbitals in the Co1 chains is reduced. This is the reason for a clear difference seen in Fig. 3 in a width of bands with large contribution from d_{xz} orbital of Co1 and from d_{xy} of Co2 that in consequence leads to distinct peaks at the Fermi level.

Additionally, band structure reflects some of the structural properties of the system. The interchain bonding (along *b*-axis) between *d*-orbitals, where distances between neighbouring cobalt sites is the smallest (cf. Fig. 1), is significantly stronger than the intrachain bonding in the a-c plane. In this context $A-\Gamma$ path (corresponding to the *c*-direction) is the only one in the whole presented high symmetry path that has no contribution from strongest bonding along the *b*-direction. Consequently, Fig. 3 shows a sizable dispersion of bands with leading *d* orbitals contributions along all the paths but $A - \Gamma$.

In the inset of Fig. 3 we show the exemplary gap formed when d_{xz} orbital of Co1 and d_{xy} of Co2 are mixing. Such gaps, being a measure of hybridization between these orbitals, are of similar order along all paths. However, due to reduced dispersion along $A-\Gamma$ path, bonding between d_{xz} of Co1 and d_{xy} of Co2 should play more important role for the *c*-direction than for the other ones.

IV. MAGNETIC PROPERTIES

In this Section, we analyze the magnetic properties of $La_5Co_2Ge_3$ at ambient and applied pressure. Nonmagnetic characteristics discussed in the previous Section indicate that magnetic properties of the system are

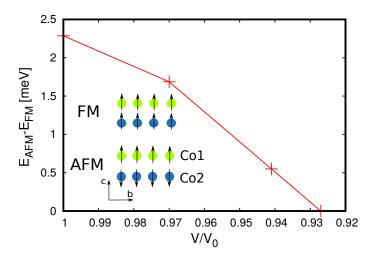


FIG. 4: Energy difference between realized ferromagnetic state (FM) and the closest in energy antiferromagnetic state (AFM) where moments on Co1 and Co2 atoms are antiparallel (schematically represented in the cartoon on the plot). Zero energy difference takes place because Co2 atoms becomes nonmagnetic and therefore shown in the cartoon AFM order cannot be realized.

determined predominantly by d_{xz} orbitals of Co1 and the d_{xy} orbitals of Co2 and that they can differ for inequivalent cobalt atoms. In the following we confirm these expectations.

First, we analyze various magnetic states represented by possible ferromagnetic and antiferromagnetic magnetic moment configurations on cobalt atoms, and find that the system is robustly ferromagnetic. In Fig. 4 we demonstrate this robustness by showing large energy difference of the ferromagnetic groundstate to the state with antiferromagnetic alignment between Co1 chains and Co2 chains at ambient and small applied pressure. In order to instantly avoid confusion, we note that the zero energy difference at applied pressure $V/V_0 \simeq 0.93$ is **not** a phase transition from FM to AFM state but it signals a lost of magnetic moments exclusively at Co2 sites that excludes existence of considered AFM ordering. Moreover, we find that the magnetic coupling within the chains of Co1 or Co2 atoms along b-direction, if present, is by far the strongest one, while these between neighbouring chains, irrespectively whether encompassing Co1 or Co2 sites, are significantly weaker due to larger atomic distances between cobalt atoms in the a-c plane.

Additionally, in Fig. 5 we provide spin-resolved PDOS of the system at ambient pressure in the ferromagnetic state. It confirms that the material electronic structure in the vicinity of the Fermi level in the magnetic state, similarly as in a non-magnetic state, is dominated by contributions from d-orbitals of Co1 and Co2 atoms.

Next, in Fig. 6 we show evolution of magnetic moments at Co1 and Co2 sites with applied pressures. Obtained magnetic moments either for Co1 or Co2 atoms at ambient pressure differ from experimentally determined

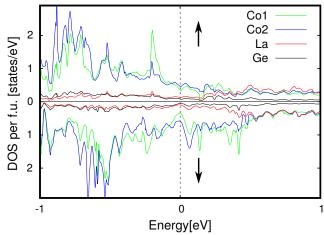


FIG. 5: Spin resolved PDOS at ambient pressure in ferromagnetic state. PDOS in the vicinity of the Fermi level, similarly as in a non-magnetic state, is dominated by contributions from *d*-orbitals of Co1 and Co2 atoms.

net magnetic moment $0.1 \ \mu_B$ in La₅Co₂Ge₃²⁰. However, as these magnetic moments are very low, obtained mismatch is not surprising in a perspective of the known difficulty of DFT to reproduce the magnetization of itinerant systems not in high-spin configuration (cf. discussion in Section II). Nonetheless, in the following, instead of particular values, we rather focus on the tendencies in which Co1 and Co2 magnetic moments evolve with applied pressure.

As a rule, applied pressure by simply enlarging electronic bandwidth reduces the magnetic moment in itinerant magnetic systems⁴⁸. Indeed, behavior of magnetic moments on Co1 and Co2 atoms with decreasing unit cell volume, shown in Fig. 6 follows this expectation. However, magnetic moments on Co1 and Co2 sites not only differ already at ambient pressure but they further evolve in a distinct manner with applied pressure. Namely, we find that the magnetization on Co2 sites rapidly drops and Co2 atoms become nonmagnetic for $V/V_0 \lesssim 0.93$ (residual magnetization is a consequence of a coupling to still magnetic Co1 atoms), while the magnetization of the Co1 at least for $V/V_0 \gtrsim 0.83$ is rather weakly decreasing. In other words, magnetization difference initially rather small, increases as pressure is applied. In consequence, the system over whole studied pressure range realizes the same long-range ferromagnetic order varying only with the difference between magnetic moments on Co1 and Co2 sites.

We conclude that $La_5Co_2Ge_3$ is a quasi-onedimensional orbital-selective ferromagnet. Moreover, because magnetic properties of the system derive from different *d*-orbitals on Co1 and Co2 sites, magnetic moments on these atoms evolve independently and in a contrasting manner with applied pressure. We note, that similarly as for other recently discovered quasi-one-dimensional compounds^{49–53}, in La₅Co₂Ge₃ weak interchain magnetic

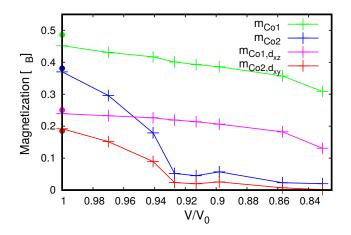


FIG. 6: Magnetic moments of Co1 and Co2 as a function of decreasing primitive cell volume V/V_0 , where V_0 is the experimental volume at ambient pressure. The green and blue lines indicate the evolution of magnetic moments at Co1 and Co2 atoms respectively. We have also included magnetic moments of the dominant *d*-orbitals, d_{xz} of Co1 (magenta line) and d_{xy} of Co2 (red line) atoms, providing as much as half of the total magnetization on respective cobalt atoms, confirming their leading role in determining magnetic properties of La₅Co₂Ge₃. Magnetic moments marked with cross are obtained with relaxation procedure whereas those marked with a dot are obtained at experimental ambient pressure volume³¹.

couplings are critical for the stabilization of long-range magnetic order in the context of the Mermin-Wagner theorem⁵⁴.

In the next Section we propose a simple onedimensional toy model that captures essential features of found orbital selective ferromagnetic order in $La_5Co_2Ge_3$ along *c*-axis, and demonstrate that it is consistent with the recent resistivity measurements²⁰.

V. TOY MODEL FOR SPATIALLY MODULATED FERROMAGNETISM

We propose a one-dimensional single-orbital toy-model with a site dependent Zeeman field (cf. Fig. 7a for a schematic cartoon),

$$H = \sum_{k\sigma} (\epsilon_k - \mu) c^{\dagger}_{k\sigma} c_{k\sigma} - \sum_{\mathbf{i} \in \text{Col},\sigma} \sigma h_1 c^{\dagger}_{\mathbf{i}\sigma} c_{\mathbf{i}\sigma} - \sum_{\mathbf{i} \in \text{Col},\sigma} \sigma h_2 c^{\dagger}_{\mathbf{i}\sigma} c_{\mathbf{i}\sigma}$$
(1)

that mimics spatially modulated ferromagnetism of La₅Co₂Ge₃ along *c*-axis. Here, $c_k^{(\dagger)}$ and $c_i^{(\dagger)}$ are annihilation (creation) operators in the momentum and real space respectively, $h_1(h_2)$ is a Zeeman field on Co1 (Co2) sites, μ is a global chemical potential, $\sigma = \pm$ and a relation dispersion $\epsilon_k = -2t \cos k$ is assumed to be generated by a hopping t which is set as an energy unit t = 1.

Above model, although does not pretend to capture low-energy description of $La_5Co_2Ge_3$, does reflect some

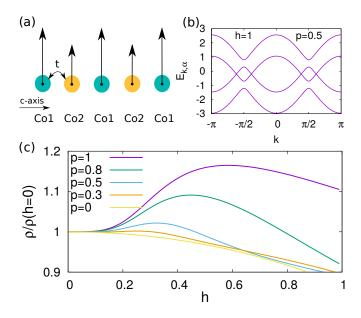


FIG. 7: (a) Schematic cartoon of cobalt sites with different magnetic moments along *c*-axis visualizing peculiar magnetic behavior of La₅Co₂Ge₃ captured by proposed toy model. (b) Spectrum of the toy model encompassing direct gaps emerging due to nonzero magnetization difference between Co1 and Co2 sites. (c) Normalized resistance as a function of field h for selected values of parameter p corresponding to applied pressure. Chemical potential is set as $\mu = 0.2$.

of the found features of the compound and the realized magnetic state. For instance, a single-orbital nature of the model is dictated by the fact that magnetism in $La_5Co_2Ge_3$ is predominantly derived from single *d* orbital at each cobalt site. Moreover, as dispersion of bands is sizably reduced along the *c*-axis in $La_5Co_2Ge_3$ (cf. Fig. 3), in the toy model for simplicity metallicity is ensured by a small hopping between neighboring sites with the same atomic levels, representing crystallographically inequivalent cobalt atoms. Finally, distinct Zeeman fields, h_1 and h_2 have a role to generate different magnetic moments on Co1 and Co2 sites respectively according to found by us spatially modulated ferromagnetism in $La_5Co_2Ge_3$.

Additionally, we introduce parametrization of the Zeeman fields $h_1 = h$ and $h_2 = (1 - p)h$, $p \in \{0, 1\}$. In that manner parameter p controls how fast the difference between magnetic moments increase with an increase of parameter h. The increase of h in turn leads to simultaneous onset of a magnetization on both type of sites and thus in the first approximation corresponds to a cooling below Curie temperature. Consequently, $p \simeq 0$ corresponds to ambient pressure were for La₅Co₂Ge₃ we found small difference between magnetic moments between Co1 and Co2 sites, whereas p = 1 corresponds to applied pressure where Co2 sites become non-magnetic. In the following, we will show that increasing h for p > 0 when the difference between magnetic moments becomes sizable, can lead to the upturn in the resistance in the qualitative agreement with observations for $La_5Co_2Ge_3$ in the new state²⁰.

Fourier transform of site-dependent Zeeman splitting leads to Hamiltonian in reduced Brillouin zone (RBZ) that formally describes the coexistence of ferromagnetic and antiferromagnetic orders,

$$H = \sum_{k \in \text{RBZ}, \sigma} \Psi_{k\sigma}^{\dagger} \begin{pmatrix} \epsilon_k - \mu - \sigma h_{FM} & -\sigma h_{AFM} \\ -\sigma h_{AFM} & -\epsilon_k - \mu - \sigma h_{FM} \end{pmatrix} \Psi_{k\sigma}, \quad (2)$$

where $h_{FM} = h(1 - p/2)$, $h_{AFM} = h p/2$ and $\Psi_{k\sigma}^{\dagger} \equiv \{c_{k\sigma}^{\dagger}, c_{k+\pi\sigma}^{\dagger}\}$. The spectrum of the Hamiltonian consists of four eigenvalues $E_{k,\{1-4\}} = \pm h_{FM} - \mu \pm \sqrt{h_{AFM}^2 + \epsilon_k^2}$. Resulting spectrum for p > 0 encompasses direct gaps in the same spin channels due to the spatial modulation of magnetic moments (cf. Fig. 7b). In order to calculate coherent conductance at zero temperature with respect to increasing h with the toy model's spectrum we use Landauer formula,

$$G = \frac{dI}{dV} = \frac{e^2}{h}T(0) \tag{3}$$

where transmission function T is related to the spectral function of the model and can be approximated as

$$T(E) = \sum_{k\alpha} \frac{1}{\pi} \frac{\Gamma}{(E - E_{k\alpha})^2 + \Gamma^2} \quad . \tag{4}$$

Here factor Γ broadens spectral function in order to account for a realistic nature of the system encompassing various sources of disorder and scattering processes, and we assume $\Gamma = 0.2$.

In Figure 7c we plot resistance, $\rho = 1/G$ as a function of field h and normalized to $\rho(h=0)$ for selected values of parameter p and for global chemical potential set to $\mu = 0.2$. At sizable values of parameter p > 0.3resistance shows a clear upturn with increasing h, in the qualitative agreement with observations for La₅Co₂Ge₃ in the *new state*²⁰. Here, we would like to underline two features resulting from the above analysis: the magnetization difference between Co1 and Co2 sites needs to be larger than some critical value to produce upturn in the resistivity, and that Co2 sites do not need to be necessarily nonmagnetic (p = 1) to lead to a visible increase in resistivity.

VI. DISCUSSION

Our DFT results supported with the analysis of the toy model suggest that the increasing magnetic moment difference between Co1 and Co2 atoms can be responsible for the recently observed anomalous behavior of the resistivity along c-axis in La₅Co₂Ge₃²⁰. In the following, we put all our findings together into a coherent interpretation.

The magnetization difference between Co1 and Co2 sites, present even at ambient pressure, follows that magnetic state in La₅Co₂Ge₃ is spatially modulated **only** along the *c*-axis due to the structural alternation of these atoms (cf. Fig. 1). Difference between magnetic moments between Co1 and Co2 atoms, at ambient pressure rather small, drastically increases with the unit cell contraction until Co2 atoms become nonmagnetic at $V/V_0 \simeq 0.93$ (cf. Fig. 6), when it starts to weakly decrease.

Such spatial modulation, although it has structural origin, is formally equivalent to the presence of an antiferromagnetic component on top of uniform ferromagnetic state. Therefore, as we demonstrated with the help of the toy model, it is able to produce a direct gaps in the spectrum (cf. Fig. 7b). These gaps are small at ambient pressure and thus likely hindered by various sources of disorder and scattering processes in the transport measurements. On the other hand, at applied pressure, once the difference between magnetic moments on Co1 and Co2 sites becomes sizable, direct gaps due to spatial modulation of magnetization can give rise to the increase of the resistivity when cooling below Curie temperature (cf. Fig. 7c - upturn is visible for $p \gtrsim 0.3$) what resembles resistivity anomaly in La₅Co₂Ge₃²⁰. Because the difference between magnetic moments at Co1 and Co2 sites rapidly increases with applied pressure (cf. Fig. 6) we suggest that the *new phase* in $La_5Co_2Ge_3$ is characterized by nonmagnetic Co2 atoms when spatial modulation of the magnetization is simply the largest. In summary, our interpretation based on orbital selective ferromagnetism suggests that the *new state* in fact represents the same ferromagnetic order realized by La₅Co₂Ge₃ at ambient pressure, and the appearance of the resistivity anomaly signals a crossover instead of a phase transition.

For the sake of completeness in Appendix B we show band structure plots in a magnetic state at ambient and applied pressure with marked in color contributions from the dominant *d*-orbitals, d_{xz} of Co1 and d_{xy} of Co2. In band structure plots we are able to identify gaps formed at the crossing of bands with major contribution from these orbitals, and they are of similar size as for the nonmagnetic state (cf. Fig. 3). However, given the gap sizes, and the fact that gaps due to spatial modulation of moments and due to hybridization take place in the same spin channel, it is impossible to unambiguously identify contributions of magnetic origin.

Our interpretation of spatial modulation of magnetization in La₅Co₂Ge₃ is related to structural features of the material, in contrast to purely electronic in origin, quantum criticality avoidance^{3–5} or correlated-uncorrelated orbital mixing²⁴ scenarios. However, although electronic properties of La₅Co₂Ge₃ definitely excludes correlateduncorrelated orbital mixing²⁴ approach, the effects related to quantum fluctuation² can be still of critical importance at larger than up to date measured (5GPa) pressure where ferromagnetism of Co1 would go down towards zero temperature.

VII. SUMMARY

In this work, we study electronic and magnetic properties of metallic low- T_C ferromagnet La₅Co₂Ge₃ at ambient and applied pressure by means of density functional calculations. We establish that La₅Co₂Ge₃ is quasi-onedimensional orbital selective ferromagnet. Namely, we found that due to crystal field effects two different dorbitals on two crystallographically inequivalent cobalt sites Co1 and Co2 are predominantly responsible for emergence of ferromagnetism. In consequence, magnetic moment on each type of cobalt atoms in response to applied pressure evolves in a drastically different manner: Co2 atoms for relatively small unit cell contraction become nonmagnetic in sharp contrast to rather robust ferromagnetism of Co1 atoms. The alternating sequence of Co1 and Co2 atoms provides spatial modulation of magnetization, situation, though having structural origin, is formally equivalent to the presence of an antiferromagnetic component on top of ferromagnetic state.

Relying on these findings and analysis of a simple toy model mimicking found magnetic order, we argue that recently observed *new state* in $La_5Co_2Ge_3^{20}$ is related to the sizable increase with applied pressure of the amplitude of a spatial modulation of magnetic moments on cobalt sites; situation that can give rise to the upturn in the resistivity when cooling below Curie temperature. Our results indicate that the *new state* in $La_5Co_2Ge_3$ is the same ferromagnetic order as this realized at ambient pressure and the appearance of a resistivity anomaly signals a crossover instead of a phase transition.

Finally, we note that our calculations indicate orbital selectivity rather than quantum critical avoidance as a driving mechanism for the presence of a spatial modulation of magnetic moments in $La_5Co_2Ge_3$. Nevertheless, effects related to quantum fluctuation² can be still of critical importance at larger than up to date measured (5GPa) pressures where ferromagnetism of Co1 would go down towards zero temperature.

Acknowledgments

We are grateful to Paul Canfield and members of his team for discussion on the subtleties and consequences of the experimental measurements on La₅Co₂Ge₃. The work is supported by the Foundation for Polish Science through the International Research Agendas program co-financed by the European Union within the Smart Growth Operational Programme. We acknowledge the access to the computing facilities of the Interdisciplinary Center of Modeling at the University of Warsaw, Grants No. G75-10, G84-0, GB84-1 and GB84-7. We acknowledge the CINECA award under the ISCRA initiatives IsC81 "DISTANCE" and IsC85 "TOPMOST" Grant, for the availability of high-performance computing resources and support.

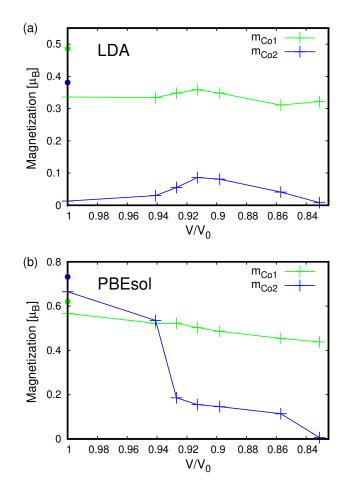


FIG. 8: Magnetic moments of Co1 and Co2 as a function of decreasing primitive cell volume V/V_0 , where V_0 is the experimental volume at ambient pressure given that structural relaxation is performed and electronic properties determined with the same functional: (a) LDA and (b) PBEsol. Magnetic moments marked with cross are obtained with relaxation procedure whereas those marked with a dot are obtained at experimental ambient pressure volume³¹.

Appendix A: PBEsol vs LDA functional

Here we support our choice of PBEsol functional for relaxation and LDA functional for determination of electronic properties. First, we have checked consistent performance of the structural relaxation within LDA. In Fig. 8a we show obtained magnetic moments for Co1 and Co2 atoms. Poor performance of LDA for the determination of structural relaxation is clear by the huge mismatch between magnetic moments at ambient pressure obtained with relaxed atomic positions and experimental ones. On the contrary, calculations with PBEsol functional used for relaxation, as it is demonstrated by Fig. 8b (as well as by Fig. 6 in the main text) provides very good agreement between magnetic moments at ambient pressure obtained with relaxed atomic positions and experimental ones.

Having established that PBEsol functional is better

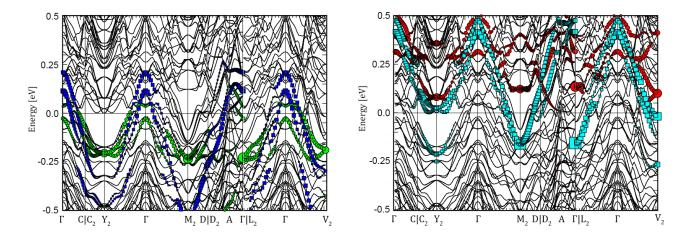


FIG. 9: Magnetic band structure of La₅Co₂Ge₃ at ambient pressure in the vicinity of the Fermi level. The left panel shows bands in the spin up channel (green circles indicates d_{xz} orbital of Co1 contribution, blue squares: d_{xy} of Co2), and right panel shows bands in the spin down channel (red circles: d_{xz} of Co1, cyan squares: d_{xy} of Co2). Size of the color symbol corresponds to the level of contribution to the particular band.

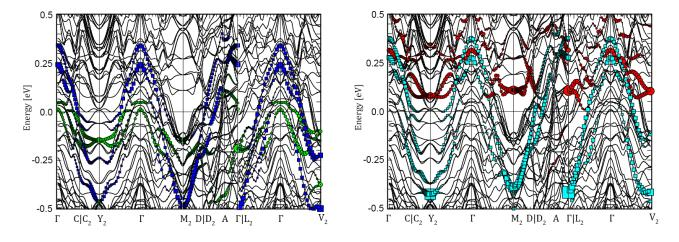


FIG. 10: Magnetic band structure of La₅Co₂Ge₃ at applied pressure, $V/V_0=0.913$ in the vicinity of the Fermi level. The left panel shows bands in the spin up channel (green circles indicates d_{xz} orbital of Co1 contribution, blue squares: d_{xy} of Co2), and right panel shows bands in the spin down channel (red circles: d_{xz} of Co1, cyan squares: d_{xy} of Co2). Size of the color symbol corresponds to the level of contribution to the particular band.

suited for a structural relaxation it remains to determine whether PBEsol is better or worse than LDA functional in evaluation of electronic properties. Here, we use the criterion which of the two provide smaller mismatch between obtained and measured magnetic moments. Experimentally measured magnetic moment per cobalt atom is around $0.1\mu_B$. Although both functionals overestimate magnetic moments at ambient pressure, LDA (cf. Fig. 6) provides smaller mismatch than PBEsol (cf. Fig. 8b). Nevertheless, we note that qualitative behavior of magnetization on inequivalent cobalt sites with applied pressure is very similar for both functionals. Namely that Co1 and Co2 sites develop distinct magnetic moments and that magnetization difference between these sites substantially increases at applied pressure. Therefore we underline that provided by us interpretation of the *new state* in $La_5Co_2Ge_3$ is consistent independently to the choice of functional for electronic properties determination.

Appendix B: Band structure in magnetic state

In this appendix, for the sake of completeness, we report the band structure in the magnetic state. In Fig. 9 we show spin-resolved bands (left panel - spin up, right panel - spin down) in the magnetic state at ambient pressure, where with different colors we highlight d_{xz} of Co1

and d_{xy} of Co2 orbital contributions. The same type of band structure plot is shown in Fig. 10 with a difference

that it represents system under pressure, $V/V_0=0.913$, where Co2 sites are non-magnetic.

- * Electronic address: gcuono@magtop.ifpan.edu.pl
- [†] Electronic address: wysokinski@magtop.ifpan.edu.pl
- ¹ M. Brando, D. Belitz, F. M. Grosche, and T. R. Kirkpatrick, Rev. Mod. Phys. 88, 025006 (2016).
- ² D. Belitz, T. R. Kirkpatrick, and T. Vojta, Phys. Rev. B 55, 9452 (1997).
- ³ A. V. Chubukov, C. Pépin, and J. Rech, Phys. Rev. Lett. 92, 147003 (2004).
- ⁴ G. J. Conduit, A. G. Green, and B. D. Simons, Phys. Rev. Lett. **103**, 207201 (2009).
- ⁵ U. Karahasanovic, F. Krüger, and A. G. Green, Phys. Rev. B 85, 165111 (2012).
- ⁶ D. Belitz, T. R. Kirkpatrick, and J. Rollbühler, Phys. Rev. Lett. **94**, 247205 (2005).
- ⁷ C. Pfleiderer and A. D. Huxley, Phys. Rev. Lett. **89**, 147005 (2002).
- ⁸ M. Uhlarz, C. Pfleiderer, and S. M. Hayden, Phys. Rev. Lett. **93**, 256404 (2004).
- ⁹ S. Araki, M. Hayashida, N. Nishiumi, H. Manabe, Y. Ikeda, T. C. Kobayashi, K. Murata, Y. Inada, P. Wiśniewski, D. Aoki, et al., J. Phys. Soc. Jpn. 84, 024705 (2015).
- ¹⁰ Y. Shimizu, D. Braithwaite, B. Salce, T. Combier, D. Aoki, E. N. Hering, S. M. Ramos, and J. Flouquet, Phys. Rev. B 91, 125115 (2015), URL https://link.aps.org/doi/10. 1103/PhysRevB.91.125115.
- ¹¹ V. A. Sidorov, E. D. Bauer, N. A. Frederick, J. R. Jeffries, S. Nakatsuji, N. O. Moreno, J. D. Thompson, M. B. Maple, and Z. Fisk, Phys. Rev. B **67**, 224419 (2003).
- ¹² H. Kotegawa, T. Toyama, S. Kitagawa, H. Tou, R. Yamauchi, E. Matsuoka, and H. Sugawara, J. Phys. Soc. Jap. 82, 123711 (2013).
- ¹³ V. Taufour, U. S. Kaluarachchi, R. Khasanov, M. C. Nguyen, Z. Guguchia, P. K. Biswas, P. Bonfà, R. De Renzi, X. Lin, S. K. Kim, et al., Phys. Rev. Lett. **117**, 037207 (2016).
- ¹⁴ U. S. Kaluarachchi, S. L. Bud'ko, P. C. Canfield, and V. Taufour, Nat. Comm. 8, 546 (2017).
- ¹⁵ U. S. Kaluarachchi, V. Taufour, S. L. Bud'ko, and P. C. Canfield, Phys. Rev. B **97**, 045139 (2018).
- ¹⁶ E. Gati, J. M. Wilde, R. Khasanov, L. Xiang, S. Dissanayake, R. Gupta, M. Matsuda, F. Ye, B. Haberl, U. Kaluarachchi, et al., Phys. Rev. B 103, 075111 (2021), URL https://link.aps.org/doi/ 10.1103/PhysRevB.103.075111.
- ¹⁷ V. Taufour, D. Aoki, G. Knebel, and J. Flouquet, Phys. Rev. Lett. **105**, 217201 (2010).
- ¹⁸ H. Kotegawa, V. Taufour, D. Aoki, G. Knebel, and J. Flouquet, J. Phys. Soc. Jpn. **80**, 083703 (2011).
- ¹⁹ D. Aoki, T. Combier, V. Taufour, T. D. Matsuda, G. Knebel, H. Kotegawa, and J. Flouquet, Journal of the Physical Society of Japan **80**, 094711 (2011), https://doi.org/10.1143/JPSJ.80.094711, URL https:// doi.org/10.1143/JPSJ.80.094711.
- ²⁰ L. Xiang, E. Gati, S. L. Bud'ko, S. M. Saunders, and P. C. Canfield, Phys. Rev. B **103**, 054419 (2021), URL https: //link.aps.org/doi/10.1103/PhysRevB.103.054419.

- ²¹ M. M. Wysokiński, M. Abram, and J. Spałek, Phys. Rev. B **90**, 081114(R) (2014).
- ²² M. M. Wysokiński, M. Abram, and J. Spałek, Phys. Rev. B **91**, 081108(R) (2015).
- ²³ M. Abram, M. M. Wysokiński, and J. Spałek, J. Mag. Mag. Mat. **400**, 27 (2016).
- ²⁴ M. M. Wysokiński, Scientific Reports 9, 19461 (2019), URL https://doi.org/10.1038/s41598-019-55658-x.
- ²⁵ T. C. Kobayashi, H. Hidaka, T. Fujiwara, M. Tanaka, K. Takeda, T. Akazawa, K. Shimizu, S. Kirita, R. Asai, H. Nakawaki, et al., J. Phys.: Condens. Matter **19**, 125205 (2007).
- ²⁶ E. Kądzielawa-Major, M. Fidrysiak, P. Kubiczek, and J. Spałek, Phys. Rev. B **97**, 224519 (2018).
- ²⁷ G. Kresse and J. Hafner, Phys. Rev. B 47, 558 (1993), URL https://link.aps.org/doi/10.1103/PhysRevB.47.558.
- ²⁸ G. Kresse and J. Furthmüller, Computational Materials Science 6, 15 (1996), ISSN 0927-0256, URL https://www.sciencedirect.com/science/article/ pii/0927025696000080.
- ²⁹ G. Kresse and J. Furthmüller, Phys. Rev. B 54, 11169 (1996), URL https://link.aps.org/doi/10.1103/ PhysRevB.54.11169.
- ³⁰ G. Kresse and D. Joubert, Phys. Rev. B 59, 1758 (1999), URL https://link.aps.org/doi/10.1103/ PhysRevB.59.1758.
- ³¹ S. M. Saunders, L. Xiang, R. Khasanov, T. Kong, Q. Lin, S. L. Bud'ko, and P. C. Canfield, Phys. Rev. B **101**, 214405 (2020), URL https://link.aps.org/doi/ 10.1103/PhysRevB.101.214405.
- ³² J. P. Perdew, A. Ruzsinszky, G. I. Csonka, O. A. Vydrov, G. E. Scuseria, L. A. Constantin, X. Zhou, and K. Burke, Phys. Rev. Lett. **100**, 136406 (2008), URL https://link. aps.org/doi/10.1103/PhysRevLett.100.136406.
- ³³ N. Manca, D. J. Groenendijk, I. Pallecchi, C. Autieri, L. M. K. Tang, F. Telesio, G. Mattoni, A. McCollam, S. Picozzi, and A. D. Caviglia, Phys. Rev. B 97, 081105 (2018), URL https://link.aps.org/doi/10. 1103/PhysRevB.97.081105.
- ³⁴ C. Autieri and C. Noce, Philosophical Magazine 97, 3276 (2017), URL https://doi.org/10.1080/14786435.2017. 1375607.
- ³⁵ M. Asa, G. Vinai, J. L. Hart, C. Autieri, C. Rinaldi, P. Torelli, G. Panaccione, M. L. Taheri, S. Picozzi, and M. Cantoni, Phys. Rev. Materials 2, 033401 (2018), URL https://link.aps.org/doi/10. 1103/PhysRevMaterials.2.033401.
- ³⁶ M. Asa, C. Autieri, C. Barone, C. Mauro, S. Picozzi, S. Pagano, and M. Cantoni, Phys. Rev. B 100, 174423 (2019), URL https://link.aps.org/doi/ 10.1103/PhysRevB.100.174423.
- ³⁷ J. P. Perdew and A. Zunger, Phys. Rev. B 23, 5048 (1981), URL https://link.aps.org/doi/10.1103/ PhysRevB.23.5048.
- ³⁸ D. M. Ceperley and B. J. Alder, Phys. Rev. Lett. 45, 566 (1980), URL https://link.aps.org/doi/10.1103/ PhysRevLett.45.566.

- ³⁹ P. E. Blöchl, O. Jepsen, and O. K. Andersen, Phys. Rev. B 49, 16223 (1994), URL https://link.aps.org/doi/10. 1103/PhysRevB.49.16223.
- ⁴⁰ Y. Fu and D. J. Singh, Phys. Rev. Lett. **121**, 207201 (2018), URL https://link.aps.org/doi/10. 1103/PhysRevLett.121.207201.
- ⁴¹ M. Ekholm, D. Gambino, H. J. M. Jönsson, F. Tasnádi, B. Alling, and I. A. Abrikosov, Phys. Rev. B 98, 094413 (2018), URL https://link.aps.org/doi/10. 1103/PhysRevB.98.094413.
- ⁴² T. Schickling, J. Bünemann, F. Gebhard, and L. Boeri, Phys. Rev. B 93, 205151 (2016), URL https://link.aps. org/doi/10.1103/PhysRevB.93.205151.
- ⁴³ C. Autieri, Journal of Physics: Condensed Matter
 28, 426004 (2016), URL https://doi.org/10.1088/
 0953-8984/28/42/426004.
- ⁴⁴ C. Etz, I. V. Maznichenko, D. Böttcher, J. Henk, A. N. Yaresko, W. Hergert, I. I. Mazin, I. Mertig, and A. Ernst, Phys. Rev. B 86, 064441 (2012), URL https://link.aps. org/doi/10.1103/PhysRevB.86.064441.
- ⁴⁵ D. J. Campbell, J. Collini, J. Sławińska, C. Autieri, L. Wang, K. Wang, B. Wilfong, Y. S. Eo, P. Neves, D. Graf, et al., npj Quantum Materials 6, 1 (2021), URL ttps://doi.org/10.1038/s41535-021-00337-2.
- ⁴⁶ S. Grytsiuk and S. Blügel, Micromagnetic description of twisted spin spirals in b20 chiral magnet fege from first principles (2021), arXiv:2103.09800.
- ⁴⁷ Q. Lin, K. Aguirre, S. M. Saunders, T. A. Hackett, Y. Liu, V. Taufour, D. Paudyal, S. Budko, P. C. Canfield, and G. J. Miller, Chemistry – A European Journal 23, 10516 (2017), https://chemistryeurope.onlinelibrary.wiley.com/doi/pdf/10.1002/chem.201702798, URL https://chemistry-europe.onlinelibrary. wilev.com/doi/abs/10.1002/chem.201702798.
- ⁴⁸ C. Autieri, G. Cuono, F. Forte, and C. Noce, Journal of Physics: Conference Series **969**, 012106 (2018), URL https://doi.org/10.1088/1742-6596/969/1/012106.
- ⁴⁹ G. Cuono, C. Autieri, F. Forte, M. T. Mercaldo, A. Romano, A. Avella, and C. Noce, New Journal of Physics **21**, 063027 (2019), URL https://doi.org/10. 1088/1367-2630/ab2489.
- ⁵⁰ G. Cuono, C. Autieri, F. Forte, G. Busiello, M. T. Mercaldo, A. Romano, C. Noce, and A. Avella, AIP Advances 8, 101312 (2018).
- ⁵¹ G. Cuono, F. Forte, A. Romano, X. Ming, J. Luo, C. Autieri, and C. Noce, Phys. Rev. B 103, 214406 (2021), URL https://link.aps.org/doi/10. 1103/PhysRevB.103.214406.
- ⁵² G. Cuono, F. Forte, A. Romano, X. Ming, J. Luo, C. Autieri, and C. Noce, Phys. Rev. Materials 5, 064402 (2021), URL https://link.aps.org/doi/10. 1103/PhysRevMaterials.5.064402.
- ⁵³ X. Ming, X. Wan, C. Autieri, J. Wen, and X. Zheng, Phys. Rev. B 98, 245123 (2018), URL https://link.aps.org/ doi/10.1103/PhysRevB.98.245123.
- ⁵⁴ A. Gelfert and W. Nolting, Journal of Physics: Condensed Matter 13, R505 (2001), URL https://doi.org/10.1088/ 0953-8984/13/27/201.