# On the hard $\gamma$ -ray spectrum of the potential PeVatron supernova remnant G106.3+2.7

Yiwei Bao<sup>1</sup> and Yang  $Chen^{1, 2}$ 

<sup>1</sup>Department of Astronomy, Nanjing University, 163 Xianlin Avenue, Nanjing 210023, China <sup>2</sup>Key Laboratory of Modern Astronomy and Astrophysics, Nanjing University, Ministry of Education, Nanjing, China

(Received; Revised; Accepted)

Submitted to ApJ

#### ABSTRACT

The Tibet AS $\gamma$  experiment has measured  $\gamma$ -ray flux of supernova remnant G106.3+2.7 up to 100 TeV, suggesting it being potentially a "PeVatron". Challenge arises when the hadronic scenario requires a hard proton spectrum (with spectral index  $\approx 1.8$ ), while usual observations and numerical simulations prefer a soft proton spectrum (with spectral index  $\geq 2$ ). In this paper, we explore an alternative scenario to explain the  $\gamma$ -ray spectrum of G106.3+2.7 within the current understanding of acceleration and escape processes. We consider that the cosmic ray particles are scattered by the turbulence driven via Bell instability. The resulting hadronic  $\gamma$ -ray spectrum is novel, dominating the contribution to the emission above 10 TeV, and can explain the bizarre broadband spectrum of G106.3+2.7 in combination with leptonic emission from the remnant.

*Keywords:* ISM: supernova remnants — ISM: individual objects (G106.3+2.7) — diffusion — (ISM:) cosmic rays

## 1. INTRODUCTION

Galactic cosmic rays (CRs) are mostly charged particles (mainly protons) with energy up to the so called "knee" (~ 1–10 PeV). Based on energetic arguments, supernova remnants (SNRs) are usually believed to be the accelerators of Galactic CRs. However, although a large number of SNRs have been detected in  $\gamma$ -rays, none of them has been confirmed to be a PeV particle accelerator, as called "PeVatron" (see e.g., Bell et al. 2013). Discovered in the DRAO Galactic-plane survey (Joncas & Higgs 1990), G106.3+2.7 is a cometary SNR with a tail in the southwest and a compact head (containing PSR J2229+6114) in the northeast, at a distance of 800 pc away from Earth (Kothes et al. 2001). Recently, HAWC and the Tibet AS $\gamma$  experiments have reported the  $\gamma$ -ray spectrum of SNR G106.3+2.7 above 40 TeV, arguing that the remnant is a promising PeVatron candidate (Albert et al. 2020; Tibet AS $\gamma$  Collaboration 2021). In particular, Tibet AS $\gamma$  Collaboration (2021) for the first time measured the  $\gamma$ -ray flux up to 100 TeV, finding that the centroid of  $\gamma$ -ray emissions

Corresponding author: Yang Chen ygchen@nju.edu.cn deviates from the pulsar at a confidence of  $3.1\sigma$ , and is well correlated with a molecular cloud (MC). The offset of the  $\gamma$ -ray emission centroid from PSR J2229+6114 is measured to be  $0.44^{\circ}$  (~ 6 pc at a distance of 800 pc).

Both leptonic and hadronic models have been proposed to give a plausible explanation to the spectral energy distribution (SED) of the SNR. In the leptonic scenario, the electrons are suggested to be transported to its current position from the pulsar wind nebula (PWN, Tibet AS $\gamma$  Collaboration 2021; Liu et al. 2020), or be accelerated by the blast wave directly (Tibet AS $\gamma$  Collaboration 2021: Ge et al. 2021); in the hadronic scenario, the protons are suggested to be accelerated by the blast wave in earlier ages, or re-accelerated by the PWN adiabatically (Ohira et al. 2018; Tibet AS $\gamma$  Collaboration 2021). The large offset between PSR J2229+6114 and the  $\gamma$ -ray emission centroid indicates that the  $\gamma$ -rays are more likely to be mainly contributed from the particles accelerated by the blast wave in the southwestern "tail" region (Tibet AS $\gamma$  Collaboration 2021). In order to figure out the origin of the  $\gamma$ -rays, Ge et al. (2021) separate the PWN-dominated X-ray emitting region in the northeast from the other (the "tail") part of the SNR using XMM-Newton and Suzaku observations. They found that a pure leptonic model can hardly fit the radio, X-ray and  $\gamma$ -ray spectral data of the "tail" region simultaneously. Therefore, there must be a hadronic component in the  $\gamma$ -ray spectrum, and the SED can only be explained with a hadronic (with a proton spectral index  $\approx 1.8$ , Tibet AS $\gamma$  Collaboration 2021) or a leptonic-hadronic hybrid (with a proton index  $\approx 1.5$ , Ge et al. 2021) model. However, challenge arises when hard proton spectrum is required in both hadronic and leptonic-hadronic hybrid models, while numerical simulations show that diffusive shock acceleration can only give rise to a soft proton spectrum (with spectral index  $\geq 2$ , see e.g., Caprioli et al. 2020).

Tibet AS $\gamma$  Collaboration (2021) suggest that the very hard proton spectrum can be formed in very efficient acceleration (which seems to be an extreme case) and after a very slow particle diffusion. We here explore an alternative self-consistent scenario in which the  $\gamma$ -ray spectrum can be explained more naturally. The magnetic field in the upstream of the blast wave is believed to be amplified via the non-resonant Bell instability (Bell 2004; Amato & Blasi 2009): protons escaping from the upstream of the shock can drive non-resonant turbulence whose scale is smaller than the Lamour radius of the escaped particles, and the relatively-low-energy particles are thus diffused by the magnetic field amplified by the non-resonant turbulence (for reviews, see e.g., Blasi 2013). Based on the numerical simulations (Bell 2004; Bell et al. 2013), we calculate the escape process from the first principle instead of a model with apriori phenomenological assumptions. The resulting proton spectrum is novel and can explain the hard  $\gamma$ -ray spectrum well in combination with leptonic emission from the SNR. The model is described in §2 and the SED of the remnant is fitted in §3, discussion is presented in §4 and the conclusion is drawn in §5.

#### 2. MODEL DESCRIPTION

For simplicity, we follow the approximation that the global maximum energy  $E_{\text{max,global}}$  is reached at the beginning of the Sedov phase in which  $R_{\text{sh}} \propto t^{2/5}$  (see e.g., Ohira et al. 2012). The maximum proton energy can be given by (Bell et al. 2013)

$$E_{\rm esc}(t) = 230 \, n_{\rm e}^{1/2} \left(\frac{\eta}{0.03}\right) \left(\frac{v_{\rm sh}}{10^4 \rm km s^{-1}}\right)^2 \left(\frac{R_{\rm sh}}{\rm pc}\right) \, {\rm TeV},\tag{1}$$

where  $\eta$  is the acceleration efficiency,  $n_{\rm e}$  the electron number density of the interstellar medium (ISM, we assume that the ISM near the SNR are fully ionized),  $v_{\rm sh}$  the velocity of the shock, and  $R_{\rm sh}$  the radius of the shock.

Following Cardillo et al. (2015), we calculate the spectrum of escaped CR protons in the Sedov phase. In the upstream, the protons are scattered by the wave generated via escaping of the higherenergy protons, and therefore there is no wave upstream to scatter the protons with the highest energy  $E_{\rm esc}(t)$  (Bell 2004; Bell et al. 2013). Hence, the latter escape the system quasi-ballistically at a speed ~ c, inducing a current  $j_{\rm CR} = n_{\rm CR} e v_{\rm sh}$  at the shock (Bell 2004, where  $n_{\rm CR}$  represents the number density of the CRs). The differential number of the escaped protons with energy  $E_{\rm esc}(t)$  can thus be evaluated via

$$e \frac{\mathrm{d}N_{\mathrm{esc}}(E_{\mathrm{esc}})}{\mathrm{d}E_{\mathrm{esc}}} \,\mathrm{d}E_{\mathrm{esc}} = 4\pi R_{\mathrm{sh}}^2 j_{\mathrm{CR}} \,\mathrm{d}t.$$
<sup>(2)</sup>

We further assume that the CR pressure at the shock is a fixed fraction  $\xi$  of the ram pressure

$$j_{\rm CR} = n_{\rm CR} e v_{\rm sh} = \frac{e\xi \rho v_{\rm sh}^3}{E_0 \Psi(E_{\rm esc})},\tag{3}$$

where

$$\Psi = \begin{cases} (E_{\rm esc}/E_0)\ln(E_{\rm esc}/E_0) & \alpha = 2\\ \frac{\alpha - 1}{\alpha - 2} \left(\frac{E_{\rm esc}}{E_0}\right)^{\alpha - 1} \left[1 - (E_0/E_{\rm esc}^{\alpha - 2})\right] & \alpha > 2, \end{cases}$$
(4)

 $\alpha$  is the power-law index of the parent CR spectrum at the shock, and  $E_0$  the minimum energy of protons.

Finally,  $N_{\rm esc}$  can be expressed as (see Cardillo et al. 2015, for derivation)

$$\frac{\mathrm{d}N_{\mathrm{esc}}(E_{\mathrm{esc}})}{\mathrm{d}E_{\mathrm{esc}}} = \frac{4\pi R_{\mathrm{sh}}^2 j_{\mathrm{CR}}}{e} \frac{\mathrm{d}t}{\mathrm{d}E_{\mathrm{esc}}} = \frac{4\pi\xi\rho v_{\mathrm{sh}}^2 R_{\mathrm{sh}}^2}{E_0\Psi} \frac{\mathrm{d}R}{\mathrm{d}\Psi} \frac{\mathrm{d}\Psi}{\mathrm{d}E_{\mathrm{esc}}} \propto \begin{cases} \rho v_{\mathrm{sh}}^2 R_{\mathrm{sh}}^3 E_{\mathrm{esc}}^{-2} \left[\frac{1+\ln(E_{\mathrm{esc}}/E_0)}{\ln(E_{\mathrm{esc}}/E_0)^2}\right] & \alpha = 2\\ \rho v_{\mathrm{sh}}^2 R_{\mathrm{sh}}^3 \left(E_{\mathrm{esc}}/E_0\right)^{-\alpha} & \alpha > 2. \end{cases}$$
(5)

#### 3. APPLICATION TO SNR G106.3+2.7

#### 3.1. $\gamma$ -ray spectroscopic luminosity

Since kinematic/physical signature of direct MC-SNR contact seems inconclusive yet (Liu et al. 2021), the MC may only be illuminated by the escaped protons. For such a scenario, the MC is sometimes approximated as a truncated cone (see e.g., Li & Chen 2012; Celli et al. 2019). Here the MC is assumed to subtend a solid angle  $\Omega$  at the SNR center with an inner radius  $R_1$  and an outer radius  $R_2$ . The diffusion coefficient near the SNR is adopted to be  $D(E) = D_{100 \text{ TeV}} (E/100 \text{ TeV})^{\delta}$ , where  $D_{100 \text{ TeV}}$  is the diffusion coefficient for particles at 100 TeV, and  $\delta$  the energy dependence index.

The diffusion equation for the protons with energy  $E_{\rm esc}$  escaping the shock when the shock radius was  $R_{\rm sh}$  at time  $T_{\rm esc}$  writes

$$\frac{\partial}{\partial t}f(E_{\rm esc}, r, t) = \frac{D(E_{\rm esc})}{r^2} \frac{\partial}{\partial r} \left[ r^2 \frac{\partial}{\partial r} f(E_{\rm esc}, r, t) \right] + Q, \tag{6}$$

where

$$Q = \frac{1}{4\pi R_{\rm sh}^2} \frac{dN_{\rm esc}(E_{\rm esc})}{dE_{\rm esc}} \delta(r - R_{\rm sh}) \delta(t - T_{\rm esc}) = \frac{C_{\rm Q} \rho v_{\rm sh}^2 R_{\rm sh}^3 (E_{\rm esc}/E_0)^{-2}}{4\pi R_{\rm sh}^2} \delta(r - R_{\rm sh}) \delta(t - T_{\rm esc}) \times \begin{cases} \left[\frac{1 + \ln(E_{\rm esc}/E_0)}{\ln(E_{\rm esc}/E_0)^2}\right] & \alpha = 2\\ (\alpha - 2) \left(E_{\rm esc}/E_0\right)^{-\alpha + 2} & \alpha > 2 \end{cases}$$
(7)

is the injection term, f the proton distribution function, and  $C_Q$  a free parameter which is proportional to the total proton energy.

As is shown in Appendix A, the solution of Equation 6 is (see also Atoyan et al. 1995; Celli et al. 2019)

$$f(E_{\rm esc}, r, t) = \frac{\mathrm{d}N_{\rm esc}(E_{\rm esc})/\mathrm{d}E_{\rm esc}}{4r\pi^{3/2}R_{\rm sh}R_{\rm dif}} \left\{ \exp\left[-\left(\frac{r-R_{\rm sh}}{R_{\rm dif}}\right)^2\right] - \exp\left[-\left(\frac{r+R_{\rm sh}}{R_{\rm dif}}\right)^2\right] \right\},\tag{8}$$

where  $R_{\rm dif} = 2\sqrt{D(E_{\rm esc})(t - T_{\rm esc})}$  is the diffusion length scale.

At time  $T_{\text{age}}$ , the differential number of protons with energy  $E_{\text{esc}}$  lying inside the conic MC shell can thus be calculated to be

$$N_{\rm CR,MC} = \int_{R_1}^{R_2} f(E, r, t) \Omega r^2 \,\mathrm{d}r.$$
 (9)

Finally, the hadronic  $\gamma$ -ray spectroscopic luminosity  $\Phi_{\gamma}(E_{\gamma})$  is evaluated via the cross section presented in Kafexhiu et al. (2014)

$$\Phi_{\gamma}(E_{\gamma}) = cn_{\rm MC} \int \frac{\mathrm{d}\sigma}{\mathrm{d}E_{\gamma}}(E, E_{\gamma}) N_{\rm CR, MC}(E) \mathrm{d}E, \qquad (10)$$

where  $d\sigma/dE_{\gamma}$  is the  $\gamma$ -ray differential cross section.

In addition to the hadronic component, we add a leptonic component contributed by the electrons accelerated by the blast wave. We approximate the spectrum of electrons in the SNR to be a broken power-law

$$\frac{\mathrm{d}N_{\mathrm{e}}}{\mathrm{d}E} \propto \begin{cases} E^{-\alpha_{1}} & E \leq E_{\mathrm{b}} \\ E^{-\alpha_{2}} & E_{\mathrm{b}} < E < \min\left(E_{\mathrm{max,global}}, E_{\mathrm{loss}}\right), \end{cases}$$
(11)

where  $dN_e/dE$  the differential number of electrons, and  $E_{loss}$  the maximum energy determined by energy loss;  $\alpha_1$  and  $\alpha_2$  are the power-law indices in the low energy and high energy band, respectively;  $E_b$ , the break energy of the electron spectrum, can be constrained well (~ 9 TeV, assuming a magnetic field of 6  $\mu$ G, Ge et al. 2021) by the radio (Pineault & Joncas 2000) and X-ray (Ge et al. 2021; Fujita et al. 2021) emissions, which are both dominated by the SNR. The electron spectrum above the break is quite soft, and the leptonic  $\gamma$ -ray emissions are dominated over by the hadronic emissions above 10 TeV. Hence, the total  $\gamma$ -ray spectrum is insensitive to the electron spectrum above  $E_b$ .

We fit the SED as is plotted in Figure 1, with the parameters listed in Table 1. We find that the parameters are insensitive to X-ray flux, since the different sets of X-ray flux data from Ge et al. (2021) and Fujita et al. (2021) can be fitted with very similar parameters.

In Figure 2, we plot the proton spectrum insides the MC. As can been seen, the protons with energy < 75 TeV are still trapped by the turbulence driven by the escaping protons via Bell instability, absent in the MC. Hence, only protons with energies ranging from 75 TeV to 280 TeV can reach the MC within the relatively short lifetime of the SNR and contribute to a novel hadronic  $\gamma$ -ray spectrum. In Figure 3, we explore the dependence of hadronic  $\gamma$ -ray spectrum on  $\alpha$  and  $\delta$  and find that the choice of  $\alpha$  (in the range 2.0–2.6) or  $\delta$  (in the range of 0–1) does not impact the results significantly. The reason is that the protons which can hit the MC within the relatively short lifetime of the SNR at a narrow energy range (75–280 TeV) is almost mono-energetic (as shown in Figure 2). Hence, the energy dependence index  $\delta$  and the power-law index  $\alpha$  can hardly affect the proton spectrum in the MC. Celli et al. (2019) have also proposed a similar phenomenological escaping scenario which can lead to a hard hadronic  $\gamma$ -ray spectrum in middle-aged SNRs, while in our case, we model a younger SNR from the first principle.

Since the hadronic  $\gamma$ -ray luminosity  $\Phi_{\gamma} \propto C_{\rm Q} n_{\rm MC} \Omega$  (where  $n_{\rm MC}$  is the number density of the gas in the MC, a free parameter), we only list  $C_{\rm Q} n_{\rm MC} (\Omega/4\pi)$  as a single parameter in Table 1. Once  $C_{\rm Q} n_{\rm MC} \Omega$  is obtained from data fitting, the total proton energy  $E_{\rm p,tot}$  (including that in the GeV protons trapped near the shock) can be calculated via

$$E_{\rm p,tot} \approx \int_{E_0}^{E_{\rm max,global}} E \,\mathrm{d}E \cdot C_{\rm Q} \rho v_{\rm sh}^2(T_{\rm age}) R_{\rm sh}^3(T_{\rm age}) \left(\frac{E}{E_0}\right)^{-2} \times \begin{cases} \left[\frac{1+\ln(E_{\rm esc}/E_0)}{\ln(E_{\rm esc}/E_0)^2}\right] & \alpha = 2\\ (\alpha - 2) \left(E_{\rm esc}/E_0\right)^{-\alpha + 2} & \alpha > 2. \end{cases}$$
(12)

If we adopt  $n_{\rm MC} = 100 \text{ cm}^{-3}$ ,  $E_{\rm p,tot}$  will be  $1.6 (4\pi/\Omega) \times 10^{49}$  erg, which is quite reasonable.

As shown in Figure 1, the leptonic component accounts for the radio (Pineault & Joncas 2000) and X-ray (Ge et al. 2021 for Model A; Fujita et al. 2021 for Model B) emission and dominates the  $\gamma$ -ray flux below 500 GeV. Meanwhile, the hadronic  $\gamma$ -rays (the yellow lines) have a very hard spectrum  $(dN_{\gamma}/dE_{\gamma} \propto E_{\gamma}^{-1})$  below 500 GeV, which stems from the proton cutoff at 75 TeV and the low-energy tail of the pp interaction cross section. The spectrum above 10 TeV is dominated by the hadronic component, and the whole  $\gamma$ -ray spectrum can be explained by the hybrid model naturally.

### 3.2. Age of SNR G106.3+2.7

There remains some uncertainty about the age of SNR G106.3+2.7: although the characteristic age of PSR J2229+6114 ( $\approx 10^4$  yr) is usually adopted to be the age of the remnant, sometimes the remnant is suggested to be very young ( $\sim 1$  kyr, see e.g., Albert et al. 2020). With an adiabatic expansion ( $R_{\rm sh} \approx 1.2 (E_{\rm SN}/\rho_{\rm ISM})^{1/5} t^{2/5}$ , where  $\rho_{\rm ISM}$  is the density of the ISM), the estimated  $E_{\rm SN} \approx 7 \times 10^{49}$  erg (Kothes et al. 2001) is unusually low if the age of remnant is  $\approx 10$  kyr. However, as is estimated in Cardillo et al. (2015), Equation 1 indicates that the global maximum energy  $E_{\rm max,global} \propto E_{\rm SN}$ , and SNRs with a low  $E_{\rm SN}$  can hardly accelerate CRs to  $\sim 10^2$  TeV. In order to reconcile the dilemmas, in this paper we consider a spherically symmetric scenario in which  $E_{\rm SN} = 10^{51}$  erg (the canonical value) and  $T_{\rm age} = 1000$  yr. Such a remnant age is plausible for a hosted pulsar with a characteristic age of  $\sim 10^4$  yr. Assuming a canonical braking index  $n:=\nu\ddot{\nu}/\dot{\nu}^2 = 3$  (where  $\nu$  is the spin frequency of the pulsar), the real age of the pulsar writes  $T_{\rm age} = \tau_{\rm c}[1 - (P_0/P_{\rm now})^2]$ , where  $\tau_c$  is the characteristic age of the pulsar,  $P_0$  the initial spin period of the pulsar, and  $P_{\rm now}$  the spin period of the pulsar at present. For PSR J2229+6114,  $P_{\rm now} = 50$  ms (Halpern et al. 2001), and  $T_{\rm age}$  can be as small as  $\sim 1$  kyr if  $P_0$  is appropriately close to  $P_{\rm now}$ . Such value of  $P_0$  is allowed, since in pulsar evolution models  $P_0$  is usually suggested to be in a wide range from  $\sim 4$  ms to  $\sim 400$  ms

#### BAO & CHEN

(see e.g., Arzoumanian et al. 2002; Faucher-Giguère & Kaspi 2006; Popov et al. 2010). Instances in which  $P_0 \approx P_{\text{now}}$  and  $T_{\text{age}} \ll \tau_c$  can also be found in the catalog: (a) CCO 1E 1207.4–5209 inside SNR G296.5+10.0 has  $P_0 \approx P_{\text{now}} = 424$  ms, leading to  $\tau_c > 27$  Myr, which exceeds the age of the SNR by 3 orders of magnitude (Gotthelf & Halpern 2007), and (b) PSR J1852–0040 is suggested to have  $P_0 \approx P_{\text{now}} \approx 10^2$  ms, giving rise to  $\tau_c \approx 2 \times 10^8$  yr, 4 orders of magnitude larger than  $T_{\text{age}} \sim 5 \times 10^3$  yr measured from the observation of the associated SNR (Gotthelf et al. 2005). On the other hand, as can be seen from Equation 1,  $E_{\text{esc}}$  is determined by the  $R_{\text{sh}}$  and  $v_{\text{sh}}$  which can be constrained by observations directly, irrespective of  $T_{\text{age}}$ . Ge et al. (2021) showed that  $v_{\text{sh}}$  is at least 3000 km s<sup>-1</sup> in the southwestern tail region based on the non-thermal X-ray spectrum up to 7 keV without a clear spectral cutoff, while  $R_{\text{sh}} \approx 6$  pc can be estimated via radio observations (see e.g., Tibet AS $\gamma$  Collaboration 2021). Although  $T_{\text{age}}$  does affect  $R_{\text{dif}}$ , its impacts can be compensated by the free parameter of  $D_{100 \text{ TeV}}$ . Hence, for simplicity we only consider a spherically symmetric remnant evolving in uniform medium following the well-known Truelove & McKee (1999) model<sup>1</sup>.

#### 3.3. Other issues

A sharp cutoff in the novel proton spectrum is an interesting characteristic in our particle escaping scenario with a spherically symmetric morphology applied, which can well fit the Tibet AS $\gamma$  data in this SNR. Meanwhile, instead of a sharp cutoff, smoother break can be predicted if an asymmetric morphology is considered. In that case, the shock radius  $R_{\rm sh}$  and velocity  $v_{\rm sh}$  both vary in different directions, and thus  $E_{\rm esc} \propto v_{\rm sh}^2 R_{\rm sh}$  also varies in different direction accordingly, and thus the spatial variation of  $E_{\rm esc}$  may turn the sharp cutoff into a softer break. Since the data available at present can not distinguish the asymmetric model, here we adopt a symmetric model to explain the  $\gamma$ -ray spectrum in the zeroth order. Further observation carried out by LHASSO may help to distinguish these models. During the lifetime of SNRs, the shock may break and the CRs can thus escape with continuous power-law spectra, which is the case as previously adopted (see e.g., Li & Chen 2010; Ohira et al. 2011). In the SNR catalog<sup>2</sup> (Ferrand & Safi-Harb 2012), there are only a few SNRs with  $\gamma$ -ray emissions in  $\lesssim$  10 TeV which are confirmed to be of hadronic origin, and our novel hadronic spectrum may be expected to be found in more SNRs with the help of LHASSO (see e.g., Aharonian et al. 2021), Tibet AS $\gamma$ , HAWC, CTA (see e.g., Abdalla et al. 2021) and ASTRI Mini-Array (see e.g., Pintore et al. 2020) experiments in future.

#### 4. SUMMARY

Although the standard theory of non-linear diffusive shock acceleration can predict hard proton spectrum with  $\alpha < 2$  (Caprioli et al. 2020), it is noted that observations and recent numerical simulations seem to prefer a soft hard proton spectrum (Caprioli et al. 2020). In this paper, we explore an alternative plausible scenario to explain the bizarrely hard  $\gamma$ -ray spectrum of SNR G106.3+2.7 within the current acceleration theory which predicts soft ( $\alpha \ge 2$ ) proton spectra. Apart from the common leptonic component which can be constrained by radio and X-ray observations, we invoke a novel hadronic component. This component arises from the escape scenario proposed by Bell (2004) and Cardillo et al. (2015), in which the CRs at the shock are diffused by the turbulence that is generated by the escaping CR particles with higher energies. Consequently, at a given time, only CRs with the highest energy can escape upstream, while CRs with lower energies are confined. Therefore,

<sup>&</sup>lt;sup>1</sup> See Leahy & Williams (2017) for a fast python calculator on SNR evolution.

<sup>&</sup>lt;sup>2</sup> http://snrcat.physics.umanitoba.ca/SNRtable.php

only protons with energies between 75–280 TeV can reach the MCs at an age 1 kyr. The cutoff of the proton spectrum at 75 TeV then gives rise to a very hard hadronic  $\gamma$ -ray spectrum below 10 TeV because of the low-energy tail of the pp cross section. The hadronic  $\gamma$ -ray spectrum, which dominates above 10 TeV, together with the leptonic component, can explain the bizarrely hard  $\gamma$ -ray spectrum of SNR G106.3+2.7 well.

In our model treatment, the  $\gamma$ -ray spectrum is calculated in zeroth order, assuming that a spherically symmetric SNR expands in a uniform medium. There are seven free parameters in the hadronic component, namely,  $n_{\text{ISM}}$ ,  $D_{100\text{TeV}}$ ,  $R_1$ ,  $R_2$ ,  $M_{\text{ej}}$ ,  $\eta$ , and  $n_{\text{MC}}C_{\text{Q}}(\Omega/4\pi)$ . Neither of parameters  $\alpha$ and  $\delta$  has strong correlation to the hadronic  $\gamma$ -ray spectrum, because the protons which can hit the MC within the relatively short lifetime of the SNR in the narrow energy range (75–280 TeV) are approximately mono-energetic.

#### APPENDIX

#### A. ANALYTICAL SOLUTION OF DIFFUSION EQUATION

In order to solve Equation 6 analytically, we define a new function  $F := rf(E_{esc}, r, t)$ , and then Equation 6 reads

$$\frac{\partial}{\partial t}F = D(E_{\rm esc})\frac{\partial^2 F}{\partial r^2} + Q(E_{\rm esc}, r, t)r,\tag{A1}$$

and the boundary condition is  $\partial f/\partial r = 0$  and  $F|_{r=0} = 0$ . Defining the differential operator

$$\mathcal{L} := \frac{\partial}{\partial t} - D \frac{\partial^2}{\partial r^2},$$

Equation A1 can be further written as  $\mathcal{L}F = Qr$ . We firstly discuss a simpler equation  $\mathcal{L}G(r,\zeta) = \delta(r-\zeta)$  with the boundary condition  $G|_{r=0} = 0$ . The solution is apparently

$$G(r,\zeta) = \frac{1}{\sqrt{\pi}R_{\rm dif}} \left\{ \exp\left[-\left(\frac{r-\zeta}{R_{\rm dif}}\right)^2\right] - \exp\left[-\left(\frac{r+\zeta}{R_{\rm dif}}\right)^2\right] \right\}.$$
 (A2)

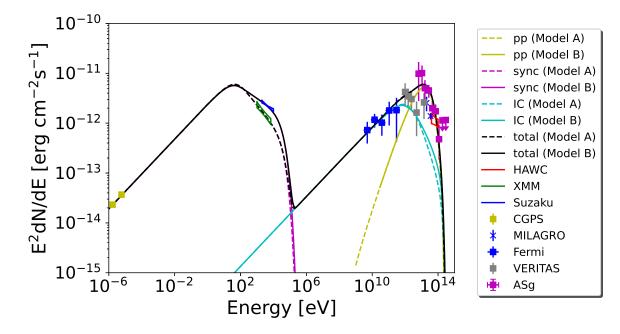
Then we multiply Equation A2 by  $h(\zeta) = Q(\zeta)\zeta$  on both sides, integrate over  $\zeta$ , and exchange  $\mathcal{L}$  and  $\int$ , i.e.,

$$\mathcal{L}\left(\int_0^\infty G(r,\zeta)Q(\zeta)\zeta\,\mathrm{d}\zeta\right) = \int_0^\infty \mathcal{L}G(r,\zeta)Q(\zeta)\zeta\,\mathrm{d}\zeta = \int_0^\infty \delta(r-\zeta)Q(\zeta)\zeta\,\mathrm{d}\zeta = Qr = \mathcal{L}F.$$
 (A3)

Hence,  $\int_0^\infty G(r,\zeta)Q(\zeta)\zeta \, d\zeta = F$ , and we thus have

$$f = \frac{1}{r} \int_{0}^{\infty} Q(\zeta) \zeta G(E_{\rm esc}, t, T_{\rm esc}; r, \zeta) d\zeta$$

$$= \frac{dN_{\rm esc}(E_{\rm esc})/dE_{\rm esc}}{4r\pi^{3/2}R_{\rm sh}R_{\rm dif}} \left\{ \exp\left[-\left(\frac{r-R_{\rm sh}}{R_{\rm dif}}\right)^{2}\right] - \exp\left[-\left(\frac{r+R_{\rm sh}}{R_{\rm dif}}\right)^{2}\right] \right\}$$
(A4)



**Figure 1.** SED of the emission from SNR G106.3+2.7. The CGPS data are taken from Pineault & Joncas (2000), XMM-Newton data from Ge et al. (2021, for Model A), Suzaku data from Fujita et al. (2021, for Model B; see also Table 1), Fermi-LAT data from Xin et al. (2019), VERITAS data from Albert et al. (2020), HAWC data from Albert et al. (2020), and Tibet AS $\gamma$  data from Tibet AS $\gamma$  Collaboration (2021). The hadronic  $\gamma$ -ray spectrum below 500 GeV is contributed by 75–280 TeV protons via a small cross section.

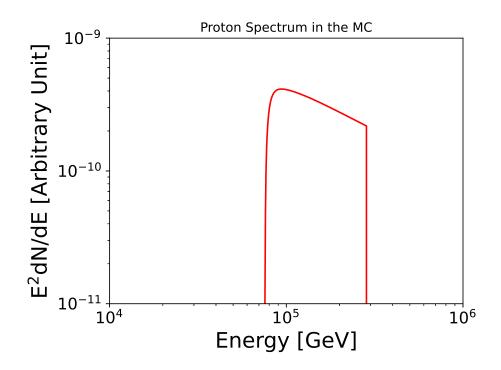


Figure 2. Proton spectrum in MC.

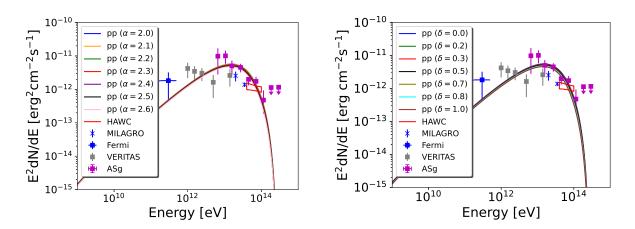


Figure 3. Dependence of the hadronic  $\gamma$ -ray spectrum on the  $\alpha$  (left panel, with  $\delta = 1/3$ ) and  $\delta$  (right panel, with  $\alpha = 2.3$ ).

We are in debt to Pasquale Blasi for fruitful discussion, and to an anonymous referee, Yutaka Fujita, Ruo-Yu Liu, Qiang Yuan and Xiangdong Li for helpful comments. This work is supported by the National Key R&D Program of China under grants 2017YFA0402600, NSFC under grants 11773014, 11633007, 11851305 and U1931204.

#### REFERENCES

- Abdalla, H., Abe, H., Acero, F., et al. 2021, JCAP, 2021, 048.  $\mathrm{doi:} 10.1088/1475\text{-} 7516/2021/02/048$ Aharonian, F., An, Q., Axikegu, et al. 2021, Chinese Physics C, 45, 025002. doi:10.1088/1674-1137/abd01b Albert, A., Alfaro, R., Alvarez, C., et al. 2020, ApJL, 896, L29. doi:10.3847/2041-8213/ab96cc Amato, E. & Blasi, P. 2009, MNRAS, 392, 1591. doi:10.1111/j.1365-2966.2008.14200.x Amenomori, M., Bao, Y. W., Bi, X. J., et al. 2021, PhRvL, 126, 141101. doi:10.1103/PhysRevLett.126.141101 Arzoumanian, Z., Chernoff, D. F., & Cordes, J. M. 2002, ApJ, 568, 289. doi:10.1086/338805 Atoyan, A. M., Aharonian, F. A., & Völk, H. J. 1995, PhRvD, 52, 3265. doi:10.1103/PhysRevD.52.3265 Bell, A. R. 2004, MNRAS, 353, 550. doi:10.1111/j.1365-2966.2004.08097.x
- Bell, A. R., Schure, K. M., Reville, B., et al. 2013, MNRAS, 431, 415. doi:10.1093/mnras/stt179 Blasi, P. 2013, A&A Rv, 21, 70. doi:10.1007/s00159-013-0070-7 Caprioli, D., Haggerty, C. C., & Blasi, P. 2020, ApJ, 905, 2. doi:10.3847/1538-4357/abbe05 Cardillo, M., Amato, E., & Blasi, P. 2015, Astroparticle Physics, 69, 1. doi:10.1016/j.astropartphys.2015.03.002 Celli, S., Morlino, G., Gabici, S., et al. 2019, MNRAS, 490, 4317. doi:10.1093/mnras/stz2897 Faucher-Giguère, C.-A. & Kaspi, V. M. 2006, ApJ, 643, 332. doi:10.1086/501516 Ferrand, G. & Safi-Harb, S. 2012, Advances in Space Research, 49, 1313. doi: 10.1016/j.asr. 2012.02.004Fujita, Y., Bamba, A., Nobukawa, K. K., et al. 2021, ApJ, 912, 133. doi:10.3847/1538-4357/abf14a

Parameter	Model A	Model B
$T_{\rm age} ({\rm yr})$	1000	
$R_{\rm now}~({\rm pc})$	5.5	
$E_{\rm max,global}$ (TeV)	$2.8\times 10^2$	
$E_0 ({ m GeV})$	1.0	
$\alpha$	2.3	
$D_{100 \mathrm{TeV}} \; (\mathrm{cm}^2 \; \mathrm{s}^{-1})$	$6.6\times10^{27}$	
δ	1/3	
$R_1 \; (\mathrm{pc})$	7	
$R_2~( m pc)$	10	
$E_{\rm SN} \ ({\rm erg})$	$1.0\times10^{51}$	
$d~(\mathrm{pc})$	800	
$M_{ m ej}~(M_{\odot})$	1.0	
$n_{\rm e}~({\rm cm}^{-3})$	0.6	
$\eta$	0.04	
$n_{\rm MC}C_{\rm Q} \left(\Omega/4\pi\right) ({\rm erg}^{-2} {\rm cm}^{-3})$	320	
$E_{\rm b}~({\rm TeV})$	12	10
$lpha_1$	2.3	
$lpha_2$	3.8	3.45
$B~(\mu{ m G})$	4.6	
$W_{\rm e} \ ({\rm erg})$	$6.8\times10^{47}$	
$T_{\rm CMB}$ (K)	2.73	
$u_{\rm CMB}~({\rm eV~cm^{-3}})$	0.25	
$T_{\rm FIR}$ (K)	25	
$u_{\rm FIR}~({\rm eV~cm^{-3}})$	0.2	
$T_{\rm OPT}$ (K)	3000	
$u_{\rm OPT} \ (eV \ cm^{-3})$	0.3	

 Table 1. Fitting Parameters

\* d is the distance to the SNR,  $R_{\text{now}}$  the radius of the SNR at present,  $E_{\text{SN}}$  the explosion energy of the SNR,  $M_{\text{ej}}$  the ejecta mass, B the magnetic field strength, and  $W_{\text{e}}$  the total electron energy.  $T_{\text{CMB}}$ ,  $T_{\text{FIR}}$ , and  $T_{\text{NIR}}$  are the temperatures of the CMB, far infrared, and near infrared photons, respectively;  $u_{\text{CMB}}$ ,  $u_{\text{FIR}}$ , and  $u_{\text{NIR}}$  are energy densities of the CMB, far infrared, and near infrared photons, respectively.

- Ge, C., Liu, R.-Y., Niu, S., et al. 2021, The Innovation, 2, 100118. doi:10.1016/j.xinn.2021.100118
- Gotthelf, E. V., Halpern, J. P., & Seward, F. D. 2005, ApJ, 627, 390. doi:10.1086/430300
- Gotthelf, E. V. & Halpern, J. P. 2007, ApJL, 664, L35. doi:10.1086/520637
- Halpern, J. P., Camilo, F., Gotthelf, E. V., et al. 2001, ApJL, 552, L125. doi:10.1086/320347
- Joncas, G. & Higgs, L. A. 1990, A&AS, 82, 113
- Kafexhiu, E., Aharonian, F., Taylor, A. M., et al. 2014, PhRvD, 90, 123014.
- doi:10.1103/PhysRevD.90.123014
- Kothes, R., Uyaniker, B., & Pineault, S. 2001, ApJ, 560, 236. doi:10.1086/322511
- Leahy, D. A. & Williams, J. E. 2017, AJ, 153, 239. doi:10.3847/1538-3881/aa6af6
- Li, H. & Chen, Y. 2012, MNRAS, 421, 935. doi:10.1111/j.1365-2966.2012.20270.x
- Li, H. & Chen, Y. 2010, MNRAS, 409, L35. doi:10.1111/j.1745-3933.2010.00944.x
- Liu, S., Zeng, H., Xin, Y., et al. 2020, ApJL, 897, L34. doi:10.3847/2041-8213/ab9ff2
- Liu, Q., Chen, Y. in preparation
- Ohira, Y., Kisaka, S., & Yamazaki, R. 2018, MNRAS, 478, 926. doi:10.1093/mnras/sty1159

- Ohira, Y., Murase, K., & Yamazaki, R. 2011, MNRAS, 410, 1577. doi:10.1111/j.1365-2966.2010.17539.x
- Ohira, Y., Yamazaki, R., Kawanaka, N., et al. 2012, MNRAS, 427, 91. doi:10.1111/j.1365-2966.2012.21908.x
- Pineault, S. & Joncas, G. 2000, AJ, 120, 3218. doi:10.1086/316863
- Pintore, F., Giuliani, A., Belfiore, A., et al. 2020, Journal of High Energy Astrophysics, 26, 83. doi:10.1016/j.jheap.2020.03.002
- Popov, S. B., Pons, J. A., Miralles, J. A., et al. 2010, MNRAS, 401, 2675. doi:10.1111/j.1365-2966.2009.15850.x
- Tibet AS $\gamma$  Collaboration, Amenomori, M., Bao, Y. W., et al. 2021, Nature Astronomy, 5, 460. doi:10.1038/s41550-020-01294-9
- Truelove, J. K. & McKee, C. F. 1999, ApJS, 120, 299. doi:10.1086/313176
- Xin, Y., Zeng, H., Liu, S., et al. 2019, ApJ, 885, 162. doi:10.3847/1538-4357/ab48ee
- Zavlin, V. E., Pavlov, G. G., Sanwal, D., et al. 2000, ApJL, 540, L25. doi:10.1086/312866