Structure and magnetic properties of melilite-type compounds RE₂Be₂GeO₇ (RE = Pr, Nd, Gd-Yb) with Rare-Earth ions on Shastry-Sutherland lattice

Malik Ashtar,¹⁻ Yuming Bai,^{1†}, Longmeng Xu¹, Zongtang Wan¹, Zijun Wei¹, Yong Liu², Mohsin Ali Marwat³, Zhaoming Tian^{1*}

¹Wuhan National High Magnetic Field centre and School of Physics, Huazhong University of Science and Technology, Wuhan 430074, Peoples R China.

² School of Physics, Wuhan University, Wuhan 430072, Peoples R China.

³College of Materials Science and Engineering, Huazhong University of Science and Technology, Wuhan 430074, PR China

ABSTRACT:

Rare-earth (RE) based frustrated magnets as typical systems of combining strong spin-orbit coupling, geometric frustration and anisotropic exchange interactions, can give rise to diverse exotic magnetic ground states such as guantum spin liquid (QSL). The discovery of new RE-based frustrated materials is crucial for exploring the exotic magnetic phases. Herein, we report the synthesis, structure and magnetic properties of a family of melilite-type RE₂Be₂GeO₇ (RE = Pr, Nd, Gd-Yb) compounds crystallized in a tetragonal $P\overline{4}2,m$ structure, where magnetic RE³⁺ ions lay out on Shastry-Sutherland lattice (SSL) within ab-plane and are well separated by nonmagnetic [GeBe₂O₇]⁻⁶ polyhedrons along c-axis. Temperature (T)-dependent susceptibilities $\chi(T)$ and isothermal magnetization M(H) measurements reveal that most RE₂Be₂GeO₇ compounds except RE=Tb show no magnetic ordering down to 2 K despite the dominant antiferromagnetic (AFM) interactions, where Tb₂Be₂GeO₇ undergoes AFM transition with Néel temperature $T_N \sim 2.5$ K and field-induced spin flop behaviors ($T < T_N$). In addition, the calculated magnetic entropy change ΔS_m from the isothermal M(H) curves reveal a viable magnetocaloric effect (MCE) for RE₂Be₂GeO₇ (RE =Gd, Dy) in liquid helium temperature regimes, Gd₂Be₂GeO₇ shows maximum ΔS_m up to 54.8 J K⁻¹ Kg⁻¹ at ΔH = 7 T and Dy₂Be₂GeO₇ has largest value ΔS_m =16.1 J K⁻¹ kg⁻¹ at ΔH = 2 T in this family. More excitingly, rich diversity of RE ions in this family enables an archetype for exploring exotic quantum magnetic phenomena with large variability of spin located on SSL lattice.

[–] M Ashtar and YM Bai contribute equally to this work.* Corresponding author, email: tianzhaoming@hust.edu.cn

INTRODUCTION

Geometrically frustrated magnets as a fertile playground to explore the exotic quantum magnetic phases, have attracted enormous interest in condensed matter physics. In such systems, magnetic moments are located on the geometric lattices usually constructed by connections of corner or edge-shared triangular or tetrahedra lattices,¹⁻⁶ where geometric lattice network can be in two-dimension (2D) like triangular, kagome and honeycomb type, or in three-dimension like pyrochlore, garnet, and hyperkagome type. For 2D frustrated systems with spin S=1/2, competing confined spin exchange interactions restrict the magnetic degrees of freedom, lead to strong frustration accompanied by enhanced quantum fluctuations. Ultimately, the system is prevented from adopting conventional long-range magnetic ordering but in favour of non-trivial magnetic states like quantum spin liquid (QSL) state,^{2,7} typical examples include the 2D triangular lattice κ-(BEDT-TTF)₂Cu₂(CN)₃^{3,8} and 2D kagome lattice ZnCu₃(OH)₆Cl₂ and its derives, ⁹⁻¹¹ which don't show longrange magnetic order or spin freezing with temperature down to milliKelvin temperatures as best candidate materials realizing QSL state. On the other hand, to unveil novel exotic magnetic states, extensive theoretical and experimental works have been dedicated to search for new frustrated materials on various lattices. A particular interesting structure in this respect is called Shastry-Sutherland lattice (SSL),¹² which consists of planes of orthogonal dimers with intradimer exchange J_1 and interdimer exchange J_2 as shown in Figure 1a. Since firstly proposed by Shastry and Sutherland as theoretical toy model,¹² it has received substantial attention to investigate novel quantum magnetic phenomena. In this SSL model, different magnetic ground states are predicted depending on the relative strength of J_1 and J_2 . When J_2/J_1 is large, it will support the Heisenberg antiferromagnetic (AFM) order, small J_2/J_1 will induce a disordered dimer singlet ground state, and insulating SrCu₂(BO₃)₂ exemplifies this disordered "spin liquid (SL)" regime.¹³⁻¹⁵ Moreover, intriguing quantum phase transition from AFM to SL phases can take place by tuning J_2/J_1 under the external magnetic field or high pressure.^{16,17} New material realizations on SSL motif will offer promising platform to study the predicted magnetic phases.

Quite recently, frustrated magnets incorporating 4*f* rare-earth (RE) ions attract intensive attention to explore exotic magnetic phases arising from the multiple interplay of spin-orbit entangled j_{eff} =1/2 moment, geometric lattice frustration, exchange dipolar interaction and diverse spin-types of RE³⁺.¹⁸⁻ ²² And indeed, a wide variety of exotic magnetic phases have been experimental identified, such as QSL,^{7,22} quantum spin ice ^{18,23,24} and multipolar order,^{25,26} etc. In terms of the SSL systems, metallic RE₂Pt₂Pb (RE= Yb, Ce)^{27,28} and REB₄ (RE =Ce-Yb) ^{29,30} compounds have been well studied, some of interesting magnetic phenomena have been reported, as examples, field-induced quantum phase transition from AFM to SL phase observed in RE₂Pt₂Pb,²⁷ unusual magnetization plateaus phenomena under field found in REB₄ series.³⁰ On other side, insulating RE-based oxides are also interesting to unveil the intrinsic SSL physics fully dictated by topological lattice frustrations of RE³⁺ ions, avoiding the influence of exchange interactions mediated by itinerant conduction electrons in metallic systems. But, the related materials are still rare, only RE_2BaZnO_5 (RE = Pr-Ho) and its derivatives are magnetically characterized,³¹⁻³³ restrict further explorations of novel magnetism on SSL occupied by RE^{3+} ions. Therefore, discovering new RE-based materials with SSL lattice is highly desirable to uncover the exotic magnetic phenomena, motivating present study.

From the application standpoint, low dimensional RE-based frustrated magnets are attractive as magnetic refrigeration materials in liquid helium temperature regime, enhanced magnetocaloric (MC) effect can be obtained during the adiabatic demagnetization process, because the large magnetic entropy (ΔS_m) arising from highly degenerate magnetic ground states at zero field.³⁴ Additionally, the lower temperature limit for magnetic cooling is determined by magnetic ordering temperature of magnetic reagents. In RE-based frustrated magnets, due to the multiple competing interactions, the suppressed or absence of magnetic ordering will be resultantly endowing them to achieve ultra-low temperatures. Moreover, the variety of spin types, large moments and magnetic anisotropy of RE³⁺ ions make them flexible for designing MC materials working at different field regions. As typical examples, Gd-based frustrated magnets, can bear large MC effect at high fields ($\mu_0 H > 5T$).³⁵ As comparisons, Ising-anisotropic Dy₃Ga₅O₁₂ exhibits better MC performance at low field regions ($\mu_0 H < 2T$).³⁶

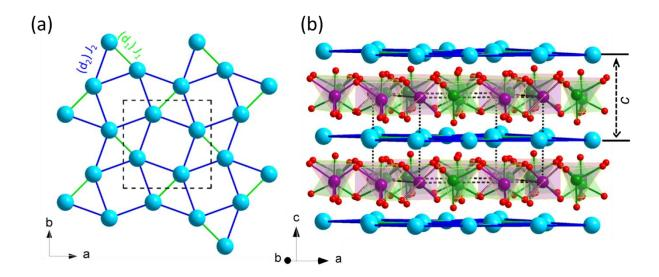


Figure 1. (a) The schematic view of Shastry-Sutherland lattice (SSL), the green and blue lines represent triangle and square bonds. (b) The stacking fashion of SSL layers incorporating of RE^{3+} moments along *c* axis in $RE_2Be_2GeO_7$, the RE^{3+} layers are well separated by nonmagnetic [GeBe₂O₇]⁻⁶ polyhedrons.

In this work, we report the magnetic properties of RE₂Be₂GeO₇ (RE = Pr, Nd, Gd-Yb) melilites comprising the frustrated SSL of RE³⁺ moments. All RE₂Be₂GeO₇ compounds crystallize in tetragonal structure with $P\bar{4}2_1m$ space group, which were previously synthesized and structurally characterized firstly by Ochi *et al* and later by Mill *et al* from a structural point of view,^{37,38} but topological lattice geometry on spin frustration has not been studied until now. Our structural analysis reveals that the RE³⁺ ions form the SSL in the *ab* plane and magnetic SSL layers are stacked in an AAA-type fashion well separated by nonmagnetic [GeBe₂O₇]⁻⁴ sheets along *c*-axis. Magnetic characterizations show most RE₂Be₂GeO₇ (RE = Pr, Nd, Gd-Yb) compounds except of RE = Tb show no magnetic order down to 2 K despite their dominant antiferromagnetic interactions, where Tb-analogue exhibits AFM transition with Néel temperature T_N ~ 2.5 K. The calculated magnetic entropy change ΔS_m reveal that Gd₂Be₂GeO₇ has the largest MCE at high fields (5T $\leq H \leq 7$ T) and Dy₂Be₂GeO₇ exhibits better MCE performance at low fields ($H \leq 2$ T), as suitable materials for magnetic refrigeration in liquid helium temperatures.

EXPERIMENTAL SECTION

The series of RE₂Be₂GeO₇ (RE = Pr, Nd, Gd-Yb) polycrystals were synthesized by a solid state reaction method using GeO₂(99.99%), BeO(99.5%) and RE oxides RE₂O₃ (RE=Pr, Nd, Gd-Yb; 99.99%) as starting materials. Before using, raw materials RE₂O₃ (RE=Pr, Nd) were pre-dried for 12 hours at 800°C in argon atmosphere. Stoichiometric amounts of the starting materials with mole ratio of RE:Be:Ge=2:2:1 were weighted, ground in glove box. After that, the mixtures were pre-reacted in air at temperature 1100°C for 24 hours. For RE₂BeGeO₇(RE=Pr,Nd) samples, the products were reground and reacted at temperature of 1200°C-1250°C for 4 days with intermediate grindings. For RE=Gd-Yb compounds, higher reaction temperature of 1300°C is required to obtain pure phase sample.

The phase purity and crystal structure of RE₂Be₂GeO₇ were checked by room temperature powder X-ray diffraction (XRD, Rigaku Smartlab) with Cu K α radiation (λ = 1.5418 Å). The Rietveld refinements of XRD data were performed for structural analysis using Material Studio software.³⁹ The magnetic properties were measured using a commercial SQUID magnetometer (MPMS, Quantum Design) and commercial Physical Property Measurement System (PPMS, Quantum Design) equipped with a vibrating sample magnetometer (VSM) option.

RESULTS AND DISCUSSION

Structure descriptions.

All serial RE₂Be₂GeO₇ (RE = Pr-Yb) melilites are isostructural and crystallize into tetragonal structure in space group $P\overline{4}2_1m$ (No. 113). In the unit cell, there are six crystallographic sites including one unique RE (Wyckoff site 4e), one Ge (Wyckoff site 2a), one Be (Wyckoff site 4e) and

three types of O (Wyckoff site 2c,2a,8f) sites. Using the crystal structure of $Y_2Be_2SiO_7$ as a starting model,⁴⁰ the experimental and refined XRD patterns for selected RE₂Be₂GeO₇ (RE = Pr, Yb) compounds are shown in Figure 2a. The fitted profiles match the experimental data well giving reliability factors R_p (2.95-3.91) and R_{wp} (4.01-5.22). The obtained structural lattice parameters and atomic coordinates are summarized in Table S1 (see Supporting Information), the structural parameters are in accordance with previous report.^{37,38} From the refinement, no significant anti-site mixing between magnetic RE³⁺ and nonmagnetic Be²⁺/Ge⁴⁺ ions are detected, indicative of ordered arrangement of magnetic RE³⁺ and nonmagnetic Be²⁺/Ge⁴⁺ cations. The free of site mixing can be related to the difference of ionic radii and coordination number between RE³⁺ and Be²⁺/Ge⁴⁺ cations, and this is critical to investigate the intrinsic magnetic ground state as the situation in YbMgGaO₄ where the site-mixing occupation of Mg and Ga atoms exist. ^{20,41}

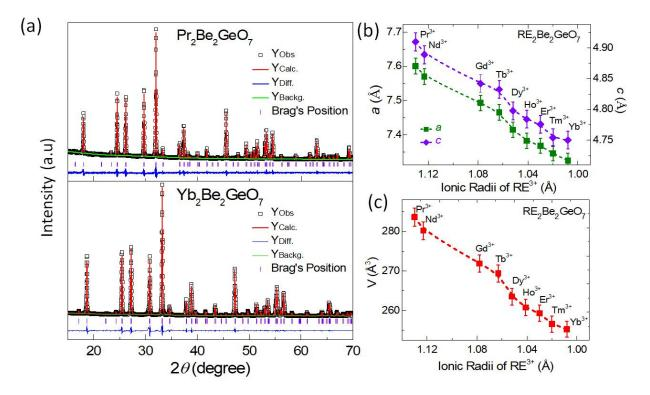


Figure 2. (a) Room-temperature XRD patterns of RE₂Be₂GeO₇ (Pr, Gd, Ho,Yb): black squares are experimental data; red lines show calculated patterns, blue line is differences, and violet tick represents Bragg's reflection positions. (b) The variation of lattice parameters and (c) unit-cell volume (*V*) as a function of ionic radii of RE³⁺ ions in RE₂Be₂GeO₇. The dashed lines are given as guides to the eye.

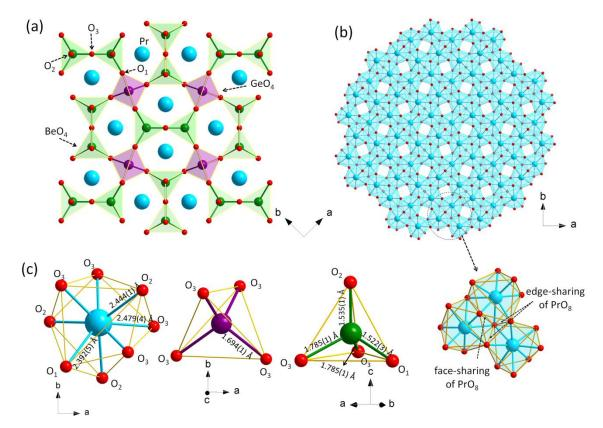


Figure 3. (a) Top view of structural framework of melilite-type $Pr_2Be_2GeO_7$, (b) The connectivity of PrO_8 polyhedrons in the *ab* plane. (c) The coordination environments of PrO_8 , BeO_4 and GeO_4 polyhedron.

The schematic crystal structure of $Pr_2Be_2GeO_7$ as one representative is presented in Figure 1b, which is also applicable to the other isostructural family members. As seen, magnetic Pr^{3+} ions and nonmagnetic Be^{2+}/Ge^{4+} ions are located on separate layers alternatively along the *c* axis. In the nonmagnetic $[GeBe_2O_7]^{-6}$ layers, the corner- sharing GeO_4 tetrahedra and Be_2O_7 distorted tetrahedral dimers build a two-dimensional (2D) network consisted of five-membered rings [see Figure 3a]. The magnetic Pr cations with 8-fold coordination form distorted square Archimedean antiprism residing on neighbouring layers. The detailed coordination environment of oxygen ligands surrounded Pr, Be and Ge cations are shown in Figure 3b, the related interatomic distances and bond angles are provided in Table 1. For distorted BeO₄ tetrahedra, the Be–O distances are 1.522(3) Å, 1.535(1)Å and 1.785(1) Å, and O–Be–O bond angles are 117.0(2)°, 113.9(3)° and 104.5(1)°. The GeO₄ tetrahedra have four Ge–O bond lengths of ~1.694(1) Å and O–Ge–O angles ~109.2(3)°. In the PrO₈ polyhedron, the Pr-O bond distances are ranging from 2.392(3) Å to 2.479(4) Å, and the O–Pr–O angles are 76.1 (3)°, 108.2(3) and 146.1(1)°, respectively. Within the *ab* plane, the PrO₈ polyhedrons have edge and face-shared connections (see Figure 3c), magnetic Pr³⁺ ions are located on topological Shastry-Sutherland lattice (SSL) pattern. The SSL layers are stacked in an eclipsed

"AAA"-type fashion along *c*-axis, where the inter-plane Pr-Pr distances given by c=4.910(1) Å are larger than the Pr-Pr diagonal bond (~3.429 Å) and square bond (~4.042 Å). Moreover, considering the well separation of magnetic layers by nonmagnetic Ge/Be-O polyhedrons, an important feature of Pr₂Be₂GeO₇ is that its' structure consists of magnetic Pr³⁺ SSL sheets and nonmagnetic Be²⁺/Ge⁴⁺ layers alternatively along c axis.

Table 1. Selected bond distances, bond angles, and interplane and intraplane RE-RE distances of $RE_2Be_2GeO_7$ (RE = Pr, Nd, Gd-Yb) compounds.

RE	Pr	Nd	Gd	Tb	Dy	Но	Er	Tm	Yb
REO ₈									
RE–O₁ (Å)	2.392(5)	2.352(4)	2.304(1)	2.297(4)	2.267(4)	2.259(1)	2.244(3)	2.236(1)	2.231(5)
RE–O₂ (Å)	2.444(1)	2.420(2)	2.413(2)	2.405(2)	2.367(3)	2.354(2)	2.302(1)	2.294(3)	2.289(2)
RE–O₃ (Å)	2.479(4)	2.456(3)	2.413(1)	2.405(3)	2.366(1)	2.359(2)	2.323(4)	2.315(3)	2.310(1)
Intraplane RE-RE (Å)	4.042(3)	4.027(1)	3.988(1)	3.972(1)	3.942(3)	3.927(3)	3.919(1)	3.907(2)	3.896(2)
	3.429(2)	3.409(2)	3.372(1)	3.360(4)	3.339(4)	3.327(4)	3.322(1)	3.312(2)	3.303(5)
Interplane RE-RE (Å)	4.910(1)	4.889(1)	4.842(1)	4.833(4)	4.798(2)	4.784(1)	4.776(2)	4.754(4)	4.750(1)
O1-RE-O2 (°)	108.2(1)	109.1(1)	109.5(1)	109.4(2)	109.6(1)	109.6(5)	110.1(5)	110.1(3)	110.0(2)
O ₁ -RE-O ₃ (°)	146.1(1)	146.2(1)	146.4(4)	146.4(2)	1.46.6(3)	146.7(5)	147.5(4)	147.5(2)	147.5(5)
O ₂ –RE–O ₃ (°)	76.1(1)	75.6(1)	75.2(3)	75.3(1)	75.3(4)	75.3(1)	74.7(2)	74.7(3)	74.8(5)
BeO ₄									
Be–O ₁ (Å)	1.522(3)	1.540(1)	1.581(5)	1.575(1)	1.579(1)	1.573(2)	1.524(3)	1.519(4)	1.515(4)
Be–O ₂ (Å)	1.535(1)	1.586(2)	1.564(1)	1.561(1)	1.569(2)	1.565(3)	1.628(2)	1.613(1)	1.609(2)
Be–O ₃ (Å)	1.785(1)	1.742(1)	1.697(3)	1.692(4)	1.656(2)	1.650(2)	1.618(4)	1.621(5)	1.619(1)
O ₁ -Be-O ₂ (°)	117.0(1)	115.1(1)	114.1(5)	114.1(1)	114.8(1)	114.8(1)	117.7(2)	117.7(5)	117.7(2)
O ₁ –Be–O ₃ (°)	104.5(1)	103.8(3)	102.8(3)	102.7(2)	102.4(3)	102.5(4)	104.1(4)	104.2(3)	104.1(2)
O ₂ -Be-O ₃ (°)	113.9(3)	113.9(2)	115.9(3)	115.9(2)	115.9(4)	116.0(4)	114.2(5)	114.1(1)	114.2(4)
GeO ₃									
Ge–O₃ (Å)	1.694(1)	1.707(4)	1.712(4)	1.706(3)	1.716(4)	1.710(4)	1.752(2)	1.746(1)	1.742(1)
O ₃ -Ge-O ₃ (°)	109.2(3)	109.3(2)	109.2(5)	109.1(5)	109.3(5)	109.2(1)	109.1(2)	109.1(2)	109.4(2)

For RE₂Be₂GeO₇, both lattice parameters (*a*, c) and unit volume *V* decrease almost linearly as decreased RE³⁺ ionic radius, as shown in Figure 2b and 2c. These lattice variations result in the monotonic decrease of RE-RE distances. As seen in Table 1 and Figure S1, the interlayer's spacing (*d*_{inter}) between SSL layers decreases from 4.910(5) Å (RE=Pr) to 4.751(5) Å for (RE=Yb), and the nearest and next-nearest RE-RE distance (d₁ and d₂) change from d₁=3.430(1) Å and d₂=4.041(1) Å (RE=Pr) to d₁=3.301(3) Å and d₂=3.899(1) Å for (RE=Yb), respectively. On other side, the value ratio of d₂/d₁=1.18(1) is almost constant irrespective of the variations of RE ions. Considering that the relative strength of intradimer (*J*₁) and interdimer (*J*₂) exchanges are sensitive to the RE-RE distances (d₁,d₂) within the SSL plane, which play critical role in determining the magnetic behaviors. Herein, a comparison with another RE-based RE₂BaPdO₅ was performed, RE₂Be₂GeO₇ has

comparable value of d₁ in respect to d₁=3.0~3.5 Å of RE₂BaPdO₅, but have larger d₂/d₁ contrast to d₂/d₁=1.06~1.07 of RE₂BaPdO₅.³² The eclipsed stacking fashion of SSL layers in RE₂Be₂GeO₇ is different from RE₂BaPdO₅ family showing AB-type fashion. Additionally, different local coordinated environments of RE³⁺ ions, resultant crystal-electric field (CEF) effect and RE³⁺-O-RE³⁺ superexchange pathway for above two systems can affect their magnetic behaviors. Therefore, RE₂Be₂GeO₇ provides an alternative platform for exploring novel quantum magnetic phases.

Magnetic susceptibilities and isothermal Magnetizations

Temperature (T) dependence of magnetic susceptibilities $\chi(T)$ for RE₂Be₂GeO₇ were measured under field cooling condition in an applied field H= 0.1 T, as shown in Figure 4a-i. Only Tb₂Be₂GeO₇ shows antiferromagnetic (AFM) transition characteristics with a peak at T_N ~2.6 K (see inset of Figure 4d), none of other members exhibit magnetic transitions at $T \ge 2$ K. The Curie-Weiss law $1/\chi(T) =$ $(1/C)(T-\theta_{CW})$ was used to analyse the inverse susceptibilities $1/\chi(T)$ for extracting the Weiss temperature θ_{CW} and effective moment μ_{eff} , the resultant magnetic parameters are listed in Table 2. The μ_{eff} is calculated by $\mu_{\text{eff}} = (3k_{\text{B}}\text{C}/N_{\text{A}})^{1/2}$, where k_{B} is Boltzmann constant and N_{A} is Avogadro's constant. The Curie-Weiss fitting was performed at high temperature (100 K - 300 K) and low temperature (8 K <T< 20 K) regimes, respectively. At high temperatures, $1/\chi(T)$ follows a linear temperature dependence, the fitted value of μ_{eff} is close to theoretical free-ion value $g_J[J(J+1)]^{1/2}$. As decreased temperatures, the slope of $1/\chi(T)$ changes below ~80 K and which is especially obvious for RE=Pr, Nd and Yb compounds, reflects the variation of magnetic interactions and effective moments. This phenomenon is consistent with the magnetic contributions from different 4f-manifold excitations due to the crystal electric field (CEF) splitting, where more population of electrons will occupy the CEF ground level as decreased temperatures, leading to the reduced effective moments. For all compounds, negative values of θ_{CW} reveal the dominant AFM type interactions between RE³⁺ moments. Among them, Gd³⁺ is special and has half-filled 4f shell (4f⁷, S=7/2, L=0) without orbital moments. For Gd₂Be₂GeO₇, the negative value of θ_{CW} =-2.4 K and absence of magnetic transition (7 > 1.8 K) suggests the dominant AFM exchange interactions between Gd³⁺ moments.

The isothermal magnetization M(H) curves at selected temperatures for RE₂Be₂GeO₇ series are shown in Figure 5a-i. Despite RE= Pr and Nd, magnetization curves at 2 K of other compounds nearly saturate at 7 T. Among them, Gd₂Be₂GeO₇ being a good approximation of Heisenberg antiferromagnet with *S*=7/2 moments, has saturated magnetization M_s =7.05 μ_B in agreement with the expected value $g_J J \mu_B$ = 7 μ_B . For RE= Dy and Yb, the saturated magnetization is around half of above value with $M_s \sim g_J J \mu_B/2$, indicating of easy axis (Ising) anisotropy. For RE=Pr and Nd, the observed values of M_s at 7 T are quite smaller than expected $M_s=g_J J$ for free Pr³⁺/Nd³⁺ ions. This can be related to their reduced moments at low temperatures due to the low-lying CEF effects.⁴² Further considering the Ising-like magnetic anisotropy, the saturated magnetization of RE₂Be₂GeO₇ (RE=Pr, Nd) should be ~1.1-1.3 μ_{B} /f.u, in consistent with the experimental results. In these SSL magnetic oxides, local coordination environment of RE³⁺ ions, resultant different CEF effect and competing dipolar interactions can also affect their magnetic behaviors including the magnetic anisotropic effect, low *T* effective moment and saturated magnetization. Similar behaviors have been reported for other RE-based magnets such as triangular lattice NaRES₂,²² kagome lattice RE₃BWO₉ ⁴³ and one-dimensional Ca₄REO(BO₃)₃ systems.⁴⁴

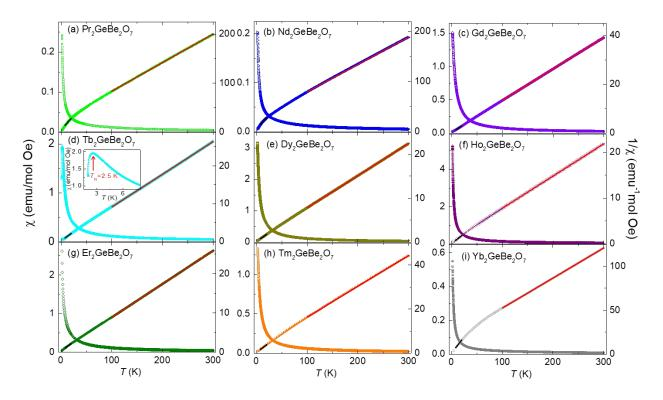


Figure 4. (a-i) Temperature-dependence of susceptibility $\chi(T)$ and inverse susceptibility $1/\chi(T)$ measured at 0.1 T for RE₂Be₂GeO₇ (RE = Pr, Nd, Gd-Yb), respectively. The solid red and black lines show the Curie–Weiss fitting at high temperature and low temperature regimes, respectively. The inset in (d) shows the enlarged region of $\chi(T)$ at low temperatures.

For Tb₂Be₂GeO₇, *M*(*H*) curves at 2 K nearly saturate at ~2 T with $M_s = 4.54(5) \mu_B$ slightly smaller than $g_J J \mu_B / 2$ with *J*=6 and *g*=3/2 for free Tb³⁺ ions (4*f*⁸,⁷F₆) with m_J=±6. Moreover, below *T_N*, its magnetizations exhibit an inflection point near critical field (*H*_C) as existence of spin-flop behaviors (see figure 6a). Here, *H*_C is defined by the peak position of derivative magnetization d*M*/d*H*, as shown in the inset of Figure 5d and Figure S3 b. The *H*_C decreases with increased temperatures towards zero at ~2.8 K. Further combing the *T*_N defined by the peak of magnetic susceptibilities measured at different *H* (see Figure S3 a), the *H*-*T* phase diagram is constructed. The contour plots using field dependent dM/dH for the phase diagram are shown in figure 6b, the observation of spinflop transition from AFM to canted-AFM state below T_N reveals the evolution of magnetic configurations. The field induced successive multiple metamagnetic transitions are reported in SSL TbB₄ system,³⁰ as comparisons, further study on field-induced metamagnetic transition based on Tb₂Be₂GeO₇ single crystals are desirable.

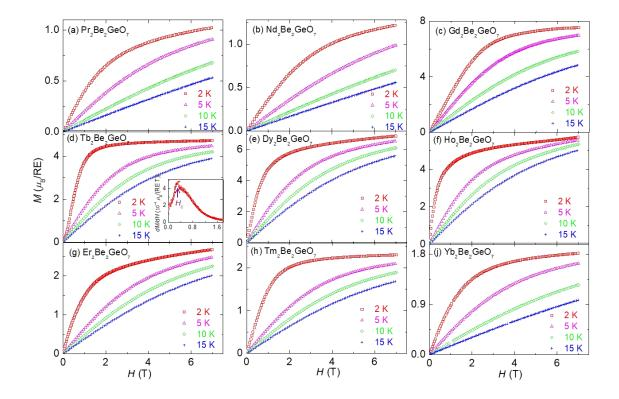


Figure 5. Field-dependence of magnetization M(H) curves at selected temperatures for RE₂Be₂GeO₇ (RE = Pr, Nd, Gd-Yb). The inset in (d) shows the derivative magnetization dM/dH at 2 K.

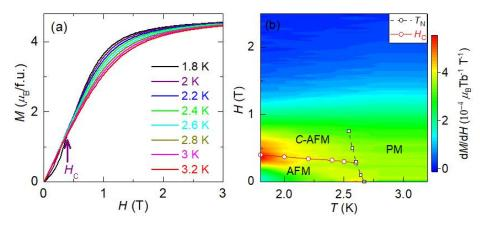


Figure 6. (a) The isothermal M(H) curves for Tb₂Be₂GeO₇ measured at $T \le 3.2$ K, (b) The constructed field-temperature (*H*-T) phase diagrams based on d*M*/d*H* and *M*(T) data.

RE	High T fit (K)	θ _{cw} (K)	μ _{eff} (μ _B)	Low T fit (K)	θ _{cw} (K)	μ _{eff} (μ _B)	μ _{fi} (μ _B)
Pr	100-300	-43.3 (1)	3.70(1)	8-20	-3.61(3)	2.60(1)	3.58
Nd	100-300	-45.6(1)	3.82(1)	8-20	-6.25(5)	2.76(2)	3.62
Gd	100-300	-4.09(5)	7.88(2)	8-20	-2.41(2)	7.79 (1)	7.94
Tb	100-300	-5.95(2)	9.63(1)	8-20	-2.16(2)	9.06(3)	9.72
Dy	100-300	-6.87(6)	10.45(2)	8-20	-1.74(2)	9.92(1)	10.6
Но	100-300	-10.58(1)	10.66(2)	8-20	-1.05(2)	9.63(1)	10.60
Er	100-300	-4.11	9.70(1)	8-20	-3.45(1)	9.31(2)	9.6
Tm	100-300	-17.5	7.57(1)	8-20	-2.12(1)	6.78(1)	7.6
Yb	100-300	-54.8(1)	4.65(2)	8-20	-0.91	3.18(1)	4.54

Table 2. Magnetic parameters obtained from the fitting of $\chi(T)$ by the Curie–Weiss law, Curie–Weiss temperatures (θ_{CW}) and effective magnetic moments (μ_{eff}), and the effective moment (μ_{fi}) expected for free ions calculated by $g[J(J+1)]^{1/2}$ for for RE₂Be₂GeO₇ (RE = Pr, Nd, Gd-Yb).

Table 3. Dipolar interaction (*D*) and nearest-neighbour exchange interaction energy (J_{nn}) for RE₂Be₂GeO₇ (RE = Pr, Nd, Gd- Yb), where J_{nn} is estimated in the mean-field isotropic approximation.⁴⁵

RE	D _{intralayer} (K)		D _{intralayer} (K)	J _{nn} (K) using J	J _{nn} (K) using	
	D _(square bond)	D _(square bond)			J_{eff} =1/2	
Pr	0.0639(1)	0.105(1)	0.0358(2)	-0.108(1)	-2.88(2)	
Nd	0.0736(2)	0.121(1)	0.0406(1)	-0.152(1)	-5	
Gd	0.600(1)	0.981(1)	0.332 (2)	-0.0918(1)	N/A	
Tb	0.817(3)	1.35(1)	0.456(3)	-0.0309(1)	-1.73(1)	
Dy	1.002(2)	1.66(2)	0.554(2)	-0.0164(1)	-1.39(2)	
Но	0.958(3)	1.56(1)	0.528(1)	-0.0088(1)	-0.84(2)	
Er	0.897(2)	1.49(1)	0.497(2)	-0.0325(1)	-2.76(1)	
Tm	0.483(2)	0.790(1)	0.267(1)	-0.0303(1)	-1.69(1)	
Yb	0.106(2)	0.175(2)	0.059(1)	-0.035(1)	-0.73(1)	

The RE³⁺ ions can be divided into two categories, Kramers ions containing odd 4*f* electrons (Nd³⁺, Dy³⁺, Er³⁺ and Yb³⁺) and non-Kramers ions with even numbers of 4*f* electrons (Pr³⁺, Tb³⁺, Ho³⁺ and Tm³⁺). Among them, Gd³⁺ has half-filled 4*f* shell with Heisenberg-like anisotropy, the effective moment is S_{eff} =7/2. For other RE-based compounds, effective local spin moment for Kramer's doublet can be described by S_{eff} =1/2 protected by time-reversal symmetry. For non-Kramers ions, the S_{eff} = 1/2 ground state can be formed for low crystal-field symmetries, where crystal symmetry

cannot provide enough symmetry operations protecting the degeneracy of the crystal-field levels. Here, due to the absence of inelastic neutron spectroscopy (INS) data of RE₂Be₂GeO₇, the CEF and spin anisotropy cannot be accurately determined. Here, the strength of superexchange interactions between local RE³⁺ moments are estimated by the mean-field approximation using $J_{nn} = 3k_B\theta_{CW}$ /zSeff(Seff+1),45 where Seff denominates the total spin number, and z is the number of nearestneighbor spins (here z=5). Considering the strong spin-orbit coupling (SOC) and different spin types of RE³⁺, both quantum number J and S_{eff} are used to estimate the nearest-neighbor exchange J_{nn} (see Table 3). The dipolar interaction D may be calculated by $D = \mu_o \mu_{eff}^2 / 4\pi (r_{nn})^3$, where r_{nn} is the distance between adjacent RE³⁺ in the SSL layers. Using the low T fitted μ_{eff} , the sizes of dipolar interactions are also listed in Table 3. As seen, the intralayers' dipolar energy is 1.8~2.9 times larger than the interlayers' ones. As an example, for Yb₂Be₂GeO₇, the interlayer dipole interaction (D_{interlayer}~0.059 K) is ~ 2.4 times weaker than the average value of intralayers' interaction (D_{intralaver}~0.14 K). The simultaneous mediation by exchange/dipolar interactions, orbital hybridization and presence of varies spin types (Ising, Heisenberg, and planar XY) in RE₂Be₂GeO₇ melilites would be important factors, which should be considered to determine the magnetic interactions and magnetic ground states. Moreover, considering similar geometric networks of RE-O-RE or RE-O-O-RE superexchange pathway in this family, the highest magnetic ordering temperature of Tb₂Be₂GeO₇ reveals other factors like orbital hybridization inherent to different 4f orbit on magnetic exchange interactions should be considered. Similar behavior in Quasi-One-Dimensional RE-based magnets Ca₄LnO(BO₃)₃ has also been reported,⁴⁴ where only Ca₄TbO(BO₃)₃ compound undergo magnetic transition above 2 K (T_N = 3.6 K).

Magnetocaloric effect

The RE-based compounds are quite suitable as magnetic refrigeration materials, which can show large magnetocaloric (MC) effect due to the large number of unpaired spins and great magnetic moments. In Figure 5, four members for RE = Gd, Tb, Dy, Ho are identified to have relatively large magnetizations, then we focus on the MC studies on above compounds. Magnetic entropy changes (ΔS_m) were calculated from isothermal process of magnetization by employing Maxwell's relation: ⁴⁶ $\Delta S_m = \int_{H_i}^{H_f} (\partial M/\partial T)_H dH$, where H_i (usually $H_i=0$) and H_f represent the initial and final values of magnetic field, respectively. The obtained field dependence of $-\Delta S_m$ at 2 K are shown in Figure 7. In this family, Gd₂Be₂GeO₇ shows the optimal MCE in large field regions (5 T ≤ *H* \leq 7 T) with maximum $-\Delta S_m = 54.8$ J K⁻¹ kg⁻¹ at 2 K, while Dy₂Be₂GeO₇ has the best MCE at low fields $H \leq$ 2 T, where 2 T is the largest field attainable with permanent magnets. This MCE at low field is more attractive for practical applications free of cryogens.

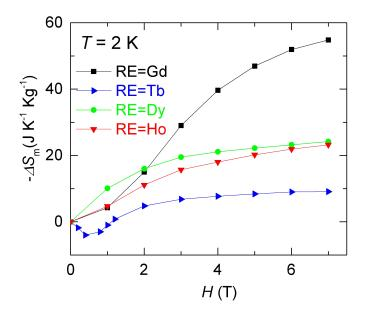


Figure 7. The field dependence of magnetic entropy change $\triangle S_m$ for RE₂Be₂GeO₇ (RE = Gd,Tb,Dy,Ho) at 2 K.

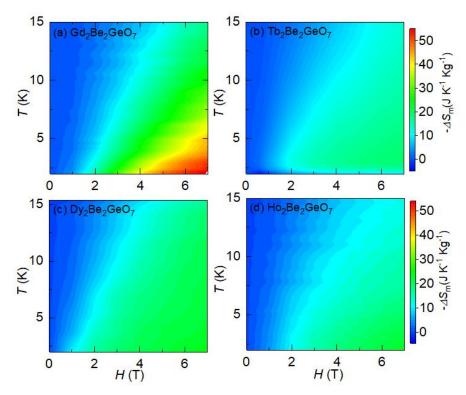


Figure 8. (a-d) The contour plots of obtained $-\Delta S_m$ as function of temperature (2 K- 15 K) and field for RE₂Be₂GeO₇ (RE = Gd,Tb,Dy,Ho).

Moreover, the contour plots of obtained $-\Delta S_m$ as function of temperature (2 K- 15 K) and field for RE₂Be₂GeO₇ (RE = Gd, Tb, Dy, Ho) melilites are given in Figure. 8. As compared to the benchmark MC material Gd₃Ga₅O₁₂ (GGG) or Dy₃Ga₅O₁₂ (DGG), the obtained MCE of RE₂Be₂GeO₇ (RE=Gd, Dy) is impressive, high field (ΔH = 7 T) ΔS_m =54.8 J K⁻¹ Kg⁻¹ of Gd₂Be₂GeO₇ is much larger than that of GGG ($-\Delta S_m$ = 38.5 J K⁻¹ Kg⁻¹) at 2 K.^{35,36} In lower field change ΔH =2 T, MCE performance of Dy₂Be₂GeO₇ (16.1 J K⁻¹ kg⁻¹) also surpasses DGG (11.0 J K⁻¹ kg⁻¹) and GGG (14.6 J K⁻¹ kg⁻¹) at 2 K, see Table S1. Additionally, Tb₂Be₂GeO₇ exhibits maximum $-\Delta S_m$ at 2.8 K for all fields, around the ordering temperature T_N ~2.5 K, then $-\Delta S_m$ fall off on both side temperatures, as observed in RE₃CrGa₄O₁₂ (RE = Tb, Dy, Ho).^{36,47} The MCE of Dy₂Be₂GeO₇ has remarkable values and weak temperature dependence between 2 and 15 K. The large MCE make RE₂Be₂GeO₇ as competitive magnetic refrigeration materials at liquid Helium temperatures, further optimised magnetocaloric efficiency at different temperature and field regimes could be realized by partial chemical substitutions or solid-state solutions such as Gd_{2-x}Dy_xBe₂GeO₇.

According to the SSL models, its magnetic ground states strongly depend on the intra- and inter-dimer couplings ratio J_2/J_1 strength, which is experimentally confirmed by the well-studied spin-1/2 dimerized SSL magnets $SrCu_2(BO_3)_2$.¹⁴⁻¹⁷ As comparison, magnetic ground states of RE-based SSL magnets should also be affected by the anisotropic spin exchange interactions due to the strong spin-orbital-entanglement and CEF effects. As an example, the present Yb₂Be₂GeO₇ will provide comparative study on magnetic ground state between Cu^{2+} (S=1/2) and Yb³⁺ (J_{eff} =1/2) SSL based systems. The varies of different spin types (Ising, Heisenberg, and planar XY) in RE₂Be₂GeO₇ melilites would be attractive for discovering diverse novel magnetic ground states, such as spin liquid state, dimers state, etc. New theoretical model combing the above effects and extensive ultralow-temperature experimental studies based on high quality single crystals will be significant to elucidating the ground state of these systems, and the availability of RE₂Be₂GeO₇ single crystals will be highly desirable to unveil anisotropic magnetocaloric effect.

CONCLUSIONS

A new family of RE-based magnets RE₂Be₂GeO₇ (RE = Pr, Nd, Gd-Yb) were synthesized, where RE³⁺ ions are located on the SSL within the *ab* plane. Structurally, the SSL layers exhibit the eclipsed AAA-type stacking in comparison with the AB-type fashion of RE₂BaZnO₅. In this family, most RE₂Be₂GeO₇ (RE = Pr, Nd, Gd-Yb) compounds except of RE = Tb show no magnetic order down to 2 K, where Tb₂Be₂GeO₇ exhibits AFM transition with Néel temperature T_N ~ 2.5 K and fieldinduced spin flop behaviors ($T < T_N$). The calculated magnetic entropy change ΔS_m reveal large magnetocaloric effect (MCE) for RE₂Be₂GeO₇ (RE =Gd, Dy) in liquid helium temperature regimes, Gd₂Be₂GeO₇ shows the optimal MCE (54.8 J K⁻¹ Kg⁻¹) at 7 T and Dy₂Be₂GeO₇ has the maximum MCE (16.1 J K⁻¹ kg⁻¹) at 2 T as suitable materials for magnetic refrigeration. Moreover, the present SSL magnets incorporating strong spin orbit coupled 4f ions with J_{eff} =1/2 spin enable the possibility to explore novel quantum magnetic phases beyond the SrCu₂(BO₃)₂ as typical S=1/2 Cu²⁺-based SSL magnet.

ASSOCIATED CONTENTS

Supporting information.

The room-temperature XRD spectra and refined lattice parameters of $RE_2Be_2GeO_7$, magnetic results of $Tb_2Be_2GeO_7$ are provided.

AUTHOR INFORMATION

Corresponding Author

Zhaoming Tian – Wuhan National High Magnetic Field Center and School of Physics, Huazhong University of Science and Technology, Wuhan, 430074, P. R. China; orcid.org/0000-0001-6538-3311; Email:tianzhaoming@hust.edu.cn

Authors

Malik Ashtar – Wuhan National High Magnetic Field Center and School of Physics, Huazhong University of Science and Technology, Wuhan, 430074, P. R. China

Yuming Bai –Wuhan National High Magnetic Field Center and School of Physics, Huazhong University of Science and Technology, Wuhan, 430074, P. R. China

Longmeng Xu – Wuhan National High Magnetic Field Center and School of Physics, Huazhong University of Science and Technology, Wuhan, 430074, P. R. China

Zongtang Wan – Wuhan National High Magnetic Field Center and School of Physics, Huazhong University of Science and Technology, Wuhan, 430074, P. R. China

Zijun Wei –Wuhan National High Magnetic Field Center and School of Physics, Huazhong University of Science and Technology, Wuhan, 430074, P. R. China

Yong Liu – School of Physics, Wuhan University, Wuhan 430072, Peoples R China.

Mohsin Ali Marwat –College of Materials Science and Engineering, Huazhong University of Science and Technology, Wuhan 430074, PR China

Notes

The authors declare no competing financial interest.

ACKNOWLEDGEMENTS

We acknowledge financial support from the National Natural Science Foundation of China (Grant No. 11874158 and 11604281), and Fundamental Research Funds for the Central Universities (Grant No. 2018KFYYXJJ038 and 2019KFYXKJC008). We would like to thank the staff of the analysis centre of Huazhong University of Science and Technology for their assistance in structural characterization and analysis.

REFERENCES

(1) Moessner, R.; and Ramirez, A. P. Geometrical frustration. *Phys. Today.* 2006, 59, 24.

(2) Balents, L. Spin liquids in frustrated magnets. Nature 2010, 464, 199-208.

(3) Shimizu, Y.; Miyagawa, K.; Kanoda, K.; Maesato, M.; Saito, G. Spin-liquid state in an organic mott insulator with a triangular lattice. *Phys. Rev. Lett.* **2003**, 91, 107001

(4) Kitagawa, K.; Takayama, T.; Matsumoto, Y.; Kato, A.; Takano, R.; Kishimoto, Y.; Bette, S.; Dinnebier, R.; Jackeli, G.; Takagi, H. A spin-ortital-entangled quantum liquid on a honeycomb lattice. *Nature* **2018**, 554,7692.

(5) Mukherjee, P.; Hamilton, A. C. S.; Glass, H. F. J.; Dutton S. E. Sensitivity of magnetic properties to chemical pressure in lanthanide garnets Ln₃A₂X₃O₁₂, Ln= Gd, Tb, Dy, Ho, A= Ga, Sc, In, Te, X= Ga, Al, Li. *J. Phys.: Condens. Matter.* **2017**, 29, 405808.

(6) Lawler, M. J.; Kee, H. Y.; Kim, Y. B.; and Vishwanath, A. Topological Spin Liquid on the Hyperkagome Lattice of Na₄Ir₃O₈. *Phys. Rev. Lett.* **2008**, 100, 227201.

(7) Wen, J.; Yu, S.L. Li, S.; Yu, W.; Li, J. X. Experimental identification of quantum spin liquids. *NPJ. Quantum Mater.* **2019**, 4, 12.

(8) Yamashita, S.; Nakazawa, Y.; Oguni, M.; Oshima, Y.; Nojiri, H.; Shimizu, Y.; Miyagawa, K.; and Kanoda, K. Thermodynamic properties of a spin-1/2 spin-liquid state in a k-type organic salt. *Nat. Phys.* **2008**, 4, 459-462.

(9) Han, T.-H,; Helton, J. S.; Chu, S.; Nocera, D.G.; Rodriguez-Rivera, J.A.; Broholm, C.; Lee, Y.S. Fractionalized excitations in the spin-liquid state of a Kagome-lattice antiferromagnet. *Nature* **2012**, 492, 406-410.

(10) Khuntia, P.; Velazquez, M.; Barthélemy, Q.; Bert, F.; Kermarrec, E.; Legros, A.; Bernu, B.; Messio, L. Zorko A.; Mendels P. Gapless ground state in the archetypal quantum kagome antiferromagnet ZnCu₃(OH)₆Cl₂. *Nat. Phys.* **2020**, 16, 469–474.

(11) Feng, Z.L.; Li, Z.; Meng, X.; Yi, W.; Wei, Y.; Zhang, J.; Wang, Y.C.; Jiang. W; Liu, Z.; Li, S. Y.; Liu, F.; Luo J.L.; Li, S.L.; Zheng, G.Q.; Meng, Z.Y.; Mei, J.W.; Shi, Y.G. Gapped spin-1/2 spinon excitations in a new Kagome quantum spin liquid compound Cu₃Zn(OH)₆FBr. *Chin. Phys. Lett.* **2017**, 34, 077502.

(12) Sutherland, B.; Shastry, B. S. Exact ground state of a quantum mechanical antiferromagnet. *Physica*, **1981**, 1088, 1069.

(13) Miyahara. S.; Ueda, K. Exact dimer ground state of the two dimensional Heisenberg spin system SrCu₂(BO₃)₂. *Phys. Rev. Lett.* **1999**, 82, 3701-3704.

(14) Kageyama, H.; Yoshimura, K.; Stern, R.; Mushnikov, N. V.; Onizuka, K.; Kato, M.; Kosuge, K.; Slichter, C. P.; Goto, T.; Ueda, Y. Exact dimer ground sate and quantized magnetization plateaus in the two-dimensional spin system SrCu₂(BO₃)₂. *Phys. Rev. Lett.* **1999**, 82, 3168.

(15) Kodama, K.; Takigawa, M.; Horvatic, M.; Berthier, C.; Kageyama, H.; Ueda, Y.; Miyahara, S.; Becca, F.; Mila, F. Magnetic superstructure in the two-dimensional quantum antiferromagnet SrCu₂(BO₃)₂. *Science*, **2002**, 298 395.

(16) Onizuka, K.; Kageyama, H.; Narumi, Y.; Kindo, K.; Ueda, Y.; Goto, T. 1/3 magnetization plateau in SrCu₂(BO₃)₂- stripe order of excited triplets. *J. Phys. Soc. Jpn.* **2000**, 69, 1016.

(17) Guo, J.; Sun, G. Y.; Zhao, B. W.; Wang, L.; Hong, W. S.; Sidorov, V. A.; Ma, N.; Wu, Q.; Li, S. L.;
Meng, Z. Y.; Sandvik, A. W.; Sun, L.L. Quantum phases of SrCu₂(BO₃)₂ from high-pressure themodynamics. *Phys. Rev. Lett.* **2020**, 124, 206602.

(18) Rau, J. G.; Gingras, M. J. P. Frustrated quantum rare-earth pyrochlores. *Annual Rev. Condens. Matter. Phys.* **2019**, 10, 357.

(19) Sanders, M. B.; Krizan, J. W.; Cava, R. J. RE₃Sb₃Zn₂O₁₄ (RE = La, Pr, Nd, Sm, Eu, Gd): a new family of pyrochlore derivatives with rare earth ions on a 2D Kagomé lattice. *J. Mater. Chem. C*, **2016**,4, 541.

(20) Li, Y. S.; Liao, H. J.; Zhang, Z.; Li, S. Y.; Jin, F.; Ling, L. S.; Zhang, L.; Zou, Y. M.; Pi, L.; Yang, Z. R.; Wang, J. F.; Wu, Z. H.; Zhang, Q. M. Gapless quantum spin liquid ground state in the twodimensional spin-1/2 triangular antiferromagnet YbMgGaO₄. *Scientific Reports*, **2015**, 5, 6419.

(21) Ashtar, M.; Marwat, M. A.; Gao, Y. X.; Zhang, Z. T.; Pi, L.; Yuan, S. L.; Tian, Z. M. REZnAl₁₁O₁₉
(RE=Pr, Nd, Sm-Tb): a new family of ideal 2D triangular lattice frustrated magnets. *J. Mater. Chem.*C. 2019, 7, 10073.

(22) Liu, W.; Zhang, Z.; Ji, J.; Liu, Y.; Li, J.; Wang, X.; Lei, H.; Chen, G.; Zhang, Q. Rare-earth chalcogenides: A large family of triangular lattice spin liquid candidates. *Chin. Phys. Lett.* **2018**, 35, 117501.

(23) Bramwell, S. T.; Harris, M. J. The history of spin ice, *J. Phys. Condens. Matter.* **2020**, 32, 374010.

(24) Gao, B.; Chen, T.; Tam, D. W.; Huang, C. L.; Sasmal, K.; Adroja, D. T.; Ye, F.; Cao, H. B.; Sala, G.; Stone, M. B.; Baines, C.; Verezhak, J. A. T.; Hu, H. Y.; Chung, J. H.; Xu, X. H.; Cheong, S. W.; Nallaiyan, M.; Spagna, S.; Maple, M. B.; Nevidomskyy, A. H.; Morosan, E. Chen, G.; Dai, P.C.

Experimental signatures of a three-dimensional quantum spin liquid in effective spin-1/2 Ce₂Zr₂O₇. *Nat. Phys.* **2019**, 15, 1052.

(25) Shen, Y.; Liu, C. L.; Qin, Y. Y.; Shen, S. D.; Li, Y. D.; Bewley, R.; Schneidewind, A.; Chen, G.; Zhao, J. Interwined dipolar and multipolar order in the triangular-lattice magnet TmMgGaO₄. *Nat. Comm.* **2019**, 10, 4530.

(26) De Farias, C. S.; De Carvalho, V. S.; Miranda, E.; Pereira, R. G. Quadrupolar spin liquid, octupolar kondo coupling, and odd-frequency superconductivity in an exactly solvable model. *Phys. Rev B* **2020**, 102, 075110.

(27) Kim, M. S.; Bennett, M. C.; Aronson, M. C. Yb₂Pt₂Pb: Magnetic frustration in the Shastry-Sutherland lattice. *Phys. Rev. B*, **2008**, 77, 144425.

(28) Kabeya, N.; Takahara, S.; Satoh, N.; Nakamura, S.; Katoh, K.; Ochiai A. Antiferromagnetic ground state and heavy-fermion behavior in Ce₂Pt₂Pb. *Phys. Rev. B* **2018**, 98, 035131.

(29) Etourneau, J.; Mercurio, J. P.; Berrada, A.; Hagenmuller, P.; Georges, R.; Bourezg, R.; Gianduzzo, J. C. The magnetic and electrical properties of some rare earth tetraborides. *J. Less-Com. Metal.* **1979**, 67, 531-539

(30) Yoshii, S.; Yamamoto, T.; Hagiwara, M.; Michimura, S.; Shigekawa, A.; Iga, F.; Takabatake, T.; Kindo, K. Multistep magnetization plateaus in the Shastry-Sutherland system TbB₄. *Phys. Rev. Lett.* **2008**, 101, 087202.

(31) Goya, G. F.; Mercader, R. C.; Causa, M. T.; Tovar, M.; Magnetic properties of P nma-R₂BaZnO₅ oxides (R = Sm, Eu, Dy and Ho). *J. Phys.: Condens. Matter.* **1996**, 8, 8607–8612.

(32) Ozawa, T. C.; Taniguchi, T.; Kawaji, Y.; Mizusaki, S.; Nagata, Y.; Noro, Y.; Samata, H.; Mitamura, H.; Takayanagif, S. Magnetization and specific heat measurement of the Shastry–Sutherland lattice compounds: Ln_2BaPdO_5 (Ln = La, Pr, Nd, Sm, Eu, Gd, Dy, Ho). *J. Alloy. Comp.* **2008**, 448 96–103.

(33) Ishii, Y.; Chen, J.; Yoshida, H. K.; Oda, M.; Christianson, A. D.; Yamaura, K. High-pressure synthesis, crystal structure, and magnetic properties of the Shastry-Sutherland-lattice oxides $BaLn_2ZnO_5$ (Ln = Pr, Sm, Eu). *J. Solid State Chem.* **2020**, 289, 121489.

(34) Zhitomirsky, M. E. Enhanced magnetocaloric effect in frustrated magnets. *Phys. Rev B* **2003**, 67, 104421.

(35) Hamilton, A.C. S.; Lampronti, G.I.; Rowley, S.E.; Dutton, S.E. Enhancement of the magnetocaloric effect driven by changes in the crystal structure of Al-doped GGG, $Gd_3Ga_{5-x}Al_xO_{12}$ (0≤ x≤ 5). *J. Phys. Condens. Matter.* **2014**, 26, 116001.

(36) Mukherjee, P.; Dutton, S. E. Enhanced magnetocaloric effect from Cr substitution in Ising Lanthanide Gallium Garnets Ln₃CrGa₄O₁₂(Ln=Tb, Dy, Ho). *Adv. Funct. Mater.* **2017**, 27,1701950.

18

(37) Ochi, Y.; Morikawa, H.; Minato, I.; Marumo, F. Preparation and magnetic property of new rare earth compounds R₂GeBe₂O₇ (R=La, Pr, Sm, Gd, Dy,Er) and Y₂GeBe₂O₇. *Mat. Res. Bull.* **1982**, 17, 911-916.

(38) Mill B. V.; Baibakova, G. D. New compounds with Melilite structure: Ln₂SiBe₂O₇ (Ln=Nd-Eu, Tb, Ho-Lu) and Ln₂GeBe₂O₇ (Ln=Nd,Eu,Tb,Ho, Tm-Lu). *Russ. J. Inorg. Chem.* **1990**, 35, 341-343.

(39) Rietveld H. M. J. Appl. Crystallogr. 1969, 2. 65.

(40) Bartram, S. F. Crystal Structure of Y₂SiBe₂O₇. Acta Crystallogr. **1969**, B25, 791.

(41) Ma, Z.; Wang, J. H.; Dong, Z. Y.; Zhang, J.; Li, S. C.; Zheng, S. H.; Yu, Y. J.; Wang, W.; Che, L.

Q.; Ran, K. J.; Bao, S.; Cai, Z. W.; Cermak, P.; Schneidewind, A.; Yano, S.; Gardner, J. S.; Lu, X.; Yu, S.L.; Liu, J. M.; Li, S. Y.; Li, J. X.; Wen, J. S. Spin-glass ground state in a triangular-lattice

compound YbZnGaO₄. *Phys. Rev. Lett.* **2018**, 120, 087201.

(42) Scheie, A.; Dasgupta, S.; Sanders, M.; Sakai, A.; Matsumoto, Y.; Prisk, T. R.; Nakatsuji, S.; Cava, R. J.; Broholm, C. Homogeneous reduced moment in a gapful scalar chiral kagome antiferromagnet. *Phys. Rev B* **2019**,100, 024414.

(43) Ashtar, M.; Guo, J.; Wan, Z.; Wang, Y.; Gong, G.; Liu, Y.; Su, Y.; Tian, Z. A new family of disorder-free Rare-Earth-based kagomé lattice magnets: structure and magnetic characterizations of RE₃BWO₉ (RE=Pr, Nd, Gd-Ho) Boratotungstates. *Inorg. Chem.* **2020**, 59, 5368-5376.

(44) Kelly, N. D.; Dutton, S. E. Magnetic properties of Quasi-one-dimensional Lanthanide calcium oxyborates Ca₄LnO(BO₃)₃. *Inorg. Chem.* **2020**,59,9188-9155.

(45) Greedan, J. E. Geometrically frustrated magnetic materials. J. Mater. Chem. 2001, 11,37-53.

(46) Pecharsky, V. K. Gschneidner, K.A. Magnetocaloric effect and magnetic refrigeration. *J. Mag. Magn. Mater.* **1999**, 200,44-56.

(47) Muniraju,N. K. C.; Baral, R.; Tian, Y.; Li, R.; Poudel, N. Gofryk, K.; Barisic, N.; Kiefer, B.; Ross, Jr, J. H.; Nair, H. S. Magnetocaloric Effect in a Frustrated Gd-Garnet with No Long-Range Magnetic Order. *Inorg. Chem.* **2020**, 59, 15144-15153.