On the Circular Polarisation of Repeating Fast Radio Bursts

Shi Dai,^{1,2} Jiguang Lu,³ Chen Wang,³ Wei-Yang Wang,^{4,3} Renxin Xu,^{4,5,6} Yuanpei Yang,⁷ Songbo Zhang,⁸ George Hobbs,² Di Li,^{3,9,10} Rui Luo,² Miroslav Filipovic,¹ and Jinchen Jiang⁶

¹Western Sydney University, Locked Bag 1797, Penrith South DC, NSW 2751, Australia

²CSIRO Space and Astronomy, Australia Telescope National Facility, Epping, NSW 1710, Australia

³National Astronomical Observatories, Chinese Academy of Sciences, Beijing 100101, People's Republic of China

⁴School of Physics and State Key Laboratory of Nuclear Physics and Technology, Peking University, Beijing 100871, People's Republic of

China

⁵Kavli Institute for Astronomy and Astrophysics, Peking University, Beijing 100871, People's Republic of China

⁶Department of Astronomy, School of Physics, Peking University, Beijing 100871, People's Republic of China

⁷South-Western Institute for Astronomy Research, Yunnan University, Kunming 650500, Yunnan, People's Republic of China

⁸Purple Mountain Observatory, Chinese Academy of Sciences, Nanjing 210008, People's Republic of China

⁹University of Chinese Academy of Sciences, Beijing 100049, People's Republic of China

¹⁰FAST Collaboration, CAS Key Laboratory of FAST, NAOC, Chinese Academy of Sciences, Beijing 100101, People's Republic of China

ABSTRACT

Fast spinning (e.g., sub-second) neutron star with ultra-strong magnetic fields (or so-called magnetar) is one of the promising origins of repeating fast radio bursts (FRBs). Here we discuss circularly polarised emissions produced by propagation effects in the magnetosphere of fast spinning magnetars. We argue that the polarisation-limiting region is well beyond the light cylinder, suggesting that wave mode coupling effects are unlikely to produce strong circular polarisation for fast spinning magnetars. Cyclotron absorption could be significant if the secondary plasma density is high. However, high degrees of circular polarisation can only be produced with large asymmetries in electrons and positrons. We draw attention to the non-detection of circular polarisation in current observations of known repeating FRBs. We suggest that the circular polarisation of FRBs could provide key information on their origins and help distinguish different radiation mechanisms.

Keywords: Radio transient sources (2008); Magnetars (992); Neutron stars (1108); Radio bursts (1339); Non-thermal radiation sources (1119)

1. INTRODUCTION

Fast Radio Bursts (FRBs) are bright millisecondduration radio transients first discovered by Lorimer et al. (2007). Their cosmological origin and energetic nature make them ideal tools to probe a range of astrophysical and fundamental physics (e.g., Ravi et al. 2016; Prochaska et al. 2019; Macquart et al. 2020). Our knowledge of the progenitors of FRBs and the radiation mechanism is limited and whether repeating and non-repeating FRBs share the same origin is still an open question (see Zhang 2020, for a review). Recently, Pleunis et al. (2021) presented a synthesis of morphology of 18 repeating FRBs and 474 non-repeating FRBs. They showed that bursts from repeating FRBs, on average, have larger widths and are narrower in bandwidth. Comparisons of FRB luminosity functions with predictions based on event rate densities of various models also show that it is hard to explain both repeating and non-repeating FRBs with the same origin (e.g., Luo et al. 2020a). Precise localisation of repeating and nonrepeating FRBs (e.g., Chatterjee et al. 2017; Bannister et al. 2019; Ravi et al. 2019; Marcote et al. 2020; Kirsten et al. 2021b; Ravi et al. 2021; Fong et al. 2021) showed that properties of FRB host galaxies and local environments are diverse (e.g., Tendulkar et al. 2017; Bhandari et al. 2020; Li & Zhang 2020; Heintz et al. 2020).

Most theories of active repeating FRBs involve neutron stars as their central engine. They can be young/normal pulsars (e.g., Cordes & Wasserman 2016; Connor et al. 2016; Yang & Zhang 2018; Wang et al. 2019; Yang et al. 2020; Wang et al. 2020b), or pulsars

Corresponding author: Shi Dai s.dai2@westernsydney.edu.au

with ultra-strong magnetic fields/magnetars (e.g., Katz 2016; Dai et al. 2016; Beloborodov 2017), or normal pulsars with external (e.g., Zhang 2017; Mottez et al. 2020) or internal (e.g., Wang et al. 2018) interactions. Pulsars with short spin periods and ultra-strong magnetic fields have drawn much attention since they are likely young and store a large amount of toroidal magnetic energy inside the star, which could explain their active bursting activities (e.g., Margalit et al. 2020; Lu et al. 2020). It has been proposed that rare, extreme explosions such as long gamma-ray bursts (LGRBs, Zhang & Mészáros 2001; Metzger et al. 2011), superluminous supernovae (SLSNe; e.g., Murase et al. 2016; Metzger et al. 2017), or NS mergers (e.g., Margalit et al. 2019; Jiang et al. 2020; Wang et al. 2020a) could produce such fast spinning pulsars with ultra-strong magnetic fields. Theories involve magnetars are supported by the recent detection of a FRB (FRB 200428) from the well-known Galactic magnetar SGR 1935+2154 (CHIME/FRB Collaboration et al. 2020; Bochenek et al. 2020). Magnetars as the origin of repeating FRBs were likely born with a faster initial spin and more toroidal magnetic energy inside the star, and are therefore more active compared with Galactic magnetars (e.g., Lin et al. 2020; Margalit et al. 2020; Lu et al. 2020; Katz 2020).

In addition to studies of temporal and frequency structures of FRBs, radio polarisation properties of FRBs have been presented in a number of papers (e.g., Petroff et al. 2015; Masui et al. 2015; Caleb et al. 2018; Michilli et al. 2018; Fonseca et al. 2020; Day et al. 2020; Luo et al. 2020b; Nimmo et al. 2021). These observations and studies of radiation mechanism (e.g., Cordes & Wasserman 2016; Lu et al. 2019) have suggested that polarisation properties might provide crucial information on the emission mechanism of FRBs. Propagation effects in the potentially dense and relativistic magneto-ionic environments of FRBs, such as Faraday conversion, have also been investigated. Vedantham & Ravi (2019) used the non-detection of Faraday conversion in FRB 121102 to constrain FRB progenitor models and the magnetic field in the cold confining medium. Gruzinov & Levin (2019) provided qualitative predictions for the circular polarisation of FRBs produced by Faraday conversion and their narrow-band properties at low frequencies.

In this paper, we investigate the origin of circular polarisation of fast spinning magnetars and discuss its implication on repeating FRBs. We focus on wave mode coupling and cyclotron absorption effects and argue that it is challenging to produce high degrees of circular polarisation for fast spinning magnetars through propagation effects. Future studies (both observational and theoretical) of circular polarisation of a large sample of repeating FRBs might reveal key information on their origins and radiation mechanisms. In Section 2, we will discuss observational properties of circular polarisation of repeating and non-repeating FRBs. In Sections 3 and 4, propagation effects will be discussed for the fast spinning magnetar model. Discussions and conclusions will be given in Section 5.

2. CIRCULAR POLARISATION OF RADIO PULSARS AND FRBS

Compared with other radio sources (e.g., active galactic nucleus), radio pulsars as a population show significantly stronger circular polarisation. Fig. 1 shows histograms of fractional circular polarisation (|V|/I) of 600 normal pulsars (Johnston & Kerr 2018) and 63 millisecond pulsars at $\sim 1.4 \,\text{GHz}$ (Dai et al. 2015; Gentile et al. 2018; Wahl et al. 2021). We can see that the majority of this sample of pulsars show a fractional circular polarisation of ~ 5 to 20 percent. More relevant to our discussion here is radio-loud magnetars. In Fig. 1, red points show published fractional circular polarisation of four radio-loud magnetars¹ (e.g., Camilo et al. 2008; Eatough et al. 2013; Dai et al. 2019; Lower et al. 2020). Although only five radio-loud magnetars are known so far, circular polarisation stronger than the average of normal pulsars have been detected from all of them. After their outbursts, rapid changes in the strength and sign of circular polarisation have been observed along with variations in linear polarisation and position angles (e.g., Camilo et al. 2007; Levin et al. 2012; Dai et al. 2018, 2019). While several mechanisms have been proposed to explain observed circular polarisation from normal radio pulsars (see discussions in Section 3), the case of magnetar has not been explored in detail in the literature.

Polarised radio emission of FRBs shares many similarities with those of radio pulsars and magnetars. Variations in both linear and circular polarisation across the pulse have been observed in non-repeating FRBs (e.g., Cho et al. 2020; Day et al. 2020), and polarised emission of several cases are dominated by linear polarisation (e.g., Caleb et al. 2018; Cho et al. 2020). Strong circular polarisation have been observed in a good fraction of non-repeating FRBs (e.g., Petroff et al. 2015; Masui et al. 2015; Petroff et al. 2017; Caleb et al. 2018; Cho et al. 2020; Day et al. 2020). In a case study of FRB

¹ We note that high fractional circular polarisation have also been observed in Category III and IV profiles of PSR J1622-4950 (Levin et al. 2012), but exact numbers were not published in the literature. For XTE J1810-197 and Swift J1818.0-1607, we used fractional circular polarisation averaged across their wideband observations.

181112, Cho et al. (2020) suggested that the variation in the circular polarisation across the profile provided evidence of radiation propagating through a relativistic plasma in the source region. They pointed out that such propagation effects could be common for non-repeating FRBs.

Some repeating FRBs also show high degrees of linear polarisation. Diverse polarisation angle swings observed in FRB 180301 is particularly reminiscent of polarisation properties of magnetars (Luo et al. 2020b). However, despite deep multi-wavelength radio observations of FRBs 121102 (Scholz et al. 2016; Michilli et al. 2018; Hilmarsson et al. 2021), 171019 (Kumar et al. 2019), 180916.J0158+65 (Chawla et al. 2020; Nimmo et al. 2021), 180301 (Luo et al. 2020b), 20190711A (Kumar et al. 2021), and CHIME repeating FRBs (CHIME/FRB Collaboration et al. 2019; Fonseca et al. 2020), no significant circular polarisation has been detected. Although only two very active repeating FRBs (121102) and 180301) are known so far, the non-detection of circular polarisation from any of their bursts is puzzling for models involving fast spinning magnetars. It is intriguing to understand why fast spinning magnetars, assuming that they are the origin of repeating FRBs, are seemingly lack of strong circular polarisation while strong and highly variable circular polarisation has been observed in all Galactic radio-loud magnetars.

3. CIRCULAR POLARISATION PRODUCED BY PROPAGATION EFFECTS

The origin of circular polarisation from radio pulsars is a long-standing problem. Although many observational properties of pulsar circular polarisation are not fully understood, it is generally believed that propagation effects in magnetospheric plasma play an essential role and could naturally produce circular polarisation (e.g., Wang et al. 2010; Beskin & Philippov 2012). Propagation effects that have been widely discussed in the literature include

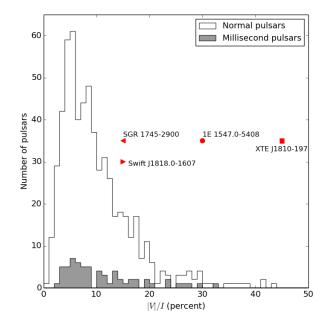
• Wave mode coupling (e.g., Cheng & Ruderman 1979; Stinebring 1982). In the vicinity of the emission origin, linearly polarised ordinary and extraordinary modes of normal waves propagate independently. In rotating magnetospheres with strong magnetic fields and relativistic plasma, the polarisation plane of normal waves is tilted to the ambient magnetic line planes, which produces observable circular polarisation. As the emission propagates, the plasma density decreases and eventually stops influencing the waves. This is where the polarisation becomes fixed, and is characterised by the so-called polarisation–limiting ra-

Figure 1. Histograms of fractional circular polarisation (|V|/I) of normal pulsars (black line) and millisecond pulsars (filled region) at ~ 1.4 GHz. Red points represent the fractional circular polarisation of four radio-loud magnetars. We note that the circular polarisation of magnetars often shows large variations, and values shown here represent the high end of their fractional circular polarisation.

dius, $r_{\rm pl}$. Studies of wave mode coupling and polarisation transfer in relativistic plasma have been published in several papers (e.g., Barnard 1986).

• Cyclotron absorption. Cyclotron absorption of radio emission within pulsar magnetospheres has been studied by Blandford & Scharlemann (1976), Luo & Melrose (2001) and Fussell et al. (2003). Cyclotron resonance occurs when the wave frequency in the electron/positron rest frame is close to the cyclotron frequency. When there is an asymmetry between electrons and positrons, intensities of left- and right-handed waves are different after the cyclotron absorption, which results in circular polarisation. In the inner magnetosphere, the Doppler shifted cyclotron frequency is much higher than the wave frequency. However, as waves propagate, the cyclotron frequency decreases and cyclotron absorption becomes significant when the cyclotron frequency is equal to the wave frequency. Such a condition occurs at the resonance radius, $r_{\rm cvc}$.

Another effect that has been investigated in the literature is circularisation of natural waves (e.g., von Hoens-



broech et al. 1998; Petrova & Lyubarskii 2000; Wang et al. 2010; Beskin & Philippov 2012). Circular polarisation is generated as natural waves propagating through pulsar magnetospheres along curved field lines. However, as shown by von Hoensbroech et al. (1998), for a strong magnetic field, circularisation only happens when the wave vector is nearly aligned with the magnetic field (also see discussions in Wang et al. 2010). For a relativistic plasma, the intersecting angle between the propagating beam and the magnetic field is Lorentztransformed (i.e. the angle increases), which suggests that natural waves are more likely to be highly linearly polarised (von Hoensbroech et al. 1998).

In this paper, we focus on wave mode coupling and cyclotron absorption effects for the special case of fast spinning magnetars. For normal radio pulsars (with a spin period of ~ 1s and a dipole magnetic field of ~ 10¹² G), Wang et al. (2010) carried out detailed studies of various propagation effects and concluded that the observed circular polarisation is determined by the wave mode coupling while cyclotron absorption only changes the total intensity. Wang et al. (2010) also showed that, for typical pulsar magnetosphere parameters, such as a Lorentz factor γ of ~ 100 and a plasma density of $\eta \equiv N/N_{\rm GJ} \sim 100$, characteristic radii of various propagation effects follow

$$r_{\rm pl} < r_{\rm cyc} \lesssim r_{\rm lc},$$
 (1)

where $r_{\rm lc} = c/\Omega$ is the radius of the light cylinder and Ω is the angular spin frequency. In the following section, we will show that $r_{\rm pl}$ and $r_{\rm cyc}$ are most likely to be much larger than $r_{\rm lc}$ for fast spinning magnetars, which will have important implications on the degree of circular polarisation expected in the observed radio emission.

4. PROPAGATION EFFECTS FOR FAST SPINNING MAGNETARS

Fast spinning (e.g., sub-second) neutron stars with ultra-strong magnetic fields (or so-called magnetars) have attracted much attention in order to understand the origin of FRBs, particularly for repeating FRBs (e.g., Lu et al. 2020). While ultra-strong magnetic fields and short spin periods can help explain repeating burst activities, they imply that pulsar magnetospheres are small (i.e. small $r_{\rm lc}$) and regions where wave mode coupling and cyclotron absorption occur are far away from the star (i.e. large $r_{\rm pl}$ and $r_{\rm cyc}$).

Here we adopted solutions of the magnetic field structure and evaluations of $r_{\rm pl}$ and $r_{\rm cyc}$ given by Barnard (1986). Outside the light cylinder, Barnard (1986) assumed that plasma flows in a nearly radial direction (the plasma density follows $\eta \propto r^{-2}$) and the magnetic field follows $B_{\rm r} \approx B_{\rm r} (r_{\rm lc})(r_{\rm lc}/r)^2$. While the structure of magnetic field and properties of plasma outside the light cylinder of fast spinning magnetars could be much more complex than this, Barnard (1986) provided a selfconsistent solution and allows us to carry out an orderof-magnitude estimate. It is worth noting that most previous studies of the origin of circular polarisation focused on propagation effects within the light cylinder of normal pulsars, and the case of fast spinning magnetars has not been discussed before.

Following Barnard (1986), we estimate the cyclotron absorption radius $r_{\rm cyc}$ as

$$\frac{r_{\rm cyc}}{R} \approx \begin{cases} 1050 B_{12}^{1/5} \nu_9^{-1/5} \gamma_2^{-1/5} P^{2/5} & \text{for } r \lesssim r_{\rm lc} \\ 1.25 B_{12} \nu_9^{-1} \gamma_2^{-1} P^{-2} & \text{for } r > r_{\rm lc}, \end{cases}$$
(2)

where $R = 10^6$ cm is the radius of the neutron star, B_{12} is the strength of magnetic field in units of 10^{12} G, $\gamma_2 = \gamma/100$, ν_9 is the radio frequency in 10^9 Hz and P is the spin period in seconds. For a typical Lorentz factor of $\gamma \approx 100-1000$ and a plasma density of $\eta \approx 100-1000$, the cyclotron absorption radius $r_{\rm cyc}$ is always larger than the polarisation-limiting radius $r_{\rm pl}$ (Barnard 1986; Wang et al. 2010). Under this scenario, the polarisationlimiting radius $r_{\rm pl}$ can be estimated as

$$\frac{r_{\rm pl}}{R} \approx \begin{cases} 873\kappa_3^{1/5}B_{12}^{1/5}\nu_9^{-1/5}\gamma_2^{-3/5}P^{2/5} & \text{for } r \lesssim r_{\rm lc} \\ 0.246\kappa_3B_{12}\nu_9^{-1}\gamma_2^{-3}P^{-2} & \text{for } r > r_{\rm lc}, \end{cases}$$
(3)

where $\kappa_3 = \kappa/10^3$ is the secondary plasma multiplicity. For extremely large multiplicity (e.g., $\kappa > 10^4$), $r_{\rm pl}$ can be smaller than $r_{\rm cvc}$ and is estimated using a slightly different equation according to Barnard (1986), but the difference is small and will not affect the comparison with $r_{\rm lc}$. In Fig. 2 we compare $r_{\rm pl}$ and $r_{\rm cvc}$ with $r_{\rm lc}$ as a function of spin period for $B = 10^{10}$ and 10^{14} G, respectively. Shaded regions in Fig. 2 show $r_{\rm pl}$ with γ in the range of 10^2 to 10^3 , and we note that $r_{\rm pl}$ is less sensitive to κ . For Galactic magnetars and normal pulsars, their polarisation limiting and resonance radii are much smaller than the light cylinder radius as expected. For millisecond pulsars, the polarisation limiting radius is comparable to the light cylinder radius, and sweptback field lines close to the light cylinder have been suggested to explain some polarisation features of millisecond pulsars (e.g., Barnard 1986). More importantly, we show that for pulsars with strong magnetic fields (e.g., $> 10^{14}$ G) and short spin periods (e.g., < 0.01 s), $r_{\rm pl}$ and $r_{\rm cyc}$ become orders of magnitude larger than $r_{\rm lc}$. This suggests that wave mode coupling effects are negligible and will not be able to produce significant circular polarisation in the magnetosphere of fast spinning magnetars.

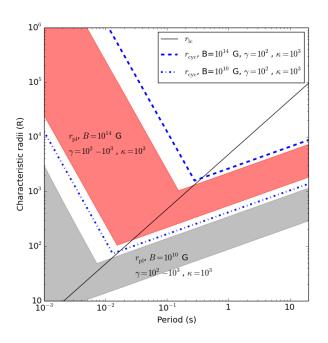


Figure 2. Polarisation limiting radius, $r_{\rm pl}$, resonance radius, $r_{\rm cyc}$ and light cylinder radius, $r_{\rm lc}$ as a function of pulsar spin period. $r_{\rm pl}$ and $r_{\rm cyc}$ are estimated for magnetic field strength of 10^{10} and 10^{14} G. Shaded regions show $r_{\rm pl}$ with γ in the range of 10^2 to 10^3 .

Unlike the wave mode coupling effect, cyclotron absorption can be strong even at $r_{\rm cyc} \gg r_{\rm lc}$ if its optical depth is large. The optical depth of cyclotron absorption, τ , can be estimated as (e.g., Luo & Melrose 2001; Fussell et al. 2003)

$$\tau \approx \Gamma \epsilon r_{\rm cyc}/c,$$
 (4)

where Γ is the absorption coefficient and ϵ is a parameter characterising the radial width of the cyclotron resonance region as $\Delta r_{\rm cyc} = \epsilon r_{\rm cyc}$. As discussed in Fussell et al. (2003), ϵ depends on the plasma distribution and wave propagation angle θ and is estimated to be ~ 1 for $r_{\rm cyc} \ll r_{\rm lc}$. However, for $r_{\rm cyc} \gg r_{\rm lc}$, since the absorption coefficient drops quickly when the wave frequency deviates from the cyclotron resonance frequency, we expect ϵ to be \ll 1. The absorption coefficient, Γ , at the cyclotron resonance frequency, $\omega_{\rm cyc}$, can be estimated as (Fussell et al. 2003)

$$\Gamma \approx \pi \frac{\omega_{\rm p}^2}{\omega_{\rm cyc}} \theta^2, \tag{5}$$

where $\omega_{\rm p}$ is the plasma frequency. Adopting solutions of Barnard (1986) and using their evaluations of $\omega_{\rm p}$ and $\omega_{\rm cyc}$, we can estimate the optical depth as

$$\tau \approx \begin{cases} 2700\epsilon\kappa_3\theta^2 B_{12}^{1/5}\nu_9^{-1/5}\gamma_2^{-1/5}P^{2/5} & \text{for } r \lesssim r_{\rm lc} \\ 5700\epsilon\kappa_3\theta^2 & \text{for } r > r_{\rm lc} \end{cases}$$
(6)

In the case of $r < r_{\rm lc}$, τ is estimated to be ~ 1 for $\eta = 100, \theta = 0.1$ and $\epsilon \approx 1$, which agrees with previous results (e.g., Fussell et al. 2003; Wang et al. 2010) and suggests marginal absorption in normal pulsar magnetosphere. For $r \gg r_{\rm lc}$, which applies to fast spinning magnetars, we find that the optical depth is mainly determined by the secondary plasma multiplicity, the size of the absorption region, and the propagation angle. Although these parameters are highly uncertain at $r \gg r_{\rm lc}$, reasonable assumptions with $\epsilon \ll 1$ and $\kappa \approx 100$ give us an optical depth of ~ 1, which is necessary to explain the detection of repeating bursts. In any case, Eq. 6 suggests that cyclotron absorption could be significant if the secondary plasma density is high and the absorption region is not too small outside the light cylinder.

Circular polarisation can be produced by cyclotron absorption when there are asymmetries in electrons and positrons (in either their density $\Delta N/N$ or Lorentz factor $\Delta \gamma/\gamma$). As shown by Wang et al. (2010), the degree of circular polarisation produced by cyclotron absorption can be estimated as

$$\frac{V}{I} \approx \frac{e^{-\Delta\tau} - 1}{e^{-\Delta\tau} + 1},\tag{7}$$

where $\Delta \tau$ is the difference in optical depth of electrons and positrons. $\Delta \tau$ is determined by $\Delta N/N$ and $\Delta \gamma/\gamma$ as

$$\Delta \tau = 2\tau \left(\frac{\Delta N}{N} - \frac{\Delta \gamma}{6\gamma}\right). \tag{8}$$

In Fig. 3 we show the degree of circular polarisation as a function of optical depth for different $\Delta N/N$ and $\Delta \gamma/\gamma$. We can see that high degrees of circular polarisation can only be produced when both the optical depth and asymmetry in electrons and positrons are large. For marginal absorption ($\tau \sim 1$) and low levels of asymmetry ($\Delta N/N \sim 10^{-2}$ and $\Delta \gamma/\gamma \sim 10^{-2}$), the expected circular polarisation is only a few percent.

5. DISCUSSION AND CONCLUSIONS

In this paper, we investigated wave mode coupling and cyclotron absorption effects in the magnetosphere of fast spinning magnetars, one of the promising origins of repeating FRBs. We show that the polarisation-limiting radius is much larger than the radius of the light cylinder of fast spinning magnetars, and therefore wave mode coupling is unlikely to produce significant circular polarisation. Depending on the secondary plasma density and

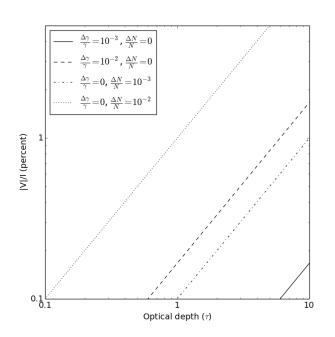


Figure 3. Degrees of circular polarisation as a function of the optical depth of cyclotron absorption. Different lines show how the degree of circular polarisation changes with different levels of asymmetry in electrons and positrons.

the size of the absorption region, cyclotron absorption could be strong outside the light cylinder, but high degrees of circular polarisation can only be produced if the asymmetry in electrons and positrons is unusually high (e.g., $\Delta N/N \gg 10^{-2}$). Our results suggest that it is challenging for propagation effects commonly discussed for radio pulsars to produce strong circular polarisation in the case of fast spinning magnetars.

Our discussion is focused on propagation effects in the magnetosphere of fast spinning magnetars and assumes that the radio emission originates within the magnetosphere. This is one of the many FRBs models and possibly one of the many emission channels under the magnetar model (e.g., Lu et al. 2020). We did not explore the origin of circular polarisation observed in non-repeating FRBs and argue that non-repeating FRBs might involve different radiation mechanisms. We suggest that the difference in polarisation property of repeating and nonrepeating FRBs, together with their diverse burst morphology, can be key discriminant of their origins and radiation mechanisms. If non-repeating FRBs are also powered by fast spinning magnetars, we argue that their high degrees of circular polarisation can not be explained by propagation effects within the magnetosphere, and other effects, such as Faraday conversion in dense and

magnetised environments (Gruzinov & Levin 2019), are required.

The current sample of repeating FRBs with deep polarisation observation is still limited. As more FRBs being discovered (e.g., Macquart et al. 2010; Sanidas et al. 2018; Kocz et al. 2019; Zhu et al. 2020; Niu et al. 2021; The CHIME/FRB Collaboration et al. 2021), highly sensitive polarisation observations of repeating FRBs will enable us to test models of FRB central engine and radiation mechanism. If repeating FRBs are all powered by fast spinning magnetars, we expect to see low degrees (close to zero) of circular polarisation despite deep observations. Even if circular polarisation can be detected in some repeating FRBs, the distribution of fractional circular polarisation can be compared with those of non-repeating FRBs and Galactic magnetars. A statistically lower fractional circular polarisation of repeating FRBs will provide supports to models that involve different origins and/or radiation mechanisms for repeating and non-repeating FRBs. Ultimately, if subsecond rotational periodicity is detected in repeating FRBs, propagation effects in the magnetosphere of fast spinning magnetars can be studied through variations of circular and linear polarisation across the pulse (e.g., Wang et al. 2010).

The origin and many observational properties of circular polarisation of normal radio pulsars are still not fully understood (e.g., Johnston & Kerr 2018; Ilie et al. 2019; Dyks et al. 2021). It is even harder to understand those of millisecond pulsars (e.g., Dai et al. 2015) as their polarisation-limiting regions are close to the light cylinder (e.g., Jones 2020). Despite the detection of strong circular polarisation from radio-loud magnetars, their origin and properties have not been investigated in the literature. For magnetars with short spin periods, effects arising in highly magnetised vacuum or highly relativistic plasma can be important (e.g., Kennett & Melrose 1998). Properties of plasma and magnetic fields both inside and outside the light cylinder of magnetars are not clear, which can significantly affect our treatment of propagation effects. The asymmetry in electrons and positrons can also be much larger in pulsar magnetoshperes generating FRBs (e.g., Kumar et al. 2017; Wang et al. 2019), which implies that the circularisation effect can be more important than for radio pulsars. It is beyond the scope of this paper to develop a comprehensive model for the magnetosphere of fast spinning magnetars, but theoretical studies of this special case should be encouraged, especially considering its potential link with repeating FRBs.

The detection of an extremely intense radio burst (FRB 200428) from the Galactic magnetar SGR

1935+2154 provides strong supports to the theory that

magnetars are the origin of at least some FRBs (CHIME/FRB magnetic fields. Collaboration et al. 2020; Bochenek et al. 2020). Despite the extreme intensity and strong linear polarisation, no significant circular polarisation was detected in FRB 200428 (CHIME/FRB Collaboration et al. 2020). A few days after the initial event, Zhang et al. (2020) detected a much fainter burst from SGR 1935+2154 with a high degree of linear polarisation but no evidence of circular polarisation. Two more bursts from SGR 1935+2154 were detected in May 2020, and one of them shows some degrees of circular polarisation (Kirsten et al. 2021a). As a 3.2 second magnetar with a surface magnetic field strength of $B \approx 2.2 \times 10^{14} \,\mathrm{G}$ (Israel et al. 2016), we expect propagation effects in the magnetosphere of SGR 1935+2154 to be significant and its polarisation properties similar to other Galactic magnetars. Further studies of polarisation properties of Galactic magnetars will provide us insights into their magnetic field structure and plasma properties. For example, Tong et al. (2021) recently discussed the modification of the rotat-

ing vector model in the case of magnetars with twisted magnetic fields.

The authors thank the anonymous referee for valuable suggestions that have allowed us to improve this manuscript significantly. We thank Simon Johnston, Weiwei Zhu, Chenhui Niu, Phil Edwards, Yi Feng for discussions and comments. S. D. is the recipient of an Australian Research Council Discovery Early Career Award (DE210101738) funded by the Australian Government. W.-Y.W. acknowledge the support of NSFC grants 11633004, 11653003, CAS grants QYZDJ-SSW-SLH017, and CAS XDB 23040100, and MoST grant 2018YFE0120800, 2016YFE0100300, R.X.X. acknowledges the support of National Key R&D Program of China (No. 2017YFA0402602), NSFC 11673002 and U1531243, and the Strategic Priority Research Program of CAS (No. XDB23010200), J.-G. L.acknowledge the support of NSFC 12003047.

REFERENCES

- Bannister, K. W., Deller, A. T., Phillips, C., et al. 2019, Science, 365, 565
- Barnard, J. J. 1986, ApJ, 303, 280
- Beloborodov, A. M. 2017, ApJL, 843, L26
- Beskin, V. S., & Philippov, A. A. 2012, MNRAS, 425, 814
- Bhandari, S., Sadler, E. M., Prochaska, J. X., et al. 2020, ApJL, 895, L37
- Blandford, R. D., & Scharlemann, E. T. 1976, MNRAS, 174, 59
- Bochenek, C. D., Ravi, V., Belov, K. V., et al. 2020, Nature, 587, 59
- Caleb, M., Keane, E. F., van Straten, W., et al. 2018, MNRAS, 478, 2046
- Camilo, F., Reynolds, J., Johnston, S., Halpern, J. P., & Ransom, S. M. 2008, ApJ, 679, 681
- Camilo, F., Reynolds, J., Johnston, S., et al. 2007, ApJL, 659, L37
- Chatterjee, S., Law, C. J., Wharton, R. S., et al. 2017, Nature, 541, 58
- Chawla, P., Andersen, B. C., Bhardwaj, M., et al. 2020, ApJL, 896, L41
- Cheng, A. F., & Ruderman, M. A. 1979, ApJ, 229, 348
- CHIME/FRB Collaboration, Andersen, B. C., Bandura, K., et al. 2019, ApJL, 885, L24
- CHIME/FRB Collaboration, Andersen, B. C., Bandura, K. M., et al. 2020, Nature, 587, 54

- Cho, H., Macquart, J.-P., Shannon, R. M., et al. 2020, ApJL, 891, L38
- Connor, L., Sievers, J., & Pen, U.-L. 2016, MNRAS, 458, L19
- Cordes, J. M., & Wasserman, I. 2016, MNRAS, 457, 232
- Dai, S., Hobbs, G., Manchester, R. N., et al. 2015, MNRAS, 449, 3223
- Dai, S., Johnston, S., Weltevrede, P., et al. 2018, MNRAS, 480, 3584
- Dai, S., Lower, M. E., Bailes, M., et al. 2019, ApJL, 874, L14
- Dai, Z. G., Wang, J. S., Wu, X. F., & Huang, Y. F. 2016, ApJ, 829, 27
- Day, C. K., Deller, A. T., Shannon, R. M., et al. 2020, MNRAS, 497, 3335
- Dyks, J., Weltevrede, P., & Ilie, C. 2021, MNRAS, 501, 2156
- Eatough, R. P., Falcke, H., Karuppusamy, R., et al. 2013, Nature, 501, 391
- Fong, W.-f., Dong, Y., Leja, J., et al. 2021, arXiv e-prints, arXiv:2106.11993
- Fonseca, E., Andersen, B. C., Bhardwaj, M., et al. 2020, ApJL, 891, L6
- Fussell, D., Luo, Q., & Melrose, D. B. 2003, MNRAS, 343, 1248
- Gentile, P. A., McLaughlin, M. A., Demorest, P. B., et al. 2018, ApJ, 862, 47

- Gruzinov, A., & Levin, Y. 2019, ApJ, 876, 74
- Heintz, K. E., Prochaska, J. X., Simha, S., et al. 2020, ApJ, 903, 152
- Hilmarsson, G. H., Michilli, D., Spitler, L. G., et al. 2021, ApJL, 908, L10
- Ilie, C. D., Johnston, S., & Weltevrede, P. 2019, MNRAS, 483, 2778
- Israel, G. L., Esposito, P., Rea, N., et al. 2016, MNRAS, 457, 3448
- Jiang, J.-C., Wang, W.-Y., Luo, R., et al. 2020, Research in Astronomy and Astrophysics, 20, 056
- Johnston, S., & Kerr, M. 2018, MNRAS, 474, 4629
- Jones, P. B. 2020, MNRAS, 498, 5003
- Katz, J. I. 2016, ApJ, 826, 226
- —. 2020, MNRAS, arXiv:2006.03468
- Kennett, M., & Melrose, D. 1998, PASA, 15, 211
- Kirsten, F., Snelders, M. P., Jenkins, M., et al. 2021a, Nature Astronomy, 5, 414
- Kirsten, F., Marcote, B., Nimmo, K., et al. 2021b, arXiv e-prints, arXiv:2105.11445
- Kocz, J., Ravi, V., Catha, M., et al. 2019, MNRAS, 489, 919
- Kumar, P., Lu, W., & Bhattacharya, M. 2017, MNRAS, 468, 2726
- Kumar, P., Shannon, R. M., Osłowski, S., et al. 2019, ApJL, 887, L30
- Kumar, P., Shannon, R. M., Flynn, C., et al. 2021, MNRAS, 500, 2525
- Levin, L., Bailes, M., Bates, S. D., et al. 2012, MNRAS, 422, 2489
- Li, Y., & Zhang, B. 2020, ApJL, 899, L6
- Lin, L., Zhang, C. F., Wang, P., et al. 2020, Nature, 587, 63
- Lorimer, D. R., Bailes, M., McLaughlin, M. A., Narkevic, D. J., & Crawford, F. 2007, Science, 318, 777
- Lower, M. E., Shannon, R. M., Johnston, S., & Bailes, M. 2020, ApJL, 896, L37
- Lu, W., Kumar, P., & Narayan, R. 2019, MNRAS, 483, 359
- Lu, W., Kumar, P., & Zhang, B. 2020, MNRAS, 498, 1397
- Luo, Q., & Melrose, D. B. 2001, MNRAS, 325, 187
- Luo, R., Men, Y., Lee, K., et al. 2020a, MNRAS, 494, 665
- Luo, R., Wang, B. J., Men, Y. P., & et al. 2020b, Nature, 586.693
- Macquart, J.-P., Bailes, M., Bhat, N. D. R., et al. 2010, PASA, 27, 272
- Macquart, J. P., Prochaska, J. X., McQuinn, M., et al. 2020, Nature, 581, 391
- Marcote, B., Nimmo, K., Hessels, J. W. T., et al. 2020, Nature, 577, 190
- Margalit, B., Beniamini, P., Sridhar, N., & Metzger, B. D. 2020, ApJL, 899, L27
- 110Masui, K., Lin, H.-H., Sievers, J., et al. 2015, Nature, 528, 52314 Bucciantini, N., & Quataert, E. 2011, MNRAS, 413, 2031 Michilli, D., Seymour, A., Hessels, J. W. T., et al. 2018, Nature, 553, 182 Mottez, F., Zarka, P., & Voisin, G. 2020, A&A, 644, A145 Murase, K., Kashiyama, K., & Mészáros, P. 2016, MNRAS, 461, 1498 Nimmo, K., Hessels, J. W. T., Keimpema, A., et al. 2021, Nature Astronomy, 5, 594 Niu, C.-H., Li, D., Luo, R., et al. 2021, ApJL, 909, L8 Petroff, E., Bailes, M., Barr, E. D., et al. 2015, MNRAS, 447.246 Petroff, E., Burke-Spolaor, S., Keane, E. F., et al. 2017, MNRAS, 469, 4465 Petrova, S. A., & Lyubarskii, Y. E. 2000, A&A, 355, 1168 Pleunis, Z., Good, D. C., Kaspi, V. M., et al. 2021, arXiv e-prints, arXiv:2106.04356 2019, Science, 366, 231 Ravi, V., Shannon, R. M., Bailes, M., et al. 2016, Science, 354, 1249 Ravi, V., Catha, M., D'Addario, L., et al. 2019, Nature, 572, 352 Ravi, V., Law, C. J., Li, D., et al. 2021, arXiv e-prints, arXiv:2106.09710 Sanidas, S., Caleb, M., Driessen, L., et al. 2018, in Pulsar Astrophysics the Next Fifty Years, ed. P. Weltevrede, B. B. P. Perera, L. L. Preston, & S. Sanidas, Vol. 337, 406 - 407Scholz, P., Spitler, L. G., Hessels, J. W. T., et al. 2016, ApJ, 833, 177 Stinebring, D. R. 1982, PhD thesis, Cornell Univ., Ithaca, NY. Tendulkar, S. P., Bassa, C. G., Cordes, J. M., et al. 2017, ApJL, 834, L7 The CHIME/FRB Collaboration, :, Amiri, M., et al. 2021,
- Tong, H., Wang, P. F., Wang, H. G., & Yan, Z. 2021, MNRAS, 502, 1549
- Vedantham, H. K., & Ravi, V. 2019, MNRAS, 485, L78
- von Hoensbroech, A., Lesch, H., & Kunzl, T. 1998, A&A, 336, 209
- Wahl, H. M., McLaughlin, M., Gentile, P. A., et al. 2021, arXiv e-prints, arXiv:2104.05723

- Margalit, B., Berger, E., & Metzger, B. D. 2019, ApJ, 886,
- Metzger, B. D., Berger, E., & Margalit, B. 2017, ApJ, 841,
- Metzger, B. D., Giannios, D., Thompson, T. A.,

- Prochaska, J. X., Macquart, J.-P., McQuinn, M., et al.

- arXiv e-prints, arXiv:2106.04352

9

- Wang, C., Lai, D., & Han, J. 2010, MNRAS, 403, 569
- Wang, F. Y., Wang, Y. Y., Yang, Y.-P., et al. 2020a, ApJ, 891, 72
- Wang, W., Luo, R., Yue, H., et al. 2018, ApJ, 852, 140
- Wang, W., Zhang, B., Chen, X., & Xu, R. 2019, ApJL, 876, L15
- Wang, W.-Y., Xu, R., & Chen, X. 2020b, ApJ, 899, 109
- Yang, Y.-P., & Zhang, B. 2018, ApJ, 868, 31
- Yang, Y.-P., Zhu, J.-P., Zhang, B., & Wu, X.-F. 2020, ApJL, 901, L13

- Zhang, B. 2017, ApJL, 836, L32 $\,$
- -. 2020, Nature, 587, 45
- Zhang, B., & Mészáros, P. 2001, ApJL, 552, L35
- Zhang, C. F., Jiang, J. C., Men, Y. P., et al. 2020, The Astronomer's Telegram, 13699, 1
- Zhu, W., Li, D., Luo, R., et al. 2020, ApJL, 895, L6