Dyson-Schwinger approach to pion-nucleon scattering using time-ordered perturbation theory

B. Blankleider,^{1, a)} J. L. Wray,^{1, b)} and A. N. Kvinikhidze^{2, c)}

¹⁾College of Science and Engineering, Flinders University, Bedford Park, SA 5042, Australia

²⁾A. Razmadze Mathematical Institute, Georgian Academy of Sciences, Merab Aleksidze St. 1, 380093 Tbilisi, Georgia

(Dated: 17 March 2024)

We present a simple description of pion-nucleon (πN) scattering taking into account the full complexity of pion absorption and creation on the nucleon. To do this we solve Dyson-Schwinger equations within the framework of Time-Ordered Perturbation Theory. This enables us to construct partial wave separable πN t matrices that can be useful in models of nuclear processes involving fully dressed nucleons. At the same time, our approach demonstrates features of Quantum Field Theory, like particle dressing, renormalisation, and the use of Dyson-Schwinger equations, in a nonrelativistic context that is maximally close to that of Quantum Mechanics. For this reason, this article may also be of pedagogical interest.

I. INTRODUCTION

From the late 1970's through to the early 1990's, much effort was devoted to modelling the coupled $\pi NN - NN$ system^{1–7}. For practical reasons, almost all these works used the non-relativistic framework of Time-Ordered Perturbation Theory (TOPT) and implemented the so-called onepion approximation (OPA) whereby all states containing two or more pions were neglected. The OPA allowed for the use of Faddeev-like equations for the coupled $\pi NN - NN$ system, but contained an inconsistency in that the nucleons in NN states were only partially dressed⁸. In this respect we note that in the OPA, nucleons in πNN states contain no explicit dressing at all, while the πN input to these equations (consisting of the dressed πNN vertex and a "background" πN t matrix) allows for a fully dressed nucleon in the pole-term. This inconsistency was finally resolved by relaxing the OPA and reformulating the $\pi NN - NN$ equations in terms convolution integrals which resulted in all nucleons in the model (including the nucleons in the πN and NN input to the model) being fully dressed^{9,10}. Unfortunately, no numerical work on the resulting consistent formulation has been carried out so far. Here we would like to make a modest contribution to the future solution of the convolution equations by constructing the πN input to these equations. This input consists of separable πN t matrices that describe πN scattering data, and because all nucleons are fully dressed, necessarily involves the solution of Dyson-Schwinger equations.

In the process of carrying out this work, it became apparent that the constructed πN equations and their solution can also be useful from a pedagogical point of view. In particular, we have in mind that the study of Relativistic Quantum Field Theory (RQFT) forms one of the most difficult challenges in a Physics student's education. Yet some of the most fundamental concepts encountered in RQFT, like particle creation and annihilation, self-energy, renormalization, and associated

equations like the Dyson-Schwinger equations, can be easilv demonstrated in the non-relativistic framework of Time-Ordered Perturbation Theory (TOPT) where little more than a knowledge of standard Quantum Mechanics is needed, and in particular, where the substantial extra machinery of a relativistically covariant approach is completely avoided. The current paper is able to provide just such a demonstration on the example of a simple, yet field-theoretically complete model of pion-nucleon (πN) scattering where phenomenological separable potentials and a phenomenological bare πNN vertex are used to fit experimental πN phase shifts. The equations of the model are conveniently represented in diagrammatic form in Fig. 2 of Sec. IV below, and have their origin in the works that described the coupled $NN - \pi NN$ system using few-body equations^{1,2,4-6}; however, all these works involved the OPA where all states of two or more pions are neglected. Our innovation, therefore, is to implement a complete dressing of all nucleon propagators appearing in the model, a task that involves the numerical solution of the Dyson-Schwinger equations (as represented by Figs. 2 (b), (c), and (d)), and which, in the process, demonstrates some of the main features of RQFT presented in a simple non-relativistic setting. To enhance the pedagogical aspects of this paper, we endeavour to give a more detailed presentation of our work than may normally be expected.

II. PION-NUCLEON MODEL

The pion-nucleon model we consider involves only pion and nucleon degrees of freedom. To take into account that pions can get created and absorbed by the nucleon, we shall use a Hilbert space \mathcal{H} that is a direct sum of subspaces, each consisting of states with a different number of pions, thus

$$\mathscr{H} = \mathscr{H}_N \oplus \mathscr{H}_{\pi N} \oplus \mathscr{H}_{\pi \pi N} \oplus \dots$$
(1)

Each of these subspaces contain free particle states which shall be labelled by the momenta of the particles (to save on notation we suppress spin and isospin labels), thus $|p\rangle \in \mathscr{H}_N$, $|kp\rangle \in \mathscr{H}_{\pi N}$, $|k_1k_2p\rangle \in \mathscr{H}_{\pi\pi N}$, etc., where p is the momentum of the nucleon and k, k_1, k_2, \ldots are pion momenta. This

a)Electronic mail: boris.blankleider@flinders.edu.au

^{b)}Electronic mail: jordan.wray@flinders.edu.au

^{c)}Electronic mail: sasha_kvinikhidze@hotmail.com

multi-pion plus one-nucleon system is then described within a second quantization approach¹¹ where the Hamiltonian *H* is expressed in terms of annihilation and creation operators, $a_{\pi}, a_{\pi}^{\dagger}$ for pions, and a_N, a_N^{\dagger} for nucleons, defined such that

$$|\mathbf{k}\rangle = a_{\pi}^{\dagger}(\mathbf{k})|0\rangle, \qquad |\mathbf{p}\rangle = a_{N}^{\dagger}(\mathbf{p})|0\rangle,$$
(2)

where $|0\rangle$ is the vacuum state, and satisfying the commutation and anti-commutation relations

$$\begin{bmatrix} a_{\pi}(\boldsymbol{k}), a_{\pi}^{\dagger}(\boldsymbol{k}') \end{bmatrix} = \boldsymbol{\delta}(\boldsymbol{k} - \boldsymbol{k}'), \quad \begin{bmatrix} a_{\pi}(\boldsymbol{k}), a_{\pi}(\boldsymbol{k}') \end{bmatrix} = 0, \quad (3a)$$

$$\left\{a_N(\boldsymbol{p}), a_N^{\dagger}(\boldsymbol{p}')\right\} = \boldsymbol{\delta}(\boldsymbol{p} - \boldsymbol{p}'), \ \left\{a_N(\boldsymbol{p}), a_N(\boldsymbol{p}')\right\} = 0. \ (3b)$$

In particular, the free Hamiltonians for pions and nucleons are given by

$$H_0^{\pi} = \int \boldsymbol{\omega}_{\pi}(k) \, a_{\pi}^{\dagger}(\boldsymbol{k}) a_{\pi}(\boldsymbol{k}) \, d\boldsymbol{k} \tag{4a}$$

$$H_0^N = \int (E_N(p) + m_0) a_N^{\dagger}(\boldsymbol{p}) a_N(\boldsymbol{p}) d\boldsymbol{p}$$
(4b)

where

$$\omega_{\pi}(k) = \left(k^2 + m_{\pi}^2\right)^{1/2}, \qquad E_N(p) = \frac{p^2}{2m}, \qquad (5)$$

with m_{π} being the mass of the pion and *m* being the mass of the nucleon. Note that for simplicity of presentation we have used non-relativistic kinematics for the nucleon and relativistic kinematics for the pion (necessitated by the relatively small mass of the pion). Such a "semi-relativistic" choice of kinematics should be sufficiently accurate to describe πN scattering for centre of mass (c.m.) energies below $m + 3m_{\pi}$, being approximately the experimental onset of inelasticity, and will provide a convenient connection to related works using such kinematics^{12,13}.

Because the interactions that we shall use contribute to the physical mass *m* of a nucleon, the rest mass used for the nucleon in Eq. (4b), the so-called *bare* mass m_0 , needs to be chosen appropriately (by contrast, our interactions do not contribute to the physical mass of the pion). We note that the free particle states are eigenstates of the total free Hamiltonian H_0 ,

$$H_0 = H_0^{\pi} + H_0^N, \tag{6}$$

so that

$$H_{0}|\boldsymbol{k}\rangle = \boldsymbol{\omega}_{\pi}(\boldsymbol{k})|\boldsymbol{k}\rangle, \qquad H_{0}|\boldsymbol{p}\rangle = (E_{N}(p) + m_{0})|\boldsymbol{p}\rangle, H_{0}|\boldsymbol{k}_{1}\boldsymbol{k}_{2}\dots,\boldsymbol{p}\rangle = [\boldsymbol{\omega}_{\pi}(k_{1}) + \boldsymbol{\omega}_{\pi}(k_{2}) + \dots + E_{N}(p) + m_{0}]|\boldsymbol{p}\rangle.$$
(7)

The full Hamiltonian is then specified as

$$H = H_0 + H_I \tag{8}$$

where H_I is the interaction Hamiltonian. In this work we shall assume a model interaction Hamiltonian of the form

$$H_{I} = \int J_{N}(\boldsymbol{k}) a_{\pi}^{\dagger}(\boldsymbol{k}) d\boldsymbol{k} + \int J_{N}^{\dagger}(\boldsymbol{k}) a_{\pi}(\boldsymbol{k}) d\boldsymbol{k} \qquad (9)$$

where

$$J_N(\boldsymbol{k}) = \int \delta(\boldsymbol{p} + \boldsymbol{k} - \boldsymbol{p}') \frac{1}{\sqrt{w_{\pi}}} F_0(\boldsymbol{p}, \boldsymbol{p}') a_N^{\dagger}(\boldsymbol{p}) a_N(\boldsymbol{p}') d\boldsymbol{p} d\boldsymbol{p}'$$
(10a)

$$J_{N}^{\dagger}(\boldsymbol{k}) = \int \delta(\boldsymbol{p} + \boldsymbol{k} - \boldsymbol{p}') \frac{1}{\sqrt{w_{\pi}}} \bar{F}_{0}(\boldsymbol{p}', \boldsymbol{p}) a_{N}^{\dagger}(\boldsymbol{p}') a_{N}(\boldsymbol{p}) d\boldsymbol{p} d\boldsymbol{p}'.$$
(10b)

In the above (and below) ω_{π} is to be understood as meaning $\omega_{\pi}(k)$. This interaction Hamiltonian describes the elementary processes $\pi N \leftrightarrow N$ whose amplitude is given by the real function $F_0(\boldsymbol{p}, \boldsymbol{p}') = \bar{F}_0(\boldsymbol{p}', \boldsymbol{p})$, and which we shall refer to as the *bare* πNN vertex. It will be assumed that $F_0(\boldsymbol{p}, \boldsymbol{p}')$ is invariant under rotations and under space inversion, so that angular momentum and parity are conserved in the resulting description of πN scattering.

With the model thus defined, we can now define the Green function G that shall be used to describe pion-nucleon scattering, as

$$\delta\left(\boldsymbol{k}+\boldsymbol{p}-\boldsymbol{k}'-\boldsymbol{p}'\right)G(\boldsymbol{p}',\boldsymbol{k},\boldsymbol{p},\boldsymbol{E}) = \langle \boldsymbol{k}'\,\boldsymbol{p}'|\frac{1}{\boldsymbol{E}^+-\boldsymbol{H}}|\boldsymbol{k}\,\boldsymbol{p}\rangle.$$
(11)

In a similar way we define the single nucleon Green function *g*, also called the *dressed nucleon propagator*, as

$$\delta(\boldsymbol{p}-\boldsymbol{p}')g(\boldsymbol{E},\boldsymbol{p}) = \langle \boldsymbol{p}'|\frac{1}{\boldsymbol{E}^+-\boldsymbol{H}}|\boldsymbol{p}\rangle, \quad (12)$$

the bare nucleon propagtor g_0 as

$$\delta(\boldsymbol{p} - \boldsymbol{p}')g_0(\boldsymbol{E}, \boldsymbol{p}) = \langle \boldsymbol{p}' | \frac{1}{\boldsymbol{E}^+ - H_0} | \boldsymbol{p} \rangle$$
(13)

and the Green function for the process $N \rightarrow \pi N$, \tilde{f} , as

$$\delta(\mathbf{p}' + \mathbf{k}' - \mathbf{p})\tilde{f}(\mathbf{p}', \mathbf{p}, E) = \langle \mathbf{k}' \mathbf{p}' | \frac{1}{E^+ - H} | \mathbf{p} \rangle.$$
(14)

To help evaluate these Green functions, it is useful to note the commutation relations

$$a_{\pi}(\boldsymbol{k}), H_0] = w_{\pi}(k) a_{\pi}(\boldsymbol{k}), \qquad (15a)$$

$$[a_{\pi}(\boldsymbol{k}), H_{I}] = J_{N}(\boldsymbol{k}), \qquad (15b)$$

which follow from Eqs. (3), (4) and (9). In a similar way it follows that

$$J_N(\boldsymbol{k})|\boldsymbol{p}'\rangle = \frac{1}{\sqrt{w_{\pi}}}F_0(\boldsymbol{p},\boldsymbol{p}')|\boldsymbol{p}\rangle,$$
 (16a)

$$\langle \boldsymbol{p}' | J_N^{\dagger}(\boldsymbol{k}) = \langle \boldsymbol{p} | \frac{1}{\sqrt{w_{\pi}}} \bar{F}_0(\boldsymbol{p}', \boldsymbol{p}),$$
 (16b)

where p + k = p'. Thus

$$H_{I}|\boldsymbol{p}'\rangle = \int \delta(\boldsymbol{p}+\boldsymbol{k}-\boldsymbol{p}')\frac{1}{\sqrt{\omega_{\pi}}}F_{0}(\boldsymbol{p},\boldsymbol{p}')|\boldsymbol{k}\boldsymbol{p}\rangle d\boldsymbol{k}d\boldsymbol{p} \quad (17a)$$
$$\langle \boldsymbol{p}'|H_{I} = \int \delta(\boldsymbol{p}+\boldsymbol{k}-\boldsymbol{p}')\langle \boldsymbol{k}\boldsymbol{p}|\frac{1}{\sqrt{\omega_{\pi}}}\bar{F}_{0}(\boldsymbol{p}',\boldsymbol{p})d\boldsymbol{k}d\boldsymbol{p}. \quad (17b)$$

III. TIME-ORDERED PERTURBATION THEORY

Despite the relative simplicity of the quantum field theoretic pion-nucleon model introduced above, there is no known way to calculate any of the Green functions of Eqs. (11), (12), or (14) exactly. We therefore follow the usual path taken in both quantum mechanics and in quantum field theory, and introduce a perturbation expansion. In our case this means expanding the Green function operator $1/(E^+ - H)$ into a series around the free Green function operator $1/(E^+ - H_0)$:

$$\frac{1}{E^{+}-H} = \frac{1}{E^{+}-H_{0}} + \frac{1}{E^{+}-H_{0}}H_{I}\frac{1}{E^{+}-H_{0}} + \frac{1}{E^{+}-H_{0}}H_{I}\frac{1}{E^{+}-H_{0}}H_{I}\frac{1}{E^{+}-H_{0}} + \dots$$
(18)

This expansion defines *time-ordered perturbation theory* (TOPT), and has the feature that momentum matrix elements of each term of the expansion can be represented graphically by a "perturbation diagram". For example, if one evaluates this expansion for the matrix element defining the dressed nucleon propagator g(E) of Eq. (12), one obtains a series whose graphical representation is given in Fig. 1. The diagrammatic rules that relate these diagrams to mathematical expressions can be found by evaluating the momentum matrix elements of just the first three terms of Eq. (18). With the help of Eqs. (17) one obtains

$$\delta(\boldsymbol{p}-\boldsymbol{p}')g(\boldsymbol{E},\boldsymbol{p}) = \langle \boldsymbol{p}' | \frac{1}{E^{+}-H_{0}} | \boldsymbol{p} \rangle + \langle \boldsymbol{p}' | \frac{1}{E^{+}-H_{0}} H_{I} \frac{1}{E^{+}-H_{0}} | \boldsymbol{p} \rangle + \langle \boldsymbol{p}' | \frac{1}{E^{+}-H_{0}} H_{I} \frac{1}{E^{+}-H_{0}} H_{I} \frac{1}{E^{+}-H_{0}} | \boldsymbol{p} \rangle + \dots$$

$$= \delta(\boldsymbol{p}-\boldsymbol{p}')g_{0}(\boldsymbol{E}-\boldsymbol{E}_{p}) + 0 + \delta(\boldsymbol{p}-\boldsymbol{p}')g_{0}(\boldsymbol{E},\boldsymbol{p}') \int \frac{\frac{1}{\sqrt{\omega_{\pi}}} \bar{F}_{0}(\boldsymbol{p}',\boldsymbol{p}'') \frac{1}{\sqrt{\omega_{\pi}}} F_{0}(\boldsymbol{p}'',\boldsymbol{p})}{E^{+}-E_{N}(\boldsymbol{p}'') - m_{0} - \omega_{\pi}(\boldsymbol{k})} d\boldsymbol{k} g_{0}(\boldsymbol{E},\boldsymbol{p}) + \dots$$
(19)

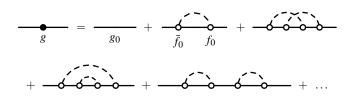


FIG. 1. Graphical representation of the perturbation expansion of the dressed nucleon propagator g. The corresponding mathematical expression is given in Eq. (20).

where p'' = p - k, so that

$$g(E, \mathbf{p}) = g_0(E, \mathbf{p}) + g_0(E, \mathbf{p}) \int \bar{f}_0(\mathbf{p}, \mathbf{k}\mathbf{p}'') \\ \times \frac{1}{E^+ - E_N(p'') - m_0 - \omega_\pi(k)} f_0(\mathbf{k}\mathbf{p}'', \mathbf{p}) g_0(E, \mathbf{p}) d\mathbf{k} + \dots$$
(20)

where

$$f_0(\boldsymbol{k}\boldsymbol{p}'',\boldsymbol{p}) = \frac{1}{\sqrt{\omega_{\pi}}} F_0(\boldsymbol{p}'',\boldsymbol{p}), \qquad (21a)$$

$$\bar{f}_0(\boldsymbol{k}\boldsymbol{p},\boldsymbol{p}'') = \frac{1}{\sqrt{\omega_{\pi}}}\bar{F}_0(\boldsymbol{p},\boldsymbol{p}''). \tag{21b}$$

Comparing Fig. 1 and Eq. (20), it is evident that a solitary solid line corresponds to the bare nucleon propagator g_0 , every open-circle $N \to \pi N \ (\pi N \to N)$ vertex in Fig. 1 corresponds to the bare vertex function $f_0 \ (\bar{f_0})$ defined in Eqs. (21), every

intermediate state of solid (nucleon) and dashed (pion) lines corresponds to a propagator whose mathematical expression is given by the appropriate matrix elements of $1/(E^+ - H_0)$, and every closed loop corresponds to an integral over the pion momentum.

IV. PION-NUCLEON EQUATIONS

As the Green function G(p', k, p, E) describing πN scattering can be equated to a complete sum of perturbation diagrams, this provides the opportunity to rearrange this sum so as to express it completely in terms of useful quantities like potentials, t matrices, and other Green functions, thereby generating scattering equations of a similar nature to those found in Quantum Mechanics (e.g. the Lippmann-Schwinger equation). Such a rearrangement leads to a set of coupled equations for πN scattering illustrated in Fig. 2. First derived by Mizutani and Koltun using Feshbach projection operators¹, these equations were later derived in the same context of TOPT as used here⁴ and also in the context of RQFT¹⁴. Here we shall give a brief derivation following the arguments used in Ref.⁴.

We start by writing the Green function G(p', k, p, E) in operator form as

$$G(E) = G_0(E) + G_0(E)t(E)G_0(E)$$
(22)

where $G_0(E)$ is the "dressed πN propagator" consisting of all the disconnected diagrams of G(E), and t(E) is the $\pi N \to \pi N$ t matrix which is defined by this equation. Note that each quantity in Eq. (22) is an operator acting in subspace $\mathscr{H}_{\pi N}$,

$$(a) \quad \underbrace{f}_{t} = \underbrace{f}_{g} \quad \underbrace{f}_{f} + \underbrace{f}_{t^{(1)}} \\ (b) \quad \underbrace{f}_{t^{(1)}} = \underbrace{f}_{v} + \underbrace{f}_{v} \quad \underbrace{f}_{g} \quad \underbrace{f}_{g$$

FIG. 2. Illustration of the πN scattering equations: (a) The πN t matrix expressed by Eq. (24), (b) the "background" πN t matrix as given by Eq. (25a), (c) the dressed πNN vertex as given by Eq. (26a), and (d) the dressed nucleon propagator as given by Eq. (27) whose self-energy term Σ is expressed as in Eq. (28a).

with G(E) being specifically defined such that

$$\langle \mathbf{k}' \mathbf{p}' | G(E) | \mathbf{k} \mathbf{p} \rangle = \langle \mathbf{k}' \mathbf{p}' | \frac{1}{E^+ - H} | \mathbf{k} \mathbf{p} \rangle.$$
 (23)

It is evident that the term $G_0(E)t(E)G_0(E)$ in Eq. (22) consists of all possible *connected* $\pi N \to \pi N$ diagrams and that t(E) consists of the same diagrams but with no attached initial- and final-state πN propagators, colloquially referred to as diagrams with "chopped legs".

Further progress can be made by defining a "background" πN t matrix $t^{(1)}(E)$ as the sum of all diagrams of t(E) that have one or more pions in every intermediate state, as one can then write

$$t(E) = f(E)g(E)\bar{f}(E) + t^{(1)}(E)$$
(24)

where f(E) ($\overline{f}(E)$) is the "dressed vertex" consisting of all possible $N \to \pi N$ ($\pi N \to N$) chopped-leg diagrams with at least one pion in every intermediate state. Similarly, one can define t matrix $t^{(2)}(E)$ as the sum of all diagrams of t(E) that have two or more pions in every intermediate state, in which case we can write Lippmann-Schwinger-like equations

$$t^{(1)}(E) = v(E) + v(E)G_0(E)t^{(1)}(E),$$
(25a)

$$= v(E) + t^{(1)}G_0(E)v(E)$$
 (25b)

where $v(E) \equiv t^{(2)}(E)$ plays the role of a $\pi N \to \pi N$ potential. Using a similar argument, one can obtain the equations

$$f(E) = f_0(E) + t^{(1)}(E)G_0(E)f_0(E), \qquad (26a)$$

$$\bar{f}(E) = \bar{f}_0(E) + \bar{f}_0(E)G_0(E)t^{(1)}(E),$$
 (26b)

where $f_0(E) \equiv f^{(2)}(E)$ ($\bar{f}_0(E) \equiv \bar{f}^{(2)}(E)$) is the "bare vertex" consisting of all possible $N \to \pi N$ ($\pi N \to N$) chopped-leg

diagrams with at least two pions in every intermediate state. Finally, one can similarly write

$$g(E) = g_0(E) + g_0(E)\Sigma(E)g(E)$$
(27)

where

$$\Sigma(E) = \bar{f}_0(E)G_0(E)f(E), \qquad (28a)$$

$$= \bar{f}(E)G_0(E)f_0(E),$$
 (28b)

is the nucleon "self-energy" or "dressing" term consisting of all diagrams of g(E) with at least one pion in every intermediate state, but with chopped legs. The set of equations consisting of Eqs. (24)-(28) are illustrated in Fig. 2, and provide an exact and useful way of expressing the πN t matrix t(E).

In the context of RQFT, Eq. (27) (illustrated in Fig. 2(d)) is known as the Dyson equation, while the coupled set of equations Eq. (25a), Eq. (26a), and Eq. (27), illustrated in Fig. 2(b)-(d), are known as the Dyson-Schwinger (DS) equations, and that is how we shall refer to the TOPT versions of these equations here. A feature of the Dyson equation is the fact that the dressed nucleon propagator g is expressed in terms of the self-energy term Σ which itself is expressed in terms of g via the πN propagator $G_0(E)$. Such self-referencing also occurs for the background t matrix $t^{(1)}$ and the dressed vertex f in the DS equations, a feature that makes these equations embody a lot of physics even in the case where the bare vertex f_0 and background potential v are modelled phenomenologically, as will be the case in the next section.

V. SOLVING THE DYSON-SCHWINGER EQUATIONS

Here we shall follow an often used procedure where the bare πNN vertex f_0 and the "background" πN potential v are modelled by energy-independent parametrized phenomenological functions; however, unlike in all such previous models^{1,2,4–6,13}, we shall not be using the approximation where the exact πN propagator $G_0(E, k, p)$, defined as

$$\delta(\mathbf{k}'-\mathbf{k})\delta(\mathbf{p}'-\mathbf{p})G_0(E,\mathbf{k},\mathbf{p}) = \langle \mathbf{k}'\mathbf{p}'|\frac{1}{E^+-H}|\mathbf{k}\mathbf{p}\rangle_{disc},$$
(29)

is modelled by the pole term $1/[E^+ - E_N(p) - m - \omega_{\pi}(k)]$; rather, we shall retain its full exact form, which in the model specified by the Hamiltonian of Eqs. (4) and Eq. (9), is given by

$$G_0(E, \boldsymbol{k}, \boldsymbol{p}) = g[E - E_N(p) - \boldsymbol{\omega}_{\pi}(k)].$$
(30)

As mentioned above, it is this exact form for G_0 which gives the DS equations the property of retaining a rich amount of physics despite what may be lost by taking phenomenological forms for f_0 and v.

A. Partial wave equations

It is convenient to solve the Dyson-Schwinger set of equations, given in operator form in Eqs. (25) - (28), in the centre of mass (c.m.) of the πN system, so that k + p = k' + p' = 0, in which case Eq. (30) can be expressed as

$$G_0(E, \mathbf{k}) = g(E - \omega_k) \tag{31}$$

where

$$\boldsymbol{\omega}_k = E_N(k) + \boldsymbol{\omega}_{\pi}(k). \tag{32}$$

In order to reduce the dimension of these equations from 3 to 1, we shall work in the partial wave representation using the basis states

$$|lsjt,m_{j}m_{t},k\rangle = \sum_{\substack{m_{l_{1}}m_{l_{2}}\\m_{l}m_{s}}} (lm_{l}sm_{s}|jm_{j})(t_{1}m_{t_{1}}t_{2}m_{t_{2}}|tm_{t})$$
$$\times \int d\hat{k} Y_{lm_{l}}(\hat{k}) |t_{1}m_{t_{1}}t_{2}m_{t_{2}},k\rangle$$
(33)

where $t_1 = 1$ is the isospin of the pion, $t_2 = 1/2$ is the isospin of the nucleon, s = 1/2 is the spin of the nucleon, l specifies the πN relative orbital angular momentum, t is the total isospin, and j is the total angular momentum. By construction, the model Hamiltonian of Eq. (8) is invariant under rotations, which implies that all matrix elements using the above partial wave basis states will not depend on the magnetic quantum numbers m_i and m_t . Similarly, the model Hamiltonian is chosen to be invariant under space inversion, thus ensuring parity is conserved in our model which in turn, leads to πN partial wave matrix elements that preserve the value of *l*. We shall refer to the partial wave specified by the quantum numbers $\{l jt\}$ using the usual (for πN scattering) spectroscopic notation of the form " $L_{(2t)(2j)}$ ". Because the nucleon has quantum numbers t = j = 1/2 and the pion has intrinsic parity of -1, it follows that the first term on the right hand side (RHS) of Eq. (24), the so-called nucleon pole *term*, contributes only in the P_{11} partial wave. Likewise, the background πN t matrix $t^{(1)}$ appearing in the expression for the dressed πNN vertices of Eqs. (26) is the one in the P_{11} partial wave. Thus, restricting the discussion to πN scattering in the P_{11} partial wave, we can write the numerical form of the partial wave equations corresponding to Fig. 2 as

$$t(k',k,E) = f(k,E)g(E)\bar{f}(k,E) + t^{(1)}(k',k,E)$$
(34a)

$$t^{(1)}(k',k,E) = v(k',k) + \int_0^\infty dq \, q^2 \, v(k',q) g(E - \omega_q) t^{(1)}(q,k,E)$$
(34b)

$$f(k,E) = f_0(k) + \int_0^\infty dq \, q^2 t^{(1)}(k,q,E)g(E - \omega_q)f_0(q)$$
(34c)

$$g(E) = \frac{1}{E^+ - m_0 - \Sigma(E)}$$
 (34d)

$$\Sigma(E) = \int_0^\infty dq \, q^2 f_0(q) g(E - \omega_q) f(q, E)$$
(34e)

where partial wave labels have been omitted to save on notation. For scattering in partial waves other than P_{11} , essentially the same equations would apply, the only differences being that the pole term in Eq. (34a) would not appear, and one would need to distinguish the $t^{(1)}$ appearing in Eq. (34a) from the P_{11} partial wave $t^{(1)}$ appearing in Eq. (34c).

In order to help solve these equations numerically, it is useful to know the analytic structure of the dressed nucleon propagator g(E). As a basic requirement of the theory, g(E) must have a pole at the physical nucleon mass m. To ensure this, the bare mass is set to the value $m_0 = m - \Sigma(m)$ so that

$$g(E) = \frac{1}{E^+ - m - \Sigma(E) + \Sigma(m)}$$
(35)

and therefore

$$g(E) \mathop{\sim}_{E \to m} \frac{Z}{E^+ - m} \tag{36}$$

where Z is the wave function renormalization constant given by

$$Z = \frac{1}{1 - \Sigma'(m)} \tag{37}$$

where the prime indicates a derivative with respect to *E*. To evaluate $\Sigma'(m)$, one can use the identity

$$\Sigma'(E) = \int_0^\infty dq \, q^2 \, \bar{f}(q, E) g'(E - \omega_q) f(q, E). \tag{38}$$

which can be easily proved using the operator form of Eqs. (34).

Besides a nucleon pole, it can be shown that g(E) also contains a cut starting at $E = m + m_{\pi}$ and extending to $+\infty$, and that this analytic structure implies the following "dispersion relation"⁹

$$g(E) = \frac{Z}{E^+ - m} - \frac{1}{\pi} \int_{m+m_{\pi}}^{\infty} \frac{\mathrm{Im}g(\omega)}{E^+ - \omega} d\omega.$$
(39)

As we shall see, this relationship between g(E) and its imaginary part will prove very useful in the numerical solution of the DS equations. This expression for g(E) is also convenient for the evaluation of Eq. (38) as

$$g'(E) = -\frac{Z}{(E^+ - m)^2} + \frac{1}{\pi} \int_{m+m_\pi}^{\infty} \frac{\operatorname{Im}g(\omega)}{(E^+ - \omega)^2} d\omega.$$
(40)

B. Separable potential model

To keep this model as simple as possible, we choose a separable form for the partial wave potential *v*:

$$v(k',k) = h(k') \lambda h(k), \qquad (41)$$

where h(k) is a phenomenological form factor and λ specifies the sign of the potential (for the P_{11} partial wave under consideration here, $\lambda = -1$). In this case Eq. (34b) can be solved algebraically, giving also a separable form for the background πN t matrix:

$$t^{(1)}(k',k,E) = h(k') \tau(E) h(k)$$
(42)

where

$$\tau(E) = \left[1 - \lambda \int_0^\infty dq \, q^2 h(q) g(E - \omega_q) h(q)\right]^{-1} \lambda. \quad (43)$$

Defining the four dressing terms

$$\Sigma_{ij}(E) = \int_0^\infty dq \, q^2 \, \phi_i(q) g(E - \omega_q) \phi_j(q), \qquad (i, j = 1, 2)$$
(44)

where $\phi_1(q) \equiv f_0(q)$ and $\phi_2(q) \equiv h(q)$, the DS equations can be conveniently expressed as the set of three equations

$$g(E) = \frac{1}{E^+ - m - \Sigma(E) + \Sigma(m)}$$
(45a)

$$\Sigma(E) = \Sigma_{11}(E) + \Sigma_{12}(E)\tau(E)\Sigma_{21}(E)$$
 (45b)

$$\tau(E) = [1 - \lambda \Sigma_{22}(E)]^{-1} \lambda, \qquad (45c)$$

which determine the dressed nucleon propagator g(E), together with the additional two equations

$$t(k',k,E) = f(k,E)g(E)\bar{f}(k,E) + h(k')\tau(E)h(k)$$
 (46a)

$$f(k,E) = f_0(k) + h(k)\tau(E)\Sigma_{21}(E),$$
 (46b)

that determine the consequent dressed πNN vertex f and πN t matrix t.

C. Numerical Procedure

In our approach, modelling πN scattering with Eqs. (34) begins by choosing parametrized analytic functions for the form factors $f_0(k)$ and h(k). These form factors need to fulfil the requirement of providing a momentum cutoff that ensures finite values for the integrals defining the Σ functions of Eq. (44), and they must behave linearly with k in the limit of low momenta in order to be consistent with the l = 1 nature of a P_{11} partial wave amplitude. We shall follow a previous work where separable potentials were used to model πN scattering, and choose the following analytic forms¹³

$$f_0(k) = \frac{kC_0}{\sqrt{\omega_\pi(k)}} \frac{1}{(k^2 + \Lambda^2)^{n_0}},$$
(47a)

$$h(k) = \frac{kC_1}{\sqrt{\omega_{\pi}(k)}} \left[\frac{1}{(k^2 + \beta_1^2)^{n_1}} + \frac{C_2 k^{2n_2}}{(k^2 + \beta_2^2)^{n_3}} \right], \quad (47b)$$

where $C_0, C_1, C_2, \beta_1, \beta_2, \Lambda$ are free parameters, and the powers n_0, n_1, n_2, n_3 are integers that can be chosen to change the functional form of the form factors.

For any given set of parameters, the first task is to solve the DS equations in the form of Eqs. (45) for the dressed nucleon propagator g(E). We do this by following an iterative procedure where an approximation to g(E) is used in Eq. (44) to calculate all the functions $\Sigma_{ij}(E)$, which are then used to calculate a new (and hopefully more accurate) version of g(E)

using Eqs. (45). The process is repeated until convergence for g(E) is achieved. By construction, the resulting propagator g(E) satisfied the DS equations and can be then used to generate the dressed vertex f and the πN t matrix t using Eqs. (46).

1. Technical Aspects

To carry out the integral in Eq. (44) numerically, we use Gaussian quadratures, and to avoid the singularity coming from the pole of g(E), we rotate the integration contour from the positive real axis, into the 4th quadrant of the complex q plane. However, a practical problem remains in carrying out these integrals because in order to generate a propagator g(E) at any iteration, one needs to know the previous iteration's propagators $g(E - \omega_{q_i})$ for each of the rotated quadrature points q_i . Thus the number of energies at which one needs to know g quickly escalates as the iteration proceeds. To get around this problem, we make use of the fact that the dressed nucleon propagator g(E), at each step of the iteration, satisfies the dispersion relation of Eq. (39). This allows us to evaluate Eq. (44) as

$$\Sigma_{ij}(E) = \int_0^\infty dq \, q^2 \, \frac{Z\phi_i(q)\phi_j(q)}{E^+ - \omega_q - m} - \frac{1}{\pi} \int_{m+m_\pi}^\infty \operatorname{Im}_g(\omega) \int_0^\infty dq \, q^2 \, \frac{\phi_i(q)\phi_j(q)}{E^+ - \omega_q - \omega} d\omega \qquad (48)$$

which requires knowledge of g(E) only at a number of fixed values of *E* corresponding to the Gaussian integration points ω_i used to evaluate the ω integral in Eq. (48). The iterative process thus proceeds according to the following steps:

1. For any given set of form factor parameters, begin the iteration by generating the "non-Dyson" dressed nucleon propagator $g^{(0)}(E)$ defined by Eqs. (45) but where the nucleon in the πN propagator used in the dressing terms Σ_{ij} , is not explicitly dressed; that is, by using

$$\Sigma_{ij}(E) \to \int_0^\infty dq \, q^2 \, \frac{\phi_i(q)\phi_j(q)}{E^+ - \omega_q - m}.\tag{49}$$

It is just this $g^{(0)}(E)$ that has been used in previous works^{13,15} to model πN scattering.

- 2. Having constructed the "zero'th iteration" of g(E) as above, we now use this g in Eq. (48) to generate new dressing terms $\sum_{ij}(E)$.
- 3. Using these newly constructed $\sum_{ij}(E)$'s in Eqs. (45) generates the next iteration of the dressed nucleon propagator g(E).

D. Numerical Results

After constructing the dressed nucleon propagator g(E) as prescribed by the 3 steps outlined above, we now repeat steps 2 and 3 over and over, thus generating successive iterations of g(E), denoted as $g^{(1)}(E), g^{(2)}(E), g^{(3)}(E), \dots$

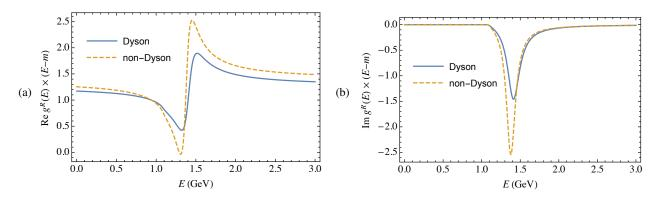


FIG. 3. (a) Real and (b) imaginary parts of $g^R(E)(E-m)$ where $g^R(E) = g(E)/Z$ is the renormalised dressed nucleon propagator. The solid curves are for the Dyson propagator (resulting from the solution of the DS equations), while the dashed curves are for the non-Dyson propagator (resulting from the use of the one-pion-approximation).

TABLE I. Parameters of four fits (labelled as models *M*9, *M*8, *M*7, and *M*6) to the $P_{11} \pi N$ phase shifts through the solution of the Dyson-Schwinger equations of Eqs. (34). The first 9 parameters refer to the form factors of Eq. (47) while m_0 is the bare nucleon mass and Z is the nucleon wave function renormalisation constant.

Potential	<i>n</i> ₀	<i>n</i> ₂	n ₃	$\begin{array}{c} \Lambda \\ (fm^{-1}) \end{array}$	$egin{array}{c} eta_1 \ (\mathrm{fm}^{-1}) \end{array}$	$egin{array}{c} eta_2 \ (\mathrm{fm}^{-1}) \end{array}$	C_0	<i>C</i> ₁	<i>C</i> ₂	$m_0 \ (\mathrm{fm}^{-1})$	Ζ
M9	1	2	3	1.71991	1.14162	1.88154	0.64225	0.23808	8.9632	5.00289	0.90054
M8	1	2	3	2.72329	1.26878	1.78328	1.1778	0.32923	6.2150	5.33579	0.79369
M7	1	2	3	4.04994	1.4176	1.77246	1.7827	0.42271	4.8618	5.69286	0.69481
<i>M</i> 6	1	2	3	10.8023	1.62718	1.8684	4.7174	0.58264	3.5638	6.29540	0.60027

until the values of $g^{(r)}(E)$ converge according to the criterion $|[g^{(r)}(\omega_i) - g^{(r-1)}(\omega_i)]/g^{(r)}(\omega_i)| < \varepsilon$ for all ω integration points ω_i , where ε is some chosen tolerance value. We have found that the iterated dressed propagators $g^{(r)}(E)$ converge for all considered models using a convergence tolerance of $\varepsilon = 10^{-4}$, and that correspondingly, the resulting numerical values of the converged g(E) functions are stable to at least 5 significant figures with respect to variations in the number of quadrature points used for all integrals, and in the contour rotation angle used for all the *q* momentum integrals.

With the Dyson-Schwinger equations of Eqs. (34) solved in this way, it is interesting to compare the resulting fully dressed "Dyson" nucleon propagator g(E) with the "non-Dyson" one where the coupled equations of Fig. 2 are solved in the "onepion approximation" where nucleon dressing in πN states is neglected. We present this comparison in Fig. 3 for the case where the parameters of the input bare πNN vertex and background πN potential are those of model M1 in Ref.¹³. For ease of comparison, we have plotted the corresponding real and imaginary values of (E - m)g(E)/Z, being the renormalised nucleon propagators with the nucleon pole term factored out. As can be seen, there is a substantial difference between the two propagators, suggesting the importance of retaining nucleon dressing in πN states.

To obtain a variety of models of nucleon dressing, we have carried out fits to the WI08 $P_{11} \pi N$ phase shifts¹⁶ (for pion laboratory energies up to 390 MeV) by using the functional forms of Eqs. (47) for a number of choices of the integers n_0 - n_3 , and for a range of cutoff values Λ for the bare πNN vertex

function $f_0(k)$. Each such fit was constrained to reproduce the πNN coupling constant $f_{\pi NN}^2 = 0.079$ in the way described in Ref.¹³ The parameters of four such fits are given in Table I with the corresponding values of (E - m)g(E)/Z plotted in Fig. 4. Unsurprisingly, the large number of parameters in this model allows one to fit πN data equally well for a wide range of cutoff parameters Λ . Although this flexibility of the model can be viewed as one of its weaknesses, it does allow one to accommodate the wide variety of πNN vertex cutoffs, in the range $300 < \Lambda < 2200$ MeV, used in the literature^{17–27}.

Finally we show that Eqs. (34), which use the fully dressed Dyson propagators, are able to be used to fit all *s* - and *p*wave πN phase shifts for pion lab kinetic energies in the range $0 < T_{lab} < 390$ MeV. To demonstrate this explicitly, we have chosen the *M*7 model of Table I whose cutoff parameter is $\Lambda =$ 800 MeV, a value suggested by an investigation of Quantum Chromodynamic sum rules²⁸. For the non-*P*₁₁ partial wave πN potentials, we use the separable forms of Thomas¹² whose form factors are parametrised as

$$h(k) = \frac{S_1}{\alpha_1^2 + k^2} + \frac{S_2}{\alpha_2^2 + k^2},$$
 (50a)

for s-waves and

$$h(k) = \frac{S_1 k}{(\alpha_1^2 + k^2)^2} + \frac{S_2 k^3}{(\alpha_2^2 + k^2)^2},$$
 (50b)

for *p*-waves. These form factors were used by Thomas to describe pion-deuteron scattering in a calculation using semi-relativistic kinematics.¹²

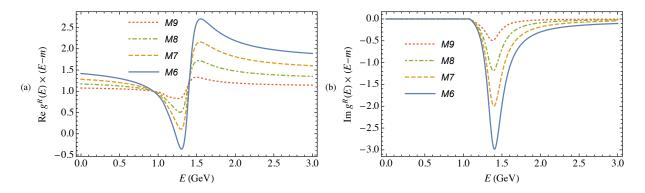


FIG. 4. (a) Real and (b) imaginary parts of $g^{R}(E)(E-m)$ where $g^{R}(E)$ is the renormalized dressed Dyson nucleon propagator, for the four models specified in Table I.

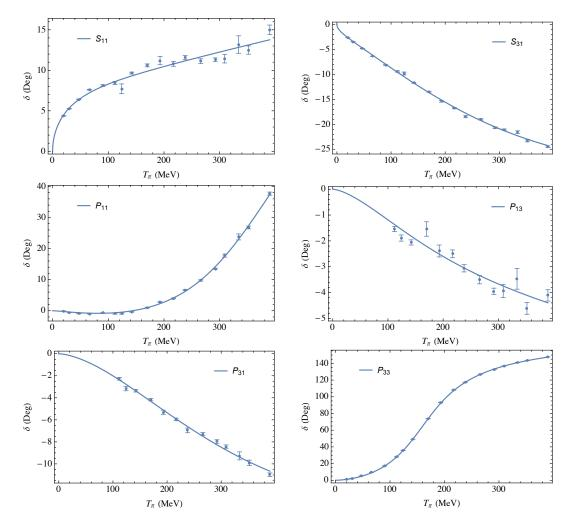


FIG. 5. Fits to the *s* - and *p*-wave πN phase shifts resulting from the solution of the DS equations, Eqs. (34), where the dressed Dyson nucleon propagator g(E) corresponds to the *M*7 model of Table I. The P_{11} phase shift fit is the one using the *M*7 model, while all non- P_{11} phase shifts fits are specified by the separable form factor of Eq. (50) with corresponding parameters given in Table II.

Our partial wave phase shift fits using the M7 model for the Dyson propagator g(E) are shown in Fig. 5 with the corresponding parameters listed (under the rows labelled M7) in Table II. Equally good fits to all the phase shifts can be obtained using the other models for g(E) (M9, M8 and M6) with the corresponding parameters being given in Table I for the P_{11} and Table II for the other partial waves.

In summary, we have presented a simple but fieldtheoretically complete model of πN scattering that demonstrates a number of basic features of RQFT such as particle absorption and creation, self-energy, renormalization, and the use of Dyson-Schwinger equations, but without the inherent complexity of a relativistically covariant approach. To do this we used the non-relativistic framework of TOPT, and exploited the simplicity of separable potentials to demonstrate how the DS equations can be solved in order to describe experimental data. It is worth noting that the model presented, together with the resulting fits to πN phase shifts as recorded in Fig. 5 and Tables I and II, can be of direct practical use in models of pion-multi-nucleon systems, such as the convolution model of the πNN system^{9,10}, where a complete dressing of all nucleons is required.

TABLE II. Parameters of fits to the *s* - and *p*-wave πN phase shifts (other than P_{11}) for each of the four models (*M*9, *M*8, *M*7, and *M*6) for the dressed Dyson nucleon propagator g(E) used in the coupled πN equations of Eqs. (34). The parameters refer to the form factors of Eqs. (50). The *s*-wave strengths are in fm⁻¹, for *p*-waves S_2 is dimensionless and S_1 is in fm⁻¹.

πN Partial wave	λ	P ₁₁ model	S_1	$\begin{array}{c} \alpha_1 \\ (fm^{-1}) \end{array}$	<i>S</i> ₂	$\alpha_2 \ (\mathrm{fm}^{-1})$
<i>S</i> ₁₁	-1	M9 M8 M7 M6	$-11.557 \\ -11.715 \\ -11.818 \\ -12.046$	10.057 9.9173 9.7449 9.6221	$\begin{array}{r} -0.12483 \\ -0.13350 \\ -0.14334 \\ -0.15518 \end{array}$	$\begin{array}{c} 0.85466\\ 0.85973\\ 0.86536\\ 0.87236\end{array}$
<i>S</i> ₃₁	+1	M9 M8 M7 M6	3.8017 4.2003 4.7214 5.4998	$\begin{array}{c} 1.9930 \\ 2.0120 \\ 2.0350 \\ 2.0668 \end{array}$	-1.0897 -1.1815 -1.3090 -1.5227	1.3266 1.3292 1.3365 1.3574
P ₃₁	+1	M9 M8 M7 M6	9.5578 10.339 11.250 12.370	2.5488 2.5549 2.5620 2.5704		
P ₁₃	+1	M9 M8 M7 M6	3.6208 3.5755 3.5051 3.3855	1.8244 1.8022 1.7801 1.7492	1.5209 1.4249 1.3111 1.1932	3.2380 3.0757 2.9082 2.7126
P ₃₃	-1	M9 M8 M7 M6	$\begin{array}{c} 0.74876 \\ 0.80133 \\ 0.86060 \\ 0.93047 \end{array}$	1.7551 1.7535 1.7519 1.7501	1.2295 1.2212 1.2126 1.2041	4.9512 4.8276 4.7019 4.5665

ACKNOWLEDGMENTS

A.N.K. was supported by the Georgian Shota Rustaveli National Science Foundation (Grant No. FR17-354).

- ¹T. Mizutani and D. S. Koltun, Annals Phys. 109, 1 (1977).
- ²Y. Avishai and T. Mizutani, Nucl. Phys. A326, 352 (1979); Nucl. Phys. A338, 377 (1980); Nucl. Phys. A352, 399 (1981).
- ³A. W. Thomas and A. S. Rinat, Phys. Rev. C 20, 216 (1979).
- ⁴I. R. Afnan and B. Blankleider, Phys. Rev. C 22, 1638 (1980); Phys. Lett. **B93**, 367 (1980).
- ⁵B. Blankleider and I. R. Afnan, Phys. Rev. C 24, 1572 (1981); I. R. Afnan and B. Blankleider, Phys. Rev. C 32, 2006 (1985).
- ⁶A. S. Rinat and Y. Starkand, Nucl. Phys. **A397**, 381 (1983).
- ⁷T. Mizutani, B. Saghai, C. Fayard, and G. H. Lamot, Phys. Rev. C 35, 667 (1987);
 G. H. Lamot, J. L. Perrot, C. Fayard, and T. Mizutani, Phys. Rev. C 35, 239 (1987);
 T. Mizutani, C. Fayard, G. H. Lamot, and B. Saghai, Phys. Rev. C 40, 2763 (1989);
 C. Fayard, G. H. Lamot, T. Mizutani, and B. Saghai, Phys. Rev. C 46, 118 (1992).
- ⁸P. U. Sauer, M. Sawicki, and S. Furui, Prog. Theor. Phys. 74, 1290 (1985).
- ⁹A. N. Kvinikhidze and B. Blankleider, Phys. Lett. **B307**, 7 (1993); Phys. Rev. C 48, 25 (1993).
- ¹⁰B. Blankleider and A. N. Kvinikhidze, Few Body Syst. Suppl. 7, 294 (1994), nucl-th/9402011.
- ¹¹A. L. Fetter and J. D. Walecka, *Quantum Theory of Many-Particle Systems* (Dover Publications, 2003).
- ¹²A. W. Thomas, Nucl. Phys. **A258**, 417 (1976).
- ¹³R. J. McLeod and I. R. Afnan, Phys. Rev. C 32, 222 (1985).
- ¹⁴T. Mizutani, C. Fayard, G. Lamot, and R. Nahabetian, Phys. Rev. C 24, 2633 (1981).
- ¹⁵I. R. Afnan and R. J. McLeod, Phys. Rev. C **31**, 1821 (1985).
- ¹⁶R. Workman, R. Arndt, W. Briscoe, M. Paris, and I. Strakovsky, Phys. Rev. C 86, 035202 (2012), arXiv:1204.2277 [hep-ph].
- ¹⁷T. D. Cohen, Phys. Rev. D **34**, 2187 (1986).
- ¹⁸F. Gross and Y. Surya, Phys. Rev. C 47, 703 (1993).
- ¹⁹C. Schutz, J. W. Durso, K. Holinde, and J. Speth, Phys. Rev. C49, 2671 (1994).
- ²⁰T. Sato and T. S. H. Lee, Phys. Rev. C54, 2660 (1996), nucl-th/9606009.
- ²¹R. Bockmann, C. Hanhart, O. Krehl, S. Krewald, and J. Speth, Phys. Rev. C60, 055212 (1999), arXiv:nucl-th/9905043.
- ²²V. Pascalutsa and J. A. Tjon, Phys. Rev. C 61, 054003 (2000), arXiv:nuclth/0003050.
- ²³I. R. Afnan and A. D. Lahiff, Eur. Phys. J. A18, 301 (2003), arXiv:nucl-th/0210027 [nucl-th].
- ²⁴M. Oettel and A. W. Thomas, Phys. Rev. C 66, 065207 (2002), arXiv:nucl-th/0203073 [nucl-th].
- ²⁵H. Kamano, S. X. Nakamura, T. S. H. Lee, and T. Sato, Phys. Rev. C 88, 035209 (2013), arXiv:1305.4351 [nucl-th].
- ²⁶D. Ronchen, M. Doring, F. Huang, H. Haberzettl, J. Haidenbauer, C. Hanhart, S. Krewald, U. G. Meissner, and K. Nakayama, Eur. Phys. J. A49, 44 (2013), arXiv:1211.6998 [nucl-th].
- ²⁷T. Skawronski, B. Blankleider, and A. Kvinikhidze, Phys. Rev. C 99, 034001 (2019), arXiv:1810.06035 [nucl-th].
- ²⁸T. Meissner, Phys. Rev. C 52, 3386 (1995), arXiv:nucl-th/9506030 [nucl-th].