Transit cosmological models with observational constraints in f(Q,T) gravity

Anirudh Pradhan¹, Archana Dixit²

^{1,2}Department of Mathematics, Institute of Applied Sciences & Humanities, GLA University, Mathura -281 406, Uttar Pradesh, India

 $^{1}{\rm Email:pradhan.anirudh@gmail.com}$

²Email:archana.dixit@gla.ac.in

Abstract

This cosmological model is a study of modified f(Q, T) theory of gravity which was recently proposed by Xu *et al.* (Eur. Phys. J. C **79**, 708 (2019)). In this theory of gravity, the action contains an arbitrary function f(Q, T) where Q is non-metricity and T is the trace of energy-momentum tensor for matter fluid. In our research, we have taken the function f(Q, T) quadratic in Q and linear in T as $f(Q, T) = \alpha Q + \beta Q^2 + \gamma T$ where α , β and γ are model parameters, motivated by f(R, T) gravity. We have obtained the various cosmological parameters in Friedmann-Lemaitre-Robertson-walker (FLRW) Universe viz. Hubble parameter H, deceleration parameter q etc. in terms of scale-factor as well as in terms of redshift z by constraining energy-conservation law. For observational constraints on the model, we have obtained the best-fit values of model parameters using the available data sets like Hubble data sets H(z), Joint Light Curve Analysis (JLA) data sets and union 2.1 compilation of SNe Ia data sets by applying R^2 -test formula. We have calculated the present values of various observational parameters viz. H_0 , q_0 , t_0 and statefinder parameters (s, r), these values are very close to the standard cosmological models. Also, we have observed that the deceleration parameter q(z) shows signature-flipping (transition) point within the range $0.423 \leq z_t \leq 0.668$ through which it changes its phase from decelerated to accelerated expanding universe with equation of state (EoS) $-1.071 \leq \omega - 0.96$ for $0 \leq z \leq 3$.

Keywords: FLRW universe, Modified f(Q, T) gravity, Transit universe, Observational constraints.

1 Introduction

Even if, Einstein's general relativity (GR) proposed in 1915 is still considered to be one of the most successful theories, but in the wake of new observational advances in cosmology, there appears some limitations on standard GR in explaining those phenomena. The observations in [1]-[7] have strong evidence that our present universe is undergoing an accelerated expansion phase. These same observations predict the existence of two unknown components in the Universe, called dark matter (DM) and dark energy (DE) along with the usual baryonic matter. The heavy negative pressure due to DE is supposed to be the possible cause of the accelerated expansion.

To adapt new findings, there are mainly two ways, one to provide alternative theories of gravity and the other to modify the Einstein's GR. Theories like Brans and Dicke [8], Nordtvedt [9], Wagoner [10], Dunn [11], Saez and Ballester [12], Barber [13] are some of the prominent alternating theories. To understand the dark energy problem in a better way, time-to-time various cosmologists have proposed some well-known modified theories of gravitation viz. f(G) gravity [14], f(R) gravity [15], f(R,T) gravity [16], f(T) gravity [17], f(G,T) [18], $f(R,T, R_{\mu\nu}T^{\mu\nu})$ gravity [19], f(Q) theory [20] and recently proposed f(Q,T) gravity [21].

In standard GR the action for formulation of Einstein field equations is given by $S = \int (\frac{R}{2\kappa} + \mathcal{L}_m) \sqrt{-g} d^4 x$, here $g = det(g_{\mu\nu})$ is defined the determinant of metric tensor $g_{\mu\nu}$, R is the Ricci scalar-curvature, \mathcal{L}_m is the matter Lagrangian and $\kappa = 8\pi Gc^{-4}$ is Einstein's constant. In the attempt to modify Einstein's GR, one of the simplest way is to replace R by some more general entity. A modified theory of gravity is formulated by replacing the Ricci scalar-curvature R by an arbitrary function f(R) in the Einstein-Hilbert action, called as f(R) gravity has proposed by Nojiri and Odintsov [15]. The different cosmological features of f(R) gravity have been studied by several researchers in different perspectives [22]-[32]. An extension of f(R) gravity is proposed by Harko et al. [17] by including the trace of energy-momentum tensor T_{ij} in f(R) function called as f(R, T) gravity. The theory of f(R, T) gravity has been rigorously studied by several authors. The references [33]-[37] are a small list of the study on f(R, T) gravity.

Einstein' GR is basically a geometric theory based on Reimannian geometry. In one of the classical approach to modify GR is to a apply some more general geometric structures that could describe the gravitational field. The first attempt in this approach is due to Weyl [38], but the main aim of the Weyl geometry was to unify electromagnetism and gravitation. On the similar line, Gauss-Bonnet gravity, or f(G) gravity is an interesting modified theory, in which gravitation Lagrangian is obtained by adding a generic function f(G) in the Hilbert-Einstein action, where $G = R_{\alpha\beta\mu\nu}R^{\alpha\beta\mu\nu} - 4R_{\alpha\beta}R^{\alpha\beta} + R^2$ is the Gauss-Bonnet invariant $(R_{\alpha\beta\mu\nu}, R_{\alpha\beta} \text{ and } R$ are Riemann tensor, Ricci tensor and Ricci scalar respectively) [14]. f(G) gravity is further studied by many researchers. See [39]-[43]. Sharif and Ikram [18] presented an extension of f(G) gravity theory named as f(G,T) gravity by including the trace of the energy-momentum tensor T along with G in the modified Hilbert-Einstein action. For more study on f(G,T) gravity see references [44, 45]

In another approach, the so called teleparallel equivalent to general relativity (TEGR), the basic idea is to replace the metric tensor $g_{\mu\nu}$ of the space-time, by a set of tetrad vectors e^i_{μ} . The curvature is replaced by the torsion generated by the tetrad, which can be used to entirely describe gravitational effects [17, 46, 47, 48]. The teleparallel or $f(\mathcal{T})$ gravity are extensively used to explain the current cosmic accelerated expansion without using the concept of dark energy [49]-[60].

In symmetric teleparallel gravity (STG), the basic geometric variable describing the properties of the gravitational interaction is represented by the non-metricity Q of the metric. The non-metricity tensor is the covariant derivative of the metric tensor which geometrically describes the variation of the length of a vector in the parallel transport. This approach is first introduced by Nester and Yo in (1999) [20]. The STG was further developed as f(Q) gravity theory or non-metric gravity and various geometrical and physical aspects of it have been studied in past few years. In the study of the cosmology of the f(Q) theory, it has been found that the accelerated expansion is the intrinsic property of the Universe without need of either exotic dark energy or extra field [61]-[75].

Recently, the f(Q) theory is further extended by Xu *et al.* [21] in the form of f(Q, T) theory by coupling the non-metricity Q with the trace of the matter energy-momentum tensor T. The Lagrangian of the gravitational field is assumed to be general function of both Q and T. The action in f(Q, T) theory is taken in the form $S = \int \left(\frac{1}{16\pi}f(Q,T) + \mathcal{L}_m\right)\sqrt{-g}d^4x$. The field equations of the theory were obtained by varying the gravitational action with respect to both metric and connection. They investigated the cosmological implications of the theory and obtained the cosmological evolution equations for a flat, homogeneous, isotropic geometry, by assuming some simple functional form of f(Q,T). Arora et al. have recently studied f(Q,T)gravity models with observational constraints [76].

In the present study, we have also interpreted the cosmological model with Friedmann-Lemaitre-Robertsonwalker (FLRW) Universe in f(Q,T) theory with $f(Q,T) = \alpha Q + \beta Q^2 + \gamma T$ and this supported by f(R,T)gravity form $f(R,T) = R + \alpha R^2 + \beta T$ in which the presence of square term of R reveals the existence of dark energy and dark matter. Using the field equations in a different approach, applying the energy conservation condition $\dot{\rho} + 3H(\rho + p) = 0$, we have obtained the various cosmological parameters viz. Hubble parameter H(z), deceleration parameter q(z) etc. in terms of scale-factor a(t) as well as in terms of redshift z. Applying R^2 -test formula and using the available observational data sets Hubble data sets [77]-[83], Joint Light Curve Analysis (JLA) data sets [84] and union 2.1 compilation of supernovae type Ia data sets [85] the best fit values of the model parameters are determined. We have obtained the energy density ρ and isotropic pressure pexplicitly and then estimated the equation of state parameter $\omega = \frac{p}{q}$. The present paper is investigated in the following five sections: first section contains a brief introduction, in Sect. 2 some preliminary definitions and an overview of the f(Q,T) theory are given. Cosmological solutions of the FLRW Universe in f(Q,T) theory is given in Sect. 3. Result analysis and discussions are given in Sect. 4. Finally, conclusions are summarized in Sect. 5.

2 Some Preliminary definitions and Cosmological Field Equations

The Einstein-Hilbert action for f(Q, T) gravity is defined in [21] as

$$I = \int \left(\frac{1}{16\pi}f(Q,T) + L_m\right) d^4x \sqrt{-g} \tag{1}$$

where f(Q,T) is an arbitrary function of the non-metricity Q and the trace of the energy-momentum tensor T, and L_m is the Lagrangian for matter source and $g = \det(g_{ij})$ read as the determinant of the metric tensor g_{ij} and

$$Q \equiv -g^{ij} (L^{\alpha}_{\beta i} L^{\beta}_{j\alpha} - L^{\alpha}_{\beta \alpha} L^{\beta}_{ij})$$
⁽²⁾

where $L^{\alpha}_{\beta\gamma}$ is known as deformation tensor defined by

$$L^{\alpha}_{\beta\gamma} = -\frac{1}{2}g^{\alpha\lambda}(\nabla_{\gamma}g_{\beta\lambda} + \nabla_{\beta}g_{\lambda\gamma} - \nabla_{\lambda}g_{\beta\gamma})$$
(3)

The non-metricity Q and the energy-momentum tensor are defined respectively as

$$Q_{\alpha} = Q_{\alpha i}^{i}, \quad T_{ij} = -\frac{2}{\sqrt{-g}} \frac{\delta(\sqrt{-g}L_m)}{\delta g^{ij}}$$
(4)

and

$$\theta_{ij} = g^{\alpha\beta} \frac{\delta T_{\alpha\beta}}{\delta g^{ij}} \tag{5}$$

By varying the action (1) with respect to the metric components, we obtain the following field equations:

$$-\frac{2}{\sqrt{-g}}\nabla_{\alpha}(f_Q\sqrt{-g}P_{ij}^{\alpha}) - \frac{1}{2}fg_{ij} + f_T(T_{ij} + \theta_{ij}) - f_Q(P_{i\alpha\beta}Q_j^{\alpha\beta} - 2Q^{\alpha\beta}{}_iP_{\alpha\beta j}) = 8\pi T_{ij}$$
(6)

where P_{ij}^{α} is defined as the supper-potential of the model mentioned as in [21].

Now, let us suppose the universe is isotropic and spatially flat and hence, it can be described by an FLRW metric given by

$$ds^{2} = -N^{2}(t)dt^{2} + a(t)^{2}(dx^{2} + dy^{2} + dz^{2})$$
(7)

where a(t) is called scale factor which describes evolution of the universe. The increasing value of a(t) reveals the expansion and decreasing value indicates the collapse of the universe and its rate is measured by Hubble function defined as $H = \frac{\dot{a}}{a}$. The non-metricity Q for FLRW metric is derived as $Q = 6H^2$ for lapse function N(t) = 1 [21]. Let us suppose that our universe is filled with perfect fluid and hence, the energy momentum tensor for perfect fluid is defined by $T_{ij} = (\rho + p)u_iu_j + pg_{ij}$ and therefore, the θ_{ij} is defined and obtained as

$$\theta_j^i = \delta_j^i p - 2T_j^i = \operatorname{diag}(2\rho + p, -p, -p, -p) \tag{8}$$

Let us introduce the following notations $F \equiv f_Q$ and $8\pi \tilde{G} \equiv f_T$ for simplicity of field equations. For the FLRW metric (7), the derived field equation (6) gives the following equations:

$$8\pi\rho = \frac{f}{2} - 6FH^2 - \frac{2\tilde{G}}{1+\tilde{G}}(\dot{F}H + F\dot{H})$$
(9)

$$8\pi p = -\frac{f}{2} + 6FH^2 + 2(\dot{F}H + F\dot{H})$$
(10)

To obtain the evolution function for Hubble parameter, we have combined the Eqs. (9) and (10) as

$$\dot{H} + \frac{\dot{F}}{F}H = \frac{4\pi}{F}(1+\tilde{G})(\rho+p)$$
(11)

In generalized f(Q,T) gravity the energy-conservation law is derived in [21] as

$$\dot{\rho} + 3H(\rho + p) = \frac{\tilde{G}}{16\pi(1 + \tilde{G})(1 + 2\tilde{G})} \left[\dot{S} - \frac{(3\tilde{G} + 2)\dot{\tilde{G}}}{(1 + \tilde{G})\tilde{G}}S + 6HS \right]$$
(12)

where $S = 2(\dot{F}H + F\dot{H}).$

3 Cosmological Solutions of the Field Equations

Let us choose such a solution of the field equations (9) & (10) so that $\tilde{G} \neq 0$ and

$$\dot{\rho} + 3H(\rho + p) = 0 \tag{13}$$

Therefore, the Eq. (12) becomes

$$\dot{S} - \frac{(3\tilde{G}+2)\tilde{G}}{(1+\tilde{G})\tilde{G}}S + 6HS = 0$$

$$\tag{14}$$

Here, we have taken $f(Q,T) = \alpha Q + \beta Q^2 + \gamma T$ which is obtained by replacing R by Q in f(R,T)-gravity in which some authors have studied the form $f(R,T) = R + \alpha R^2 + \beta T$ with R as Ricci scalar curvature and Tis the trace of energy momentum tensor T_{ij} and here, factor R^2 is added to explain the late time acceleration in expanding universe and this study motivated us to investigate the above form of f(Q,T). Now, we obtain $F = f_Q = \alpha + 2\beta Q$ and $8\pi \tilde{G} = f_T = \gamma$ and also, $\tilde{G} = 0$ and using this in Eq. (14), we get

$$\dot{S} + 6HS = 0 \tag{15}$$

Integrating Eq. (15), we obtain the Hubble parameter H as

$$H = \frac{1}{6} \left[\frac{1}{\beta} \sqrt{\alpha^2 + \frac{12\beta k}{a^6}} - \frac{\alpha}{\beta} \right]^{\frac{1}{2}}$$
(16)

where α , β , γ are model parameters and k is an integrating constant.

The various observational data sets are available in terms of redshift z and it can be easily compared with theoretical studies in terms of redshift. Hence, the various parameters need to derive in terms of redshift z and hence, we are used the relationship between the scale-factor and redshift give as

$$\frac{a_0}{a} = 1 + z \tag{17}$$

where a_0 is the present value of scale factor and as a standard convention, we will take $a_0 = 1$ throughout the study. Using Eq. (17) in (16), we get

$$H(z) = \frac{1}{6} \left[\frac{1}{\beta} \sqrt{\alpha^2 + 12\beta k(1+z)^6} - \frac{\alpha}{\beta} \right]^{\frac{1}{2}}$$
(18)

Now, the deceleration parameter q(t) is defined as $q(t) = -1 - \frac{H}{H^2}$ and calculated as

$$q(t) = -1 + \frac{18\beta k}{a^6 [\alpha^2 + \frac{12\beta k}{a^6} - \alpha \sqrt{\alpha^2 + \frac{12\beta k}{a^6}}]}$$
(19)

This in terms of redshift obtained as

$$q(z) = -1 + \frac{18\beta k(1+z)^6}{[\alpha^2 + 12\beta k(1+z)^6 - \alpha\sqrt{\alpha^2 + 12\beta k(1+z)^6}]}$$
(20)

Now, from Eqs. (9) & (10) we have calculated the energy density ρ and isotropic pressure p respectively as

$$\rho = -\frac{3\alpha}{2(4\pi + \gamma)}H^2 - \frac{27\beta}{(4\pi + \gamma)}H^4 - \frac{\gamma k}{4(4\pi + \gamma)(8\pi + \gamma)a^6}$$
(21)

$$p = \frac{\alpha}{2(4\pi + \gamma)}H^2 + \frac{27\beta}{4\pi + \gamma}H^4 - \frac{k(16\pi + \gamma)}{4(4\pi + \gamma)(8\pi + \gamma)a^6}$$
(22)

From Eq. (16) one can see that for $\alpha = 0$, we can find $H \propto \frac{1}{a^{3/2}}$, $H^2 \propto \frac{1}{a^3}$ and $H^4 \propto \frac{1}{a^6}$ and hence, $\rho \propto \frac{1}{a^6}$ which shows the existence of stiff matter in the universe. And in late time universe it converted into ordinary matter and dark energy.

4 Result Analysis and Discussions

In the above section, we have obtained the various parameters viz. Hubble function H(z), deceleration parameter q(z), energy density ρ and isotropic pressure p in terms of α , β , γ , k, z and H where α , β , γ , k, are called as model parameters. To explain the various observable properties of universe, we are to find the best fit values of the model parameters α , β , γ , k with various observational data sets. Therefore, we have found the best fit values of these model parameters for the best fit curve of Hubble function as well as apparent magnitude m(z) with observational data sets.

4.1 Hubble Parameter

The Hubble parameter shows the rate of geometrical evolution of the universe (expansion rate) and it can be estimated from observational data sets as in Table-1 (see [77]-[83]). The expression for the Hubble parameter H(z) is obtained as in Eq. (18). To obtain the best fit values of model parameters α , β and k, we have found the best fit curve of Hubble function H(z) with the 29 observed values of Hubble constant as shown in Table-1, using the R^2 -test formula as given below:

$$R_{SN}^{2} = 1 - \frac{\sum_{i=1}^{29} [(H_{i})_{ob} - (H_{i})_{th}]^{2}}{\sum_{i=1}^{29} [(H_{i})_{ob} - (H_{i})_{mean}]^{2}}$$

The case $R^2 = 1$ shows the exact fit the value of model parameters α , β and k with observational data sets. Hence, we obtain the curve-fitting with greatest value of R^2 . Thus, we have obtained the best fit curve of the Hubble function (18) shown as in figure 1. We have found the best fit values of model parameters α , β and k as $\alpha = -3.041$, $\beta = 3.686 \times 10^{-5}$ and $k = 1.0 \times 10^4$ (see Table-2) for maximum $R^2 = 0.9098$ with root mean square error (RMSE) 13.1300 i.e. $H(z)\pm 13.13$ and their R^2 values only 9.02% far from the best one.

z	H(z)	σ_H	Reference	z	H(z)	σ_H	Reference
0.070	69	19.6	[77]	0.600	87.9	6.1	[81]
0.100	69	12	[78]	0.680	92	8	[79]
0.120	68.6	26.2	[77]	0.730	97.3	7	[81]
0.170	83	8	[78]	0.781	105	12	[79]
0.179	75	4	[79]	0.875	125	17	[79]
0.199	75	5	[79]	0.880	90	40	[82]
0.200	72.9	29.6	[77]	0.900	117	23	[78]
0.270	77	14	[78]	1.037	154	20	[79]
0.280	88.8	36.6	[77]	1.300	168	17	[78]
0.350	76.3	5.6	[80]	1.363	160	33.6	[78]
0.352	83	14	[79]	1.430	177	18	[78]
0.400	95	17	[78]	1.530	140	14	[78]
0.440	82.6	7.8	[81]	1.750	202	40	[78]
0.480	97	62	[82]	2.300	224	8	[83]
0.593	104	13	[79]				

Table 1: Hubble's constant Table.

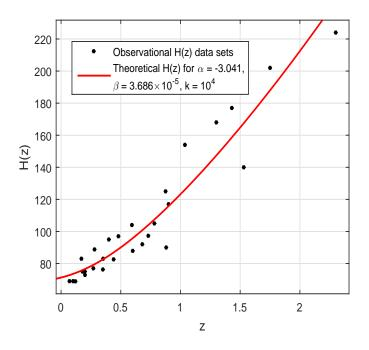


Figure 1: The best fit curve of Hubble function H(z) as in Eq. (18) with observed values of H(z) as shown in Table-1. The best fit values of model parameters α , β and k are obtained with 95% confidence level of bounds.

The Figure 1 represents the best fit curve of Hubble parameter H(z) for the obtained values of the constants α , β and k. For these values, it is observed that the curve is quiet consistent. The present value of Hubble parameter is calculated as $H_0 = 71.26 \pm 13.13$, which are very close to the recent observations [86].

Parameters	H(z)	JLA	SNe Ia
α	-3.041	-2.814	-2.940
β	3.686×10^{-5}	2.432×10^{-5}	3.686×10^{-5}
k	$1.0 imes 10^4$	1.0063×10^4	1.0575×10^4
H_0	71.26	54.62	83.53
R^2	0.9098	0.9258	0.9938
RMSE	13.1300	0.2681	0.2494

Table 2: The best fit values of model parameters α , β and k for the best fit curve of Hubble function H(z) and apparent magnitude m(z) with different observational data sets (H(z), JLA, SNe Ia) with 95% confidence level of bounds.

4.2 Luminosity Distance, Apparent Magnitude

The luminosity distance is measured the total flux of the source of light and is defined as $D_L = c(1+z) \int_0^z \frac{dz}{H(z)}$. Let us define the apparent magnitude in terms of D_L to obtain the best fit values of model parameters α , β and k for the best fit curve of H(z) with SNe Ia data sets as $m(z) = 16.08 + 5log_{10}(\frac{H_0D_L}{0.026Mpc})$. To find the best fit curve of apparent magnitude m(z) with SNe Ia data sets we have considered 51 observed data sets of apparent magnitude m(z) from Joint Light curve Analysis (JLA) as in [84] and 580 observed data sets of apparent magnitude from union 2.1 compilation [85]. To perform the best curve-fitting of theoretical and observed results we used the following R^2 -test formula:

$$R_{SN}^{2} = 1 - \frac{\sum_{i=1}^{N} [(m_{i})_{ob} - (m_{i})_{th}]^{2}}{\sum_{i=1}^{N} [(m_{i})_{ob} - (m_{i})_{mean}]^{2}}$$

where sums are run over 1 to N and N has values 51 for JLA data and 580 for union 2.1 compilation data sets.

The ideal case $R^2 = 1$ occurs when the observed data and theoretical function m(z) agree exactly. On the basis of maximum value of R^2 , we get the best fit values of α , β and k for the apparent magnitude m(z) function which is given in Table 2 for both JLA and SNe Ia data sets. The best fit curve of m(z) with observed values of m(z) are shown in figures 2a & 2b respectively.

From Eq. (16) we can find the scale-factor a(t) in terms of Hubble constant as

$$a(t) = \left[\frac{12\beta k}{(\alpha + 36\beta H^2)^2 - \alpha^2}\right]^{\frac{1}{6}}$$
(23)

One can calculate the value of scale-factor for any value of Hubble constant H using Eq. (23) and it can see that as $H \to \infty$ then $a \to 0$ which shows singularity of the model. Also, from Eq. (23) we can derive the scale-factor in terms of cosmic time as well as in terms of redshift z using curve-fitting or cosmographic study. Eq. (23) depicts that for $\beta \to 0$, $a(t) \to 0$ and model shows a point universe and for $\alpha = 0$ the Hubble parameter $H \propto a^{-\frac{3}{2}}$ which gives the power-law and exponential cosmology.

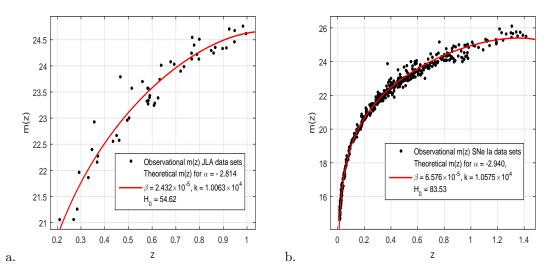


Figure 2: a. The best fit curve of m(z) with observational JLA data sets [84] and b. best fit curve of m(z) with union 2.1 compilation of supernovae data sets [85]. The best fit values of model parameters α , β and k are obtained with 95% confidence level of bounds.

Deceleration Parameter

The deceleration parameter q(z) is the second of the observational parameter that mentions the nature of evolution of geometrical of the universe. The expressions for the deceleration parameter (DP) q(z) in terms of scale-factor a(t) and redshift z are shown in Eqs. (19) & (20) respectively and Figure 3 shows the variation of DP for the best fit values of model parameters α , β and k with three data sets. One can see that q(z) is an increasing function of redshift z and it shows signature-flipping (transition) point at z_t within the range $0.423 \leq z_t \leq 0.668$ (as shown in Table-3), where $q(z_t) = 0$ and q(z) < 0 for $z < z_t$ and q(z) > 0 for $z > z_t$, also, $q(z) \rightarrow -1$ as $z \rightarrow -1$ and q(z) tends to a finite positive value as $z \rightarrow \infty$. The present value DP is calculated as $-1 \leq q_0 < 0$ which is mentioned in Table-3. The behaviour of DP q(z) over redshift z reveals that our universe is undergoing an accelerating phase at present and decelerating in early stages which are very close to the recent observations. Thus, our derived model depicts a transit phase model from decelerating to accelerating universe as predicted by the recent observational studies [1, 2, 3, 4].

From Eq. (20) we can find the general expression for the transit value of redshift $z = z_t$ by taking q(z) = 0and solving for z as:

$$z_t = \left(\frac{2\alpha^2}{3\beta k}\right)^{\frac{1}{6}} - 1 \tag{24}$$

From Eq. (24) one can see that as $\beta \to 0$ give $z_t \to \infty$ i.e. the model of an ever accelerating universe. Also, we can see that for the finite value of model parameters α , β and k we obtain either an transit phase model or decelerating universe by choosing suitable values of the model parameters. From the Table-3 we can see that the transition point lies within the range $0.423 \leq z_t \leq 0.668$ for the best fit values of model parameters with observational data sets.

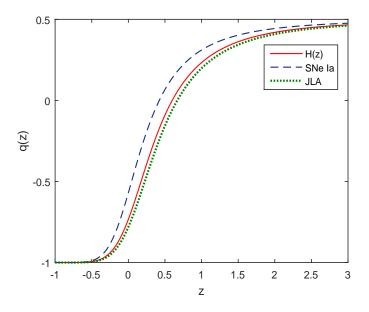


Figure 3: The plot of deceleration parameter q(z) over redshift z for the best fit values α , β and k which is mentioned in Table-2.

4.3 Age of the present universe

The third observational parameter is the age of the present universe t_0 which is mentioned in Gyrs. The age of the present Universe is calculated as

$$\int_{t_0}^t dt = \int_0^z \frac{dt}{dz} dz \tag{25}$$

where t_0 is the present age of the Universe and $t \leq t_0$. On integration of left hand side of Eq. (25) and using the relation $\frac{dz}{dt} = -(1+z)H(z)$ in right hand side of (25), we obtain

$$(t_0 - t) = \int_0^z \frac{dz}{(1+z)H(z)}$$
(26)

where H(z) is the Hubble parameter H(z) (see Eq. (18)) with three observational data sets. The plot of cosmic time $(t_0 - t)H_0$ over redshift is shown in Figure 4. The parallel graph of time with z-axis shows age of the present universe within the range $11.28 \le t_0 \le 16.63$ Gyrs which is mentioned in Table-3. One can conclude that it is very close to age of the present universe calculated in [86].

Parameters	H_0	JLA	SNe Ia
q_0	-0.7337	-0.7811	-0.5699
z_t	0.599	0.668	0.423
H_0	71.26	54.62	83.53
t_0H_0	0.9024	0.9286	0.9636
t_0	12.38	16.63	11.28

Table 3: The present values of various parameters obtained for different data sets.

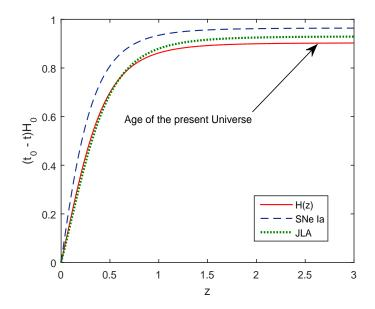


Figure 4: The plot of cosmic time $(t_0 - t)H_0$ over redshift z for the best fit values α , β and k as given in Table-2

Energy density (ρ) , Isotropic pressure (p) and EoS parameter (ω)

The expression for energy density ρ is represented by the Eq. (21) and one can see that it has two singularities at $\gamma \in \{-4\pi, -8\pi\}$ and $\rho \ge 0$ for all values of $\gamma < -8\pi$ and $\rho \le 0$ for $\gamma > -8\pi$. Also, we can find that ρ is an increasing function of redshift z with $\gamma < -8\pi$ which shows that as $t \to t_0$ ($z \to 0$), ρ is decreasing function of redshift which is consistent with cosmological studies in observational as well as in theoretical. Eq. (22) represents the expression for isotropic pressure p and we can see that the expression of p has two singularities at $\gamma \in \{-4\pi, -8\pi\}$ and $p \le 0$ for all values of γ except $\gamma = -4\pi, -8\pi$. We can find that the energy density $\rho \ge 0$ and the isotropic pressure $p \le 0$ for all values of $\gamma < -8\pi$. Also, one can see that the derived model tends to Einstein's GR model for k = 0, $\beta = 0$ and $\gamma = -8\pi$.

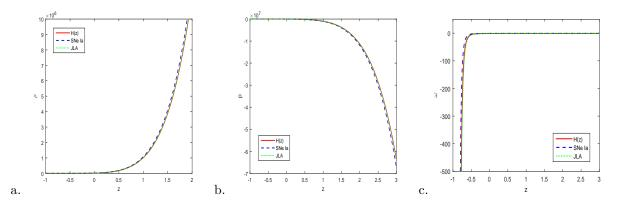


Figure 5: a. The plot of energy density ρ versus z, b. the plot of isotropic pressure p versus z, and c. the plot of Equation of state parameter (EoS) ω versus z for the best fit values of α , β and k mentioned in Table-2.

Figure 5*a* represents the evolution of energy density ρ for $\gamma = -8.1\pi$ and it depicts that for $z \to \infty$, $\rho \to \infty$ which shows the big-bang singularity and at late time it tends to zero, while figure 5*b* reveals the behaviour of isotropic pressure *p* over redshift *z* for $\gamma = -8.1\pi$ and we can see that it is a decreasing function of redshift and $p \to -\infty$ as $z \to \infty$. And figure 5*c* depicts the variation of ω for $\gamma = -8.1\pi$ over redshift z and one can see that it shows ω is an increasing function of redshift z but $\omega \leq 0$. From figure 5c we can obtain the present value of ω lies within the range $-1.071 \leq \omega \leq -0.96$ for $0 \leq z \leq 3$ which is agreed with observational results in [87, 88, 89, 90]. Our model evolves from a quintessence universe to phantom dominated universe and the range of ω is supported to an accelerated universe.

4.4 Statefinder Diagnostic

In cosmology, we are known two geometrical parameters the Hubble parameter $H = \frac{\dot{a}}{a}$ and the deceleration parameter $q = -\frac{a\ddot{a}}{\dot{a}^2}$ where a(t) is the scale-factor and these parameters are describe the history of universe. There are another geometrical parameters called as statefinder diagnostic proposed in [91] which represent the geometric evolution of various stages of dark energy models [91, 92, 93]. The statefinder parameters rand s are defined in terms of scale-factor a(t) respectively as

$$r = \frac{\ddot{a}}{aH^3} \qquad \qquad s = \frac{r-1}{3(q-\frac{1}{2})} \tag{27}$$

For the model we obtain statefinder parameters as

8

$$r = 1 + \frac{3k[1 - 12\alpha^2\beta k\frac{1}{a^6} - 144\beta^2 k^2\frac{1}{a^{12}}]}{2a^6H^2\sqrt{\alpha^2 + \frac{12\beta k}{a^6}}}$$
(28)

$$s = \frac{36\beta k [1 - 12\alpha^2 \beta k \frac{1}{a^6} - 144\beta^2 k^2 \frac{1}{a^{12}}]}{[12\beta k - a^6 (\alpha^2 + \frac{12\beta k}{a^6} - \alpha \sqrt{\alpha^2 + \frac{12\beta k}{a^6}})]}$$
(29)

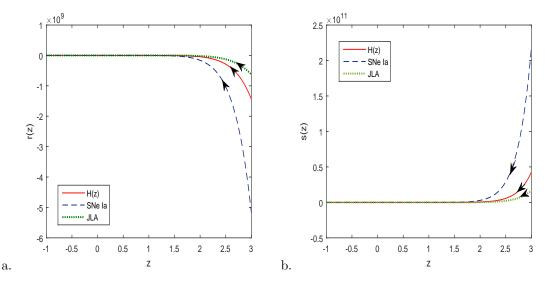


Figure 6: The plot of statefinder parameters r(z), s(z) for the best fit values of α , β and k mentioned in Table-2.

Parameters	H(z)	JLA	SNe Ia
r_0	-46.5099	-19.2762	-180.6409
s_0	38.5101	15.8268	169.7697
$(s,r)_{z\to -1}$	(0,1)	(0,1)	(0,1)

Table 4: The present values of various parameters obtained for different data sets.

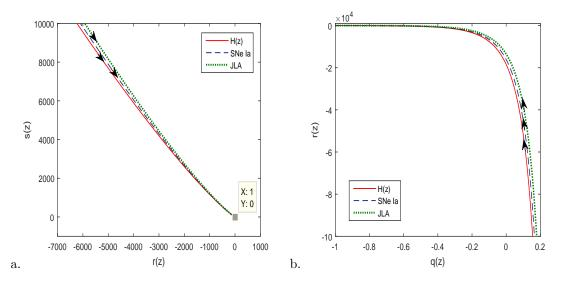


Figure 7: The plot of statefinder parameters r(z), s(z) and q(z), r(z) for the best fit values of α , β and k mentioned in Table-2.

The plot of r, s over z are represented in figure 6a & 6b and we can calculate the present value of r & s as $-180.6409 \le r_0 \le -19.2762$, $15.8268 \le s_0 \le 169.7697$. Also, one can see that as $z \to -1$ then $r \to 1$ and $s \to 0$. Now, figure 7a shows the plot of s(z) over r(z) and the variation of (s, r) represents the various cosmological models [91, 92, 93] and we can see $(s, r) \to (0, 1)$ as $z \to -1$ which corresponds to the Λ CDM and a flat FLRW universe. Figure 7b represents the plot of r(z) over q(z) and it shows that as $z \to -1$ then $(q, r) \to (-1, 1)$ and it confirms that our present and future universe is in accelerating phase of expansion.

5 Conclusions

In our research, we have taken the function f(Q, T) quadratic in Q and linear in T as $f(Q, T) = \alpha Q + \beta Q^2 + \gamma T$ where α , β and γ are model parameters. We have obtained the various cosmological parameters in Friedmann-Lemaitre-Robertson-walker (FLRW) Universe viz. Hubble parameter H, deceleration parameter q etc. in terms of scale-factor as well as in terms of redshift z by constraining on energy conservation law. For observational constrains on the model, we have obtained the best fit values of model parameters using the available data sets like Hubble data sets H(z), Joint Light Curve Analysis (JLA) data sets and union 2.1 compilation of SNe Ia data sets applying R^2 -test formula. We have calculated the present values of various observational parameters $\{t_0, q_0, H_0\}$. These are very close to the standard cosmological models. The main features of our model is as follows:

- The derived Hubble function is constrained by observational data sets and the present value of Hubble constant is calculated in the range $54.62 \le H_0 \le 83.53$ which is compatible with [86].
- The deceleration parameter q shows the signature-flipping (transition) point within the range $0.423 \le z_t \le 0.668$ that depicts our universe has been undergoing in accelerating phase from t_z Gyrs ago where $8.85 \le t_z \le 14.16$ which is supported by [1, 2, 3, 4].
- Our derived model evolves from quintessence universe $-1 < \omega < -0.96$ to phantom dominated universe $-1.071 < \omega < -1$ passing through vacuum value $\omega = -1$ for $0 \le z \le 3$ which is agreed with the recent observational value obtained in [87, 88, 89, 90] and this is the goodness of the derived model in support of late time accelerating scenario of the universe
- The age of the present universe is calculated in the range $11.28 \le t_0 \le 16.63$ compatible with [86].
- The statefinder diagnostic is also, analyzed and we obtained $(s, r) \rightarrow (0, 1)$ as $z \rightarrow -1$ (future universe). It shows that our universe model tends to Λ CDM FLRW a flat universe model in future.

Thus, our derived model is much interesting to researchers in this field for further investigations and the compatibility of obtained results with standard cosmological models as well as observational data sets shows the viability of our model.

References

- A. G. Riess, et al., Observational Evidence from Supernovae for an Accelerating Universe and a Cosmological Constant, Astron. J. 116, 1009 (1998).
- [2] S. Perlmutter, et al., Measurement of Ω and Λ from 42 high-redshift supernovae, Astrophys. J. 517, 565 (1999).
- [3] P. de Bernardis, et al., A flat Universe from high-resolution maps of the cosmic microwave background radiation, Nature 404, 955 (2000).
- [4] A. G. Riess, et al., A 3% solution: determination of the Hubble constant with the Hubble Space Telescope and Wide Field Camera 3, Astrophys. J. 730, 119 (2011).
- [5] P. A. R. Ade, et al., Planck Collaboration, Planck 2015 results, Astron. Astrophys. 594, A13 (2016).
- Y. Akrami, et al., Planck 2018 results. I. Overview and the cosmological legacy of Planck, arXiv:1807.06205 [astro-ph.CO] (2018).
- [7] N. Aghanim, et al., Planck 2018 results. VI. Cosmological parameters, arXiv:1807.06209 [astro-ph.CO] (2018).
- [8] C. H. Brans and R. H. Dicke, Mach's principle and a relativistic theory of gravitation, Phys. Rev. A Ser-2 124, 925 (1961).
- [9] K. Nordtvedt, Post-Newtonian Metric for a General Class of Scalar-Tensor Gravitational Theories and Observational Consequences, Astrophys. J. 161, 1059 (1970).
- [10] R. V. Wagoner, Scalar-tensor theory and gravitational waves, *Phys. Rev. D* 1, 3209 (1970).
- [11] K. A. Dunn, A scalar-tensor theory of gravitation, J. Math. Phys. 15, 2229 (1974).
- [12] D. Saez and V. J. Ballester, A simple coupling with cosmological implications, Phys. Lett. A 113, 467 (1986).
- [13] G. A. Barber, On two "self-creation" cosmologies, Gen. Rel. Gravit. 14, 117 (1985).
- [14] S. Nojiri, S. D. Odintsov and M. Sasaki, Gauss-Bonnet dark energy, Phys. Rev. D 71, 123509 (2005).
- [15] S. Nojiri and S. D. Odintsov, Modified gravity with negative and positive powers of curvature: Unification of inflation and cosmic acceleration, *Phys. Rev. D* 68 123512 (2003).
- [16] T. Harko, et al., f(R, T) gravity, Phys. Rev. D 84, 024020 (2011).
- [17] Yi-Fu Cai, et al., f(T) teleparallel gravity and cosmology, Rep. Prog. Phys. 79, 106901 (2016); arXiv: gr-qc/1511.07586.
- [18] M. Sharif and A. Ikram, Energy conditions in f(G,T) gravity, Eur. Phys. J. C 76, 640 (2016).
- [19] I. Ayuso, J. B. Jimenez and A. de la Cruz-Dombriz, Consistency of universally nonminimally coupled $f(R, T, R_{\mu\nu}T^{\mu\nu})$ theories, *Phys. Rev. D* **91**, 104003 (2013); arXiv: 1411.1636 [hep-th].
- [20] J. M. Nester and H. J. Yo, Symmetric teleparallel general relativity, Chin. J. Phys. 37, 113 (1999).
- [21] Y. Xu, G. Li, T. Harko, and S. D. Liang, f(Q, T) Gravity, Eur. Phys. J. C 79 708 (2019).

- [22] S. Capozziello and S. Vignolo, On the well-formulation of the initial value problem of metric-affine f(R)-gravity, Int. J. Geom. Meth. Mod. Phys. 06, 985 (2009).
- [23] S. Capozziello and S. Vignolo, The cauchy problem for metric-affine f(R)-gravity in presence of a Klein–Gordon scalar field, Int. J. Geom. Meth. Mod. Phys. 08, 167 (2011).
- [24] S. Nojiri and S. D. Odintsov, Unified cosmic history in modified gravity: from f(R) theory to Lorentz non-invariant models, *Phys. Rept.* **505**, 59 (2011).
- [25] S. Vignolo and L. Fabbri, Spin fluids in Bianchi-I f(R)-cosmology with torsion, Int. J. Geom. Meth. Mod. Phys. 09 1250054 (2012).
- [26] L. Sebastiani and R. Myrzakulov, f(R)-gravity and inflation, Int. J. Geom. Meth. Mod. Phys. **12** 1530003 (2015).
- [27] M. Elmardi, A. Abebe and A. Tekola, Chaplygin-gas solutions of f(R) gravity, Int. J. Geom. Meth. Mod. Phys. 13 1650120 (2016).
- [28] Y. Wang and F. He, Gravitational red shift and time delay of radar echo in f(R)-gravity, Int. J. Geom. Meth. Mod. Phys. 13 1650051 (2016).
- [29] J. Ntahompagaze, A. Abebe and M. Mbonye, On f(R) gravity in scalar-tensor theories, Int. J. Geom. Meth. Mod. Phys. 14 1750107 (2017).
- [30] S. Nojiri, S. D. Odintsov and V. K. Oikonomou, Modified gravity theories on a nutshell: Inflation, bounce and late-time evolution, *Phys. Rev. D* 692 1 (2017).
- [31] R. D. Boko, M. J. S. Houndjo and J. Tossa, Interacting cosmological viscous fluid with Little Rip and Pseudo Rip solutions in f(R) gravity, Int. J. Geom. Meth. Mod. Phys. 15 1850028 (2018).
- [32] H. Sami, et al., Reconstructing f(R) gravity from a Chaplygin scalar field in de Sitter spacetimes, Int. J. Geom. Meth. Mod. Phys. 15 1850027 (2018).
- [33] R. Myrzakulov, FRW cosmology in F(R,T) gravity, Eur. Phys. J. C 72, 2203 (2012).
- [34] D. R. K. Reddy, et al., Kaluza-Klein universe with cosmic strings and bulk viscosity in f(R, T) gravity, Astrophys. Space Sci. 346, 261 (2013).
- [35] R. L. Naidu, et al., Bianchi type-V bulk viscous string cosmological model in f(R, T) gravity, Astrophys. Space Sci. 348, 247 (2013).
- [36] M. F. Shamir, Bianchi type-I cosmology in f(R,T) gravity, Jour. Exper. Theoret. Phys. 4, 705 (2016).
- [37] R. Zia, D. C. Maurya and A. Pradhan, Transit dark energy string cosmological models with perfect fluid in f(R, T)-gravity, Int. J. Geom. Meth. Mod. Phys. 15, 1850168 (2018).
- [38] H. Weyl, Gravitation und Elektrizit" at, Sitzungsberg. Preuss. Akad. Wiss. 478 (1918).
- [39] S. Nojiri, S. D. Odintsov and O. G. Gorbunova, Dark energy problem: from phantom theory to modified Gauss-Bonnet gravity, J. Phys. A 39, 6627 (2006).
- [40] K. Bamba, et al., Finite-time future singularities in modified Gauss-Bonnet and f(R,G) gravity and singularity avoidance, Eur. Phys. J. C 67, 295 (2010).
- [41] K. Bamba, et al., Energy conditions in modified f(G) gravity, Gen. Relativ. Gravit. 49, 112 (2017).
- [42] M. Sharif and H. I. Fatima, Noether symmetries in f(G) gravity, J. Exper. Theoret. Phys. 149, 121 (2016).
- [43] V. K. Oikonomou, Singular bouncing cosmology from Gauss-Bonnet modified gravity, Phys. Rev. D 92 124027 (2015).

- [44] M. F. Shamir and M. Ahmad, Noether symmetry approach in $f(\mathcal{G}, T)$ gravity, Eur. Phys. J. C 77, 1 (2017).
- [45] M. Sharif and A. Ikram, Stability analysis of Einstein universe in f(G,T) gravity, Int. J. Mod. Phys. D 26 (08), 1750084 (2017).
- [46] C. Moller, The four-momentum of an insular system in general relativity, Nuclear Physics 57, 330 (1964).
- [47] C. Pellegrini and J. Plebanski, Tetrad fields and gravitational fields, Mat. Fys. Skr. Dan. Vid. Selsk. 2, 4 (1963).
- [48] K. Hayashi and T. Shirafuji, New general relativity, *Phys. Rev. D* 19, 3524 (1979).
- [49] R. Ferraro and F. Fiorini, Modified teleparallel gravity: inflation without an inflaton, Phys. Rev. D 75, 084031 (2007).
- [50] R. Aldrovandi and J. G. Pereira, TeleparallelGravity, vol. 173 (Fundamental Theories of Physics) Springer, Heidelberg, (2013).
- [51] T. Harko, et al., Nonminimal torsion-matter coupling extension of f(T) gravity, Phys. Rev. D 89, 124036 (2014).
- [52] S. Capozziello, G. Lambiase and E. N. Saridakis, Constraining f(T) teleparallel gravity by big bang nucleosynthesis, *Eur. Phys. J. C* 77, 576 (2017).
- [53] R. D'Agostino and O. Luongo, Growth of matter perturbations in nonminimal teleparallel dark energy, *Phys. Rev. D* 98, 124013 (2018).
- [54] T. Koivisto and G. Tsimperis, The spectrum of teleparallel gravity, Universe 5, 80 (2019)
- [55] J. G. Pereira and Y. N. Obukhov, Gauge structure of teleparallel gravity, Universe 5, 139 (2019).
- [56] A. Paliathanasis, J. D. Barrow and P. G. L. Leach, Cosmological solutions of f(T) gravity, *Phys. Rev.* D 94, 023525 (2016).
- [57] R. C. Nunes, S. Pan and E. N. Saridakis, New observational constraints on f(T) gravity from cosmic chronometers, J. Cosmol. Astropart. Phys. 1608, 011 (2016).
- [58] S. D. Odintsov, V. K. Oikonomou and E. N. saridakis, Superbounce and loop quantum ekpyrotic cosmologies from modified gravity: f(G), f(G) and f(T) theories, arXiv:1501.06591 [gr-qc] (2015).
- [59] K. Bamba, S. D. Odintsov and D. Saez-Gomez, Conformal symmetry and accelerating cosmology in teleparallel gravity, *Phys. Rev. D* 88, 084042 (2013).
- [60] S. Chattopadhyay, A reconstruction scheme for f(T) gravity and its consequences in the perturbation level, Int. J. Geom. Meth. Mod. Phys. 15, 1850025 (2018).
- [61] M. Adak and O. Sert, A solution to symmetric teleparallel gravity, Turk. J. Phys. 29, 1 (2005).
- [62] M. Adak, The symmetric teleparallel gravity, Turk. J. Phys. 30, 379 (2006).
- [63] M. Adak, et al., Symmetric teleparallel gravity: Some exact solutions and spinor couplings, Int. J. Mod. Phys. A 28, 1 (2013).
- [64] J. Beltran Jimenez and T. S. Koivisto, Spacetimes with vector distortion: Inflation from generalised Weyl geometry, *Phys. Lett. B* **756**, 400 (2016).
- [65] A. Golovnev, T. Koivisto and M. Sandstad, On the covariance of teleparallel gravity theories, Class. Quant. Grav. 34, 145013 (2017).
- [66] I. Mol, The Non-Metricity Formulation of General Relativity, Adv. Appl. Clifford Algebras 27, 2607 (2017).

- [67] M. Adak, Gauge approach to the symmetric teleparallel gravity, Int. J. Geom. Methods Mod. Phys. 15, 1850198 (2018).
- [68] I. Soudi, et al., Polarization of gravitational waves in symmetric teleparallel theories of gravity and their modifications, Phys. Rev. D 100, 044008 (2019); arXiv:1810.08220 [gr-qc].
- [69] A. Conroy and T. Koivisto, The spectrum of symmetric teleparallel gravity, Eur. Phys. J. C 78, 923 (2018).
- [70] T. Harko, et al., Coupling matter in modified Q gravity, Phys. Rev. D 98, 084043 (2018).
- [71] M. Hohmann, et al., Propagation of gravitational waves in symmetric teleparallel gravity theories, Phys. Rev. D 99, 024009 (2019).
- [72] K. F. Dialektopoulos, T. S. Koivisto and S. Capozziello, Noether symmetries in symmetric teleparallel cosmology, Eur. Phys. J. C 79, 606 (2019); arXiv:1905.09019 [gr-qc].
- [73] J. Lu, X. Zhao and G. Chee, Cosmology in symmetric teleparallel gravity and its dynamical system, *Eur. Phys. J. C* 79, 530 (2019).
- [74] F. S. N. Lobo, et al., Novel couplings between nonmetricity and matter, arXiv:1901.00805 [gr-qc] (2019).
- [75] J. Beltran Jimenez, et al., Cosmology in f(Q) geometry, Phys. Rev. D 101, 103507 (2020) arXiv:1906.10027 [gr-qc].
- [76] S. Arora, et al., f(Q,T) gravity models with observational constraints, Phys. of Dark Univ. **30** 100664 (2020).
- [77] A. Stephen, Appleby and E. V. Linder, Probing dark energy anisotropy, *Phys. Rev. D* 87, 023532 (2013).
- [78] D. Adak, et al., Reconstructing the equation of state and density parameter for dark energy from combined analysis of recent SNe Ia, OHD and BAO data, arXiv:1102.4726[astro-ph.CO] (2011).
- [79] L. Amendolaand S. Tsujikawa, Dark energy: theory and observations, *Cambridge University Press* (2010).
- [80] R. Aurich and F. Steiner, Dark energy in a hyperbolic universe, Mon. Not. Roy. Astron. Soc. 334, 735 (2002).
- [81] M. Arabsalmani, V. Sahni and T. D. Saini, Reconstructing the properties of dark energy using standard sirens, *Phys. Rev. D* 87, 083001 (2013).
- [82] S. W. Allen, et al., Improved constraints on dark energy from Chandra X-ray observations of the largest relaxed galaxy clusters, Mon. Not. Roy. Astron. Soc. 383, 879 (2008); arXiv:0706.0033 [astro-ph].
- [83] L. Anderson, et al., The clustering of galaxies in the SDSS-III Baryon Oscillation Spectroscopic Survey: baryon acoustic oscillations in the Data Release 9 spectroscopic galaxy sample, Mon. Not. Roy. Astron. Soc. 427, 3435 (2012).
- [84] M. Betoule, et al., Improved cosmological constraints from a joint analysis of the SDSS-II and SNLS supernova samples, arXiv:1401.4064v2 [astro-ph.CO].
- [85] N. Suzuki, et al., The Hubble Space Telescope cluster supernova survey. V. Improving the dark-energy constraints above z > 1 and building an early-type-hosted supernova sample, Astrophys. J. 85 746 (2012).
- [86] D. N. Spergel, M. Bolte (UC, Santa Cruz) and W. Freedman (Carnegie Observatories), The age of the universe, Proc. Natl. Acad. Sci. USA, 94 6579 (1997).
- [87] R. K. Knop *et al.*, New constraints on Ω_m , Omega and ω from an independent set of eleven high redshift supernovae observed with HST, *Astrophys. J.* **598**, 102 (2003).

- [88] M. Tegmark *et al.*, The three-dimensional power spectrum of galaxies from the sloan digital sky survey, *Astrophys. J.* **606**, 702 (2004).
- [89] WMAP Collab. (G. Hinshaw *et al.*), Five-yearWilkinson microwave anisotropy probe (WMAP) observation: Likelihoods and parameters from theWMAP data, *Astrophys. J. Suppl. Ser.* **180**, 306 (2009).
- [90] E. Komatsu *et al.*, Five-Year Wilkinson microwave anisotropy probe (WMAP) observations: Cosmological interpretation, Astrophys. J. Suppl. Ser. 180, 330 (2009).
- [91] V. Sahni, et al., Statefinder-a new geometrical diagnostic of dark energy, JETP Lett. 77, 201 (2003).
- [92] U. Alam, et al., Exploring the expanding universe and dark energy using the Statefinder diagnostic, Mon. Not. R. Astron. Soc. 344, 1057 (2003).
- [93] M. Sami, et al., Cosmological dynamics of a nonminimally coupled scalar field system and its late time cosmic relevance, *Phys. Rev. D* 86, 103532 (2012).