The isoscalar features of Pygmy Dipole Resonance: a subtle game of symmetry energy

V. Baran^{1,*}, T. Isdraila¹, M. Colonna², D.I. Palade¹, and A.I. Nicolin^{1,3,†}

¹Faculty of Physics, University of Bucharest, Atomistilor 405, Magurele, Romania

²INFN-LNS, Laboratori Nazionali del Sud, 95123 Catania, Italy

³Institute of Space Science, Atomistilor 409, Magurele, Romania

*baran@fizica.unibuc.ro and

 $^{\dagger}alexandru.nicolin@fizica.unibuc.ro$

The vibrational structure of the Pygmy Dipole Resonance (PDR) is investigated within a quantum many-body treatment with extended separable interactions able to encode the dependence of nuclear symmetry energy on density. A new picture of PDR is unveiled in terms of a combined dynamics of the neutron skin and of the core isovector polarization, which determines the isoscalar features of PDR while reproducing the isovector properties of Giant Dipole Resonance. The key role played by the variation with density of the symmetry energy on shaping the low-lying dipole response and its isoscalar-isovector structure is underlined. Our results provide insights for the challenge of clarifying the transition from skin oscillation to a highly bulk collective dynamics.

As a result of quantum correlations in the presence of particle interaction, many-body systems manifest a rich dynamical behaviour, which extends from elementary, single-particle excitations, to collective, sometimes non-perturbative, states with a coherent participation of many constituents [1–3].

The nature of the low-lying dipolar response in neutron-rich nuclei, below the Giant Dipole Resonance (GDR), observed as a resonance-like structure, exhausting a few percentages of the Energy Weighted Sum Rule (EWSR) [4–8] and ascribed to Pygmy Dipole Resonance (PDR) states, is still under discussion [9, 10]. The experimental results indicate puzzling properties that spark hot debates, demanding more data on a wider isospin and mass range. This data will allow to identify correlations between the measured features of PDR, such as energy position, EWSR, and polarizabilities, and the properties of nuclei, such as mass, isospin, and size of the neutron skin, or the parameters of the symmetry energy of the equation of state [11–13]. To this end, experimental facilities dedicated to nuclear photonics [14], either in operation or currently under commissioning, such as $HI\gamma S$ [15] and ELI [16, 17], can uncover the detailed structure of the PDR using next-generation gamma-ray sources [18].

Theoretically, the open questions are mainly concerned with the collectivity of these states, the energy centroid position, the fragmentation of the response and the role of symmetry energy [19–21]. In fact, while it was concluded that the symmetry energy term that defines the isospin contribution in the energy per particle $E/A(\rho, I) = E/A(\rho, I = 0) + b_{sym}(\rho)I^2$ [22] influences the dynamics of this mode [23–25], an isoscalar component in the vibrational structure was also evidenced [26–29].

In this Letter we demonstrate in a transparent manner the link between the symmetry energy and the isoscalar nature of PDR, a problem insufficiently clarified until now. We place special emphasis on the role of density dependence of the symmetry energy on the development of the low-lying E1 response in neutron rich nuclei.

Our study is based on a quantum many-body model which relies on the Tamm-Dancoff Approximation (TDA) and Random Phase Approximation (RPA) with extended separable interactions [30]. We generalise the Brown-Bolsterli model [31, 32] by introducing a densitydependent particle-hole residual interaction that encodes the behaviour of the symmetry energy below saturation. This model predicts the appearance of two non-trivial states, associated with PDR and GDR, which share all E1 EWSR, thereby manifesting specific collective features [30]. To address the important questions concerning the isoscalar-isovector structure of dipolar responses [33–36] and the macroscopic picture of the vibration of nucleons [37–39], it is enough to focus on the simpler TDA approach, since the inclusion of ground state correlations does not modify the main conclusions, see [30] for a detailed RPA treatment. For the E1 excitations, the separable ansatz for the residual interaction is $\bar{V}_{ph',hp'} =$ $\lambda_1 D_{ph} D_{p'h'}^*$, where $D_{ph} = \langle ph | \hat{D} | 0 \rangle = \langle p | \hat{d} | h \rangle \equiv Q_i$ are the particle-hole matrix elements of single-particle dipole operator $\hat{\vec{d}} = \frac{ZN}{A} (\frac{1}{Z} \sum_{i=1}^{Z} \hat{\vec{r}}_i - \frac{1}{N} \sum_{i=1}^{N} \hat{\vec{r}}_i)$ and \hat{D} is the one-body dipole operator $\hat{D} = \sum_{\mu,\nu} D_{\mu\nu} a^+_{\mu} a_{\nu}$. The selfconsistency requirement between the vibrating potential and the induced density variations for the diplar field, fixes the coupling constant λ_1 to $\lambda_1(\rho_0) = \frac{A^2}{NZ} \frac{10b_{sym}^{(pot)}(\rho_0)}{AR^2}$, with $R = 1.2A^{1/3}$, proportional to the potential symmetry energy $b_{sym}^{(pot)}(\rho_0)$ at saturation [30, 40]. However, the potential symmetry energy decreases with density, and a smaller value for the coupling constant of the particlehole interaction is expected at lower densities. Because a fraction of the nucleons is localised in a less dense surface region, we relax the condition of a unique coupling constant for all particle-hole interactions. We assume that only for a subsystem of particle-hole pairs, *i.e.*, $i, j \leq i_c$, at the saturation density, the interaction is given by $A_{ij} = \lambda_1(\rho_0) Q_i Q_j^*$, while for the subsystem at lower density $\rho_e, i.e., i, j > i_c$, the interaction is characterised by a weaker strength $A_{ij} = \lambda_3(\rho_e)Q_iQ_j^*$. If $i \leq i_c$ and $j > i_c$

or $i > i_c$ and $j \le i_c$, *i.e.*, for the coupling between the two subsystems, within a region of intermediate density, we consider $A_{ij} = \lambda_2(\rho_i)Q_iQ_j^*$. The values of λ_2 and λ_3 will reflect the behaviour of symmetry energy below normal density and therefore $\lambda_1(\rho_0) > \lambda_2(\rho_i) > \lambda_3(\rho_e)$. With this extended separable interaction the equations for the amplitudes that define the TDA excitation operators, $\Omega_{TDA}^{+(n)} = \sum_{i \le i_c} X_i^{(n)} a_p^+ a_h + \sum_{i > i_c} X_i^{(n)} a_p^+ a_h$, derived using the equation-of-motion method [41] within the linearisation approximation, are:

$$\epsilon_{i}X_{i}^{(n)} + \lambda_{1}Q_{i}\sum_{j\leq i_{c}}Q_{j}^{*}X_{j}^{n} + \lambda_{2}Q_{i}\sum_{j>i_{c}}Q_{j}^{*}X_{j}^{n} = E_{n}X_{i}^{(n)}$$

$$\epsilon_{i}X_{i}^{(n)} + \lambda_{2}Q_{i}\sum_{j\leq i_{c}}Q_{j}^{*}X_{j}^{n} + \lambda_{3}Q_{i}\sum_{j>i_{c}}Q_{j}^{*}X_{j}^{n} = E_{n}X_{i}^{(n)}(1)$$

for $i \leq i_c$ and for $i > i_c$, respectively. The conditions for nontrivial solutions of (1) together with the normalisation $\sum_{i} |X_{i}^{(n)}|^{2} = 1$ will determine the energy E_{n} of the state $|n\rangle = \Omega_{TDA}^{+(n)}|0\rangle$, as well as the the corresponding amplitudes that define the particle-hole structure of this state. Insightful analytical expressions are obtained in the degenerate case $\epsilon_i = \epsilon = \hbar \omega_0 = 41 A^{-1/3}$ MeV [1], where calculations are heavily simplified without affecting the generic physical properties. By introducing the quantities $\alpha = \sum_{i \leq i_c} |Q_i|^2$, $\beta = \sum_{i > i_c} |Q_i|^2$, from the EWSR associated with the E1 excitation corresponding to the unperturbed case, we notice that $m_1 =$ $\int ES(E)dE = \hbar\omega_0(\alpha + \beta) = \hbar^2/2m \cdot NZ/A$, where S(E)is the strength function (SF). The values for α and β are related to the number of protons $Z_c = Z$ and neutrons N_c which belongs to the nuclear core (nucleons at saturation density), $A_c = N_c + Z_c$, and the number of neutrons considered in excess N_e (nucleons at lower density), $N_e + N_c = N$. We then have $\hbar \omega_0 \alpha = \hbar^2 / 2m \cdot N_c Z / A_c$, $\hbar\omega_0\beta = \hbar^2/2m \cdot N_e Z^2/AA_c$ [24, 42]. In the degenerate case the condition for non-trivial solutions of (1) reduces to:

$$(E_n - \epsilon)^2 - (\lambda_1 \alpha + \lambda_3 \beta)(E_n - \epsilon) + (\lambda_1 \lambda_3 - \lambda_2^2) \alpha \beta = 0 \quad (2)$$

which yields two distinct energies $E_c^{(1)}, E_c^{(2)}$:

$$E_c^{(1,2)} = \epsilon + \frac{(\lambda_1 \alpha + \lambda_3 \beta)}{2} \left(1 \pm \sqrt{1 - \frac{4(\lambda_1 \lambda_3 - \lambda_2^2)\alpha\beta}{(\lambda_1 \alpha + \lambda_3 \beta)^2}} \right).$$
(3)

From the solutions for the amplitudes:

$$X_{i}^{(k)} = \frac{Q_{i}}{\sqrt{\alpha + \eta_{k}^{2}\beta}} , i \leq i_{c} ; \ X_{i}^{(k)} = \frac{\eta_{k}Q_{i}}{\sqrt{\alpha + \eta_{k}^{2}\beta}} , i > i_{c} ,$$

with $\eta_k = ((E_c^{(k)} - \epsilon) - \lambda_1 \alpha)/\lambda_2 \beta$, k = 1, 2, we observe that the transition amplitudes associated to the

two states

$$|n_{c,k}\rangle = \Omega_{TDA}^{(\kappa)+}|0\rangle = \left(\sum_{(ph)\leq i_c} \frac{D_{ph}}{\sqrt{\alpha+\eta_k^2\beta}} a_p^+ a_h + \sum_{(ph)>i_c} \frac{\eta_k D_{ph}}{\sqrt{\alpha+\eta_k^2\beta}} a_p^+ a_h\right)|0\rangle,$$

(1)

are $\langle n_{c,k} | \hat{D} | 0 \rangle = \sum_{i} Q_i X_i^{(k)*} = (\alpha + \eta_k \beta) / \sqrt{\alpha + \eta_k^2 \beta}.$ Then the total unperturbed transition probability will distribute only among these two states, *i.e.*, $|\langle n_{c,1}|\hat{D}|0\rangle|^2 + |\langle n_{c,2}|\hat{D}|0\rangle|^2 = \alpha + \beta = \sum_i |Q_i|^2$ indicating collective features for both of them. It is obvious that in the limit $\lambda_1 = \lambda_2 = \lambda_3$ we return to the standard situation with only one collective state, since the transition amplitude of the state with higher energy goes to $\alpha + \beta$, while the transition amplitude of the state with energy ϵ becomes zero. This clearly shows that the decrease with density of the symmetry energy determines the emergence of an additional collective state, exhausting a part of the E1 transition amplitude in the TDA and a fraction of the EWSR in the RPA [30]. Within this model we investigate the macroscopic picture of nucleon vibrations for these states and inquire about the structure of the degrees of freedom involved in the PDR response following the approach of Brown [43] for an E1excitation along the z-axis. We assume that in the configuration space the ground state has a Hartree structure, namely $\Psi_{GS}(z_1, z_2, ..., z_A) = \phi_1(z_1)\phi_2(z_2)...\phi_A(z_A)$. If $\hat{\rho}(z) = \sum_{l=1}^{Z+N_c+N_e} \delta(\hat{z}_l - z)$ is the local density operator, then the ground state density distribution is given by $\rho_0(z) = \langle GS | \hat{\rho}(z) | GS \rangle = \sum_{l=1}^{A} \int \delta(z_l - z) |\phi_l(z_l)|^2 dz_l = \rho_{0,p}(z) + \rho_{0,n_c}(z) + \rho_{0,n_e}(z)$. With the absorption of an E1 photon the final states $|n_{c,k}(t)\rangle = e^{-iE_c^{(k)}t/\hbar}\Omega_{TDA}^{(k)+}|GS\rangle$, have in the configuration space, to first order in the amplitudes C_k , the structure:

$$\Psi_{c,k}(z_1,...,z_A) = \phi_1(z_1)...\phi_A(z_A) + C_k e^{-\imath\omega_k t} \left(\sum_{l \le A_c} \tau_{3l} z_l \phi_1(z_1)...\phi_A(z_A) + \sum_{l > A_c} \tau_{3l} \eta_k z_l \phi_1(z_1)...\phi_A(z_A) \right)$$

where $\tau_{3l} = +1$ (-1) for neutrons (protons), $\omega_k = E_k/\hbar$. The time-dependent local density for these states is:

$$\rho(z,t) = \langle n_{c,k}(t) | \hat{\rho}(z) | n_{c,k}(t) \rangle = \rho_0(z) + 2C_k \cos \omega_k t \int dz_1 dz_2 \dots dz_A \sum_{j=1}^A \delta(z_j - z) \times \sum_{q=1}^Z z_q |\phi_1(z_1)|^2 \dots |\phi_A(z_A)|^2 - \sum_{q=Z+1}^{A_c} z_q |\phi_1(z_1)|^2 \dots |\phi_A(z_A)|^2 - \sum_{q=A_c+1}^A \eta_k z_q |\phi_1(z_1)|^2 \dots |\phi_A(z_A)|^2)$$

(

Then the density variation $\delta \rho(z,t) = \rho(z,t) - \rho_0(z)$ has contributions from the protons and neutrons of the core,

as well as from the excess neutrons

$$\delta\rho(z,t) \propto z(\rho_{0,p}(z) - \rho_{0,n_c}(z) - \eta_k \rho_{0,n_e}(z)) \cos \omega_k t , \quad (4)$$

showing a Goldhaber-Teller dynamics for these three nucleonic systems with a frequency ω_k specific to each normal mode. This generalises the semiclassical picture of the GDR, described by Brown [43], through the inclusion of the degrees of freedom associated with excess neutrons. For a more detailed analytical analysis of the structure of these vibrations we adopt an approximate expression for the two energies, valid if $\lambda_1 \alpha \gg \lambda_3 \beta$:

$$E_c^{(1)} \approx \epsilon + (\lambda_1 \alpha + \lambda_3 \beta) ; E_c^{(2)} \approx \epsilon + \frac{(\lambda_1 \lambda_3 - \lambda_2^2) \alpha \beta}{(\lambda_1 \alpha + \lambda_3 \beta)} .$$
(5)

The energy $E_c^{(1)} = E_c^{(GDR)}$ corresponds to the GDR and

$$\eta_1 = \frac{E_c^{(GDR)} - \epsilon - \lambda_1 \alpha}{\lambda_2 \beta} = \frac{\lambda_3}{\lambda_2} > 0.$$
 (6)

From (4) the proton and neutron density oscillations are:

$$\delta \rho_p(z,t) \propto z \rho_{0,p}(z) \cos \omega_{GDR} t$$
, (7)

$$\delta\rho_n(z,t) \propto -z(\rho_{0,n_c}(z) + \frac{\lambda_3}{\lambda_2}\rho_{0,n_e}(z))\cos\omega_{GDR}t \ . \tag{8}$$

Since η_1 is positive, all neutrons oscillate against protons, in agreement with the isovector character of GDR. The neutronic density variation results from in-phase oscillations of the neutrons of the core and of excess neutrons, the two terms having the same sign in (8).

A different picture holds true for the second state, associated to PDR, which has an energy closer to the distance between shells, $E_c^{(2)} = E_c^{(PDR)} \cong \epsilon$. In this case

$$\eta_2 = \frac{E_c^{(PDR)} - \epsilon - \lambda_1 \alpha}{\lambda_2 \beta} \approx -\frac{\lambda_1 \alpha}{\lambda_2 \beta} < 0 .$$
 (9)

The proton and neutron density variations are

$$\delta \rho_p(z,t) \propto z \rho_{0,p}(z) \cos \omega_{PDR} t$$
, (10)

$$\delta\rho_n(z,t) \propto -z(\rho_{0,n_c}(z) + \eta_2\rho_{0,n_e}(z))\cos\omega_{PDR}t \ . \ (11)$$

Since $\eta_2 < 0$ the excess neutrons oscillate out of phase with the neutrons of the core, a feature determined by the hierarchy among the values of coupling constants, and, moreover, will oscillate in phase with the protons. From Eqs. (10), (11) we observe that the core does not remain inert, but performs an isovector oscillation with the frequency ω_{PDR} as illustrated in Fig. 1. The core polarization shown by our model represents a significant correction of the classical scenario which interprets the PDR as an oscillation of neutron skin against an inert

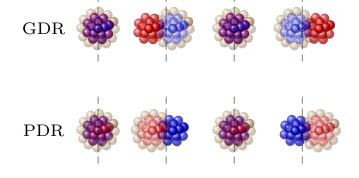


FIG. 1: (Color online) The macroscopic picture of the protons (red), of neutrons of the core (blue) and of neutrons in excess (grey) vibrations for the GDR and PDR modes as predicted by the schematic model.

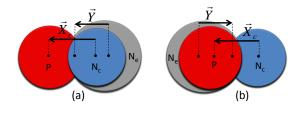


FIG. 2: (Color online) The coordinates X_c and Y for: (a) GDR (b) PDR, see the text.

core [39]. Assuming $\rho_{0,n_e}/\rho_{0,n_c} \approx N_e/N_c$ the density variation of the neutrons becomes

$$\delta \rho_n(z,t) \propto z \rho_{0,n_c}(z) \left(\frac{\lambda_1 A}{\lambda_2 Z} - 1\right) \cos \omega_{PDR} t$$
. (12)

For $\lambda_1 A > \lambda_2 Z$ an inspection of Eqs. (10), (12) indicates that the proton and neutron densities oscillate in phase, revealing an isoscalar character of the PDR. This picture of GDR and PDR is supported by numerical results obtained within a transport approach based on Vlasov equation [24, 29]. For ¹⁴⁸Sn with $N_e = 48$, the time evolution of the distance between the Center of Mass (CM) of protons and the CM of neutrons of the core $\vec{X}_c(t) = \vec{R}_p(t) - \vec{R}_{n,c}(t)$, as well as the distance between the CM of the core and the CM of excess neutrons $\vec{Y}(t) = \vec{R}_c(t) - \vec{R}_{n,e}(t)$, see Fig. 2, were obtained using an asystiff EOS [22]. The same collective coordinates can be derived from the schematic model by integrating the position vector over the corresponding density variations defined above. The dipole moment is expressed as $\vec{D}(t) = \frac{ZN_c}{A_c}\vec{X}_c(t) + \frac{ZN_c}{A}\vec{Y}(t) = \vec{D}_c(t) + \vec{D}_Y(t)$. From the imaginary part of its Fourier transform, the S(E) was decomposed as a sum accounting for both degrees of freedom $S(E) = s_0 \Im(D(\omega)) = s_0(\Im(D_c(\omega)) + \Im(D_Y(\omega))) \equiv$ $S_C(E) + S_Y(E)$ [25], see also [44] for an analogous analvsis of dipolar oscillations in a coupled boson-fermion system. The EWSR determined from numerical S(E),

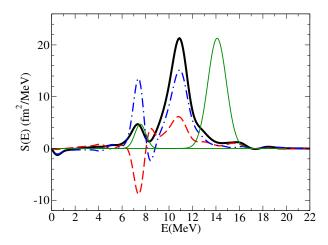


FIG. 3: (Color online) The total E1 strength function S(E) (black (solid) line), the SF's $S_C(E)$ associated to core excitation (blue (dot-dashed) line) and $S_Y(E)$ of the neutrons in excess vibration (red (dashed) line) for ¹⁴⁸Sn, as obtained from Vlasov simulations, see the text. The S(E) corresponding to the schematic model is shown with green (solid) line.

3, differs by few percentages from the exsee Fig. pected TRK sum-rule [25]. For comparison, we show in Fig. 3 the total E1 S(E) as predicted by the schematic model, using a gaussian folding with widths 0.44 MeV and 1.23 MeV, for PDR and GDR, respectively (solid green lines). The selected values for the coupling constants $\lambda_2/\lambda_1 = 0.6, \lambda_3/\lambda_1 = 0.3$ and $b_{sym}^{(pot)}(\rho_0) = 16$ MeV are similar to those discussed in [30] and determine in an RPA treatment an energy centroid $E_c^{(PDR)} = 7.6$ MeV and an exhausted EWSR fraction $f_{PDR} = 4\%$ when $N_e = 48$. A good agreement between the two approaches for the PDR centroid and associated EWSR is evidenced, while for GDR the difference in centroid positions is related to a weaker isovector restoring force in finite inhomogeneus systems in Vlasov simulations. For vibrations along z-axis, if $X_c(\omega)$ and $Y(\omega)$ have the same sign the core neutrons and neutrons in excess oscillate in phase and all neutrons are out of phase with the protons, see Fig. 2. In Fig. 3 this is true for the high energy peak of S(E), in agreement with the dynamics of GDR. When $X_c(\omega)$ and $Y(\omega)$ have opposite signs, the neutrons in excess are in phase with protons and out of phase with respect to the core neutrons, see Fig. 2. This is the case for the low energy peak, around 7.5 MeV in Fig. 3, a picture which agrees with the dynamics found in the schematic model for PDR, see Eqs. (10), (11). At the PDR peak, $X_c \neq 0$ indicate the core polarization, as is also seen in the schematic model.

The transition densities derived from the schematic model are represented in Fig. 4 (a) and (b) for the two modes, in the case of 148 Sn. A Fermi-type density distribution for neutrons and protons was assumed

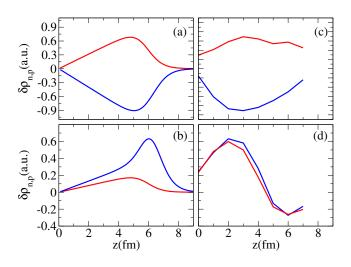


FIG. 4: (Color online) a) The transition densities for protons (red lines) and neutrons (blue lines) in 148 Sn for: (a) GDR from the schematic model; (b) Same as in (a) but for PDR; (c) GDR from Vlasov model. (d) Same as in (c) but for PDR. The normalization was obtained from the condition to have the same values for the neutron peaks in (a) and (c) as well as in (b) and (d).

and $\rho_{0,n_e}(z) = \rho_{0,n}(z) - \rho_{0,p}(z)$ [45], obtaining for neutron (proton) radii the values $R_n(R_p) = 5.22(4.80)$ These exhibit an isovector structure for GDR, fm. as well as the isoscalar character of PDR. The maximum for the neutron transition densities, close to the surface, is essentially due to the neutron skin. We compared these results with the transition densities $\delta \rho_{n,p}(E,z) = \int \delta \rho_{n,p}(z,t) \sin(Et/\hbar) dt$ derived from the densities $\delta \rho_{n,p}(z,t)$ extracted from Vlasov simulations [25, 46, 47] for ¹⁴⁸Sn at the energies corresponding to the GDR and PDR peaks of the S(E) shown in Fig. 3. We remark the agreement between the two models, both predicting an isoscalar character of neutron-proton oscillations for PDR. The differences observed can be ascribed to the presence of other excitation components, driven by the isoscalar terms of residual interaction in Vlasov approach not present in the schematic model [29, 36].

In conclusion, our study indicates that around the neutron separation energy a collective component of the E1nuclear response becomes visible exhausting some percentage of the EWSR. It was shown that its existence and the isoscalar character are determined by the variation with density of the symmetry energy, which induces a partial decoupling of excess neutrons. For PDR a complex picture of nucleon vibrations resulted, involving both the neutron skin oscillation and isovector core excitation. In the same energy region states of other physical origin exist, *e.g.*, quasiparticles noncollective excitation [34], toroidal [48, 49] or isoscalar dipole [50]. The disentanglement of different components is a challenge, theoretically as well as experimentally. The recent possibility to achieve experimentally structured gamma rays which carry orbital angular momentum opens new opportunities to study selectively the nuclear response in the PDR-region by using twisted photons with different angular momenta [51]. The model can be extended to other collective modes where a pygmy-like structure manifests, *e.g.*, in nuclear or metallic clusters [52].

Acknowledgments V.B. and A.I.N. were supported by a grant from Romanian National Authority for Scientific Research, CNCS-UEFISCDI, Project No. PN-III-P4-ID-PCCF-2016-0164, within PNCDI III and by the project 29 ELI RO financed by the Institute of Atomic Physics. Partial funding by the European Union's Horizon 2020 research and innovation program under Grant No. 654002 is acknowledged by M.C.. V.B. and A.I.N. acknowledge discussions with D. Balabanski and D. Stutman on the applications of structured gamma beams. V.B. warmly thanks A. Bonaccorso, M.Di Toro, P. Schuck, H. Wolter for the fruitful discussions in occasion of the 80th celebration of Massimo Di Toro in Catania, Italy 2019.

- [1] P. Ring and P. Schuck, <u>The nuclear many-body problem</u> (Springer Science & Business Media, 2004).
- [2] U. Fano, Rev. Mod. Phys. 64, 313 (1992), URL https: //link.aps.org/doi/10.1103/RevModPhys.64.313.
- [3] E. Lipparini, <u>Modern Many-Particle Physics: Atomic Gases</u> (World Scientific Publishing Company, 2008).
- [4] A. Zilges, S. Volz, M. Babilon, T. Hartmann, P. Mohr, and K. Vogt, Physics Letters B 542, 43 (2002), ISSN 0370-2693, URL http://www.sciencedirect.com/ science/article/pii/S0370269302023092.
- [5] P. Adrich, A. Klimkiewicz, M. Fallot, K. Boretzky, T. Aumann, D. Cortina-Gil, U. D. Pramanik, T. W. Elze, H. Emling, H. Geissel, et al. (LAND-FRS Collaboration), Phys. Rev. Lett. 95, 132501 (2005), URL https://link. aps.org/doi/10.1103/PhysRevLett.95.132501.
- [6] O. Wieland, A. Bracco, F. Camera, G. Benzoni, N. Blasi, S. Brambilla, F. C. L. Crespi, S. Leoni, B. Million, R. Nicolini, et al., Phys. Rev. Lett. 102, 092502 (2009), URL https://link.aps.org/doi/10. 1103/PhysRevLett.102.092502.
- [7] D. M. Rossi, P. Adrich, F. Aksouh, H. Alvarez-Pol, T. Aumann, J. Benlliure, M. Böhmer, K. Boretzky, E. Casarejos, M. Chartier, et al., Phys. Rev. Lett. 111, 242503 (2013), URL https://link.aps.org/doi/ 10.1103/PhysRevLett.111.242503.
- [8] O. Wieland, A. Bracco, F. Camera, R. Avigo, H. Baba, N. Nakatsuka, T. Aumann, S. R. Banerjee, G. Benzoni, K. Boretzky, et al., Phys. Rev. C 98, 064313 (2018), URL https://link.aps.org/doi/ 10.1103/PhysRevC.98.064313.
- [9] A. Bracco, E. Lanza, and A. Tamii, Progress in Particle and Nuclear Physics 106, 360 (2019), ISSN 0146-6410, URL http://www.sciencedirect.com/science/ article/pii/S0146641019300031.
- [10] R. A. Broglia, F. Barranco, A. Idini, G. Potel, and

E. Vigezzi, Physica Scripta **94**, 114002 (2019), URL https://doi.org/10.1088%2F1402-4896%2Fab2431.

- [11] O. Wieland and A. Bracco, Progress in Particle and Nuclear Physics 66, 374 (2011), ISSN 0146-6410, particle and Nuclear Astrophysics, URL http://www.sciencedirect.com/science/article/ pii/S014664101100038X.
- T. Aumann and T. Nakamura, Physica Scripta T152, 014012 (2013), URL https://doi.org/10.1088% 2F0031-8949%2F2013%2Ft152%2F014012.
- [13] D. Savran, T. Aumann, and A. Zilges, Progress in Particle and Nuclear Physics 70, 210 (2013), ISSN 0146-6410, URL http://www.sciencedirect.com/science/ article/pii/S0146641013000057.
- [14] V. Nedorezov and A. Savelev-Trofimov, Physics of Atomic Nuclei 80, 1477 (2017).
- [15] H. R. Weller, M. W. Ahmed, H. Gao, W. Tornow, Y. K. Wu, M. Gai, and R. Miskimen, Progress in Particle and Nuclear Physics 62, 257 (2009), ISSN 0146-6410, URL http://www.sciencedirect.com/science/ article/pii/S0146641008000434.
- [16] F. Camera, H. Utsunomiya, V. Varlamov, D. Filipescu, V. Baran, A. Bracco, G. Colo, I. Gheorghe, T. Glodariu, C. Matei, et al., Rom. Rep. Phys 68, S539 (2016).
- [17] S. Gales, K. A. Tanaka, D. L. Balabanski, F. Negoita, D. Stutman, O. Tesileanu, C. A. Ur, D. Ursescu, I. Andrei, S. Ataman, et al., Reports on Progress in Physics 81, 094301 (2018), URL https://doi.org/10.1088% 2F1361-6633%2Faacfe8.
- [18] C. F. Ndiaye, K. Cassou, P. Cornebise, K. Dupraz, D. Douillet, T. Le Barillec, C. Magueur, A. Martens, D. Nutarelli, Y. Peinaud, et al. (EuroGammaS Consortium), Phys. Rev. Accel. Beams 22, 093501 (2019), URL https://link.aps.org/doi/10.1103/ PhysRevAccelBeams.22.093501.
- [19] N. Paar, D. Vretenar, E. Khan, and G. Colò, Reports on Progress in Physics **70**, 691 (2007), URL https://doi. org/10.1088%2F0034-4885%2F70%2F5%2Fr02.
- [20] N. Paar, Journal of Physics G: Nuclear and Particle Physics 37, 064014 (2010), URL https://doi.org/10. 1088%2F0954-3899%2F37%2F6%2F064014.
- [21] X. Roca-Maza and N. Paar, Progress in Particle and Nuclear Physics 101, 96 (2018), ISSN 0146-6410, URL http://www.sciencedirect.com/science/ article/pii/S0146641018300334.
- [22] V. Baran, M. Colonna, V. Greco, and M. D. Toroj, Physics Reports 410, 335 (2005), ISSN 0370-1573, URL http://www.sciencedirect.com/science/ article/pii/S0370157305000025.
- [23] A. Carbone, G. Colò, A. Bracco, L.-G. Cao, P. F. Bortignon, F. Camera, and O. Wieland, Phys. Rev. C 81, 041301 (2010), URL https://link.aps.org/doi/ 10.1103/PhysRevC.81.041301.
- [24] V. Baran, B. Frecus, M. Colonna, and M. Di Toro, Phys. Rev. C 85, 051601 (2012), URL https://link.aps.org/ doi/10.1103/PhysRevC.85.051601.
- [25] V. Baran, M. Colonna, M. Di Toro, A. Croitoru, and D. Dumitru, Phys. Rev. C 88, 044610 (2013), URL https://link.aps.org/doi/10.1103/PhysRevC. 88.044610.
- [26] E. G. Lanza, A. Vitturi, M. V. Andrés, F. Catara, and D. Gambacurta, Phys. Rev. C 84, 064602 (2011), URL https://link.aps.org/doi/10.1103/PhysRevC. 84.064602.

- [27] X. Roca-Maza, G. Pozzi, M. Brenna, K. Mizuyama, and G. Colò, Phys. Rev. C 85, 024601 (2012), URL https: //link.aps.org/doi/10.1103/PhysRevC.85.024601.
- [28] P. Papakonstantinou, H. Hergert, and R. Roth, Phys. Rev. C 92, 034311 (2015), URL https://link.aps.org/ doi/10.1103/PhysRevC.92.034311.
- [29] H. Zheng, S. Burrello, M. Colonna, and V. Baran, Phys. Rev. C 94, 014313 (2016), URL https://link.aps.org/ doi/10.1103/PhysRevC.94.014313.
- [30] V. Baran, D. I. Palade, M. Colonna, M. Di Toro, A. Croitoru, and A. I. Nicolin, Phys. Rev. C 91, 054303 (2015), URL https://link.aps.org/doi/10. 1103/PhysRevC.91.054303.
- [31] G. E. Brown and M. Bolsterli, Phys. Rev. Lett. 3, 472 (1959), URL https://link.aps.org/doi/10.1103/ PhysRevLett.3.472.
- [32] G. Brown, J. Evans, and D. Thouless, Nuclear Physics 24, 1 (1961), ISSN 0029-5582, URL http://www.sciencedirect.com/science/article/ pii/0029558261910112.
- [33] D. Savran, M. Babilon, A. M. van den Berg, M. N. Harakeh, J. Hasper, A. Matic, H. J. Wörtche, and A. Zilges, Phys. Rev. Lett. 97, 172502 (2006), URL https://link.aps.org/doi/10. 1103/PhysRevLett.97.172502.
- [34] N. Tsoneva and H. Lenske, Phys. Rev. C 77, 024321 (2008), URL https://link.aps.org/doi/10. 1103/PhysRevC.77.024321.
- [35] N. Paar, Y. F. Niu, D. Vretenar, and J. Meng, Phys. Rev. Lett. 103, 032502 (2009), URL https://link.aps.org/ doi/10.1103/PhysRevLett.103.032502.
- [36] S. Burrello, M. Colonna, G. Colò, D. Lacroix, X. Roca-Maza, G. Scamps, and H. Zheng, Phys. Rev. C 99, 054314 (2019), URL https://link.aps.org/doi/10. 1103/PhysRevC.99.054314.
- [37] N. Ryezayeva, T. Hartmann, Y. Kalmykov, H. Lenske, P. von Neumann-Cosel, V. Y. Ponomarev, A. Richter, A. Shevchenko, S. Volz, and J. Wambach, Phys. Rev. Lett. 89, 272502 (2002), URL https://link.aps.org/ doi/10.1103/PhysRevLett.89.272502.
- [38] R. Schwengner, G. Rusev, N. Tsoneva, N. Benouaret, R. Beyer, M. Erhard, E. Grosse, A. R. Junghans, J. Klug, K. Kosev, et al., Phys. Rev. C 78,

064314 (2008), URL https://link.aps.org/doi/10. 1103/PhysRevC.78.064314.

- [39] E. G. Lanza, A. Vitturi, and M. V. Andrés, Phys. Rev. C 91, 054607 (2015), URL https://link.aps.org/doi/ 10.1103/PhysRevC.91.054607.
- [40] A. Bohr and B. R. Mottelson, <u>Nuclear Structure, Vol. II: Nuclear Deformations</u>, vol. 2 (World Scientific, 1998).
- [41] D. Rowe, <u>Nuclear Collective Motion: Models and Theory</u> (World Scientific, 2010).
- [42] V. Baran, B. Frecus, M. Colonna, M. Di Toro, and R. Zus, ROMANIAN JOURNAL OF PHYSICS 57, 36 (2012).
- [43] G. Brown, Unified Theory of Nuclear Models (North-Holland, 1964).
- [44] T. Maruyama and G. F. Bertsch, Phys. Rev. A 77, 063611 (2008), URL https://link.aps.org/doi/10. 1103/PhysRevA.77.063611.
- [45] P. Van Isacker, M. A. Nagarajan, and D. D. Warner, Phys. Rev. C 45, R13 (1992), URL https://link.aps. org/doi/10.1103/PhysRevC.45.R13.
- [46] R. Tabacu, M. Raportaru, E. Slusanschi, V. Baran, and A. Nicolin, Rom. Jour. Phys 60, 1441 (2015).
- [47] M. Urban, Phys. Rev. C 85, 034322 (2012), URL https: //link.aps.org/doi/10.1103/PhysRevC.85.034322.
- [48] A. Repko, P.-G. Reinhard, V. O. Nesterenko, and J. Kvasil, Phys. Rev. C 87, 024305 (2013), URL https: //link.aps.org/doi/10.1103/PhysRevC.87.024305.
- [49] A. Repko, V. O. Nesterenko, J. Kvasil, and P.-G. Reinhard, The European Physical Journal A 55, 242 (2019), ISSN 1434-601X, URL https://doi.org/10. 1140/epja/i2019-12770-x.
- [50] P. Papakonstantinou, H. Hergert, V. Y. Ponomarev, and R. Roth, Phys. Rev. C 89, 034306 (2014), URL https: //link.aps.org/doi/10.1103/PhysRevC.89.034306.
- [51] Y. Taira, T. Hayakawa, and M. Katoh, Scientific Reports 7, 5018 (2017), URL https://doi.org/10.1038/ s41598-017-05187-2.
- [52] D. I. Palade and V. Baran, Journal of Physics B: Atomic, Molecular and Optical Physics 49, 175101 (2016), URL https://doi.org/10.1088%2F0953-4075% 2F49%2F17%2F175101.