Elastic α -¹²C scattering at low energies with the sharp resonant 0^+_3 state of ¹⁶O

Shung-Ichi Ando¹,

School of Mechanical and ICT convergence engineering, Sunmoon University, Asan, Chungnam 31460, Republic of Korea

An inclusion of sharp resonant 0_3^+ state of ¹⁶O and first excited 2_1^+ state of ¹²C in a study of *s*-wave elastic α -¹²C scattering at low energies is investigated in an effective Lagrangian approach. The elastic scattering amplitude is parted into two; one is for the sharp resonant 0_3^+ state of ¹⁶O parameterized by Breit-Wigner formula, and the other is for a non-resonant part of the amplitude parameterized by effective range expansion. In the non-resonant part of the amplitude, a contribution from the 2_1^+ state of ¹²C is included. We discuss a large correlation between a coupling for the 2_1^+ state of ¹²C and an effective range parameter Q_0 as well as a necessity of inclusion of a vertex correction for the initial and final α -¹²C states. After fixing parameters appearing in the amplitudes by using experimental data, we calculate asymptotic normalization coefficients for ground 0_1^+ state and first excited 0_2^+ state of ¹⁶O and compare them to previous results found in literature.

PACS(s): 11.10.Ef, 24.10.-i, 25.55.-e, 26.20.Fj

¹mailto:sando@sunmoon.ac.kr

1. Introduction

The radiative α capture on ¹²C, ¹²C(α, γ)¹⁶O, is a key reaction to determine the ratio of ¹²C/¹⁶O producing in stars [1]. Due to subthreshold $l_{i-th}^{\pi} = 1_1^-$ and 2_1^+ states of ¹⁶O just below α -¹²C breakup threshold, the radiative α capture reaction will be *E*1 and *E*2 transitions dominant while a small contribution comes out of so-called cascade transitions where α and ¹²C first form an excited bound state of ¹⁶O and it subsequently decays down to ground 0_1^+ state of ¹⁶O. Asymptotic normalization coefficients (ANCs) of the bound states of ¹⁶O play an important role to estimate the radiative α capture rates, equivalently astrophysical *S*-factor at Gamow-Peak energy, $E_G = 0.3$ MeV, for *R*-matrix analysis [2]. Values of the ANCs for the subthreshold 1_1^- and 2_1^+ states of ¹⁶O are converging in both theory and experiment while scattered values for 3_1^- , 0_2^+ , and 0_1^+ states of ¹⁶O are found in literature. During the last half century, numerous experimental and theoretical studies related to the radiative α capture reaction have been carried out. For review, see, e.g., Refs. [3, 4, 5, 6] and references therein.

In our recent works, we constructed an effective field theory (EFT) for the ${}^{12}C(\alpha,\gamma){}^{16}O$ reaction at E_G [7], parameters appearing in an effective Lagrangian were fitted to experimental data for elastic α -¹²C scattering [8, 9, 10] and S_{E1} factor of the ¹²C(α,γ)¹⁶O reaction through the E1 transition [11], and a value of the S_{E1} factor at E_G was estimated in the theory for the first time $[11]^2$ An EFT may provide us a model independent method for theoretical calculation at low energies, in which one needs to introduce a separation (momentum) scale between relevant physical degrees of freedom at low energy and irrelevant degrees of freedom at high energy. An effective Lagrangian is constructed using the relevant low-energy degrees of freedom and expanded in terms of the number of derivatives order by order. The irrelevant degrees of freedom are integrated out of an effective Lagrangian, and effects from those at high energy are presumed to be embedded in coefficients of terms appearing in an effective Lagrangian. Those coefficients are theoretically obtained from its mother theory while they are practically fixed by using experimental data. The derivative expansion scheme provides us a perturbative expansion, which is useful to estimate a theoretical error for a reaction in question. For review for EFTs, see, e.g., Refs. [13, 14, 15, 16, 17]. In our previous works, we incorporate broad resonant 1_2^- and 3_2^- states of ¹⁶O in the reaction amplitudes using effective range expansion but could not include sharp resonant 0_3^+ and 2_2^+ states of ¹⁶O [10, 11]. In this work, we study an inclusion of a sharp resonant 0_3^+ state of ¹⁶O, along with a first excited 2_1^+ state of ¹²C, in the elastic α -¹²C scattering for l = 0 channel.

Counting rules for a resonant state, for which one includes the Coulomb interaction between two charged particles, are discussed by Higa, Hammer, and van Kolck for a halolike system [18], and by Gelman for a resonance state in a Breit-Wigner form [19]. We follow a prescription suggested by Higa, Hammer, and van Kolck to rewrite a scattering amplitude presented in terms of effective range parameters to an amplitude presented by using a Breit-Wigner formula. We also follow another prescription by Gelman to separate a scattering amplitude into two parts; one is an amplitude for a sharp resonant 0_3^+ state

²Recently, we apply the EFT to a study for β delayed α emission from ¹⁶N [12].

of ¹⁶O, and the other is that for the rest of a non-resonant part of the amplitude. As we discussed in our previous work [8], because of a modification of the counting rules for the elastic α -¹²C scattering at low energies, we include the terms up to p^6 order in the effective range expansion, where p is the magnitude of relative momentum between α and ¹²C. In this work, parameters appearing in the amplitudes are fixed by using the following experimental data; binding energies for bound states and a resonant energy and a width for a resonant state of ¹⁶O and phase shift data for elastic α -¹²C scattering reported by Tischhauser *et al.* [20]. Because the energy range for the experimental data reported by Tischhauser *et al.* is $2.6 \leq E_{\alpha} \leq 6.62$ MeV, where E_{α} is the α energy in laboratory frame ³, we include a first excited 2_1^+ state of ¹²C whose excited energy is $E(2_1^+) = 4.44$ MeV in the present study. We also include a vertex correction for initial and final state interactions between α and ¹²C in a phenomenological way.

Two parameters appearing in the scattering amplitude for the sharp resonance state are fixed by experimental values for resonance energy and width for the 0_3^+ state of ¹⁶O while two effective parameters appearing in the non-resonant part of the amplitude are fixed by using binding energies of ground 0_1^+ state and first excited 0_2^+ state of ¹⁶O. For other four parameters, P_0 and Q_0 for the effective range parameters, a coupling constant \tilde{g}_0 for a contribution from the 2_1^+ state of ¹²C, and a constant R_2 for a vertex correction for the initial and final states of α and ¹²C, are fitted to experimental phase shift data δ_0 for the elastic α -¹²C scattering for l = 0 channel. We find that the experimental data including the sharp resonant 0_3^+ state of ¹⁶O at the energy range, $2.6 \leq E_{\alpha} \leq 6.62$ MeV, reported by Tischhauser *et al.* are well reproduced while a coupling \tilde{g}_0 is not fixed by using the phase shift data because of a large correlation with Q_0 . We then calculate asymptotic normalization coefficients (ANCs) for the 0_1^+ and 0_2^+ states of ¹⁶O and compare our results with those found in previous studies.

The present article is organized as follows. In section 2, an effective Lagrangian for elastic α -¹²C scattering for l = 0 channel including a sharp resonant 0^+_3 state of ¹⁶O and a first excited 2^+_1 state of ¹²C are displayed. In section 3, scattering amplitudes for the part of the sharp resonance 0^+_3 state of ¹⁶O and for the rest of the non-resonant part of the amplitude are derived. In section 4, four parameters are fixed by using the two binding energies and a resonant energy and a width of the 0^+_1 , 0^+_2 , and 0^+_3 states of ¹⁶O and remaining parameters are fitted to the experimental phase shift data for the elastic α -¹²C scattering for l = 0 channel. We then calculate ANCs for the 0^+_1 and 0^+_2 states of ¹⁶O and compare our results to those found in previous works. In section 5, results and discussion of the present work are presented.

2. Effective Lagrangian

An effective Lagrangian to derive a scattering amplitude for a study of s-wave elastic α -¹²C scattering at low energies including a sharp resonant 0_3^+ state of ¹⁶C and a first

³One has a relation $E_{\alpha} = \frac{4}{3}E$ where E is the total kinetic energy of α and ¹²C in center of mass frame.

excited 2_1^+ state of ¹²C may be written as [7, 8, 9, 21]

$$\mathcal{L} = \phi_{\alpha}^{\dagger} \left(iD_{0} + \frac{\vec{D}^{2}}{2m_{\alpha}} + \cdots \right) \phi_{\alpha} + \phi_{C}^{\dagger} \left(iD_{0} + \frac{\vec{D}^{2}}{2m_{C}} + \cdots \right) \phi_{C} \\
+ \phi_{C,ij}^{(l=2)\dagger} \left(iD_{0} + \frac{1}{2m_{C}} \vec{D}^{2} - \Delta_{(2)} + \cdots \right) \phi_{C,ij}^{(l=2)} \\
+ \sum_{n=0}^{3} C_{n}^{(rs)} d_{(rs)}^{\dagger} \left[iD_{0} + \frac{\vec{D}^{2}}{2(m_{\alpha} + m_{C})} \right]^{n} d_{(rs)} - y_{(rs)} \left[d_{(rs)}^{\dagger} (\phi_{\alpha}\phi_{C}) + (\phi_{\alpha}\phi_{C})^{\dagger} d_{(rs)} \right] \\
+ \sum_{n=0}^{3} C_{n}^{(nr)} d_{(nr)}^{\dagger} \left[iD_{0} + \frac{\vec{D}^{2}}{2(m_{\alpha} + m_{C})} \right]^{n} d_{(nr)} - y_{(nr)} \left[d_{(nr)}^{\dagger} (\phi_{\alpha}\phi_{C}) + (\phi_{\alpha}\phi_{C})^{\dagger} d_{(nr)} \right] \\
- y_{(rs)}' \left[d_{(rs)}^{\dagger} (\phi_{\alpha}O_{0}\phi_{C}) + (\phi_{\alpha}O_{0}\phi_{C})^{\dagger} d_{(rs)} \right] - y_{(nr)}' \left[d_{(nr)}^{\dagger} (\phi_{\alpha}O_{0}\phi_{C}) + (\phi_{\alpha}O_{0}\phi_{C})^{\dagger} d_{(nr)} \right] \\
- g_{0} \left[d_{(nr)}^{\dagger} \left(\phi_{\alpha}O_{2,ij}\phi_{C,ij}^{(l=2)} \right) + \left(\phi_{\alpha}O_{2,ij}\phi_{C,ij}^{(l=2)} \right)^{\dagger} d_{(nr)} \right] + \cdots, \qquad (1)$$

where ϕ_{α} (m_{α}) and ϕ_{C} (m_{C}) are scalar fields (masses) of α and ¹²C, respectively. D^{μ} is a covariant derivative, $D^{\mu} = \partial^{\mu} + i\mathcal{Q}A^{\mu}$ where \mathcal{Q} is a charge operator and A^{μ} is the photon field. The dots denote higher-order terms. $\phi_{C,ij}^{(l=2)}$ (Δ_2) is a field (an excited energy) for the first excited 2_1^+ state of ¹²C. $d_{(rs)}$ and $d_{(nr)}$ are composite fields of ¹⁶O consisting of α and ¹²C fields for l = 0 channel for the sharp resonant (rs) and the nonresonant (nr) parts, respectively, which are introduced for perturbative expansion around and 3, correspond to the effective range parameters of elastic α -¹²C scattering while the coupling constants $y_{(rs)}$ and $y_{(nr)}$ are redundant ⁴, which are conventionally taken as $y_{(rs)} = y_{(nr)} = \sqrt{2\pi/\mu}$. $y'_{(rs)}$ and $y'_{(nr)}$ are higher-order vertex corrections for $d_{(rs,nr)} - \alpha^{-12}$ C vertices at next-to-next-to leading order (NNLO). We note that we will not mix these two fields, $d_{(rs)}$ and $d_{(nr)}$, for the sharp resonant part and the non-resonant part of the amplitudes through the $y_{(rs)}$ and $y_{(nr)}$ interactions or the $y'_{(rs)}$ and $y'_{(nr)}$ interactions. In addition, we include the $y'_{(rs)}$ and $y'_{(nr)}$ interactions only in the initial and final states of α and ¹²C. We will discuss those issues later. g_0 is a coefficient for the transitions between s-wave α and first excited 2_1^+ state of ¹²C and the non-resonant part of the composite ¹⁶O field, $d_{(nr)}$. The operators are given as

$$O_{2,ij} = -\frac{\overleftrightarrow{D}_i}{M}\frac{\overleftrightarrow{D}_j}{M} + \frac{1}{3}\delta_{ij}\frac{\overleftrightarrow{D}^2}{M^2}, \quad O_0' = -\frac{\overleftrightarrow{D}^2}{M^2}, \quad i\frac{\overleftrightarrow{D}_i}{M} \equiv i\left(\frac{\overrightarrow{D}_C}{m_C} - \frac{\overleftarrow{D}_\alpha}{m_\alpha}\right)_i.$$
 (2)

3. Amplitudes for the elastic scattering

⁴In the denominator of the elastic scattering amplitudes, the couplings appear in the form, $C_n^{(rs,nr)}/y_{(rs,nr)}^2$ with n = 0, 1, 2, 3, and are fitted to, e.g., the effective range parameters, $1/a_0$, r_0 , P_0 , Q_0 , for l = 0, respectively. The $y_{(rs,nr)}$ couplings are redundant, and one can arbitrarily fix their values.

Figure 1: Diagrams for dressed ¹⁶O propagator. A thick (thin) dashed line represents a propagator of ¹²C (α), and a thick and thin double dashed line with and without a filled circle represent a dressed and bare ¹⁶O propagator, respectively. A shaded blob represents a set of diagrams consisting of all possible one-potential-photon-exchange diagrams up to infinite order and no potential-photon-exchange one.

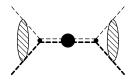


Figure 2: Diagram of the scattering amplitude. See the caption of Fig. 1 as well.

The elastic scattering amplitude A_0 is decomposed into two parts:

$$A_0 = A_0^{(rs)} + A_0^{(nr)}, (3)$$

where $A^{(rs)}$ is the amplitude for the sharp resonant 0_3^+ state of ¹⁶O parameterized by the Breit-Wigner formula and $A_0^{(nr)}$ is the scattering amplitude for the non-resonant contribution parameterized by the effective range expansion. Both the scattering amplitudes $A_0^{(rs)}$ and $A_0^{(nr)}$ are calculated from the diagrams de-

Both the scattering amplitudes $A_0^{(rs)}$ and $A_0^{(nr)}$ are calculated from the diagrams depicted in Figs. 1 and 2. For the elastic scattering amplitude for the sharp resonant 0_3^+ state of ¹⁶O, we may first write it in terms of the effective range expansion as

$$A_0^{(rs)} = \frac{2\pi}{\mu} \frac{e^{2i\sigma_0} C_\eta^2 F(p)^2}{K_0^r(p) - 2\kappa H(\eta)}, \qquad (4)$$

with

$$e^{2i\sigma_0} = \frac{\Gamma(1+i\eta)}{\Gamma(1-i\eta)}, \quad C_{\eta}^2 = \frac{2\pi\eta}{e^{2\pi\eta}-1}, \quad H(\eta) = \psi(i\eta) + \frac{1}{2i\eta} - \ln(i\eta),$$
 (5)

where $\psi(z)$ is the digamma function. As mentioned before, p is the magnitude of relative momentum between α and ¹²C and $\eta = \kappa/p$ where κ is the inverse of the Bohr radius, $\kappa = Z_{\alpha}Z_{C}\mu\alpha_{E}$: Z_{α} and Z_{C} are the numbers of protons in α and ¹²C, μ is the reduced mass of α and ¹²C, and α_{E} is the fine-structure constant. We note that the Coulomb self-energy term, $-2\kappa H(\eta)$ is obtained from a bubble diagram due to propagation of the ground states of α and ¹²C. Here we have ignored the self-energy contribution from the 2_{1}^{+} state of ¹²C because the amplitude will be rewritten as the Breit-Wigner-like expression below, which has a sharp peak at the resonant energy E_r , and the off-peak energy contribution will be regarded as a higher order correction. The functions F(p) and $K_0^r(p)$ contain dynamics for the elastic scattering through the sharp resonant state. The function F(p) is a vertex correction of the initial and final state interactions between α and ¹²C while the function $K_0^r(p)$ is a polynomial function expanded around the unitary limit, which is presented in terms of the effective range parameters. Thus, one has

$$F(p) = 1 - \frac{1}{6}R_2p^2, \qquad (6)$$

$$K_0^r(p) = -\frac{1}{a_0^r} + \frac{1}{2}r_0^r p^2 - \frac{1}{4}P_0^r p^4 + Q_0^r p^6, \qquad (7)$$

where we have introduced a squared radius like parameter R_2 , $R_2 = -6y'_{(rs)}/(y_{(rs)}\mu^2)$ in Eq. (6), and the coefficients, $C_n^{(rs)}/y_{(rs)}^2$ with n = 0, 1, 2, 3, are replaced by the effective range parameters in Eq. (7).

Following a prescription suggested by Higa, Hammer, and van Kolck [18] to rewrite the amplitude parameterized by the effective range expansion to that by the Breit-Wigner formula, we have

$$A_0^{(rs)} = -\frac{2\pi}{\mu} \frac{e^{2i\sigma_0}}{\sqrt{2\mu E}} \frac{\frac{1}{2}\Gamma(E)F(p)^2}{Z_r D^r(E) + i\frac{1}{2}\Gamma(E)},$$
(8)

with

$$\Gamma(E) = \Gamma_r \frac{e^{2\pi\eta_r} - 1}{e^{2\pi\eta} - 1}, \qquad (9)$$

$$Z_{r}D^{r}(E) = E - E_{r} + Z_{r} \left\{ \left. \mu^{2}P_{0}^{r}(E - E_{r})^{2} - 8\mu^{3}Q_{0}^{r}(E + 2E_{r})(E - E_{r})^{2} \right. \\ \left. + 2\kappa \left[ReH(\eta) - ReH(\eta_{r}) - \frac{\partial}{\partial E}ReH(\eta) \right|_{E=E_{r}} (E - E_{r}) \right] \right\}, \quad (10)$$

$$Z_r^{-1} = \frac{\partial}{\partial E} D^r(E) \Big|_{E=E_r}, \quad Z_r = \frac{e^{2\pi\eta_r} - 1}{4\pi\kappa} \Gamma_r, \qquad (11)$$

where E is the energy of the α -¹²C system in the center of mass frame, $E = p^2/(2\mu)$, and E_r and Γ_r are the energy and the width of the resonant 0_3^+ state of ¹⁶O, which are related to two effective range parameters, a_0^r and r_0^r in Eq. (7). P_0^r can be fixed by using a condition that a large contribution from the Coulomb self-energy term to the p^4 term is cancelled with the P_0^r term. Thus, we have

$$P_0^r = 24\mu E_r Q_0^r - \frac{\kappa}{\mu^2} \frac{d^2}{dE^2} ReH(\eta) \bigg|_{E=E_r}, \qquad (12)$$

where Q_0^r can be chosen arbitrarily. Thus, the scattering amplitude $A_0^{(rs)}$ for the sharp resonant state is represented by the three parameters, R_2 , E_r , and Γ_r .

For the non-resonant amplitude $A_0^{(nr)}$, we have

$$A_0^{(nr)} = \frac{2\pi}{\mu} \frac{e^{2i\sigma_0} C_\eta^2 F(p)^2}{K_0(p) - 2\kappa \left[H(\eta) + \frac{2\tilde{g}_0^2}{3\mu^4} H_2(\tilde{\eta})\right]},$$
(13)

with $\tilde{g}_0 = g_0/y_{(nr)}$ and

$$H_2(\tilde{\eta}) = W_2(\tilde{p})H(\tilde{\eta}), \quad W_2(\tilde{p}) = \frac{1}{4}(\kappa^2 + \tilde{p}^2)(\kappa^2 + 4\tilde{p}^2), \quad (14)$$

$$\tilde{\eta} = \kappa / \tilde{p}, \quad \tilde{p} = i \sqrt{-2\mu (E - \Delta_2) - i\epsilon},$$
(15)

where Δ_2 is an excitation energy of the 2_1^+ state of ${}^{12}C$, $\Delta_2 = 4.440$ MeV. The second Coulomb self-energy term, $-2\kappa H_2(\tilde{\eta})$, is obtained from a bubble diagram propagating the ground state α and the excited 2_1^+ state of ${}^{12}C$ where those two states are in relative *d*-wave state and coupled to the *s*-wave composite ${}^{16}O$ field for the non-resonant contribution. Interaction between α and ${}^{12}C$ is parameterized in the function $K_0(p)$ by the effective range expansion; one has

$$K_0(p) = -\frac{1}{a_0} + \frac{1}{2}r_0p^2 - \frac{1}{4}P_0p^4 + Q_0p^6.$$
(16)

We fix two parameters among the four effective range parameters, a_0 , r_0 , P_0 , and Q_0 , by using conditions that the inverse of the scattering amplitude $A_0^{(nr)}$ vanishes at the energies of the ground 0_1^+ state and the first excited 0_2^+ state of ¹⁶O. Thus, the denominator of the scattering amplitude vanishes,

$$D_0(p) = K_0(p) - 2\kappa \left[H(\eta) + \frac{2\tilde{g}_0^2}{3\mu^4} H_2(\tilde{\eta}) \right] = 0, \qquad (17)$$

at $p = i\gamma_0$ and $p = i\gamma_1$ where γ_0 and γ_1 are binding momenta for the 0_1^+ and 0_2^+ states of ¹⁶O, respectively; $\gamma_{0,1} = \sqrt{2\mu B_{0,1}}$ where B_0 and B_1 are the binding energies for the 0_1^+ and 0_2^+ states of ¹⁶O from the α -¹²C breakup threshold, respectively. Using the conditions from Eq. (17), we fix two effective range parameters, a_0 and r_0 as

$$\frac{1}{a_0} = \frac{1}{4} \gamma_0^2 \gamma_1^2 P_0 + (\gamma_0^4 \gamma_1^2 + \gamma_0^2 \gamma_1^4) Q_0
+ \frac{2\kappa}{\gamma_0^2 - \gamma_1^2} \left\{ \gamma_1^2 \left[H(\eta_{b0}) + \frac{2\tilde{g}_0^2}{3\mu^4} H_2(\tilde{\eta}_{b0}) \right] - \gamma_0^2 \left[H(\eta_{b1}) + \frac{2\tilde{g}_0^2}{3\mu^4} H_2(\tilde{\eta}_{b1}) \right] \right\}, \quad (18)
r_0 = -\frac{1}{2} (\gamma_0^2 + \gamma_1^2) P_0 - 2(\gamma_0^4 + \gamma_0^2 \gamma_1^2 + \gamma_1^4) Q_0
- \frac{4\kappa}{\gamma_0^2 - \gamma_1^2} \left\{ \left[H(\eta_{b0}) + \frac{2\tilde{g}_0^2}{3\mu^4} H_2(\tilde{\eta}_{b0}) \right] - \left[H(\eta_{b1}) + \frac{2\tilde{g}_0^2}{3\mu^4} H_2(\tilde{\eta}_{b1}) \right] \right\}, \quad (19)$$

where $\eta_{b0,b1} = \kappa/(i\gamma_{0,1})$ and $\tilde{\eta}_{b0,b1} = \kappa/(i\sqrt{\gamma_{0,1}^2 + 2\mu\Delta_2})$. Using the two relations in Eqs. (18) and (19), we rewrite the denominator of the amplitude $D_0(p)$ as

$$D_{0}(p) = -\frac{1}{4} \left[\gamma_{0}^{2} \gamma_{1}^{2} + (\gamma_{0}^{2} + \gamma_{1}^{2}) p^{2} + p^{4} \right] P_{0} \\ + \left[-\gamma_{0}^{4} \gamma_{1}^{2} - \gamma_{0}^{2} \gamma_{1}^{4} - (\gamma_{0}^{4} + \gamma_{0}^{2} \gamma_{1}^{2} + \gamma_{1}^{4}) p^{2} + p^{6} \right] Q_{0} \\ - 2\kappa \left\{ \frac{\gamma_{1}^{2} + p^{2}}{\gamma_{0}^{2} - \gamma_{1}^{2}} \left[H(\eta_{b0}) + \frac{2\tilde{g}_{0}^{2}}{3\mu^{4}} H_{2}(\tilde{\eta}_{b0}) \right] - \frac{\gamma_{0}^{2} + p^{2}}{\gamma_{0}^{2} - \gamma_{1}^{2}} \left[H(\eta_{b1}) + \frac{2\tilde{g}_{0}^{2}}{3\mu^{4}} H_{2}(\tilde{\eta}_{b1}) \right] \\ + H(\eta) + \frac{2\tilde{g}_{0}^{2}}{3\mu^{4}} H_{2}(\tilde{\eta}) \right\},$$
(20)

where we have three constants, P_0 , Q_0 , \tilde{g}_0 in the function $D_0(p)$ and one constant R_2 in the function F(p) for the non-resonant amplitude $A_0^{(nr)}$ to fix by using the phase shift data. We note that we use the same parameter R_2 for both the amplitudes $A_0^{(rs)}$ and $A_0^{(nr)}$ because the parameter R_2 commonly appears in the initial and final state interactions between α and ¹²C. Thus, we have six parameters $\{P_0, Q_0, \tilde{g}_0, R_2, E_r, \Gamma_r\}$ in the scattering amplitude A_0 .

The ANCs $|C_b|_0$ and $|C_b|_1$ for the 0^+_1 and 0^+_2 states of ¹⁶O are calculated by using a formula

$$|C_b|_n = \Gamma(1+\eta_{bn})F(i\gamma_n) \left[(-1)^n \frac{\partial D_0(p)}{\partial p^2} \Big|_{p^2 = -\gamma_n^2} \right]^{-1/2}, \qquad (21)$$

with n = 0 or n = 1, where we have included the vertex correction F(p) in the expression for the ANCs found in Ref. [26].

4. Numerical results

To fix the coefficients appearing in the scattering amplitude A_0 for l = 0 channel, we employ the data for the phase shift δ_0 reported by Tischhauser *et al.*[20]. The elastic scattering amplitude for l = 0 in terms of the phase shift δ_0 is given as

$$A_0 = \frac{2\pi}{\mu} \frac{e^{2i\sigma_0}}{p\cot\delta_0 - ip}$$

Because we represent the scattering amplitude A_0 as two terms, $A_0^{(rs)}$ and $A_0^{(nr)}$, as given in Eq. (3), we fit the parameters to the data by using a relation for the squared amplitude as

$$\frac{1}{p^2}\sin^2\delta_0 = \left|\frac{1}{p\cot\delta_0 - ip}\right|^2 = \frac{\mu^2}{4\pi^2} \left|A_0^{(rs)} + A_0^{(nr)}\right|^2.$$

As mentioned above, the six parameters $\{P_0, Q_0, \tilde{g}_0, R_2, E_r, \Gamma_r\}$ remain in A_0 while the resonant energy E_r and its width Γ_r for the sharp resonant 0_3^+ state of ¹⁶O are experimentally known as $E_r = 4.887(2)$ MeV and $\Gamma_r = 1.5(5)$ keV [27]. (The corresponding

$ ilde{g}_0$	0	20	40	60
$P_0 \; (\mathrm{fm}^3)$	-0.03573(3)	-0.03575(3)	-0.03578(3)	-0.03584(3)
$Q_0 \ (\mathrm{fm}^5)$	0.002055(9)	0.002894(9)	0.005408(9)	009598(9)
$R_2 \ (\mathrm{fm}^2)$	0.976(14)	0.954(15)	0.869(15)	0.731(16)
$E_r ({\rm MeV})$	4.88763(6)	4.88763(6)	4.88760(6)	4.88758(6)
$\Gamma_r \ ({\rm MeV})$	0.00168(4)	0.00167(4)	0.00164(4)	0.00157(4)
$ C_b _0 (\mathrm{fm}^{-1/2})$	41.0(1)	30.9(0)	20.2(0)	14.2(0)
$ C_b _1 \; (\mathrm{fm}^{-1/2})$	443(3)	278(1)	166(0)	115(0)

Table 1: Values and errors of five parameters $\{P_0, Q_0, R_2, E_r, \Gamma_r\}$ fitted to the phase shift δ_0 of elastic α -¹²C scattering for l = 0 using some values of \tilde{g}_0 , $\tilde{g}_0 = 0, 20, 40, 60$. The ANCs, $|C_b|_0$ and $|C_b|_1$, for the 0_1^+ and 0_2^+ states of ¹⁶O are calculated by using each set of the fitted values of the parameters.

laboratory energy of E_r is $E_{\alpha,r} = \frac{4}{3}E_r = 6.516(3)$ MeV.) We include them in the fitting because more precise adjustment is necessary to reproduce the sharp peak appearing in the data. R_2 basically accounts for the slowly varying shape of the phase shift at highenergy region, $5.5 \leq E_{\alpha} \leq 6.62$ MeV. \tilde{g}_0 is a dimensionless parameter and represents a contribution from the first excited 2_1^+ state of ¹²C. As will see below, we find that the parameter \tilde{g}_0 is strongly correlated to Q_0 and cannot be determined from the phase shift data. Because we have no restriction for \tilde{g}_0 , we give some values for \tilde{g}_0 (here we arbitrarily choose $\tilde{g}_0 = 0, 20, 40$, and 60) and fit the remaining five parameters $\{P_0, Q_0, R_2, E_r, \Gamma_r\}$ to the phase shift data employing a standard χ^2 fit ⁵. As mentioned above, a reported energy range of the data is $2.6 \leq E_{\alpha} \leq 6.62$ MeV where E_{α} is the kinetic energy of α in laboratory frame, and the number of the data is N = 351 [20].

In Table 1, fitted values and errors of the five parameters $\{P_0, Q_0, R_2, E_r, \Gamma_r\}$ using the four values of \tilde{g}_0 , $\tilde{g}_0 = 0, 20, 40, 60$ to the phase shift data δ_0 are displayed. Values of the ANCs, $|C_b|_0$ and $|C_b|_1$, for the ground 0_1^+ state and the first excited 0_2^+ state of ¹⁶O calculated by using each set of the fitted parameters are also displayed in the table. We obtain almost the same χ^2 values for the four fittings, $\chi^2/N = 1.60$, and one can see that the errors of those fitted parameters almost do not change for the four cases. One can see that the fitted values of E_r and Γ_r almost do not change either for all the \tilde{g}_0 values and agree well to the experimental data within the error bars. A similar tendency can be seen for the fitted values of P_0 as well. On the other hand, one can notice that a remarkable \tilde{g}_0 dependence for the values of Q_0 ; \tilde{g}_0 and Q_0 are strongly correlated with each other, and \tilde{g}_0 and Q - 0 cannot simultaneously be fitted by using the phase shift data. A minor but a significance \tilde{g}_0 dependence can be seen for the values of R_2 . Because the self-energy contribution, $-2\kappa H_2(\tilde{\eta})$, from the first excited 2_1^+ state of ¹²C appears out of the *d*-wave coupling while R_2 accounts for the non-resonant shape of the phase shift data at high energies, $5.5 < E_{\alpha} < 6.62$ MeV, those contributions may become competitive at the high

⁵We employ a python package, emcee[28], for the fitting.

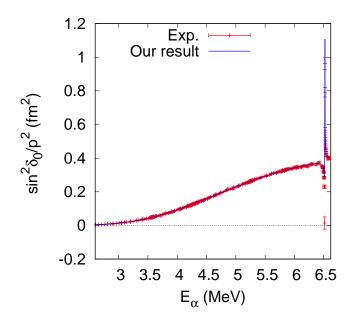


Figure 3: Squared amplitude, $\sin^2 \delta_0/p^2$, as a function of E_{α} calculated by using the fitted values of the parameters in Table 1. Experimental data are included in the figure as well.

energies. In Fig. 3, we plot a curve for the squared amplitude, $\sin^2 \delta_0/p^2$, as a function of E_{α} by using the fitted values of the parameters; those four sets of the fitted parameters displayed in the table give almost the same curve plotted in the figure. We include the experimental data in the figure as well. One can see the calculated curve well reproduces the experimental data.

Regarding estimate of the ANCs, $|C_b|_0$ and $C_b|_1$, for the ground 0^+_1 state and the first excited 0^+_2 state of ¹⁶O, respectively, we find our results for the ANCs are significantly sensitive to the \tilde{g}_0 values; those two ANCs decrease as the \tilde{g}_0 value increases while a value of $|C_b|_1$ is about one order of magnitude larger than that of $|C_b|_0$ for a given value of \tilde{g}_0 . In Fig. 4, we plot a curve for $D_0(p)/F(p)^2$ as a function of E_α ; two filled (red) squares in the figure denote the binding energies of the two bound states. Those points are fixed in Eq. (17), and the ANCs are calculated from the slope of the curve at those points by using the relation shown in Eq. (21). Because the function by which we plot the curve is given as a polynomial function with the effective range parameters, the slope of the curve becomes steep when the magnitude of E_α becomes large. Thus, the slope at the ground 0^+_1 state is steeper than that of the 0^+_2 state, i.e., $|C_b|_0$ is smaller than $|C_b|_1$. In addition, when a value of \tilde{g}_0 becomes larger, the contribution from higher order terms in the polynomial function (in the $-2\kappa H_2(\tilde{\eta})$ function, compared to those in the $-2\kappa H_0(\eta)$ term) become larger; thus both the ANCs, $|C_b|_0$ and $|C_b|_0$, become smaller. Though we do not have any clue for a value of \tilde{g}_0 , we can fix it by using a value of one of the two

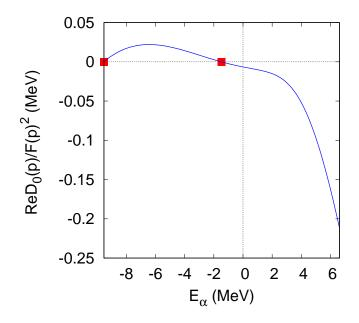


Figure 4: Real part of denominator of dressed ¹⁶O propagator for l = 0, $D_0(p)$, including vertex form-factors $F(p)^2$ as a function of E_{α} . Filled (red) squares denote the binding energies for the 0_1^+ and 0_2^+ states of ¹⁶O.

ANCs, and then the other one can be predicted.

We now discuss values of the ANCs found in previous studies and compare them to our results. For the ANC, $|C_b|_1$, for the first excited 0_2^+ state of ¹⁶O, we have $|C_b|_1 =$ $443 - 115 \text{ fm}^{-1/2}$ for $\tilde{g}_0 = 0 - 60$. One can find in the literature [6] two groups for values of $|C_b|_1$: a large value group and a small value group. For the large value group, one may find three results, which are about more than 4 times larger than our result: $|C_b|_1 = (15.6 \pm 1.0) \times 10^2 \text{ fm}^{-1/2}$ obtained from the α transfer reaction ${}^{6}\text{Li}({}^{12}\text{C},d){}^{16}\text{O}$ reported by Avila *et al*, [29], 1800 fm ${}^{-1/2}$ from *R*-matrix analysis for broad level structure of ¹⁶O by deBoer *et al*. [30], and 1560 fm ${}^{-1/2}$ from *R*-matrix analysis for ${}^{12}\text{C}(\alpha,\gamma){}^{16}\text{O}$ reaction by deBoer *et al*. [6]. For the small value group, one finds two results, which agree with our result: $|C_b|_1 = 44^{+270}_{-44} \text{ fm}^{-1/2}$ from the study of the 0_2^+ state cascade transition in the ${}^{12}\text{C}(\alpha,\gamma){}^{16}\text{O}$ reaction by Schürmann *et al*. [31] and 405.7 fm ${}^{-1/2}$ from so-called Δ method based on the effective range theory by Orlov, Irgaziev, and Nabi [32].

For the ANC, $|C_b|_0$, for the ground 0_1^+ state of ¹⁶O, we have $|C_b|_0 = 41.0 - 14.2 \text{ fm}^{-1/2}$ for $\tilde{g}_0 = 0 - 60$. One can also find two groups for values of $|C_b|_0$: a large value group and a small value group in the literature. For the large value group, one may find two results, which are one or two orders of magnitude larger than our result: 709 fm^{-1/2} from E2 interference effects in the ¹²C(α, γ)¹⁶O reaction by Sayre *et al.* [33] and 4000 fm^{-1/2} (WS1), 1200 fm^{-1/2} (WS2), and 750 fm^{-1/2} (FP) from a study of ¹²C(¹⁶O, ¹²C)¹⁶O reaction, where the results depend on the use of nuclear potentials: Wood-Saxon 1 and 2 potentials (WS1, WS2) and folding potential (FP), by Morais and Lichtenthäler [34]. For the small value result, one may find four results, which agree with our ones: $|C_b|_0 = 13.9(24)$ fm^{-1/2} from a CDCC study for a resonant breakup of ¹⁶O by Adhikari and Basu [35], 20.33 fm^{-1/2} from the effective range expansion by Orlov, Irgaziev, and Nikitina [36] and 21.76 fm^{-1/2} from the Δ method based on the effective range expansion by Orlov, Irgaziev, and Nabi [32], and 58 fm^{-1/2} from the *R*-matrix analysis for the ¹²C(α,γ)¹⁶O reaction by deBoer *et al.* [6].

5. Results and discussion

In this work, we studied an inclusion of a sharp resonant 0_3^+ state of ¹⁶O and a first excited 2_1^+ state of ¹²C for the elastic α -¹²C scattering for l = 0 channel up to the energy in which the sharp resonant 0_3^+ state of ¹⁶O appears. We separate the scattering amplitude into two parts; one is an amplitude for the sharp resonant state, and the other is for the rest of the non-resonant part of the amplitude. The resonant part of the amplitude is presented as a Breit-Wigner-like form while the non-resonant part of the amplitude is parameterized by an effective range expansion. A contribution from a bubble diagram due to the propagation of α and the 2_1^+ state of ${}^{12}C$ is included in the non-resonant part of the amplitude. We also include a vertex correction for the initial and final state interactions of α and ¹²C. Four parameters appearing in the amplitude are fixed by using the binding energies for the 0_1^+ and 0_2^+ state and the resonant energy and the width for the 0_3^+ states of ¹⁶O while the remaining four parameters, P_0 , Q_0 , \tilde{g}_0 , and R_2 , are fitted to the experimental phase shift data of the elastic α -¹²C scattering for l = 0 channel. We find a large correlation between Q_0 and \tilde{g}_0 and that a value of \tilde{g}_0 , which represents a contribution from the 2_1^+ state of ${}^{12}C$, is not fixed from the phase shift data. While a vertex correction, R_2 , for the initial and final states of α and ¹²C is found to be crucial to reproduce the phase shift data at an energy range, $5.5 \leq E_{\alpha} \leq 6.62$ MeV. We then calculate the ANCs for the 0_1^+ and 0_2^+ states of ¹⁶O. We find that our numerical results of the ANCs significantly depend on a value of \tilde{g}_0 while values of the ANC for the 0^+_2 are about one order of magnitude are larger than those for the 0^+_1 state. Our results of the ANCs are compared to those in the literature. Scattered values of the ANCs in the previous results are found, and those can be grouped into two, a large value group and a small value group for both the ANCs. Our results, we found, reasonably well agree with those of the small value groups for both the ANCs.

As one might have noticed, we did not mix the composite ¹⁶O fields, $d_{(rs)}$ and $d_{(nr)}$, for the sharp resonant amplitude and the non-resonant part of the amplitude. Those two fields can be mixed in the amplitudes through the α -¹²C propagation; in the α -¹²C bubble diagram, the α -¹²C state is created through the $y_{(rs)}$ or $y_{(nr)}$ interaction, and, after a propagation of α and ¹²C, they are destroyed through the $y_{(rs)}$ or $y_{(nr)}$ interaction. Here we have assumed a naive counting rule in which the sharp resonant part of the amplitude becomes a leading order (LO) contribution near the resonant energy and at the off-resonant energy, the resonant part of the amplitude is suppressed and the non-resonant part of the amplitude becomes a LO contribution. As a part of higher order corrections at next-to-next-to leading order (NNLO), we rather phenomenologically included it as a vertex correction, the R_2 term, for the initial and final state interactions between α and 12 C. We found that the correction is crucial to reproduce the phase shift data at the energy region, $5.5 \leq E_{\alpha} \leq 6.62$ MeV, close to the sharp resonant energy $E_{\alpha}(0_3^+) = 6.52$ MeV. A complete treatment for the terms at NNLO would be interesting for a future work.

We also found a significant \tilde{g}_0 dependence in our numerical results for the ANCs for the 0_1^+ and 0_2^+ states of ¹⁶O while a value of \tilde{g}_0 could not be fixed from the phase shift data of the elastic α -¹²C scattering. As mentioned above, a value of \tilde{g}_0 can be fixed by using an experimental datum of one of the two ANCs, and then we can predict the other one of the two ANCs, though the values of the ANCs in the literature are significantly scattered. Another way to fix \tilde{g}_0 is to use experimental data for inelastic α -¹²C scattering, α +¹²C(0_1^+) $\rightarrow \alpha + {}^{12}C^*(2_1^+)$. For a better understanding of the present situation, further studies for the ANCs for the 0_1^+ and 0_2^+ states of ¹⁶O, both experimentally and theoretically, would be required

Acknowledgements

The author would like to thank A. Hosaka and T. Sato for useful discussions. This work was supported by Research Grant of Sunmoon University 2019.

References

- [1] W. A. Fowler, Rev. Mod. Phys. 56, 149 (1984).
- [2] A. M. Lane and R. G. Thomas, Rev. Mod. Phys. **30**, 257 (1958).
- [3] L. R. Buchmann and C. A. Barnes, Nucl. Phys. A 777, 254 (2006).
- [4] A. Coc, F. Hammache, J. Kiener, Eur. Phys. J. A 51, 34 (2015).
- [5] C. A. Bertulani and T. Kajino, Prog. Part. Nucl. Phys. 89, 56 (2016).
- [6] R. J. deBoer *et al.*, Rev. Mod. Phys. **89**, 035007 (2017), and references therein.
- [7] S.-I. Ando, Eur. Phys. J. A **52**, 130 (2016).
- [8] S.-I. Ando, Phys. Rev. C **97**, 014604 (2018).
- [9] S.-I. Ando, J. Korean Phys. Soci. **73**, 1452 (2018).
- [10] H.-E. Yoon and S.-I. Ando, J. Korean Phys. Soci. **75**, 202 (2019).
- [11] S.-I. Ando, Phys. Rev. C **100**, 015807 (2019).
- [12] S.-I. Ando, work submitted to Eur. Phys. J. A.
- [13] P.F. Bedaque and U. van Kolck, Ann. Rev. Nucl. Part. Sci. 52, 339 (2002).
- [14] E. Braaten and H.-W. Hammer, Phys. Rept. **428**, 259 (2006).

- [15] U.-G. Meißner, Phys. Scripta **91**, 033005 (2016).
- [16] H.-W. Hammer, C. Ji, D.R. Phillips, J. Phys. G 44, 103002 (2017).
- [17] H.-W. Hammer, S. Konig, and U. van Kolck, Rev. Mod. Phys. **92**, 25004 (2020).
- [18] R. Higa, H.-W. Hammer, and U. van Kolck, Nucl. Phys. A 809, 171 (2008).
- [19] B. A. Gelman, Phys. Rev. C 80, 034005 (2009).
- [20] P. Tischhauser *et al.*, Phys. Rev. C **79**, 055803 (2009).
- [21] S.-I. Ando, Eur. Phys. J. A **33**, 185 (2007).
- [22] H. A. Bethe, Phys. Rev. **76**, 38 (1949).
- [23] D. B. Kaplan, Nucl. Phys. B **494**, 471 (1997).
- [24] S. R. Beane and M. J. Savage, Nucl. Phys. A 694, 511 (2001).
- [25] S. Ando and C. H. Hyun, Phys. Rev. C 72, 014008 (2005).
- [26] Z. R. Iwinski and L. Rosenberg, Phys. Rev. C 29, 349 (1984).
- [27] D. R. Tilley, H. R. Weller, and C. M. Cheves, Nucl. Phys. A 564, 1 (1993).
- [28] D. Foreman-Mackey *et al.*, Publ. Astron. Soc. Pac. **125**, 306 (2013).
- [29] M. L. Avila *eta al.*, Phys. Rev. Lett. **114**, 071101 (2015).
- [30] R. J. deBoer *et al.*, Phys. Rev. C 87, 015802 (2013).
- [31] D. Schürmann *et al.*, Phys. Lett. B **703**, 557 (2011).
- [32] Yu. V. Orlov, B. F. Irgaziev, and J.-U. Nabi, Phys. Rev. C 96, 025809 (2017).
- [33] D. B. Sayre *et al.*, Phys. Rev. Lett. **109**, 142501 (2012).
- [34] M. C. Morais and R. Lichtenthäler, Nucl. Phys. A 857, 1 (2011).
- [35] S. Adhikari and C. Basu, Phys. Lett. B 682, 216 (2009).
- [36] Yu. V. Orlov, B. F. Irgaziev, and L. I. Nikitina, Phys. Rev. C 93, 014612 (2016).