A Dual-Species Bose-Einstein Condensate with Attractive Interspecies Interactions

A. Burchianti,^{1,2,*} C. D'Errico,^{1,2,†} M. Prevedelli,³ L. Salasnich,^{1,4}

F. Ancilotto,^{4,5} M. Modugno,^{6,7} F. Minardi,^{1,2,3} and C. Fort^{1,2}

¹Istituto Nazionale di Ottica, CNR-INO, 50019 Sesto Fiorentino, Italy

²LENS and Dipartimento di Fisica e Astronomia, Università di Firenze, 50019 Sesto Fiorentino, Italy

³Dipartimento di Fisica e Astronomia, Università di Bologna, 40127 Bologna, Italy

⁴Dipartimento di Fisica e Astronomia 'Galileo Galilei' and CNISM, Università di Padova, 35131 Padova, Italy

 5CNR -IOM Democritos, 265–34136 Trieste, Italy

⁶Depto. de Fisíca Teórica e Hist. de la Ciencia, Universidad del País Vasco UPV/EHU, 48080 Bilbao, Spain

⁷ IKERBASQUE, Basque Foundation for Science, 48013 Bilbao, Spain

We report on the production of a 41 K- 87 Rb dual-species Bose–Einstein condensate with tunable interspecies interaction and we study the mixture in the attractive regime, i.e. for negative values of the interspecies scattering length a_{12} . The binary condensate is prepared in the ground state and confined in a pure optical trap. We exploit Feshbach resonances for tuning the value of a_{12} . After compensating the gravitational sag between the two species with a magnetic field gradient, we drive the mixture into the attractive regime. We let the system to evolve both in free space and in an optical waveguide. In both geometries, for strong attractive interactions, we observe the formation of self-bound states, recognizable as quantum droplets. Our findings prove that robust, long-lived droplet states can be realized in attractive two-species mixtures, despite the two atomic components possibly experiencing different potentials.

^{*} burchianti@lens.unifi.it

[†] Present address: Istituto per la Protezione Sostenibile delle Piante, CNR-IPSP, 10135 Torino, Italy

I. INTRODUCTION

Ultracold atomic mixtures, formed by atoms of the same species in different spin states, or as different isotopes or elements, enable us to address a wide variety of problems in many-body physics. They have been largely used to investigate phase-transitions [1-4], multi-component superfluidity [5-7], topological defects [8-10], magnetism [11-7]13], ultracold chemistry [14] and impurity and polaron physics [15-17]. Most of these phenomena are accessible thanks to the ability to control the sign and strength of interactions, opening the way to the study of unconventional matter phases. For instance, in two-component Fermi gases, by tuning the interparticle scattering length close to a Feshbach resonance, it has been possible to explore the Bose–Einstein condensate (BEC)–BCS crossover [18], and in multicomponent Fermi systems, even more exotic scenarios have been discussed which are relevant for high-Tc superconductivity [19–23]. On the other hand, in bosonic mixtures, Feshbach resonances have been recently exploited to produce and study novel quantum phases, arising by competing interaction forces. Indeed, as pointed out by D. Petrov [24], the interplay between attractive inter- and repulsive intra-species couplings can give rise to the formation of liquid-like "quantum droplets". These were first observed in single-species dipolar gases [25-30], wherein the attractive dipole-dipole interaction plays the role of the interspecies interaction, and then in homonuclear mixtures of ³⁹K [31–33] and heteronuclear mixtures of ⁴¹K-⁸⁷Rb [34]. In the latter cases, as originally proposed [24, 35], the system is characterized only by isotropic contact interactions, allowing for a simple theoretical description of the droplet state. Currently, these states, which represent a unique example of ultradilute isotropic liquid, are the subject of intense theoretical and experimental research aimed to unveil their peculiar properties [36-46].

II. EXPERIMENT

The experimental set-up for the production of ⁴¹K-⁸⁷Rb BEC has been described in [47]. Briefly, after a first cooling stage in a two-species magneto-optical trap, we optically pump both ⁴¹K and ⁸⁷Rb in the low-field-seeking state $|F = 2, m_F = 2\rangle$, and then we load them in an hybrid potential, consisting of a magnetic quadrupole plus an optical dipole trap (ODT) (see Figure 1a). The quadrupole field is produced by the same set of coils we use for the magneto-optical trap, while the ODT is made by two far-off-resonance laser beams at a wavelength of 1064 nm. One beam (labeled as dimple beam in Figure 1a) comes along the \hat{y} axis, while the other (labeled as crossed beam in Figure 1a) forms an angle of 67.5° with the dimple beam in the xy plane, and is inclined at an angle of 16° with respect to the same plane. The dimple and crossed beams, delivered by the same laser with a maximum total power of 3 W, are focused at the center of the quadrupole with averaged waists of 90 and 70 μ m, respectively.

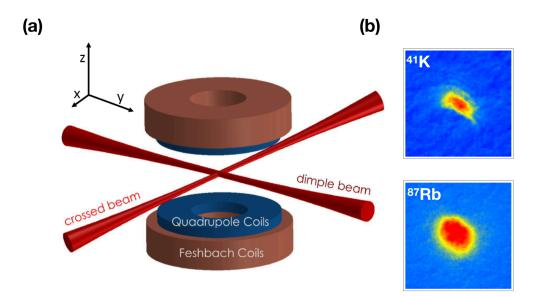


FIG. 1. (a) Schematics of the experiment, showing the optical dipole trap (ODT) beams, quadrupole and Feshbach coils. (b) Absorption images of the dual-species Bose–Einstein condensate (BEC). Images are taken after 18 ms of TOF for ⁴¹K and 20.5 ms for ⁸⁷Rb. $N_{\rm K} \sim 2 \times 10^4$ and $N_{\rm Rb} \sim 6 \times 10^4$. During TOF expansion, the Fesbach field is set at 77.5 G, corresponding to $a_{12} \simeq 255a_0$.

In the hybrid potential 87 Rb is first magnetically and then optically evaporated, while 41 K is almost sympathetically cooled by elastic collisions with ⁸⁷Rb. Following the procedure described in [47], we end the cooling sequence with a degenerate mixture in the pure optical trap, with trap frequencies $(\nu_x, \nu_y, \nu_z) \simeq (110, 70, 150)$ Hz for ⁴¹K, and (75, 45, 85) Hz for ⁸⁷Rb, corresponding to powers of 400 and 160 mW for the dimple and the crossed beam, respectively. Due to the different masses $(m_1 \simeq 0.47m_2)$, with $1 \rightarrow {}^{41}K$ and $2 \rightarrow {}^{87}Rb)$ the trapping potential minima of ${}^{41}K$ and ⁸⁷Rb are separated along the vertical \hat{z} axis of about 15 μ m. This implies that the two atomic samples barely touch in the trap at the end of the evaporation. At this point, we drive the mixture into its absolute ground-state, where easily accessible Feshbach resonances allow for tuning the interspecies scattering length a_{12} [48]. To this end, we transfer first ⁸⁷Rb and then ⁴¹K into the $|F = 1, m_F = 1\rangle$ state by sweeping 6.8 GHz microwave and a 269 MHz radio frequency in the presence of a vertical polarizing magnetic field of 8 G. The transfer efficiency is 75% for 41 K and 85% for ⁸⁷Rb, while the residual fraction of both species in the $|F=2, m_F=2\rangle$ state is optically removed. We finally produce a dual-species BEC in the ground-state with about 10^5 atoms. We find that, for the efficient sympathetic cooling of ⁴¹K, the number of condensed ⁸⁷Rb atoms is three to four times larger than the one of ⁴¹K. In Figure 1b we show absorption images of the dual-species BEC after time-of-flight (TOF) expansion. The images of ⁴¹K and ⁸⁷Rb are recorded using the same optical system and temporally spaced by 2.5 ms. The intraspecies scattering lengths of ⁴¹K and ⁸⁷Rb are both positive ($a_{11} = 65a_0$ [49] and $a_{22} = 100.4a_0$ [50]), while their interspecies scattering length a_{12} is magnetically controlled by an homogeneous magnetic field B produced along the \hat{z} axis by an auxiliary set of coils (labeled as Feshbach coils in Figure 1a). Spanning the value of B around 70 G, a_{12} varies from negative to positive values, allowing us to explore the whole phase diagram of the quantum mixture, as discussed in Section III.

III. TUNING THE INTERSPECIES INTERACTION

Within the Thomas–Fermi approximation, an interacting bosonic mixture is completely described in terms of the coupling constants: $g_{ij} = 2\pi \hbar^2 a_{ij}/m_{ij}$, with $m_{ij} = m_i m_j/(m_i + m_j)$ (i, j = 1, 2) [51]. For a homogeneous system, the ground-state can be a uniform mixture of the two components if $|g_{12}| < \sqrt{g_{11}g_{22}}$ or phase-separated if $g_{12} > \sqrt{g_{11}g_{22}}$. For strong enough attractive interspecies interactions, i.e. $g_{12} < -\sqrt{g_{11}g_{22}}$, consistent with the mean-field (MF) theory, the system is unstable and the mixture is expected to collapse (for our mixture the critical point corresponds to $a_{12}^c = -75.4a_0$). However, quantum fluctuations, arising by the zero-point motion of the Bogoliubov excitations, stabilize the system against the MF collapse and may give rise to the formation of liquid-like quantum droplets [24], as discussed in Section V. In the experiment, we exploit Feshbach resonances for tuning the value of a_{12} . In Figure 2a we show the calculated value of a_{12} [52, 53] as a function of B in the range from 60 to 78 G, in between two Feshbach resonances. Moving from the left to the right side, we explore the MF unstable region, where droplets may form; the miscible region close to the zero-crossing at 72 G, where a_{12} vanishes; and finally, for enough repulsive interactions, the immiscible region. As pointed in Section II, the two species hardly overlap in the ODT. Despite this, the effect of the interactions can be unveiled in TOF. Indeed, after switching off the trap, the ⁴¹K and ⁸⁷Rb clouds start to expand and to spatially overlap. In Figure 2b we show absorption images of the dual-species BEC expanding in the immiscible (first column) and miscible regimes (second column). In the first case the Feshbach field is set at 77.5 G corresponding to $a_{12} \simeq 255a_0$. Due to the strong repulsive interspecies interaction, the two clouds repel each other and the density distribution of each species is affected by the presence of the other. In the second case, the Feshbach field is set at 73 G, corresponding to $a_{12} \simeq 10a_0$. The two clouds weakly interact during the expansion, and their density distributions are almost the same as the ones observed for single-species BECs.

IV. COMPENSATING FOR THE GRAVITATIONAL SAG

Studying the role of the interactions when the two species are optically confined requires one to compensate for the gravitational sag. To that end, we apply a vertical magnetic field gradient b_z , generated by the quadrupole coils, and we exploit the different magnetic moments of ⁴¹K and ⁸⁷Rb in the region of magnetic field explored for tuning a_{12} . For 60 G $\leq B \leq$ 78 G the magnetic moment z-components of both species are almost constant: $\mu_1 = 0.83 \ \mu_B$ and $\mu_2 = 0.52 \ \mu_B$, with μ_B the Bohr magneton. Thus, the potential felt by the *i*-th species along the \hat{z} axis is given by

$$U_{z,i} = \frac{1}{2}m_i\omega_{i,z}^2 z^2 + m_i gz - \mu_i b_z z,$$
(1)

where $\omega_{i,z}$ is the angular trap frequency of the *i*-th species due to the pure optical potential ($\omega_{i,z} \propto \sqrt{\alpha_i I_0/m_i}$, with α_i the atomic polarizability of the *i*-th species and I_0 the maximum trap laser intensity). The minimum $z_{0,i}$ of $U_{z,i}$

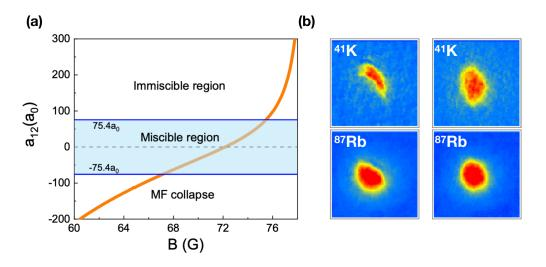


FIG. 2. (a) Calculated interspecies scattering length a_{12} for ⁴¹K and ⁸⁷Rb in the $|F = 1, m_F = 1\rangle$ state as a function of the magnetic field *B*. (b) Absorption images of the dual-species BEC. First column: immiscible regime. During time-of-flight (TOF) expansion, the Feshbach field is set at 77.5 G, corresponding to $a_{12} \simeq 255a_0$. Second column: miscible regime. During TOF expansion, the Feshbach field is set at 73 G, corresponding to $a_{12} \simeq 10a_0$.

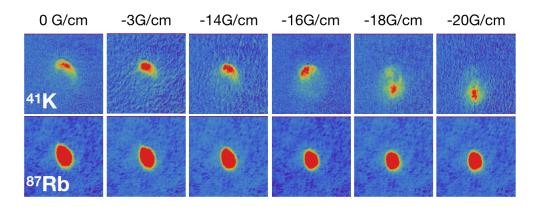


FIG. 3. Absorption images of the dual-species BEC for different values of b_z . During TOF expansion, the Feshbach field is set at 77.5 G corresponding to $a_{12} \simeq 255a_0$.

can be easily calculated

$$z_{0,i} = \frac{\mu_i b_z - m_i g}{m_i \omega_{i,z}^2},$$
(2)

and by imposing the condition $\Delta z = z_{0,1} - z_{0,2} = 0$, it follows:

$$b_z = g \frac{m_1 \alpha_2 - m_2 \alpha_1}{\mu_1 \alpha_2 - \mu_2 \alpha_1}.$$
 (3)

We find that in our mixture a magnetic field gradient b_z of about -17 G/cm fulfills Equation 3 ($\alpha_1/\alpha_2 \simeq 0.88$). The effect of this gradient is to move down the minimum of the trapping potential, $z_{0,i}$, in the direction of the gravity. The magnetic moment of the lighter ⁴¹K is larger than that of ⁸⁷Rb, as a result its displacement due to b_z is larger. This allows it to compensate for the differential gravitational sag and to overlap the two species. In Figure 3, we show the ⁴¹K and ⁸⁷Rb density distributions, after TOF expansion, for different values of b_z . After preparing the quantum mixture in the ground-state, we first ramp the magnetic field B up to 72 G, we increase the power of the dimple beam to 1 W, and then we apply the magnetic gradient. The recompression of the trap has a twofold effect: on one hand, it reduces the starting value of Δz , and on the other, it compensates for the lowering of the trap depth due to b_z . Before releasing the mixture from the trap, B is set at 77.5 G corresponding to $a_{12} \simeq 255a_0$; thus, the two clouds are phase-separated during TOF. For $b_z = 0$, the ⁴¹K cloud is above the ⁸⁷Rb one because $z_{0,1} > z_{0,2}$ in

the trap. By increasing the value of b_z we observe that the positions of both clouds change, and after overtaking the expected value to compensate for the gravitational sag, their positions are reversed, namely the ⁴¹K cloud is below the ⁸⁷Rb one.

V. THE ATTRACTIVE REGIME

In this section we study the quantum mixture in the attractive regime for weak and strong interspecies interactions, respectively, $a_{12}^c < a_{12} < 0$ and $a_{12} < a_{12}^c$. After overlapping the two species, we decrease the magnetic field *B* below 72 G with a linear ramp of 30 ms. We let the system evolve either in free-space or in a horizontal waveguide. In the latter case, we remove the confinement due the crossed beam by linearly decreasing its power to zero in 10 ms. Within the MF theory, the binary gas is stable in the weakly attractive regime, while it is expected to become unstable beyond the critical value a_{12}^c . However, this simplified picture fails once we take into account the effect of quantum fluctuations, as detailed in the following.

A. Phase Diagram: Free Space

The MF energy density of a homogeneous mixture of bosons reads:

$$\mathcal{E}_{\rm MF} = \frac{1}{2}g_{11}n_1^2 + \frac{1}{2}g_{22}n_2^2 + g_{12}n_1n_2, \tag{4}$$

with n_i being the atomic density of the *i*-th species (we assume $g_{11}, g_{22} > 0$), which can be also expressed in terms of $\delta g = g_{12} + \sqrt{g_{11}g_{22}}$:

$$\mathcal{E}_{\rm MF} = \frac{1}{2} (n_1 \sqrt{g_{11}} - n_2 \sqrt{g_{22}})^2 + n_1 n_2 \delta g.$$
(5)

We consider the case $\delta g < 0$ with $|\delta g| \ll g_{ii}$ (i = 1, 2). The system stability requires that the first term in Equation (5) to be zero, fixing the equilibrium ratio between the densities of the two species $n_1/n_2 = \sqrt{g_{22}/g_{11}}$ (for our mixture $n_1/n_2 \simeq 0.85$). Furthermore, the second term in Equation (5) also has to be minimized. This implies that the atomic densities increase, leading the system to collapse, unless the MF attractive energy term is balanced by an additional energy contribution. For a binary mixture, the first-order correction to the MF energy, the so called Lee-Huang-Yang (LHY) term [54], is approximately

$$\mathcal{E}_{\rm LHY} \simeq \frac{8}{15\pi^2} \left(\frac{m_1}{\hbar^2}\right)^{3/2} (g_{11}n_1)^{5/2} \left(1 + z^{3/5}x\right)^{5/2},\tag{6}$$

with $z = m_2/m_1$ and $x = g_{22}n_2/(g_{11}n_1)$. This equation extends the analytic formula given in [24], valid for homonuclear mixtures (z = 1) to the heteronuclear case ($z \neq 1$) [55]. The MF and LHY energy contributions have opposite signs, i.e. $\mathcal{E}_{MF} \propto \delta g < 0$ and $\mathcal{E}_{LHY} > 0$, the latter depending on the repulsive interspecies coupling constants g_{ii} . Further, since $\mathcal{E}_{MF} \propto n^2$ and $\mathcal{E}_{LHY} \propto n^{5/2}$ there exists a finite value of the atomic density minimizing the energy ($n \approx n_1 \approx n_2$). Thus, the competition between the LHY and MF contributions gives rise to the formation of selfbound droplets. The droplet equilibrium density can be calculated by setting $P = -\mathcal{E} + \sum_i (\partial \mathcal{E}/\partial n_i) n_i = 0$, with Pthe pressure and $\mathcal{E} = \mathcal{E}_{MF} + \mathcal{E}_{LHY}$ the total density energy. This condition gives:

$$n_1^0 = \frac{25\pi}{1024 a_{11}^3} \frac{\delta g^2}{g_{11}g_{22}} \left(1 + z^{3/5}x\right)^{-5}$$

$$n_2^0 = n_1^0 \sqrt{g_{11}/g_{22}};$$
(7)

therefore, for approximately equal intraspecies scattering lengths it follows that $n^0 \propto (\delta g/g)^2 a^{-3}$.

Until now, we have neglected any finite-size and surface effects. However in a liquid droplet, the density is not uniform but it reaches its maximum at the center and drops to zero at the edges. Such a density gradient has a cost in terms of kinetic energy, which may have dramatic effects in small droplets. Indeed, due to the surface tension, the total energy may shift from negative to positive values, driving again the transition to the gas phase. Thus, for any fixed value of $\delta a = a_{12} - a_{12}^c$, there exists a critical atom number N_c below which the droplet is unstable and evaporates [24].

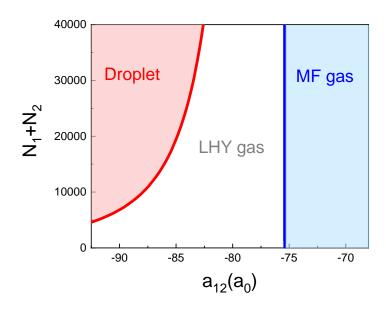


FIG. 4. Phase diagram of a 41 K- 87 Rb attractive mixture, in free space, as a function of $N_1 + N_2$ and a_{12} . For $\delta g > 0$ $(a_{12} > a_{12}^c)$ the gas is stable within the MF theory. For $\delta g < 0$ $(a_{12} < a_{12}^c)$, the MF energy is balanced by the Lee–Huang–Yang (LHY) term, and the system forms a LHY gas. For a sufficiently large atom number and sufficiently strong interactions, a self-bound droplet forms.

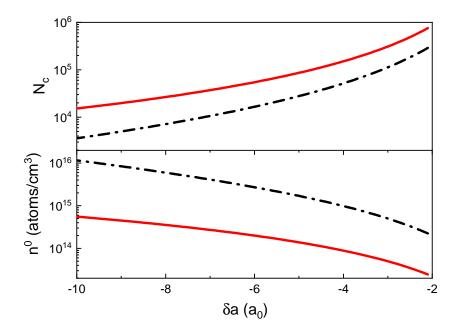


FIG. 5. Calculated critical atom number N_c (top panel) and droplet density (bottom panel) in logarithmic scale as a function of δa for the ⁴¹K-⁸⁷Rb mixture (solid red lines) and the ³⁹K spin mixture (dash-dotted black lines).

In Figure 4, we show the phase diagram of a ${}^{41}\text{K}{}^{-87}\text{Rb}$ attractive mixture in free space as a function of the interspecies scattering length a_{12} and the total atom number N_1+N_2 , with N_1 (N_2) being the atom number of ${}^{41}\text{K}$ (${}^{87}\text{Rb}$) and $N_1/N_2 = 0.85$.

For $\delta g > 0$ $(a_{12} > a_{12}^c)$, the gas is stable at the MF level, while for $\delta g < 0$ $(a_{12} < a_{12}^c)$, beyond the MF threshold for collapse, the mixture is stabilized by quantum fluctuations. If the number of particles is below N_c , the system is a so-called LHY gas, while above N_c a droplet forms. By increasing the strength of the attractive interaction, the droplet binding energy increases, counteracting the surface tension, as a result, N_c decreases. In Figure 5 we show, for a ${}^{41}K{}^{87}Rb$ mixture in free space, the calculated values of the droplet density n^0 and of the critical atom number N_c as a function of δa . For comparison, we also plot the corresponding quantities for a spin mixture of ${}^{39}K$ (in this case a_{11} is magnetically tuned, while a_{22} and a_{12} are constant [31–33, 41]). We observe that the density of ${}^{41}K{}^{-87}Rb$ droplets is at least one order of magnitude smaller than the density of the ${}^{39}K$ ones, while the value of N_c is comparable for small δa . A lower density, which in the case of ${}^{41}K{}^{-87}Rb$ can be ascribed to the larger values of the intraspecies scattering lengths a_{ii} (see Equation (5)), can substantially increase the droplet lifetime τ_{life} . In strongly interacting mixtures the main sources of atomic losses are inelastic three-body collisions, thus $\tau_{\text{life}} \propto n^{-2}$. As a result, a 10-fold density reduction corresponds to a 100-fold longer lifetime.

B. Observation of ⁴¹K-⁸⁷Rb Droplets in Free Space

We study the evolution of the attractive ${}^{41}\text{K}{}^{-87}\text{Rb}$ mixture in free space, after removing the trapping potential. Once the trap is turned off, the atoms drop under the effect of gravity and may exit the region where the Feshbach field is homogeneous. In principle, a droplet formed by $N_1 + N_2$ atoms could be magnetically levitated by a vertical magnetic field gradient b_z^{lev} , satisfying the condition:

$$b_z^{\text{lev}} = g \frac{N_1 m_1 + N_2 m_2}{N_1 \mu_1 + N_2 \mu_2}.$$
(8)

Thus, a levitation gradient b_z^{lev} of about 18 G/cm, i.e. in between the levitation gradients of the two species, would hold the droplet against gravity. However, we find that for $b_z^{\text{lev}} > 5$ G/cm, the bound state breaks up, due to the different magnetic forces acting on the two components. Therefore, we apply a levitation gradient of only 1 G/cm, which, although too small to compensate for gravity, slightly reduces the variation of *B* experienced by the droplet during the fall. Furthermore, it allows us to spatially discriminate between bound and unbound components, as discussed below.

In Figure 6 we show absorption images of ⁴¹K and ⁸⁷Rb for different values of TOF. The top panels correspond to the weakly attractive regime $(a_{12} \simeq -18a_0)$ and the bottom ones to the strongly attractive regime $(a_{12} \simeq -85a_0)$. In the former case the sizes of both ⁴¹K and ⁸⁷Rb clouds increase with TOF, as expected for a gas. In the latter case, instead, a fraction of both species bounds, forming a small and dense sample whose size, in the case of ⁴¹K, does not exceed the imaging resolution (5 μ m) on a timescale of several tens of ms, indicating the formation of a droplet state. The different size and shape of the bound component in ⁸⁷Rb is due the imaging procedure: since the image of ⁸⁷Rb is acquired 2.5 ms after the ⁴¹K one, the bound state has been already dissociated at the time of ⁸⁷Rb imaging. This implies that direct information on the formed droplet can be extracted only by the density distribution of ⁴¹K. For both species the fraction of unbound atoms appears as an halo surrounding the bound state (bottom panels in Figure 6).

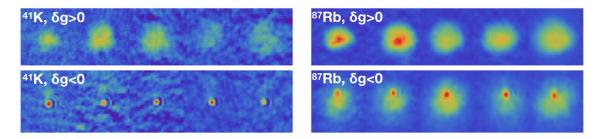


FIG. 6. (a) Absorption images (frame size: 190 x 190 μ m) of ⁴¹K and ⁸⁷Rb for different values of TOF. For ⁴¹K from left to right: TOF=17.5, 19.5, 21.5, 23.5, 25.5 ms. For ⁸⁷Rb from left to right: TOF=20, 22, 24, 26, 28 ms. Top panels correspond to $a_{12} \simeq -18a_0$ ($\delta g > 0$), and bottom panels to $a_{12} \simeq -85a_0$ ($\delta g < 0$).

The presence of this halo is more evident for ⁸⁷Rb, since we generally have an excess of unbound ⁸⁷Rb (we recall that the ⁸⁷Rb atom number is three to four times larger than the ⁴¹K one, while in the droplet $N_1/N_2 = 0.85$). An unbound fraction in both species can be also due to the presence of residual thermal components. The position of the halo is shifted with respect to the droplet: in particular, the ⁴¹K halo is upshifted while the ⁸⁷Rb one is downshifted, due to the different magnetic moments of the two unbound components. The experimental results shown in Figure 6 are consistent with the phase diagram in Figure 4 since we estimate to have $N_1 + N_2 \simeq 3.3 \times 10^4$ atoms in the bound state [56]. This ensures the droplet stability in the strongly attractive regime for $a_{12} < -82a_0$.

C. Observation of ⁴¹K-⁸⁷Rb Droplets in a Waveguide

In this section, after preparing the attractive mixture in the ODT, we study its dynamical evolution in the waveguide obtained by removing the crossed beam. In this configuration, the atoms experience an anti-trapping potential with an axial frequency $\nu_y \simeq -1.8$ Hz (-0.6 Hz) and a radial trapping potential with average frequencies $\nu_r \simeq 160$ Hz (120 Hz) for ^{41}K (^{87}Rb). The anti-trapping force is due to the magnetic potential given by the Feshbach field and the overlapping magnetic field gradient. Thus, both atomic species move along the guide (\hat{y} direction) under the combined effect of the magnetic force and a residual component of the gravity [58]. In Figure 7 we show absorption images of 41 K and 87 Rb for different values of the evolution time t, after removing the crossed beam. In the weakly attractive regime, $a_{12} \simeq -11a_0$ (top panels in Figure 7), we obverse that both atomic components expand along \hat{y} , while the positions of their centers of mass move under the effects of both the magnetic force and gravity. As expected, the shift of the center of mass is larger for the ⁴¹K component than for the ⁸⁷Rb one, because of its larger magnetic moment. In the strongly attractive regime, $a_{12} \simeq -82.5a_0$ (bottom panels in Figure 7), in addition to the unbound ⁴¹K and ⁸⁷Rb clouds, which move independently each from the other, there exists a fraction of both species bound together by their mutual attraction. The width of this bound state does not increase in time within our imaging resolution. Further, its center-of-mass follows a trajectory in between the ones of the unbound single-species components, and can be easily distinguished from those for sufficiently long evolution times. From the center-of-mass motions of the bound and the unbound components we have extracted the ratio N_1/N_2 in the bound state, confirming the result predicted by the theory [34].

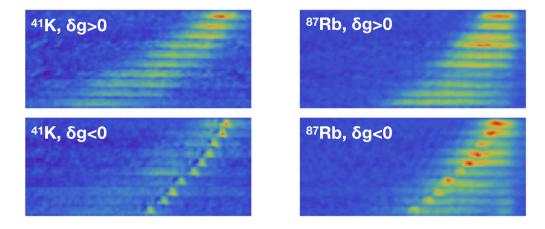


FIG. 7. Absorption images (frame size: $34 \times 760 \ \mu$ m) of ⁴¹K and ⁸⁷Rb for different evolution times t in the waveguide. For ⁴¹K, from top to bottom: t=15, 20, 25, 30, 35, 40, 45, 50, 55, 60 ms. For ⁸⁷Rb; from top to bottom: t=17.5, 22.5, 27.5, 32.5, 37.5, 42.5, 47.5, 52.5, 57.5, 62.5 ms. Top panels correspond to $a_{12} \simeq -12a_0 (\delta g > 0)$, and bottom panels to $a_{12} \simeq -83a_0 (\delta g < 0)$.

Taking into account our experimental atom number, stable droplets form for $a_{12} < -82a_0$. However, the phase diagram in the waveguide is more complex than in free space. Due to the combined effect of the LHY term and the dispersion along the guide, stable "solitonic" solutions may also exist for $-82a_0 < a_{12} < a_{12}^c$ [38]. Despite this, we do not observe bound states in the aforementioned range of interactions. We ascribe this effect to the procedure used in the experiment to form the droplet: first the initial size of the mixture is adjusted to match the droplet size (smaller than the one of the solitonic ground state); then the system dynamics is induced in a non adiabatic way by removing the crossed beam.

In order to gain more insights into the droplet formation process and its evolution, we simulate the system dynamics

by numerically solving two coupled, generalized Gross-Pitaevskii (GP) equations at T = 0 [59, 60], including the LHY correction for hetereronuclear mixtures [55, 61]. We use a complete description of the potential experienced by the two species. The simulation is analogous to the experiment: the ground state is prepared in the ODT at a given interspecies interaction and its evolution is triggered by switching off the crossed beam potential. The center-ofmass motion of the atomic samples is obtained by adding to the magnetic potential a bias magnetic field along \hat{y} , reproducing in this way the shift of the quadrupole minimum (here we assume the waveguide as perfectly horizontal, neglecting the tilt present in the experiment). To match the experimental conditions, we consider the case of an unbalanced mixture with $N_1 = 1.5 \times 10^3$ and $N_2 = 4 \times N_1$. In Figure 8 and Figure 9 we show the simulated density distributions of ⁴¹K and ⁸⁷Rb, as a function of the evolution time t for the weakly $(a_{12} = -12a_0)$ and strongly attractive regimes $(a_{12} \simeq -83a_0)$, respectively. In the first case, both atomic samples expand, while in the second case a droplet forms. This is composed by the whole minority component, i.e. ⁴¹K, and a fraction of majority component, i.e. ⁸⁷Rb, satisfying the condition $N_1/N_2 = 0.85$ (the excess of ⁸⁷Rb remains unbound). Furthermore, the droplet's trajectory is between the ones of the two unbound components, qualitatively reproducing the experimental results. The simulations also take into account the three-body losses; however, their effect is negligible for the range of parameters considered here. We point out that for stronger attractive interspecies interactions the atomic losses due to K_3 may be important. Nevertheless, the droplet, once its atomic population drops below N_c , does not evaporate, but decays into a soliton, which is a stable solution.




FIG. 8. Simulated density distributions (frame size: 6 x 155 μ m) of ⁴¹K and ⁸⁷Rb for $a_{12} = -12a_0$ ($\delta g > 0$), at different evolution times t in the waveguide. For both species, from top to bottom t = 0, 10, 20, 30, 40 ms; $N_1 = 1.5 \times 10^3$ and $N_2 = 4 \times N_1$.

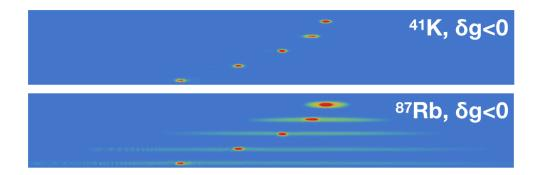


FIG. 9. Simulated density distributions (frame size: 6 x 155 μ m) of ⁴¹K and ⁸⁷Rb for $a_{12} = -83a_0$ ($\delta g < 0$), at different evolution times t in the waveguide. For both species, from top to bottom t = 0, 10, 20, 30, 40 ms; $N_1 = 1.5 \times 10^3$ and $N_2 = 4 \times N_1$.

VI. DISCUSSION

We have shown that robust and largely tunable binary condensates can be realized by exploiting two-species mixtures of ⁴¹K and ⁸⁷Rb. Despite their different masses, the two species can be spatially overlapped and their mutual interaction can be magnetically tuned by means of Feshabach resonances, allowing one to access the whole

phase diagram. Here, we have focused on the attractive regime, where long-lived, self-bound droplets form both in free space and under radial confinement. In view of studying the droplet properties, the lifetime τ_{life} has to be compared with the characteristic time scale of droplet dynamics τ [24]. Since the ratio τ_{life}/τ scales as n^{-1} , with our mixture, we expect an effective improvement by a factor 10 with respect to the ³⁹K case $(n_{41K^{87}Rb}^0 \sim 10^{-1}n_{39K}^0)$. Currently, our droplet observation time in free space is limited by the variation of a_{12} during TOF. In the future, we plan to increase this time by slowing down the droplet's fall, thanks to a species-dependent optical potential [15]. The experimental realization of long-lived droplets opens up the possibility of studying their peculiar properties, such as their excitation spectra [24, 38] and the predicted self-evaporation [24, 43].

Finally, our results prove that droplet formation is not hindered by the different trapping potentials experienced by the two species. As confirmed by the droplet dynamics along the guide, the presence of species-dependent forces may be compensated by the attractive interaction. We plan to extend our analysis by measuring the critical value of the differential acceleration between the two species above which the droplet breaks up. This should provide an accurate estimation of its binding energy.

ACKNOWLEDGMENTS

We thank M. Fattori for valuable discussions, M. Inguscio for support and A. Simoni for collision calculations. This research was funded by the European Commission through FET Flagship on Quantum Technologies—Qombs Project (grant number 820419) and by Fondazione Cassa di Risparmio Firenze through project "SUPERACI-Superfluid Atomic Circuits." M.M. acknowledges support from the Spanish Ministry of Science, Innovation and Universities and the European Regional Development Fund FEDER through grant number PGC2018-101355-B-I00 (MCIU/AEI/FEDER, UE), and the Basque Government through grant number IT986-16.

- [1] J. Catani, L. De Sarlo, G. Barontini, F. Minardi, and M. Inguscio, Phys. Rev. A 77, 011603 (2008).
- [2] Y. Kato, D. Yamamoto, and I. Danshita, Phys. Rev. Lett. 112, 055301 (2014).
- [3] M. Ota, S. Giorgini, and S. Stringari, Phys. Rev. Lett. 123, 075301 (2019).
- [4] A. Richaud, A. Zenesini, and V. Penna, Sci. Rep. 9, 6908 (2019).
- [5] G. Modugno, M. Modugno, F. Riboli, G. Roati, and M. Inguscio, Phys. Rev. Lett. 89, 190404 (2002).
- [6] I. Ferrier-Barbut, M. Delehaye, S. Laurent, A. T. Grier, M. Pierce, B. S. Rem, F. Chevy, and C. Salomon, Science 345, 1035 (2014).
- [7] R. Roy, A. Green, R. Bowler, and S. Gupta, Phys. Rev. Lett. 118, 055301 (2017).
- [8] V. Schweikhard, I. Coddington, P. Engels, S. Tung, Cornell, and E. A., Phys. Rev. Lett. 93, 210403 (2004).
- [9] C. Hamner, J. J. Chang, P. Engels, and M. A. Hoefer, Phys. Rev. Lett. 106, 065302 (2011).
- [10] X.-C. Yao, H.-Z. Chen, Y.-P. Wu, X.-P. Liu, X.-Q. Wang, X. Jiang, Y. Deng, Y.-A. Chen, and J.-W. Pan, Phys. Rev. Lett. 117, 145301 (2016).
- [11] E. Altman, W. Hofstetter, E. Demler, and M. D. Lukin, New J. Phys. 5, 1 (2003).
- [12] A. B. Kuklov and B. V. Svistunov, Phys. Rev. Lett. **90**, 100401 (2003).
- [13] D. M. Stamper-Kurn and M. Ueda, Rev. Mod. Phys. 85, 1191 (2013).
- [14] D. S. Jin and J. Ye, Chemical Reviews **112**, 4801 (2012).
- [15] J. Catani, G. Lamporesi, D. Naik, M. Gring, M. Inguscio, F. Minardi, A. Kantian, and T. Giamarchi, Phys. Rev. A 85, 023623 (2012).
- [16] M.-G. Hu, M. J. Van de Graaff, D. Kedar, J. P. Corson, E. A. Cornell, and D. S. Jin, Phys. Rev. Lett. 117, 055301 (2016).
- [17] N. B. Jørgensen, L. Wacker, K. T. Skalmstang, M. M. Parish, J. Levinsen, R. S. Christensen, G. M. Bruun, and J. J. Arlt, Phys. Rev. Lett. 117, 055302 (2016).
- [18] M. Inguscio, W. Ketterle, and C. Salomon, eds., Proceedings of the International School of Physics Enrico Fermi, Course CLXIV (IOS Press Amsterdam, 2007).
- [19] M. Iskin and C. A. R. Sá de Melo, Phys. Rev. B 74, 144517 (2006).
- [20] H. Tajima, Y. Yerin, A. Perali, and P. Pieri, Phys. Rev. B 99, 180503 (2019).
- [21] Y. Yerin, H. Tajima, P. Pieri, and A. Perali, Phys. Rev. B 100, 104528 (2019).
- [22] L. Salasnich, A. A. Shanenko, A. Vagov, J. A. Aguiar, and A. Perali, Phys. Rev. B 100, 064510 (2019).
- [23] H. Tajima, A. Perali, and A. Pieri, Condens. Matter 5, 10 (2020).
- [24] D. S. Petrov, Phys. Rev. Lett. 115, 155302 (2015).
- [25] H. Kadau, M. Schmitt, M. Wenzel, C. Wink, T. Maier, I. Ferrier-Barbut, and T. Pfau, Nature 530, 194 (2016).
- [26] I. Ferrier-Barbut, H. Kadau, M. Schmitt, M. Wenzel, and T. Pfau, Phys. Rev. Lett. 116, 215301 (2016).
- [27] M. Schmitt, M. Wenzel, F. Böttcher, I. Ferrier-Barbut, and T. Pfau, Nature 539, 259 (2016).
- [28] L. Chomaz, S. Baier, D. Petter, M. J. Mark, F. Wächtler, L. Santos, and F. Ferlaino, Phys. Rev. X 6, 041039 (2016).
- [29] I. Ferrier-Barbut, M. Schmitt, M. Wenzel, H. Kadau, and T. Pfau, J. Phys. B: At. Mol. Opt. Phys. 49, 214004 (2016).

- [30] M. Wenzel, F. Böttcher, T. Langen, I. Ferrier-Barbut, and T. Pfau, Phys. Rev. A 96, 053630 (2017).
- [31] P. Cheiney, C. R. Cabrera, J. Sanz, B. Naylor, L. Tanzi, and L. Tarruell, Phys. Rev. Lett. 120, 135301 (2018).
- [32] C. R. Cabrera, L. Tanzi, J. Sanz, B. Naylor, P. Thomas, P. Cheiney, and L. Tarruell, Science 359, 301 (2018).
- [33] G. Semeghini, G. Ferioli, L. Masi, C. Mazzinghi, L. Wolswijk, F. Minardi, M. Modugno, G. Modugno, M. Inguscio, and M. Fattori, Phys. Rev. Lett. 120, 235301 (2018).
- [34] C. D'Errico, A. Burchianti, M. Prevedelli, L. Salasnich, F. Ancilotto, M. Modugno, F. Minardi, and C. Fort, Phys. Rev. Research 1, 033155 (2019).
- [35] D. S. Petrov and G. E. Astrakharchik, Phys. Rev. Lett. 117, 100401 (2016).
- [36] Y. V. Kartashov, B. A. Malomed, L. Tarruell, and L. Torner, Phys. Rev. A 98, 013612 (2018).
- [37] G. E. Astrakharchik and B. A. Malomed, Phys. Rev. A 98, 013631 (2018).
- [38] A. Cappellaro, T. Macrì, and L. Salasnich, Phys. Rev. A 97, 053623 (2018).
- [39] Y. Li, Z. Chen, Z. Luo, C. Huang, H. Tan, W. Pang, and B. A. Malomed, Phys. Rev. A 98, 063602 (2018).
- [40] M. N. Tengstrand, P. Stürmer, E. O. Karabulut, and S. M. Reimann, Phys. Rev. Lett. 123, 160405 (2019).
- [41] G. Ferioli, G. Semeghini, L. Masi, G. Giusti, G. Modugno, M. Inguscio, A. Gallemí, A. Recati, and M. Fattori, Phys. Rev. Lett. 122, 090401 (2019).
- [42] Y. V. Kartashov, B. A. Malomed, and L. Torner, Phys. Rev. Lett. 122, 193902 (2019).
- [43] G. Ferioli, G. Semeghini, S. Terradas-Briansó, L. Masi, M. Fattori, and M. Modugno, Phys. Rev. Research 2, 013269 (2020).
- [44] B. Juliá-Díaz, I. Morera, G. E. Astrakharchik, and A. Polls, "Quantum droplets of bosonic mixtures in a one-dimensional optical lattice," (2020), arXiv:2001.04796 [cond-mat.quant-gas].
- [45] L. Parisi and S. Giorgini, "Quantum droplets in one-dimensional bose mixtures: a quantum monte-carlo study," (2020), arXiv:2003.05231 [cond-mat.quant-gas].
- [46] M. Tylutki, G. E. Astrakharchik, B. A. Malomed, and D. S. Petrov, "Collective excitations of a one-dimensional quantum droplet," (2020), arXiv:2003.05803 [cond-mat.quant-gas].
- [47] A. Burchianti, C. D'Errico, S. Rosi, A. Simoni, M. Modugno, C. Fort, and F. Minardi, Phys. Rev. A 98, 063616 (2018).
- [48] G. Thalhammer, G. Barontini, L. De Sarlo, J. Catani, F. Minardi, and M. Inguscio, Phys. Rev. Lett. 100, 210402 (2008).
- [49] C. D'Errico, M. Zaccanti, M. Fattori, G. Roati, M. Inguscio, G. Modugno, and A. Simoni, New J. Phys. 9, 223 (2007).
- [50] A. Marte, T. Volz, J. Schuster, S. Dürr, G. Rempe, E. G. M. van Kempen, and B. J. Verhaar, Phys. Rev. Lett. 89, 283202 (2002).
- [51] F. Riboli and M. Modugno, Phys. Rev. A 65, 063614 (2002).
- [52] A. Simoni, M. Zaccanti, C. D'Errico, M. Fattori, G. Roati, M. Inguscio, and G. Modugno, Phys. Rev. A 77, 052705 (2008).
- [53] G. Thalhammer, G. Barontini, J. Catani, F. Rabatti, C. Weber, A. Simoni, F. Minardi, and M. Inguscio, New J. Phys. 11, 055044 (2009).
- [54] T. D. Lee, K. Huang, and C. N. Yang, Phys. Rev. 106, 1135 (1957).
- [55] F. Minardi, F. Ancilotto, A. Burchianti, C. D'Errico, C. Fort, and M. Modugno, Phys. Rev. A 100, 063636 (2019).
- [56] We evaluate an uncertainty of 30% in the estimation of N_i for both atomic species, due to the imaging calibration.
- [57] L. J. Wacker, N. B. Jorgensen, D. Birkmose, N. Winter, M. Mikkelsen, J. Sherson, N. Zinner, and J. J. Arlt, Phys. Rev. Lett. 117, 163201 (2016).
- [58] The zero of the quadrupole field, in the horizontal plane, is slightly off-center from the ODT center, in addition the waveguide is vertically tilted of approximately $0.1^{\circ}-0.2^{\circ}$. As a result, the atoms under the action of the antitrapping potential start to move along the guide.
- [59] E. P. Gross, J. Math. Phys. 4, 195 (1963).
- [60] L. P. Pitaevskii, Sov. Phys. JETP **13**, 451 (1961).
- [61] F. Ancilotto, M. Barranco, M. Guilleumas, and M. Pi, Phys. Rev. A 98, 053623 (2018).