Shadow and Quasinormal Modes of a Rotating Loop Quantum Black Hole

Cheng Liu^{a,b}, Tao Zhu^{a,b}, ^{*} Qiang Wu^{a,b}, Kimet Jusufi^{c,d},

Mubasher Jamil^{a,b,e}, Mustapha Azreg-Aïnou^f, and Anzhong Wang^g

^a Institute for Theoretical Physics & Cosmology, Zhejiang University of Technology, Hangzhou, 310023, China

^b United Center for Gravitational Wave Physics (UCGWP),

Zhejiang University of Technology, Hangzhou, 310023, China

^c Physics Department, State University of Tetovo,

Ilinden Street nn, 1200, Tetovo, North Macedonia

^d Institute of Physics, Faculty of Natural Sciences and Mathematics,

Ss. Cyril and Methodius University, Arhimedova 3, 1000 Skopje, North Macedonia

^e School of Natural Sciences, National University of Sciences and Technology, Islamabad, 44000, Pakistan

^f Başkent University, Engineering Faculty, Bağlıca Campus, 06790-Ankara, Turkey

^g GCAP-CASPER, Physics Department, Baylor University, Waco, Texas 76798-7316, USA

(Dated: February 27, 2022)

In this paper, we construct an effective rotating loop quantum black hole (LQBH) solution, starting from the spherical symmetric LQBH by applying the Newman-Janis algorithm modified by Azreg-Aïnou's non-complexification procedure, and study the effects of loop quantum gravity (LQG) on its shadow. Given the rotating LQBH, we discuss its horizon, ergosurface, and regularity as $r \to 0$. Depending on the values of the specific angular momentum a and the polymeric function P arising from LQG, we find that the rotating solution we obtained can represent a regular black hole, a regular extreme black hole, or a regular spacetime without horizon (a non-black-hole solution). We also study the effects of LQG and rotation, and show that, in addition to the specific angular momentum, the polymeric function also causes deformations in the size and shape of the black hole shadow. Interestingly, for a given value of a and inclination angle θ_0 , the apparent size of the shadow monotonically decreases, and the shadow gets more distorted with increasing P. We also consider the effects of P on the deviations from the circularity of the shadow, and find that the deviation from circularity increases with increasing P for fixed values of a and θ_0 . Additionally, we explore the observational implications of P in comparing with the latest Event Horizon Telescope (EHT) observation of the supermassive black hole, M87. The connection between the shadow radius and quasinormal modes in the eikonal limit as well as the deflection of massive particles are also considered.

I. INTRODUCTION

Recently, the EHT Collaboration announced their first image concerning the detection of an event horizon of a supermassive black hole at the center of a neighboring elliptical M87 galaxy [1-6]. With this image, it was found that the diameter of the center black hole shadow is (42 ± 3) µas with a deviation $\lesssim 10\%$ from circularity, which leads to a measurement of the center mass, $M = (6.5 \pm 0.7) \times 10^9 M_{\odot}$ [1]. These results are in good agreement with the predictions of general relativity by assuming the geometry of black hole is described by the Kerr metric. Future improvements of the observations, such as those from the Next Generation Very Large Array [7], the Thirty Meter Telescope [8], and BlackHole-Cam [9], can provide unique opportunities for us to get deep insight on the nature of black hole spacetimes in the regime of strong gravity. More importantly, these precise observations could provide a valuable window to explore, distinguish, or constrain physically viable black hole solutions that exhibit small deviations from the Kerr metric.

A black hole shadow is a two-dimensional dark zone in the celestial sphere caused by the strong gravity of the black hole. The shape and size of the shadow mainly depend on the geometry of the black hole spacetime. With this reason, by observing both the shape and the size of the shadow, one is able to extract valuable information about the black hole spacetime. The theory of black hole shadows has been under investigations for decades, and now is well developed. The calculations of the shadow size and shape, and their observational implications from different black hole spacetimes or spacetimes of compact objects with exotic matters ether in general relativity or in modified theories of gravity have been extensively studied, see, for example, [10–49]. Recently, the first observational data of the shadow image captured by EHT [1-6] have been used for constraining the black hole parameters and deviations from the Kerr metric [49–53]. Although these constraints are still not stringent enough, these works do show that the observational data does have the capacity for constraining black hole parameters beyond those presented in GR. One expects that future precise observations can make more significant constraints.

On the other hand, the strong gravity regime near a black hole is also thought to be a region that may help us to explore the quantum nature of the spacetime. Re-

^{*} zhut05@zjut.edu.cn; Corresponding author

cently, in the context of loop quantum gravity (LQG), a spherical symmetric black hole, known as LQBH or self-dual black hole, was constructed [54]¹. Several phenomenological implications of this black hole have been investigated [65–71]. In particular, a rotating LQBH has been constructed by using the Newman-Jains procedure based on the spherical symmetric LQBH [72]. However, it was pointed out [73] that the construction of the rotating LOBH presented in [72] is not valid. Thus it is still an open question for generating rotating LQBH solutions from the spherical symmetrical LQBH by using the Newman-Janis algorithm [74–77]. In this algorithm, one of the critical steps is how to complexify the radial coordinate r. In fact, there does not exist a standard role to follow, and the complexification is rather arbitrary [78]. Recently, one of us has proposed a new procedure [78, 79], in which one simply drops the complexification step of the Newman-Janis algorithm. The procedure has been applied to various cases [27, 40, 78–97]. One of the main purposes of this paper is to construct the rotating LQBH solution by using this new procedure, and then to investigate its main geometric properties and the effects of LQG on the shadow of the rotating LQBH solution.

In addition, it has been explored recently that there may exist interesting connections among different physical phenomenas arising from the strong gravity regime in black holes. In [98], it was argued by Cardoso et. al. that the black hole quasinormal modes (QNMs) in the eikonal limit can be connected to the last circular null geodesic, in which the real part of the QNMs is related to the angular velocity of the last circular null geodesic, while the imaginary part is related to the Lyapunov exponent that determines the instability time scale of the orbit. Later on, Stefanov et. al. [99] found another connection between black hole QNMs in the eikonal limit and gravitational lensing in the strong deflection limit. Since both the last circular null geodesic and the gravitational lensing in the strong deflection limit are closely related to the boundary of shadow of a black hole, it is natural to ask whether there is a connection between the black hole QNMs and black hole shadow. Recently, such connection has been explored by Jusufi [101], in which a relation between the real part of the black hole QNMs and shadow radius has been established 2 . In this paper, we would like to extend and apply these works to the LQBH by studying the effects of LQG on the QNMs of the LQBH solution.

The plan of our paper is as follows. In Sec. II, starting from the spherical symmetric LQBH, we generate a rotating LQBH by using the Newman-Janis procedure without the complexification of the radial coordinate. In Sec. III, we study the physical properties of its horizon, ergosurface, and regularity in the limit $r \rightarrow 0$. Then, in Sec. IV, with this regular rotating black hole solution, we study the null geodesic equations and orbital equations of photons. In Sec. V, we study the shadow of the rotating LQBH and discuss its size and shape allowing us to investigate the effects of LQG. The connection between the shadow radius and quasinormal modes is presented in Sec. VI. We also derive the deflection of massive particles in this LQBH spacetime in Sec. VIII. Our main conclusion are presented in Sec. VIII.

II. A ROTATING LOOP BLACK HOLE

We start with the effective LQG-corrected geodesically complete Schwarzschild metric, which can be expressed in the form [54]

$$ds^{2} = f(r)dt^{2} - \frac{dr^{2}}{g(r)} - h(r)(d\theta^{2} + \sin^{2}\theta d\phi^{2}), \quad (1)$$

where the metric functions f(r), g(r), and h(r) are given by

$$f(r) = \frac{(r - r_{+})(r - r_{-})(r + r_{*})^{2}}{r^{4} + a_{0}^{2}},$$

$$g(r) = \frac{(r - r_{+})(r - r_{-})r^{4}}{(r + r_{*})^{2}(r^{4} + a_{0}^{2})},$$

$$h(r) = r^{2} + \frac{a_{0}^{2}}{r^{2}}.$$
(2)

Here $r_+ = 2M/(1+P)^2$ and $r_- = 2MP^2/(1+P)^2$ are the two horizons, and $r_* = \sqrt{r_+r_-} = 2MP/(1+P)^2$ with M denoting the ADM mass of the solution and P being the polymeric function $P = (\sqrt{1+\epsilon^2}-1)/(\sqrt{1+\epsilon^2}+1)$, where ϵ denotes a product of the Immirzi parameter γ and the polymeric parameter δ , i.e., $\epsilon = \gamma \delta \ll 1$. The parameter $a_0 = A_{\min}/8\pi$ is the minimum area gap of LQG. By taking $a_0 = 0 = P$, it is easy to see that the above solution reduces to the Schwarzschild black hole exactly.

Given the above LQG-corrected Schwarzschild metric, we aim to construct its rotating LQBH counterpart by using the Newman-Janis algorithm modified by Azreg-Aïnou's non-complexification procedure [78, 79]. The first step of the Newman-Janis algorithm is to transform from the Boyer-Lindqiust coordinates (t, r, θ, ϕ) to the Eddington-Finkelstein coordinates (u, r, θ, ϕ) . On applying the coordinate transformation $dt = du + \frac{dr}{\sqrt{f(r)g(r)}}$ to Eq. (1), we obtain

$$ds^{2} = f(r)du^{2} + 2\sqrt{\frac{f(r)}{g(r)}}dudr - h(r)d\theta^{2}$$
$$-h(r)\sin^{2}\theta d\phi^{2}.$$
 (3)

¹In the last couple of years, LQBHs have been extensively studied, see, for instance, [56–60]. For more details, we refer the reader to the review articles, [61–64].

 $^{^{2}}$ It is has been also shown in [100] that the angular velocity of the last circular null geodesic can be related to the photon sphere of the black hole.

$$g^{ab} = l^a n^b + l^b n^a - m^a \bar{m}^b - m^b \bar{m}^a,$$
(4)

where

$$l^{a} = \delta_{r}^{a},$$

$$n^{a} = \sqrt{\frac{g(r)}{f(r)}} \delta_{u}^{a} - \frac{g(r)}{2} \delta_{r}^{a},$$

$$m^{a} = \frac{1}{\sqrt{2h(r)}} (\delta_{\theta}^{a} + \frac{i}{\sin \theta} \delta_{\phi}^{a}).$$
(5)

These null tetrads satisfy the following conditions,

$$l^{a}l_{a} = n^{a}n_{a} = m^{a}m_{a} = \bar{m}^{a}\bar{m}_{a} = 0,$$

$$l^{a}m_{a} = l^{a}\bar{m}_{a} = n^{a}m_{a} = n^{a}\bar{m}_{a} = 0,$$

$$l^{a}n_{a} = -m^{a}\bar{m}_{a} = 1.$$
(6)

Now we apply the second step of the Newman-Janis algorithm which consists of performing the complex coordinate transformations in the (u, r)-plane,

$$u' \to u - ia\cos\theta,$$

$$r' \to r + ia\cos\theta,$$
(7)

where a is the rotational parameter.

The third step of the Newman-Janis algorithm consists of complexifying the radial coordinate r. However, as mentioned above, in principle there are infinite ways to complexify r [78]. One of us proposed a new procedure [78, 79], in which one simply drops the complexification of r. Instead, we admit that δ^{μ}_{ν} , in Eq. (5), transform as a vector under the transformation (7), and that the functions f(r), g(r) and h(r) transform to $F = F(r, a, \theta)$, $G = G(r, a, \theta)$ and $H = H(r, a, \theta)$, respectively. Thus, our new null tetrads are

$$l^{a} = \delta_{r}^{a},$$

$$n^{a} = \sqrt{\frac{G}{F}} \delta_{u}^{a} - \frac{G}{2} \delta_{r}^{a},$$

$$m^{a} = \frac{1}{\sqrt{2H}} \left[(\delta_{u}^{a} - \delta_{r}^{a}) i a \sin \theta + \delta_{\theta}^{a} + \frac{i}{\sin \theta} \delta_{\phi}^{a} \right].$$
(8)

Using these null tetrads, the contravariant components of the rotating metric are given by Eq. (9) of Ref. [78], which we rewrite them as ³,

$$g^{uu} = \frac{-a^2 \sin^2 \theta}{H}$$
$$g^{u\phi} = \frac{-a}{H},$$

$$g^{ur} = \sqrt{\frac{G}{F}} + \frac{a^2 \sin^2 \theta}{H},$$

$$g^{rr} = -G - \frac{a^2 \sin^2 \theta}{H},$$

$$g^{r\phi} = \frac{a}{H}, \quad g^{\theta\theta} = \frac{-1}{H},$$

$$g^{\phi\phi} = -\frac{1}{H \sin^2 \theta}.$$
(9)

So the new metric in the Eddington-Finkelstein coordinates is,

$$ds^{2} = F du^{2} + 2 \frac{\sqrt{F}}{\sqrt{G}} du dr + 2a \sin^{2} \theta \left(\frac{\sqrt{F}}{\sqrt{G}} - F\right) du d\phi$$
$$-2a \sin^{2} \theta \frac{\sqrt{F}}{\sqrt{G}} dr d\phi - H d\theta^{2}$$
$$-\sin^{2} \theta \left[H + a^{2} \sin^{2} \theta \left(2 \frac{\sqrt{F}}{\sqrt{G}} - F\right)\right] d\phi^{2}.$$
(10)

The final and crucial step is to bring this set of coordinates to the Boyer-Lindquist one, by a global coordinate transformation of the form

$$du = dt + \lambda(r)dr,$$

$$d\phi = d\phi' + \chi(r)dr,$$
(11)

where [78, 79]

$$\lambda = -\frac{a^2 + k(r)}{a^2 + g(r)h(r)},$$
(12)

$$\chi = -\frac{a}{g(r)h(r) + a^2},\tag{13}$$

$$k(r) = \sqrt{\frac{g(r)}{f(r)}}h(r).$$
(14)

Since the functions F, G and H are still unknown, one can fix some of them to get rid of the cross term dtdr in the above metric. This is generally not possible in the usual Newman-Janis algorithm since these functions are fixed once the complexification of r is performed, and there remains no free parameters or functions to achieve the transformation to the Boyer-Lindquist coordinates. Now, if we choose [78, 79]

$$F = \frac{\left(g(r)h(r) + a^2\cos^2\theta\right)H}{\left(k(r) + a^2\cos^2\theta\right)^2},$$

$$G = \frac{\left(g(r)h(r) + a^2\cos^2\theta\right)}{H},$$
(15)

the rotating black hole solution in the Boyer-Lindquist coordinates turns out to be in the form of the Kerr-like metric,

$$ds^{2} = \frac{H}{k + a^{2}\cos^{2}\theta} \left[\left(1 - \frac{\sigma}{k + a^{2}\cos^{2}\theta}\right) dt^{2} - \frac{k + a^{2}\cos^{2}\theta}{\Delta} dr^{2} + \frac{2a\sigma\sin^{2}\theta}{k + a^{2}\cos^{2}\theta} dt d\phi \right]$$

³In writing Eq.(9), we used different notations from those adopted in [78]. The correspondence between the two sets of notations are $G(r) \to f(r), F(r) \to g(r)$, and $H(r) \to h(r)$ for the nonrotating solution, and $A(r,\theta) \to F(r,\theta), B(r,\theta) \to G(r,\theta)$, and $\Psi(r,\theta) \to$ $H(r,\theta)$ for the rotating solution.

$$- \frac{(k+a^2\cos^2\theta)d\theta^2}{-\frac{[(k+a^2)^2 - a^2\Delta\sin^2\theta]\sin^2\theta}{k+a^2\cos^2\theta}} d\phi^2 \bigg], (16)$$

where

$$\sigma(r) \equiv k - gh, \quad \Delta(r) \equiv gh + a^2, \quad k \equiv \sqrt{\frac{g(r)}{f(r)}}h(r),$$
(17)

and to simplify the notation we have dropped the prime from ϕ .

For the rotating LQBH, these parameters are defined as

$$\Delta(r) = \frac{(r - r_{+})(r - r_{-})r^{2}}{(r + r_{*})^{2}} + a^{2}, \qquad (18)$$

$$\sigma(r) = \frac{r^4 + a_0^2 - (r - r_+)(r - r_-)r^2}{(r + r_*)^2},$$
 (19)

$$k = \frac{r^4 + a_0^2}{(r + r_*)^2},\tag{20}$$

and the metric (16) takes the form

$$ds^{2} = \frac{H}{\rho^{2}} \left[\frac{\Delta}{\rho^{2}} (dt - a\sin^{2}\theta d\phi)^{2} - \frac{\rho^{2}}{\Delta} dr^{2} - \rho^{2} d\theta^{2} - \frac{\sin^{2}\theta}{\rho^{2}} (adt - (k + a^{2})d\phi)^{2} \right], \qquad (21)$$

with

$$\rho^2 = k + a^2 \cos^2 \theta, \qquad (22)$$

where a = L/M is the specific angular momentum (rotation parameter), and M and L are the mass and angular momentum of the black hole, respectively. It is easy to verify that when a = 0 we recover the non-rotating LQBH solution.

III. PROPERTIES OF THE ROTATING LOOP BLACK HOLE

In this section, we discuss the physical properties of the rotating LQBH obtained in the previous section. Specifically, we will discuss the properties of the horizon, the ergosurfaces, and the regularity of the rotating LQBH.

A. Horizon

The event horizon is defined by the surface $g^{rr} = 0$. For the rotating LQBH, the existence of the horizon and their radii depend on the mass M, angular momentum a, and the polymeric parameters P arising from LQG. From the metric (21) we have

$$g_{rr} = -\frac{H}{\Delta}.$$
 (23)

Assuming H to be a regular function as its static counterpart $h = \lim_{a\to 0} H$, the component g_{rr} becomes singular when $\Delta = 0$, which yields

$$\frac{(r-r_{+})(r-r_{-})r^{2}}{(r+r_{*})^{2}} + a^{2} = 0.$$
 (24)

The roots of the above equation gives the radii of the horizons. The nature of the roots are very sensitive to the values of M, a, and P. It is interesting to note that the properties of the horizons is independent of the minimal area $a_0 = A_{\min}/8\pi$ in LQG.

When Eq. (24) has two different real roots, they correspond to the inner and outer horizons, respectively, and represent the non-extremal rotating LQBH. There exist particular values of the parameters a and P where Eq. (24) has a double real root, corresponding to an extremal black hole. Another interesting case is that for some values of a and P, Eq. (24) does not admit any real root. For this case, the rotating spacetime solution is termed "regular non-black-hole solution" [78], since it represents a regular spacetime solution without horizon as we shall show later. In Fig. 1 we plot the condition for Eq. (24) to have two real roots (the pink region), one double root (the curve labelled by 'Extreme Case'), and no real root (white region).

When the black hole has two horizons, the radii of the inner and outer horizons are obtained upon solving (24):

$$r_{h\pm} = \frac{1}{4} \left(r_{-} + r_{+} \right) \pm r_{h1} + r_{h2}, \qquad (25)$$

where r_{h1} , r_{h2} are given, respectively, by (A1) and (A2) in Appendix A. One can easily find that the two horizons are independent of the coordinate θ . It is easy to check that when P = 0, the result (25) reduces to the wellknown expression of the Kerr black hole

$$r_{h\pm} = M \pm \sqrt{M^2 - a^2}.$$
 (26)

B. Ergosurfaces

The inner and outer ergo-surfaces are the twodimensional surfaces which satisfy $g_{tt} = 0$, which yields

$$\frac{(r-r_{+})(r-r_{-})r^{2}}{(r+r_{*})^{2}} + a^{2}\cos^{2}\theta = 0.$$
 (27)

The solutions of this equation gives the radii of the ergosurfaces for the rotating LQBH

$$r_{e\pm} = \frac{1}{4} \left(r_+ + r_- \right) + r_{e1} \pm r_{e2}, \tag{28}$$

where r_{e1} and r_{e2} are given by (A6) and (A7) in Appendix A. Notice that for $\theta = 0$ or π the ergo-surfaces coincide with the event horizons. This property is valid not only for (21), but also for the rotating metric (16) for any given f, g, h, and H. The radii of ergo-surfaces of the rotating LQBH are independent of the minimal area

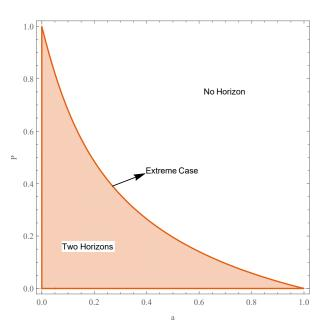


FIG. 1. The parameter space of P and a for two event horizons (orange region), one degenerate horizon (boundary between orange and white regions), and no horizon (white region), respectively.

 $a_0 = A_{\min}/8\pi$ in LQG, as do the radii of the inner and outer horizons.

Figs. 2 and 3 show the behavior for the outer horizon and outer ergosurface for different values of the parameters. The orange circle corresponds to the static case (a = 0) in these figures. From them one can find that the shape of the outer ergo-sphere changes with the spin value a, and the size of the outer horizon decreases with a. Similarly, for fixed a, the radii of the outer ergo-sphere and outer horizon decrease with increasing P. As $P \rightarrow 0$, the horizons and ergo-surfaces approach to those of the Kerr black hole.

C. Regularity of the spacetime

The regularity of a black hole solution can be deduced from analyzing the Kretschmann scalar K. This scalar, when tends to infinity, indicates the presence of a curvature singularity inside the black hole. One of the remarkable features of LQG is that it could provide a resolution to the singularity of the spacetime. For spherically symmetric LQBH, it has been shown that the singularity inside the Schwarschild black hole is cured after the quantum corrections of LQG are taken into account [54]. Therefore, it is natural to expect this is also the case for the rotating LQBH obtained in this paper. To see if the rotating LQBH is regular in the whole spacetime, let us study the Kretschmann scalar in the limit $r \to 0$ and $\theta = \pi/2$,

$$K = R^{\mu}_{\nu\sigma\rho} R^{\nu\sigma\rho}_{\mu}$$

$$\simeq \frac{64M^4P^4[a_0^2(1+P)^4 + 4a^2P^2M^2]}{a_0^8(1+P)^{16}} + \mathcal{O}(r).$$
(29)

It is clear that the rotating LQBH is also regular, because of the presence of the minimal area $a_0 = A_{\min}/8\pi$ arising from LQG.

IV. NULL GEODESIC AND CIRCULAR PHOTON ORBITS

In this section, we analyze the evolution of photons around the rotating LQBH. A photon follows a null geodesic in a given black hole spacetime. In order to find null geodesics around the black hole we can use the Hamilton-Jacobi equation given by,

$$\frac{\partial S}{\partial \lambda} = -\frac{1}{2}g^{\mu\nu}\frac{\partial S}{\partial x^{\mu}}\frac{\partial S}{\partial x^{\nu}},\tag{30}$$

where λ is the affine parameter of the null geodesic and S denotes the Jacobi action of the photon. The Jacobi action S can be separated in the following form,

$$S = \frac{1}{2}m^2\lambda - Et + L\phi + S_r(r) + S_\theta(\theta), \qquad (31)$$

where m denotes the mass of the particle moving in the black hole spacetime and for photon one has m = 0. Eis the energy and L represents the angular momentum of the photon in the direction of the rotation axis. The two functions $S_r(r)$ and $S_\theta(\theta)$ depend only on r and θ , respectively.

Now substituting the Jacobi action into the Hamilton-Jacobi equation, we obtain

$$S_r(r) = \int^r \frac{\sqrt{R(r)}}{\Delta} dr, \qquad (32)$$

$$S_{\theta}(\theta) = \int^{\theta} \sqrt{\Theta(\theta)} d\theta, \qquad (33)$$

where

$$R(r) = [X(r)E - aL]^2 - \Delta(r)[\mathcal{K} + (L - aE)^2], (34)$$

$$\Theta(\theta) = \mathcal{K} + (a^2E^2 - L^2\csc^2\theta)\cos^2\theta, (35)$$

with \mathcal{K} denoting the Carter constant, where $\Delta(r)$ is defined by Eq.(18), and $X(r) \equiv k + a^2$.⁴

Then, the variations of the Jacobi action give rise to the following four equations of motion for the evolution of the photon,

$$\rho^2 \frac{dt}{d\lambda} = a(L - aE\sin^2\theta)$$

⁴A typo in Eq.(34) is corrected, which subsequently propagates to several other equations, and the corresponding typos are also corrected, although our main results and conclusions remain the same. For more details, see [55]

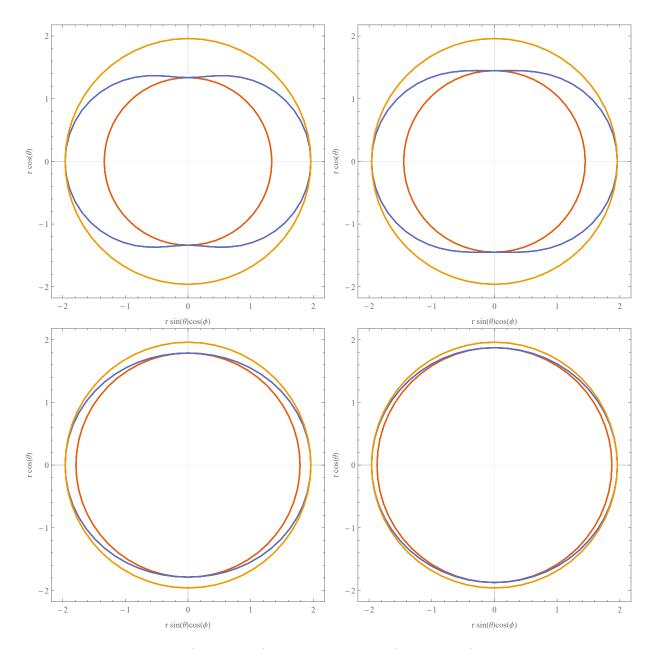


FIG. 2. Shapes of the outer horizon (red solid line) and outer ergo-sphere (blue solid line) in comparison with the outer event horizon in the static case (orange solid line) for M = 1 and P = 0.01 and different values of a: upper and left panel: a = 0.90; upper and right panel: a = 0.85; bottom and left panel: a = 0.55; and bottom and right panel: a = 0.40.

$$+\frac{r^2+a^2}{\Delta}[(r^2+a^2)E-aL],$$
(36)

$$\rho^2 \frac{d\phi}{d\lambda} = \frac{L}{\sin^2 \theta} - aE + \frac{a}{\Delta} [(R^2 + a^2)E - aL], \quad (37)$$

$$\rho^2 \frac{dr}{d\lambda} = \sqrt{R(r)},\tag{38}$$

$$\rho^2 \frac{d\theta}{d\lambda} = \sqrt{\Theta(\theta)}.$$
(39)

The motion of a photon is determined by the two impact parameters

$$\xi = \frac{L}{E}, \qquad \eta = \frac{\mathcal{K}}{E^2}.$$
 (40)

To determine the geometric shape of the shadow of the black hole, we need to find the critical circular orbit for the photon, which can be derived from the unstable condition

$$R(r) = 0, \qquad \frac{dR(r)}{dr} = 0.$$
 (41)

The geometric shape of the shadow is determined by the allowed values of ξ and η that fulfill these conditions. In general, the shape of the shadow depends on the rotation parameter a.

For a spherical symmetric LQBH, the shadow is a circular disk and it is described by the photon sphere. In

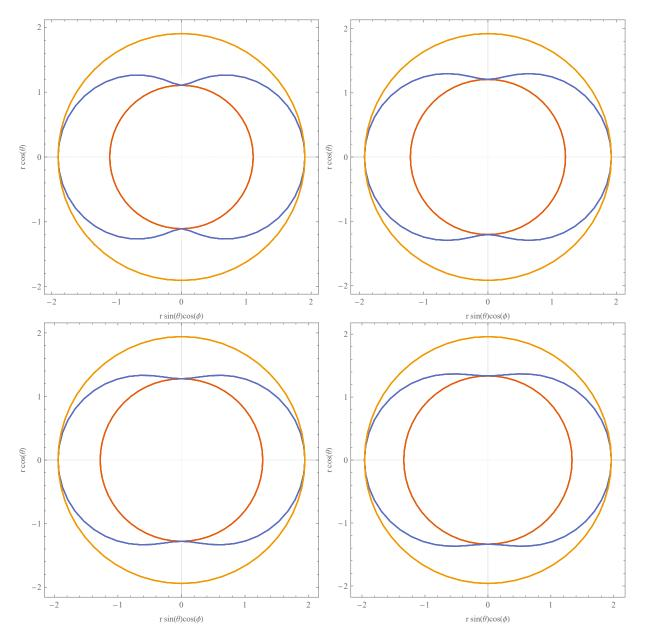


FIG. 3. Shapes of the outer horizons (red solid line) and outer ergo-sphere (blue solid line) in comparison with the outer event horizon in the static case (orange solid line) for M = 1 and a = 0.9 with different values of P: upper and left panel: P = 0.025; upper and right panel: P = 0.020; bottom and left panel: P = 0.015; and bottom and right panel: P = 0.01.

this case, the above conditions (41) reduce to

$$2g(r)h(r)\frac{dX(r)}{dr} - X(r)\frac{d}{dr}[g(r)h(r)] = 0.$$
 (42)

Since the numerator of the above equation is a polynomial of order 7 in terms of r, we cannot solve it explicitly to provide an analytical solution. However, the solution of the above equation determines the radius r_{ps} of the photon sphere,

$$\xi^2 + \eta = \frac{h(r_{\rm ps})}{f(r_{\rm ps})}.$$
(43)

For the rotating LQBH, solving the conditions (41), one finds that, for the spherical motion of photons, the two impact parameters ξ and η assume the forms

$$\xi = \frac{X_{\rm ps}\Delta'_{\rm ps} - 2\Delta_{\rm ps}X'_{\rm ps}}{a\Delta'_{\rm ps}},$$

$$\eta = \frac{4a^2 X'^2_{\rm ps}\Delta_{\rm ps} - \left[\left(X_{\rm ps} - a^2\right)\Delta'_{\rm ps} - 2X'_{\rm ps}\Delta_{\rm ps} \right]^2}{a^2\Delta'^2_{\rm ps}}, \quad (44)$$

where

$$X(r, M, a, P) = a^2 + \frac{r^4 + a_0}{(2MP + r)^2},$$

$$\Delta(r, M, a, P) = a^2 + \frac{r^2(2M - r)\left(2MP^2 - r\right)}{(2MP + r)^2}.$$
 (45)

The parameters ξ and η given by Eqs. (44) and (45) reduce to the expressions of the Kerr black hole when $P = 0, a_0 = 0$. As we shall show in the next section, the parameter P, a manifestation of the effects of LQG, tends to make the shadow smaller in size and more distorted in shape. Consequently, with the expressions of the two impact parameters given above, we will be able to find out the deviations from the Kerr spacetime. In the next section, we use these relations to discuss the shape and size of the shadow of the rotating LQBH.

Note that both expressions for (ξ, η) diverge as $a \to 0$, however, the expression $\xi^2 + \eta$ has a finite value at a = 0, as we shall see in the next section, and it coincides with the right-hand side of (43).

V. OBSERVABLES OF BLACK HOLE SHADOW

In this section, we aim to construct the shape of the shadow of the rotating LQBH we obtained in Sec. II. In general, the photons emitted by a light source will be deflected when they pass by the black hole because of the gravitational lensing effects. Some of the photons can reach the distant observer after being deflected by the black hole, and some of them directly fall into the black hole. The photons that cannot escape from the black hole form the shadow of the black hole in the observer's sky. The border of the shadow defines the apparent shape of the black hole. To study the shadow, we adopt the celestial coordinates:

$$\alpha = \lim_{r_0 \to \infty} \left(-r_0^2 \sin \theta_0 \frac{d\phi}{dr} \Big|_{\theta \to \theta_0} \right) = -\xi \csc \theta_0, \quad (46)$$
$$\beta = \lim_{r_0 \to \infty} \left(r_0^2 \frac{d\theta}{dr} \Big|_{\theta \to \theta_0} \right)$$

$$= \pm \sqrt{\eta + a^2 \cos^2 \theta_0 - \xi^2 \cot^2 \theta_0}, \qquad (47)$$

we have used Eqs. (36)-(39), r_0 denotes the dis-

where we have used Eqs. (36)-(39), r_0 denotes the distance between the observer and the black hole and θ_0 represents the inclination angle between the line of sight of the observer and the rotational axis of the rotating LQBH. In the special case where the observer is on the equatorial plane of the black hole with the inclination angle $\theta_0 = \pi/2$, one obtains

$$\alpha = -\xi, \tag{48}$$

$$\beta = \pm \sqrt{\eta}.\tag{49}$$

It is easy to show that the two celestial coordinates satisfy

$$\alpha^2 + \beta^2 = \xi^2 + \eta.$$
 (50)

Using Eqs. (44) and (45) we obtain

$$\alpha^{2} + \beta^{2} = \frac{4X'\Delta(X' - \Delta')}{\Delta'^{2}} + 2X - a^{2}.$$
 (51)

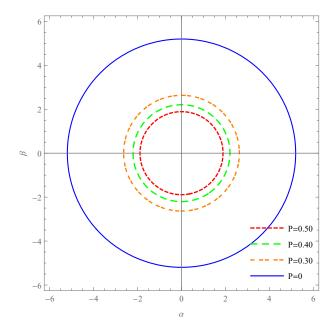


FIG. 4. Shadow of the non-rotating LQBH for different values of the polymeric function P. The blue solid circle corresponds to the shadow of the Schwarzschild black hole. Here we have chosen $a_0 = 0$.

Now we can calculate the observables and plot the shape of the shadow for the rotating LQBH by using Eq. (51). According to (51), it can be seen that the shape and size of the shadow for the rotating LQBH depend on its specific angular momentum a, the inclination angle [which was set = $\pi/2$ in (51)], and the polymeric function P. We shall plot α v.s. β to display the shape and size of the shadow for various values of a and P at different inclination angles. In the following, to make comparisons, we consider the non-rotating LQBH and the rotating LQBH, respectively.

A. Non-rotating LQBH

We first consider the non-rotating case. For this case, one can easily find that the shape of the shadow is a standard disk, while its radius is closely dependent on the mass M of the black hole and the polymeric function P. The observable R_s , which is the apparent size of the shadow for the spherical symmetric LQBH, can be calculated via

$$R_s = \sqrt{\alpha^2 + \beta^2} = \sqrt{\frac{h(r_{ps})}{f(r_{ps})}}.$$
(52)

The shape of the shadow for the spherical symmetric LQBH (a = 0) is plotted in Fig. 4 for different values of the polymeric function P. It is obvious that the size of the shadow region decreases with increasing P.

9

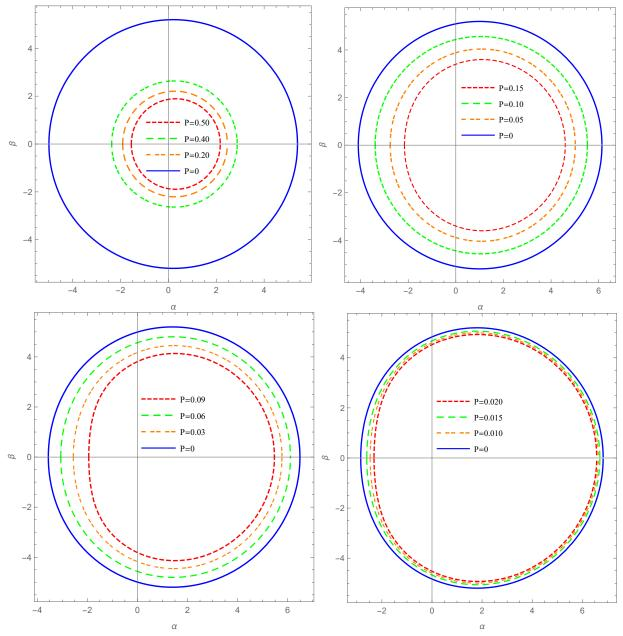


FIG. 5. Shadow of the rotating LQBH for different values of a, θ_0 , and P. The blue solid curve corresponds to the shadow of the Kerr black hole. Upper and left panel: $r_+/M = 2$, $\theta_0 = 17^\circ$, a = 0.1; upper and right panel: $r_+/M = 2$, $\theta_0 = 90^\circ$, a = 0.5; bottom and left panel: $r_+/M = 2$, $\theta_0 = 90^\circ$, a = 0.8; and bottom and right panel: $r_+/M = 2$, $\theta_0 = 90^\circ$, a = 0.9. For all plots we have chosen $a_0 = 0$.

The polymeric function P arising from LQG is expected to be constrained by the measurement of the angular diameter of the shadow. For the central supermassive black hole in M87^{*}, depending on the distance D between the black hole and the Earth, the angular diameter of the shadow seen by the observer is given by,

$$\theta_s = 2R_s/D,\tag{53}$$

which is $\theta_s = (42\pm3)\mu$ as as measured from the first image of the black hole by EHT [1]. However, in the static LQBH case, the polymeric function P and the black hole mass M are degenerate. They both affect the apparent size of the shadow, and the nonzero polymeric function Pmay increase the mass of the supermassive black hole in M87^{*}. In this case, the constraint on P is only possible if the mass can be measured precisely in other independent observations. Therefore, if the mass of the black hole can be measured independently from other observations, it will break the parameter degeneracy and possibly lead to interesting bounds on the parameter space (M, P).

Conversely, one may try to constrain M under the case $a_0 = 0$. A Taylor expansion of the right-hand side of (53)

about P = 0 yields

$$\theta_s = \frac{2(27M - 72MP + \cdots)}{3\sqrt{3}D}, \text{ if } P \ll 1,$$
(54)

and

$$\theta_s = \frac{2(27M - 36MP + 136MP^2 + \cdots)}{3\sqrt{3}D}, \text{ if } P < 1.$$
(55)

Equation (54) yields

$$P = \frac{3}{4} - \frac{D\theta_s}{16\sqrt{3}M} \gtrsim 0 \Rightarrow M \gtrsim \frac{D\theta_s}{6\sqrt{3}}, \qquad (56)$$

and Eq. (55) yields

$$P = \frac{18M \pm \sqrt{3}\sqrt{M(-198M + 17\sqrt{3}D\theta_s)}}{68M}$$
$$\Rightarrow M \le \frac{1.5D\theta_s}{6\sqrt{3}}.$$
 (57)

From (56) and (57) we obtain the following constraint on M under the condition $a_0 = 0$, resulting from the effects of LQG in the spherical case of black holes,

$$\frac{1.5D\theta_s}{6\sqrt{3}} \ge M \gtrsim \frac{D\theta_s}{6\sqrt{3}}.$$
(58)

B. Rotating LQBH

In the rotating case $(a \neq 0)$, the shadow in the parameter space (α, β) will be of a deformed circle due to the dragging effects. In Fig. 5, we display the contour of α and β in Eq. (51) delineating the shadow of the rotating LQBH for different values of the angular momentum a, inclination angle θ_0 , and polymeric function P. The shadow corresponds to the region inside each closed curve. These figures reveal the interesting property that the shape of the black hole shadow changes with respect to the polymeric function P for fixed a and θ_0 . For a fixed angular momentum, the shape of the shadow gets more deformed from circularity as P increases. For lower values of the angular momentum a, the shape is almost circular, while the deviation becomes significant when the rotation parameter approaches a large value, i.e., a = 0.9. For the case P = 0, our result coincides with that for the Kerr black hole.

Now let us turn to consider the actual size and distortion of the shadow for the rotating LQBH. For this purpose, we define two observables that characterize the black hole shadow, namely, R_s and δ_s , where the parameters R_s and δ_s correspond to the actual size of the shadow and distortion in the shape of the shadow, respectively. We approximate the shadow periphery by a reference circle that coincides at the top, bottom, and extreme right edges with the shadow. The size of the shadow R_s is the radius of a reference circle passing by the three points: the top point (α_t, β_t) , the bottom one (α_b, β_b) , and the most right one $(\alpha_r, 0)$ of the shadow. The points $(\alpha_p, 0)$ and $(\tilde{\alpha}_p, 0)$ are points where the circle of the shadow and the reference circle cross the horizontal axis at the opposite side of $(\alpha_r, 0)$, respectively. The radius R_s gives the approximate size of the shadow, and δ_s measures its deformation with respect to the reference circle. Performing a simple algebra calculation, one determines the radius of the reference circle by

$$R_s = \frac{(\alpha_t - \alpha_r)^2 + \beta_t^2}{2(\alpha_r - \alpha_t)},\tag{59}$$

where we have used the relations $\alpha_b = \alpha_t$ and $\beta_b = -\beta_t$ because of the symmetry of the shadow. Now,

$$\delta_s = \frac{D_s}{R_s} = \frac{|\alpha_p - \tilde{\alpha}_p|}{R_s},\tag{60}$$

where D_s is the distance from the most left point $(\alpha_p, 0)$ of the shadow to the most right point of the reference circle $(\tilde{\alpha}_p, 0)$. Considering the relation $\tilde{\alpha}_p = \alpha_r - 2R_s$, we obtain

$$\delta_s = 2 - \frac{d_s}{R_s},\tag{61}$$

where $d_s = \alpha_r - \alpha_p$ is the diameter of the shadow along the α -axis. For the shadow cast by the spherically symmetric LQBH, the outline of the shadow will coincide with the reference circle, so there will be no distortion, i.e. $\delta_s = 0$. We numerically calculate these observables and the results are presented in Fig. 6. It is evident that the presence of the polymeric function P from LQG has a profound influence on the apparent shape and size of the shadow. It is shown clearly in Fig. 6 that, as the polymeric function P increases, the shadow size gradually decreases, while its distortion gradually increases, for fixed θ_0 and a.

Here we would like to go further and see how the effects of the polymeric function P are tied to the recent observation of the black hole shadow in M87^{*} by EHT Collaboration. The observation indicates that the shadow is nearly circular and the deviation from circularity is less than 10%. For the Kerr spacetime, it is interesting to note that this observable is independent of the measurement of the mass of the black hole, and is very sensitive to the angular momentum of the black hole. For the rotating LQBH, since the polymeric function P increases the distortion of the shadow, one expects that it could lead to some significant contribution in the deviation from circularity. In order to see how the polymeric function P can affect the deviation from the circularity of the shadow, let us consider the average radius of the shadow,

$$\bar{R} = \frac{1}{2\pi} \int_0^{2\pi} \sqrt{(\alpha - \alpha_c)^2 + \beta^2} \, d\vartheta, \qquad (62)$$

where $(\alpha_c, 0)$ denotes the geometric center of the shadow and ϑ determines the angle along the shadow boundary

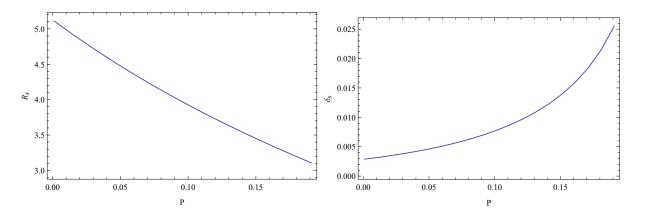


FIG. 6. Behavior of the observables R_s (left panel) and δ_s (right panel) as function of the parameter P. In these plots we set M = 1, a = 0.5 and $a_0 = 0$.

from the α -axis,

$$\vartheta = \arctan\left(\frac{\beta}{\alpha - \alpha_c}\right). \tag{63}$$

Then the deviation from the circularity of the shadow is defined as

$$\Delta C = 2\sqrt{\frac{1}{2\pi} \int_0^{2\pi} \left[\sqrt{(\alpha - \alpha_c)^2 + \beta^2} - \bar{R}\right]^2 d\vartheta}.$$
 (64)

We numerically calculate the circularity of the shadow ΔC and plot it as a function of the polymeric function P for different values of the spin parameter a and inclination angle θ_0 in Fig. 7. The left panel corresponds to $\theta_0 = 17^{\circ}$. The cases for the spin values a = 0.9, 0.4, 0.3,0.2, and 0.1 are, respectively, described by the red dotted line, blue dashed line, green solid line, orange solid line, and purple dotted dashing line. The gray dotted curve in each panel denotes the maximum value of the polymeric function P for different values of a. Therefore, the region above the gray dotted curve is the forbidden region of the parameter space $(P, \Delta C)$. For both panels, one can easily find that ΔC increases with increasing P for fixed a. Similarly, for a given $P, \Delta C$ also increases with increasing a. Comparing the two panels, it is interesting to note that the inclination angle has a significant influence on the circularity of the shadow ΔC , which significantly increases as the inclination angle increases from $\theta_0 = 17^o$ to $\theta_0 = 90^{\circ}$. Considering the inclination angle for the black hole shadow of M87^{*} is about $\theta_0 = 17^o$, it is evident to infer from the left panel of Fig. 7 that all the allowed values of (a, P) are consistent with the observational data, which implies that one will not be able to get any meaningful bounds on (a, P). One expects that future precise measurement of the deviation from circularity for the black hole shadow can have capacity to give interesting bounds on (a, P) for a given inclination angle.

VI. CONNECTION BETWEEN THE SHADOW RADIUS AND QNMS

In a seminal paper by Cardoso et al. [98], it was argued that in the eikonal limit, the real part of the QNMs is related to the angular velocity of the last circular, null geodesic, while the imaginary part of the QNMs is related to the Lyapunov exponent that determines the instability time scale of the orbit,

$$\omega_{QNM} = \Omega_c l - i\left(n + \frac{1}{2}\right)|\lambda|. \tag{65}$$

Furthermore, this important result is expected to be valid not only for static spacetimes but also for rotating black holes. Later on, Stefanov et al. [99] pointed out a connection between black-hole QNMs in the eikonal limit and strong lensing. Very recently, Jusufi [101] pointed out that the real part of the QNMs and the shadow radius are related by the following relation:

$$\omega_{\Re} = \lim_{l \gg 1} \frac{l}{R_S},\tag{66}$$

which is precise only in the eikonal limit having large values of l. Hence we can write

$$\omega_{QNM} = \lim_{l \gg 1} \frac{l}{R_S} - i\left(n + \frac{1}{2}\right)|\lambda|. \tag{67}$$

In other words, instead of the angular velocity, it is more convenient to express the real part of QNMs in terms of the black hole shadow radius. This close connection can be understood from the fact that the gravitational waves can be treated as massless particles propagating along the last null unstable orbit out to infinity. At this point, we note that the correspondence is not guaranteed for gravitational fields, as the link between the null geodesics and QNMs is shown to be violated in the context of the Einstein-Lovelock theory even in the eikonal limit [102]. Although the relation (66) is not accurate for small l, as we are going to see, it can provide

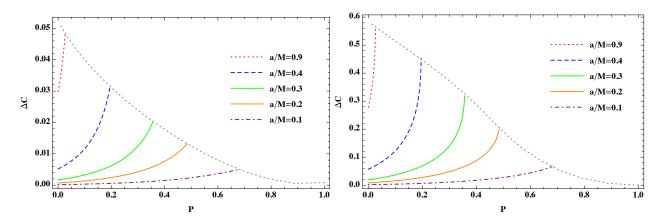


FIG. 7. The deviation from circularity of the shadow versus the polymeric function P for different values of a and θ_0 . Left panel: $\theta_0 = 17^{\circ}$; and right panel: $\theta_0 = 90^{\circ}$. The gray dotted curve in each panel denotes the maximum value of the polymeric function P for different values of the spin a.

important information about the effect of the quantity P on the shadow radius once we have calculated the real part of QNMs or vice verse. In what follows, we are going to elaborate the effect of P on the QNMs in the context of the effective LQG. Toward this purpose, let us start from the corrected Schwarzschild metric (1) and introduce the following coordinate transformation

$$dr_{\star} = \frac{dr}{\sqrt{f(r)g(r)}},\tag{68}$$

which yields the following metric

$$ds^{2} = f(r_{\star}) \left(dt^{2} - dr_{\star}^{2} \right) - h(r_{\star}) \left(d\theta^{2} + \sin^{2}\theta \, d\phi^{2} \right).$$
(69)

Using the formalism developed in [103], the Regge-Wheeler equation can be written as follows

$$\partial_{\star}^2 \Phi + \left(\omega^2 - V_s(r)\right) \Phi = 0, \tag{70}$$

where the effective potential is given by

$$V_{s}(r) = f(r) \left[\frac{l(l+1)}{h(r)} + \frac{s(s-1)(g(r)-1)}{h(r)} \right] + (1-s) \frac{\partial_{\star}^{2} \sqrt{h(r)}}{\sqrt{h(r)}} \quad (71)$$

with s = 0 denoting the case for the scalar field while s = 1 representing the case for the electromagnetic field. Having the expression for the effective potential one can use the WKB approach to compute the QNM frequencies. As it is well known, the WKB method is basically used to solve the problem of waves scattering near the peak of the potential barrier. This method was used by Schutz and Will [104], then developed to the third order by Iyer and Will [105] with the QNM frequencies given by

$$\omega^{2} = \left[V_{0} + \sqrt{-2V_{0}''}\Lambda_{2}\right] - i\left(n + \frac{1}{2}\right)\sqrt{-2V_{0}''}(1 + \Lambda_{3}),$$
(72)

where

$$\begin{split} \Lambda_{2} &= \frac{1}{\sqrt{-2 V_{0}''}} \Big\{ \frac{1}{8} \Big(\frac{V_{0}^{(4)}}{V_{0}''} \Big) \Big(\frac{1}{4} + \alpha^{2} \Big) \\ &- \frac{1}{288} \Big(\frac{V_{0}^{(3)}}{V_{0}''} \Big)^{2} (7 + 60\alpha^{2}) \Big\}, \\ \Lambda_{3} &= \frac{1}{\sqrt{-2 V_{0}''}} \Big\{ \frac{5}{6912} \Big(\frac{V_{0}^{(3)}}{V_{0}''} \Big)^{4} \Big(77 + 188\alpha^{2} \Big) \\ &- \frac{1}{384} \Big(\frac{V_{0}'''^{2} V_{0}^{(4)}}{V_{0}''^{3}} \Big) (51 + 100\alpha^{2}) \\ &+ \frac{1}{2304} \Big(\frac{V_{0}^{(4)}}{V_{0}''} \Big)^{2} (67 + 68\alpha^{2}) \\ &- \frac{1}{288} \Big(\frac{V_{0}''' V_{0}^{(5)}}{V_{0}''^{2}} \Big) (19 + 28\alpha^{2}) \\ &- \frac{1}{288} \Big(\frac{V_{0}^{(6)}}{V_{0}''} \Big) (5 + 4\alpha^{2}) \Big\}, \end{split}$$
(73)

and

$$\alpha = n + \frac{1}{2}, \ V_0^{(m)} = \frac{d^m V}{dr_*^m}\Big|_{r_\star}.$$
 (74)

In the present paper, we are going to use the sixth order WKB approximation developed by Konoplya [106]

$$i\frac{\omega_n^2 - V_0}{\sqrt{-2\,V_0''}} - \sum_{i=2}^6 \Lambda_i = n + \frac{1}{2} \tag{75}$$

where the constants Λ_4 , Λ_5 , Λ_6 can be found in [106]. Note that V_0 represent the height of the barrier and V_0'' stands for the second derivative with respect to the tortoise coordinate of the potential at the maximum. The corresponding potentials for the scalar and electromagnetic fields are given in Fig. 8. The corrections depend on the values of the potential and higher derivatives of it at the maximum. We have presented our QNM results

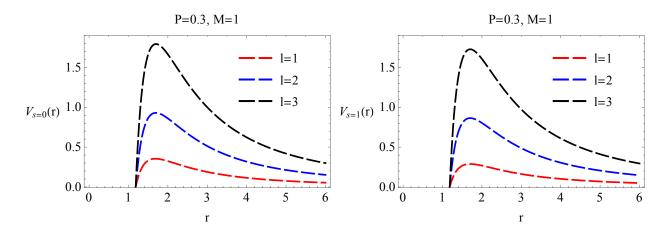


FIG. 8. Left panel: The effective potential of the scalar field perturbation $V_{s=0}$ for different values of l. Right panel: The effective potential of the electromagnetic field perturbation $V_{s=1}$ for different values of l. For both plots we have chosen $a_0 = 0.01$. Changing the values of l changes the height of the potential barrier. In the case of the scalar perturbations the height of the potential barrier is slightly higher compared to the case of the electromagnetic perturbations.

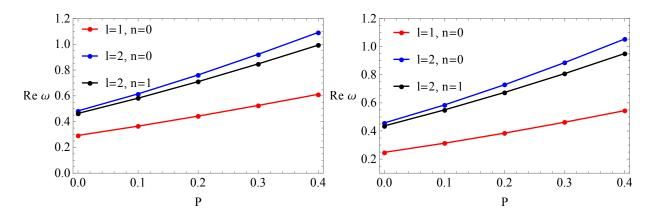


FIG. 9. Left panel: Plots of the real part of the QNM frequencies versus the polymetric function P for the scalar test field. Right panel: Plots of the real part of the QNM frequencies versus the polymetric function P for the electromagnetic field. In both cases we have chosen M = 1 and $a_0 = 0.01$.

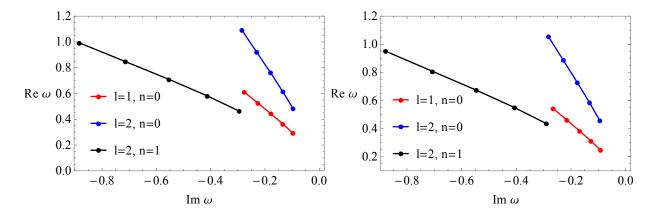


FIG. 10. Left panel: Plots of the real part of the QNM frequencies versus its imaginary part for the scalar test field. Right panel: Plots of the real part of the QNM frequencies versus its imaginary part for the electromagnetic field. We have chosen M = 1 and $a_0 = 0.01$.

spin 0	,	l = 2, n = 0	l = 2, n = 1
P	$\omega (WKB)$	$\omega (WKB)$	$\omega (WKB)$
0	0.2929-0.0978 i	0.4836-0.0968 i	0.4638-0.2956 i
0.1	0.3650-0.1350 i		
	0.4429-0.1785 i		
	0.5256-0.2265 i		
0.4	0.6120-0.2766 i	1.0920-0.2853 i	0.9935-0.8848 i

TABLE I. The real and imaginary parts of QNMs of the scalar field with M = 1, $a_0 = 0.01$, and different values of P.

for the scalar and electromagnetic perturbations in Table I and Table II, respectively.

From Table I and Table II (but see also Fig. 9), we see that by increasing P, the real part of QNMs and the imaginary part of QNMs increase in their absolute values. Moreover, we see that for the scalar field perturbations the values of the real part/imaginary part of QNMs in absolute values are higher compared to the electromagnetic field perturbations. This means that the scalar field perturbations decay more rapidly compared to the electromagnetic field perturbations. In general, however, the QNMs for the LQBH deviate from the vacuum Schwarzschild black hole due to the quantum effects, and for any P > 0, the field perturbations induced by quantum effects decay more rapidly compared to the Schwarzschild vacuum black hole (see Fig. 10). Once we have computed the real part of QNMs and shown that ω_{\Re} increases with P, we can make use of the inverse relation between ω_{\Re} and the shadow radius R_S

$$\omega_{\Re}(P) \propto \frac{1}{R_S(P)},\tag{76}$$

to show that the shadow radius decreases with increasing P, as can be seen from Figs. 4 and 5 from the geodesic method. It's quite amazing that we can deduce this information directly from the inverse relation between the real part of QNMs and the shadow radius (66) even in the case of small multipoles l, although the relation (66) is precise only in the eikonal regime, l >> 1. Note that the gravitational perturbations in the spacetime of metric (1) has been investigated in Refs. [71] and [107]. In Ref. [107] the metric of the non-rotating loop quantum black hole was expressed in terms of the mass parameter m which is related to the ADM mass M by $M = (1+P)^2 m$. However, some care must be taken due to the fact that the physical mass measured by an observer located at spatial infinity is the ADM mass M and not the mass parameter m. Taking into consideration this fact, we have expressed in this present work, the metrics of the non-rotating and rotating loop quantum black holes in terms of the ADM mass to study the shadow and the QNMs. From the shadow plots, Fig. 11, we see that the shadow radius decreases meaning that the real part of QNMs must increase, as shown in Fig. 9, due to the inverse relation between them (76). We have verified this fact using the WKB method to compute the QNMs. This seems to be not the case in Ref. [107] where a non-monotonic behav-

TABLE II. The real and imaginary parts of QNMs of the electromagnetic field with M = 1, $a_0 = 0.01$, and different values of P.

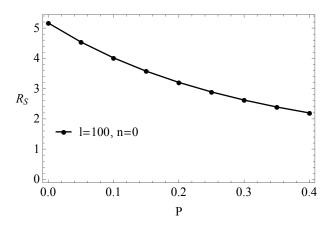


FIG. 11. Shadow radius R_s as a function of P obtained directly from the relation (66) by means of the real part of QNMs. In other words, we have estimated the behavior of shadow radius on P directly from QNMs and without actually solving geodesics equations. One can see that this result is consistent with Fig. (6) obtained via geodesic equations.

ior of the real part of QNMs in terms of δ , with γ held constant, has been obtained. When γ is held constant Pbecomes a monotonically increasing function of δ . This means that in Ref. [107] the real part of QNMs has a non-monotonic behavior in terms of P. There is no discrepancy in the results; rather, this is all related to the use of different parameters: In our work we fixed M in Fig. 11 yielding a variable m, while in Ref. [107] m has been held constant resulting in a variable physical mass M. The same can be said for the seemingly contradictory behavior in Fig. 5 of Ref. [107], where minus the imaginary part of of QNMs, $-\omega_{\Im}$, appears to be a decreasing function of ω_{\Re} .

VII. GRAVITATIONAL DEFLECTION OF MASSIVE PARTICLES

Let us now turn our attention to the gravitational deflection of relativistic massive particles in the spacetime of a LQBH using the approach introduced in Ref. [108]. It is worthwhile to mention that the calculation of the deflection angle for different black holes is a very attractive area in the studying of strong gravity features of black holes, see refs. [46, 49, 109–111] for examples. To calculate the deflection angle of massive particles, we shall use a correspondence between the motion of a photon in a cold non-magnetized plasma and the motion of a relativistic massive particle in the curved spacetime. Let $(\mathcal{M}, g_{\alpha\beta})$ be a stationary spacetime in the presence of a cold non-magnetized plasma characterized by the refractive index n

$$n^{2}(x,\Omega(x)) = 1 - \frac{\Omega_{e}^{2}(x)}{\Omega^{2}(x)},$$
 (77)

where $\Omega(x)$ is the photon frequency measured by an observer following a timelike Killing vector field. In addition, $\Omega_e(x)$ is known as the plasma frequency given by

$$\Omega_e^2(x) = \frac{4\pi e^2}{m_e} N(x) = K_e N(x),$$
(78)

with e and m_e being the charge and mass of the electron, while the quantity N(x) gives the number density of electrons in the plasma media. On the other hand, $\Omega(x)$ can be expressed in terms of the gravitational redshift as follows

$$\Omega(x) = \frac{\Omega_{\infty}}{\sqrt{-g_{00}}}.$$
(79)

To obtain the above correspondence we can identify the electron frequency of the plasma $\hbar\Omega_e$ with the rest mass m and the total energy $E = \hbar\Omega_{\infty}$ of a photon with the relativistic particle total energy

$$E_{\infty} = \frac{m}{(1 - v^2)^{1/2}}.$$
(80)

We can now proceed with the calculation of the deflection angle by applying the geometric method based on the application of the Gauss-Bonnet theorem over the optical geometry. Let $D \subset S$ be a regular domain of the two-dimensional surface S on the optical metric, then the Gauss-Bonnet theorem can be stated as follows

$$\int \int_{D} \mathcal{K} dS + \int_{\partial D} k_g dl + \sum_i \epsilon_i = 2\pi \chi(D), \qquad (81)$$

where $\chi(D)$ is the Euler characteristic number and \mathcal{K} is the Gaussian curvature, k_g is known as the geodesic curvature of the optical domain ∂D , and finally ϵ_i gives the corresponding exterior angle in the i-th vertex. The Gauss-Bonnet theorem (GBT) then can be reformulated in terms of the deflection angle $\hat{\alpha}$ (see, [108])

$$\int_{0}^{\pi+\hat{\alpha}} \left[\kappa_g \frac{d\sigma}{d\phi} \right] \Big|_{C_R} d\phi + \int \int_{D_R} \mathcal{K} dS + \int_{\gamma_p} k_g dl = \pi, \quad (82)$$

where the limit $R \to \infty$ was applied. It is well known that for asymptotically flat spacetimes the following condition is satisfied

$$\left[k_g \frac{d\sigma}{d\phi}\right]_{C_R} \to 1,\tag{83}$$

in the limit when the radius of C_R tends to infinity. The GBT then can be simplified as

$$\hat{\alpha} = -\int \int_{D_R} \mathcal{K} dS - \int_{\gamma_p} k_g dl.$$
(84)

From the last equation we see that in order to evaluate the deflection angle we need to compute \mathcal{K} and k_g , respectively. In particular, if we simplify the problem further by considering a light ray moving in the equatorial plane with $\theta = \pi/2$, then the geodesics curvature reads,

$$k_g = -\frac{1}{\sqrt{\hat{g}\hat{g}^{\theta\theta}}}\partial_r\hat{\beta}_\phi,\tag{85}$$

where \hat{g} denotes the determinant of \hat{g}_{ab} . Next, the LQBH metric in the linear order of a can be written as,

$$ds^{2} = f(r) dt^{2} - \frac{dr^{2}}{g(r)} + \frac{4am}{r} dt d\phi - h(r) d\phi^{2}.$$
 (86)

By making use of the above correspondence of the metrics, one can easily find the Finsler-Randers metric determined by (see, [108])

$$\mathcal{F}(r,\phi,\dot{r},\dot{\phi}) = \sqrt{n^2(r) \left[\frac{\dot{r}^2}{f(r)g(r)} + \frac{h(r)}{f(r)}\dot{\phi}^2\right] - \frac{2ma}{rf(r)}\dot{\phi}},$$
(87)

where in the last two equations we have introduced the parameter m, which is related to the ADM mass M by the following relation

$$n = \frac{M}{(1+P)^2}.$$
 (88)

Furthermore, the refractive index is given by

1

$$n^{2}(r) = 1 - (1 - v^{2})f(r).$$
 (89)

With these results in mind, the deflection angle can be expressed as follows

$$\hat{\alpha}_{\rm mp} = -\iint_{D_r} \mathcal{K}dS - \int_R^S k_g dl.$$
⁽⁹⁰⁾

Note that l is an affine parameter [108], and S and R represent the source and receiver, respectively. Calculating the Gaussian optical curvature to leading order terms we find

$$\mathcal{K} \simeq -\frac{m}{r^3 v^4} \left[(P+1)^2 v^2 + (P-1)^2 \right] - \frac{8(1+v^2)a_0^2}{r^6 v^4}.$$
 (91)

On the other hand, for the geodesic curvature contribution it follows

$$k_g \simeq -\frac{2am}{v^2 r^3}.\tag{92}$$

If we evaluate this expression using the light ray equation we obtain

$$\left[k_g dl\right]_{r_{\gamma}} \simeq -\frac{2am}{vb^2} \sin \phi d\phi, \tag{93}$$

where b denotes the impact parameter for motion of massive particles. The deflection angle then is,

$$\hat{\alpha}_{\rm mp} = -\int_0^\pi \int_{b/\sin(\phi)}^\infty \mathcal{K}\sqrt{\det\hat{g}}drd\phi - \int_0^\pi s \frac{2am\sin\phi\,d\phi}{vb^2}$$
(94)

where $s = \pm 1$ correspond to the prograde and retrograde orbits respectively. For prograde orbits the spin of the black hole is in opposite direction of the particle motion, while for retrograde orbit the black hole's spin and the particle's motion are aligned in same direction. Using our expression (94) we obtain the deflection angle to the leading order terms,

$$\hat{\alpha}_{\rm mp} = \frac{2M}{b} \left[1 + \frac{1}{v^2} \frac{(P-1)^2}{(P+1)^2} \right] + \frac{3\pi a_0^2}{4b^4} \left(1 + \frac{1}{v^2} \right) \\ - \frac{4saM}{b^2 v} \tag{95}$$

Finally, we consider a Taylor expansion around P to obtain the deflection angle

$$\hat{\alpha}_{\rm mp} = \frac{2M}{b} \left(1 + \frac{1}{v^2} \right) - \frac{8MP}{v^2b} + \frac{3\pi a_0^2}{4b^4} \left(1 + \frac{1}{v^2} \right) - \frac{4saM}{b^2v}$$
(96)

Setting v = 1, the deflection angle of light reads

$$\hat{\alpha}_{\text{light}} = \frac{4M}{b} - \frac{8MP}{b} + \frac{3\pi a_0^2}{2b^4} - \frac{4saM}{b^2}$$

which is the same as the result reported in Ref. [70] for the non-rotating case by setting $a_0 = a = 0$. From Fig. 12 we find that the deflection angle of massive particles decreases as P increases. From the last two equations we see that taking $a_0 \rightarrow 0$ and $P \rightarrow 0$ we obtain the deflection angle of massive particles and light in the Kerr spacetime [108]. It is worth noting that in Ref. [109] a leading order term due to the quantum gravity effects of the order $G^2\hbar M/b^3$ has been obtained, whereas in the present paper we obtained a leading order term of the order of 8MP/b. This shows that the quantum effects in the loop quantum gravity are much stronger. Such significant effects are also apparent in the shadow radius as well as in the QNMs. These results can be potentially used in the future to constrain the parameter P.

VIII. CONCLUSIONS

In this paper we have constructed an effective rotating LQBH solution, starting from the spherical symmetric LQBH by applying the Newman-Janis algorithm modified by Azreg-Aïnou's non-complexification procedure [78]. We have then studied the effects of LQG on its shadow. We have also investigated the physical properties of its horizon, ergosurface, and regularity at $r \simeq 0$, and shown that the black hole solution may have two horizons, one merging horizon, or even no horizons at all,

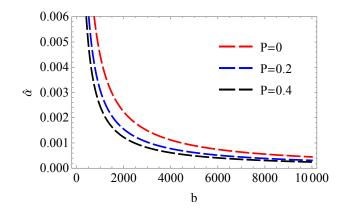


FIG. 12. Deflection angle of massive particles for different values of the polymeric function P. We have chosen M = 1, $a_0 = 0.01$, v = 0.9 and a = 0.8. The deflection angle in a rotating LQBH spacetime is smaller compared to the Kerr Black hole (red curve).

depending on the polymeric function P and the rotation parameter a. These three cases correspond to the regular rotating LQBH, extreme rotating LQBH, and a regular non-black-hole solutions without horizons, respectively.

We have also discussed the effects of LQG on both the shape and size of the shadow, and shown that, in addition to the angular momentum a, the polymeric function P causes deformations for both the size and shape of the black hole shadow. For a given value of the angular momentum a and the inclination angle θ_0 , the presence of the polymeric function P shrinks the shadow and enhanced its deformation with respect to the shadow of the Kerr spacetime. In addition, we have also discussed the effects of the polymeric function P on the deviation from circularity of the shadow, which shows that the deviation from circularity increases with increasing P for fixed values of a and θ_0 .

In addition, we have studied the connection between the real part of QNMs in the eikonal limit and the shadow radius. First, using the WKB approximation to the sixth order we have shown that the QNM frequencies in the spacetime of the LQBH deviate from those of the Schwarzschild black hole, as a result, the field perturbations decay more rapidly compared to the Schwarzschild black hole due to the induced quantum effects. Importantly, it is shown that ω_{\Re} increases with increasing P, implying a decrease of the shadow radius R_S due to the inverse relation

$$R_S(P) = \lim_{l >>1} \frac{l}{\omega_{\Re}(P)}.$$
(97)

Although this correspondence is precise only in the large limit of l >> 1, it can still be very useful even in the case of small multipoles l to analyze the dependence of $R_S(P)$ on P. This relation has the advantage of predicting the dependence of the shadow radius on P directly from the real part of the QNMs, as is shown in Fig. 11. This result is shown to be consistent with the one obtained via the geodesic approach as can be seen from Figs. 4 and 5.

Finally, we have also calculated the deflection angle of relativistic massive particles in the spacetime of the LQBH. Our calculations show that the deflection angle decreases compared to the Schwarzschild black hole (see from Fig. 12). This result could be potentially interesting to distinguish different spacetime solutions. No.11675143, the Zhejiang Provincial Natural Science Foundation of China under Grant No. LY20A050002, and the Fundamental Research Funds for the Provincial Universities of Zhejiang in China under Grants No. RF-A2019015. A.W. is supported by National Natural Science Foundation of China with the Grants Nos. 11675145 and 11975203.

ACKNOWLEDGEMENTS

C.L. and T.Z. are supported in part by National Natural Science Foundation of China with the Grants

Appendix A: The expressions of r_{h1} , r_{h2} , r_{e1} , and r_{e2}

$$r_{h1} = \frac{1}{2} \left[\frac{-4\left(r_{+} + r_{-}\right)\left(a^{2} + r_{+}r_{-}\right) - 16a^{2}r_{*} + \left(r_{+} + r_{-}\right)^{3}}{4\sqrt{\frac{1}{3}\left(a^{2} + r_{+}r_{-}\right) - a^{2} + \frac{1}{4}\left(r_{+} + r_{-}\right)^{2} - r_{+}r_{-} + \frac{U}{3\sqrt[3]{2}} + V}} - \frac{1}{2}\left(a^{2} + r_{+}r_{-}\right) - a^{2} - V + \frac{1}{2}\left(r_{+} + r_{-}\right)^{2} - r_{+}r_{-} - \frac{U}{3\sqrt[3]{2}}\right]^{\frac{1}{2}}.$$
(A1)

$$-\frac{1}{3}\left(a^{2}+r_{+}r_{-}\right)-a^{2}-V+\frac{1}{2}\left(r_{+}+r_{-}\right)^{2}-r_{+}r_{-}-\frac{1}{3\sqrt[3]{2}}\right] , \qquad (A1)$$

$$r_{h2} = \frac{1}{2} \left[\frac{1}{3} \left(a^2 + r_+ r_- \right) - a^2 + \frac{1}{4} \left(r_+ + r_- \right)^2 - r_+ r_- + \frac{U}{3\sqrt[3]{2}} + V \right]^{\frac{1}{2}},$$
(A2)

where

$$U = \left[108a^{4}r_{*}^{2} - 72a^{2}r_{*}^{2}\left(a^{2} + r_{+}r_{-}\right) + 18a^{2}\left(r_{+} + r_{-}\right)r_{*}\left(a^{2} + r_{+}r_{-}\right) + 2\left(a^{2} + r_{+}r_{-}\right)^{3} + 27a^{2}\left(r_{+} + r_{-}\right)^{2}r_{*}^{2} + W\right]^{\frac{1}{3}},$$
(A3)

$$V = \frac{\sqrt[3]{2}}{3U} \left(12a^2r_*^2 + 6a^2\left(r_+ + r_-\right)r_* + \left(a^2 + r_+r_-\right)^2 \right), \tag{A4}$$

$$W = \left\{ \left[108a^4r_*^2 - 72a^2r_*^2\left(a^2 + r_+r_-\right) + 18a^2\left(r_+ + r_-\right)r_*\left(a^2 + r_+r_-\right) + 2\left(a^2 + r_+r_-\right)^3 + 27a^2\left(r_+ + r_-\right)^2r_*^2 \right]^2 - 4\left(12a^2r_*^2 + 6a^2\left(r_+ + r_-\right)r_* + \left(a^2 + r_+r_-\right)^2 \right)^3 \right\}^{\frac{1}{2}}.$$
(A5)

The expressions of r_{e1} and r_{e2} are given by

$$r_{e1} = \frac{1}{2} \left[-a^2 \cos^2 \theta + \frac{1}{3} \left(a^2 \cos^2 \theta + r_+ r_- \right) + \frac{1}{4} \left(r_+ + r_- \right)^2 - r_+ r_- + \frac{\mathcal{W}}{3\sqrt[3]{\mathcal{U} + V}} + \frac{\sqrt[3]{\mathcal{U} + V}}{3\sqrt[3]{2}} \right]^{\frac{1}{2}}, \quad (A6)$$

$$r_{e2} = \frac{1}{2} \left[\frac{1}{8r_{e1}} \left(\left(r_+ + r_- \right)^3 - 4 \left(r_+ + r_- \right) \left(a^2 \cos^2 \theta + r_- r_+ \right) - 16a^2 r_* \cos^2 \theta \right) - a^2 \cos^2 \theta - \frac{1}{3} \left(a^2 \cos^2 \theta + r_+ r_- \right) + \frac{1}{2} \left(r_+ + r_- \right)^2 - r_+ r_- - \frac{\mathcal{W}}{3\sqrt[3]{\mathcal{U} + V}} - \frac{\sqrt[3]{\mathcal{U} + V}}{3\sqrt[3]{2}} \right]^{\frac{1}{2}}, \quad (A7)$$

where

$$\begin{aligned} \mathcal{U} &= \left\{ \left(108a^4r_*^2\cos^4\theta + 27a^2\left(r_+ + r_-\right)^2r_*^2\cos^2\theta - 72a^2r_*^2\cos^2\theta\left(a^2\cos^2\theta + r_+r_-\right) \right. \\ &+ 18a^2r_*\cos^2\theta\left(r_+ + r_-\right)\left(a^2\cos^2\theta + r_+r_-\right) + 2\left(a^2\cos^2\theta + r_+r_-\right)^3\right)^2 \\ &- 4\left[12a^2r_*^2\cos^2\theta + 6a^2\left(r_+ + r_-\right)r_*\cos^2\theta + \left(a^2\cos^2\theta + r_-r_+\right)^2\right]^3 \right\}^{\frac{1}{2}}, \end{aligned}$$
$$\begin{aligned} \mathcal{V} &= 108a^4r_*^2\cos^4\theta + 27a^2\left(r_+ + r_-\right)^2r_*^2\cos^2\theta - 72a^2r_*^2\cos^2\theta\left(a^2\cos^2\theta + r_+r_-\right) \end{aligned}$$

- K. Akiyama *et al.* [Event Horizon Telescope Collaboration], "First M87 Event Horizon Telescope Results. I. The Shadow of the Supermassive Black Hole," Astrophys. J. 875, L1 (2019).
- [2] K. Akiyama *et al.* [Event Horizon Telescope Collaboration], "First M87 Event Horizon Telescope Results. II. Array and Instrumentation," Astrophys. J. 875, no. 1, L2 (2019) [arXiv:1906.11239 [astro-ph.IM]].
- [3] K. Akiyama *et al.* [Event Horizon Telescope Collaboration], "First M87 Event Horizon Telescope Results. III. Data Processing and Calibration," Astrophys. J. 875, no. 1, L3 (2019) [arXiv:1906.11240 [astro-ph.GA]].
- [4] K. Akiyama *et al.* [Event Horizon Telescope Collaboration], "First M87 Event Horizon Telescope Results. IV. Imaging the Central Supermassive Black Hole," Astrophys. J. 875, no. 1, L4 (2019) [arXiv:1906.11241 [astroph.GA]].
- K. Akiyama *et al.* [Event Horizon Telescope Collaboration], "First M87 Event Horizon Telescope Results. V. Physical Origin of the Asymmetric Ring," Astrophys. J. 875, no. 1, L5 (2019) [arXiv:1906.11242 [astro-ph.GA]].
- [6] K. Akiyama *et al.* [Event Horizon Telescope Collaboration], "First M87 Event Horizon Telescope Results. VI. The Shadow and Mass of the Central Black Hole," Astrophys. J. 875, L6 (2019).
- [7] A. M. Hughes, A. Beasley, and C. Carilli, "Next Generation Very Large Array: Centimeter Radio Astronomy in the 2020s," IAU General Assembly 22, 2255106 (2015).
- [8] G. H. Sanders, "The Thirty Meter Telescope (TMT): An International Observatory," Journal of Astrophysics and Astronomy 34, 81 (2013).
- [9] C. Goddi *et al.*, "BlackHoleCam: Fundamental physics of the galactic center," Int. J. Mod. Phys. D 26, 1730001 (2016).
- [10] C. M. Claudel, K. S. Virbhadra and G. F. R. Ellis, "The Geometry of photon surfaces," J. Math. Phys. 42, 818 (2001).
- [11] M. Wang, S. Chen, J. Wang, and J. Jing, "Shadow of a Schwarzschild black hole surrounded by a Bach-Weyl ring," arXiv:1904.12423 [gr-qc].
- [12] P.V. Cunha, C.A.R. Herdeiro, B. Kleihaus, J. Kunz, and E. Radu, "Shadows of Einstein-dilaton-Gauss-Bonnet black holes," Phys. Lett. B 768, 373 (2017).
- [13] M. Wang, S. Chen, and J. Jing, "Shadow casted by a Konoplya-Zhidenko rotating non-Kerr black hole," J. Cosmol. Astropart. Phys. 10, 051 (2017).
- [14] Z. Younsi, A. Zhidenko, L. Rezzolla, R. Konoplya and Y. Mizuno, "New method for shadow calculations: Application to parametrized axisymmetric black holes," Phys. Rev. D 94, 084025 (2016).
- [15] M. Amir, B.P. Singh, and S.G. Ghosh, "Shadows of rotating five-dimensional charged EMCS black holes," Eur. Phys. J. C 78, 399 (2018).

- [16] S.-W. Wei and Y.-X. Liu, "Observing the shadow of Einstein-Maxwell-Dilaton-Axion black hole," J. Cosmol. Astropart. Phys. 2013, 063 (2013).
- [17] M. Amir, K. Jusufi, A. Banerjee and S. Hansraj, "Shadow images of Kerr-like wormholes," Class. Quant. Grav. 36 (2019) no.21, 215007.
- [18] S. Haroon, M. Jamil, K. Jusufi, K. Lin, and R.B. Mann, "Shadow and deflection angle of rotating black holes in perfect fluid dark matter with a cosmological constant," Phys. Rev. D 99, 044015 (2019).
- [19] Z. Stuchlik, D. Charbulak, and J. Schee, "Light escape cones in local reference frames of Kerr â€Â"de Sitter black hole spacetimes and related black hole shadows," Eur. Phys. J. C 78, 180 (2018).
- [20] J.W. Moffat, "Black holes in modified gravity (MOG), "Eur. Phys. J. C 75, 175 (2015).
- [21] H.-M. Wang, Y.-M. Xu, and S.-W. Wei, "Shadows of Kerr-like black holes in a modified gravity theory," J. Cosmol. Astropart. Phys. 2019, 046 (2019).
- [22] A. Abdujabbarov, M. Amir, B. Ahmedov, S.G. Ghosh, "Shadow of rotating regular black holes, "Phys. Rev. D 93, 104004 (2016).
- [23] S. Dastan, R. Saffari and S. Soroushfar, "Shadow of a Kerr-Sen dilaton-axion Black Hole," arXiv:1610.09477 [gr-qc].
- [24] S. Dastan, R. Saffari and S. Soroushfar, "Shadow of a Charged Rotating Black Hole in f(R) Gravity," arXiv:1606.06994 [gr-qc].
- [25] M. Sharif, S. Iftikhar, "Shadow of a charged rotating non-commutative black hole," Eur. Phys. J. C 76, 630 (2016).
- [26] C. Bambi and N. Yoshida, "Shape and position of the shadow in the $\delta = 2$ Tomimatsu-Sato space-time," Class. Quant. Grav. 27, 205006 (2010).
- [27] K. Jusufi, M. Jamil, P. Salucci, T. Zhu, and S. Haroon, "Black Hole Surrounded by Dark Matter Halo in the M87 Galactic Center and its Identification with Shadow Images," Phys. Rev. D 100, 044012 (2019).
- [28] X. Hou, Z. Xu, M. Zhou, and J. Wang, "Black hole shadow of SgrA* in dark matter halo, "J. Cosmol. Astropart. Phys. 2018, 015 (2018).
- [29] R. A. Konoplya, Shadow of a black hole surrounded by dark matter, arXiv: 1905.00064 [gr-qc].
- [30] S. Haroon, K. Jusufi and M. Jamil, "Shadow Images of a Rotating Dyonic Black Hole with a Global Monopole Surrounded by Perfect Fluid," Universe 6 (2020) no.2, 23.
- [31] R. Shaikh, P. Kocherlakota, R. Narayan, and P.S. Joshi, "Shadows of spherically symmetric black holes and naked singularities," MNRAS 482, 52 (2019).
- [32] C. Bambi and K. Freese, "Apparent shape of superspinning black holes," Phys. Rev. D 79, 043002 (2009).

- [33] S.-W. Wei, Y.-X. Liu, and R. B. Mann, Intrinsic curvature and topology of shadows in Kerr spacetime, Phys. Rev. D 99, 041303 (2019).
- [34] S.-W. Wei, Y.-C. Zou, Y.-X. Liu, and R. B. Mann, Curvature radius and Kerr black hole shadow, arXiv:1904.07710 [gr-qc].
- [35] Z. Li and T. Zhou, "Kerr black hole surrounded by a cloud of strings and its weak gravitational lensing in Rastall gravity," arXiv:2001.01642 [gr-qc].
 [36] C. Li, S. F. Yan, L. Xue, X. Ren, Y. F. Cai,
- [36] C. Li, S. F. Yan, L. Xue, X. Ren, Y. F. Cai, D. A. Easson, Y. F. Yuan and H. Zhao, "Testing the equivalence principle via the shadow of black holes," arXiv:1912.12629 [astro-ph.CO].
- [37] R. A. Konoplya, "Quantum corrected black holes: quasinormal modes, scattering, shadows," arXiv:1912.10582 [gr-qc].
- [38] A. Allahyari, M. Khodadi, S. Vagnozzi and D. F. Mota, "Magnetically charged black holes from non-linear electrodynamics and the Event Horizon Telescope," arXiv:1912.08231 [gr-qc].
- [39] V. I. Dokuchaev and N. O. Nazarova, "Silhouettes of invisible black holes," arXiv:1911.07695 [gr-qc].
- [40] K. Jusufi, M. Jamil, H. Chakrabarty, Q. Wu, C. Bambi, and A. Wang, "Rotating regular black holes in conformal massive gravity", arXiv:1911.07520 [gr-qc], accepted for publication in Phys. Rev. D.
- [41] C. Ding, C. Liu, R. Casana and A. Cavalcante, "Exact Kerr-Like Solution and Its Shadow in a Gravity Model with Spontaneous Lorentz Symmetry Breaking," arXiv:1910.02674 [gr-qc].
- [42] R. A. Konoplya, T. Pappas and A. Zhidenko, "Einstein– scalar–Gauss–Bonnet black holes: Analytical approximation for the metric and applications to calculations of shadows," arXiv:1907.10112 [gr-qc].
- [43] R. A. Konoplya and A. Zhidenko, "Analytical representation for metrics of scalarized Einstein-Maxwell black holes and their shadows," Phys. Rev. D 100, 044015 (2019) [arXiv:1907.05551 [gr-qc]].
- [44] S. Vagnozzi, C. Bambi and L. Visinelli, "Concerns regarding the use of black hole shadows as standard rulers," arXiv:2001.02986 [gr-qc].
- [45] S. Yu and C. Gao, "An exact black hole spacetime with scalar field and its shadow together with quasinormal modes," arXiv:2001.01137 [gr-qc].
- [46] R. Kumar, S. G. Ghosh and A. Wang, "Light deflection and shadow cast by rotating Kalb-Ramond black holes," arXiv:2001.00460 [gr-qc].
- [47] S. X. Tian and Z. H. Zhu, "Testing the Schwarzschild metric in a strong field region with the Event Horizon Telescope," Phys. Rev. D 100, 064011 (2019) [arXiv:1908.11794 [gr-qc]].
- [48] M. Azreg-Aïnou, "Confined-exotic-matter wormholes with no gluing effects — Imaging supermassive wormholes and black holes," JCAP07, 037 (2015).
- [49] T. Zhu, Q. Wu, M. Jamil and K. Jusufi, "Shadows and deflection angle of charged and slowly rotating black holes in Einstein-Æther theory," Phys. Rev. D 100, 044055 (2019) [arXiv:1906.05673 [gr-qc]].
- [50] C. Bambi, K. Freese, S. Vagnozzi and L. Visinelli, "Testing the rotational nature of the supermassive object M87* from the circularity and size of its first image," Phys. Rev. D 100, no. 4, 044057 (2019) [arXiv:1904.12983 [gr-qc]].
- [51] S. Vagnozzi and L. Visinelli, "Hunting for extra dimen-

sions in the shadow of M87^{*}," Phys. Rev. D **100**, no. 2, 024020 (2019) [arXiv:1905.12421 [gr-qc]].

- [52] I. Banerjee, S. Chakraborty and S. SenGupta, "Silhouette of M87*: A New Window to Peek into the World of Hidden Dimensions," arXiv:1909.09385[gr-qc].
- [53] A. Held, R. Gold and A. Eichhorn, "Asymptotic safety casts its shadow," JCAP 1906, 029 (2019).
- [54] L. Modesto, "Semiclassical Loop Quantum Black Hole," Int. J. Theor. Phys. 49, 1649 (2010).
- [55] Cheng Liu, Tao Zhu, Qiang Wu, Kimet Jusufi, Mubasher Jamil, Mustapha Azreg-Aïnou, and Anzhong Wang, "Erratum: Shadow and quasinormal modes of a rotating loop quantum black hole," Phys. Rev. D 103, 089902
- [56] A. Ashtekar, J. Olmedo, and P. Singh, Quantum Transfiguration of Kruskal Black Holes, Phys. Rev. Lett. 121, 241301 (2018).
- [57] A. Ashtekar, J. Olmedo, and P. Singh, Quantum extension of the Kruskal spacetime, Phys. Rev. D98, 126003 (2018).
- [58] M. Bojowald, S. Brahma, and D.-H. Yeom, Effective line elements and black-hole models in canonical loop quantum gravity, Phys. Rev. D98, 046015 (2018);
 J. Ben Achour, F. Lamy, H. Liu and K. Noui, "Polymer Schwarzschild black hole: An effective metric," EPL 123, no. 2, 20006 (2018).
- [59] E. Alescia, S. Bahramia, D. Pranzetti, Quantum gravity predictions for black hole interior geometry, Phys. Lett. B797 (2019) 134908.
- [60] M. Assanioussi, A. Dapor, and K. Liegener, Perspectives on the dynamics in a loop quantum gravity effective description of black hole interiors, Phys. Rev. D101, 026002 (2020).
- [61] A. Perez, Black holes in loop quantum gravity, Rep. Prog. Phys. 80 (2017) 126901.
- [62] A. Barrau, K. Martineau and F. Moulin, A Status Report on the Phenomenology of Black Holes in Loop Quantum Gravity: Evaporation, Tunneling to White Holes, Dark Matter and Gravitational Waves, Universe 4 (2018) 102.
- [63] C. Rovelli, Black hole evolution traced out with Loop Quantum Gravity, Phys. 11 (2018) 127[arXiv:1901.04732].
- [64] A. Ashtekar, Black Hole evaporation: A Perspective from Loop Quantum Gravity, arXiv:2001.08833.
- [65] E. Alesci and L. Modesto, "Particle Creation by Loop Black Holes," Gen. Rel. Grav. 46, 1656 (2014) [arXiv:1101.5792 [gr-qc]].
- [66] J. H. Chen and Y. J. Wang, "Complex frequencies of a massless scalar field in loop quantum black hole spacetime," Chin. Phys. B 20, 030401 (2011).
- [67] A. Dasgupta, "Entropy Production and Semiclassical Gravity," SIGMA 9, 013 (2013) [arXiv:1203.5119 [grqc]].
- [68] A. Barrau, C. Rovelli and F. Vidotto, "Fast Radio Bursts and White Hole Signals," Phys. Rev. D 90, 127503 (2014) [arXiv:1409.4031 [gr-qc]].
- [69] S. Hossenfelder, L. Modesto and I. Premont-Schwarz, "Emission spectra of self-dual black holes," arXiv:1202.0412 [gr-qc].
- [70] S. Sahu, K. Lochan and D. Narasimha, "Gravitational lensing by self-dual black holes in loop quantum gravity," Phys. Rev. D 91, 063001 (2015) [arXiv:1502.05619 [gr-qc]].

- [71] M. B. Cruz, C. A. S. Silva and F. A. Brito, "Gravitational axial perturbations and quasinormal modes of loop quantum black holes," Eur. Phys. J. C 79, 157 (2019).
- [72] F. Caravelli and L. Modesto, "Spinning Loop Black Holes," Class. Quant. Grav. 27, 245022 (2010) [arXiv:1006.0232 [gr-qc]].
- [73] M. Azreg-Aïnou, "Comment on 'Spinning loop black holes' [arXiv:1006.0232]," Class. Quant. Grav. 28, 148001 (2011) [arXiv:1106.0970 [gr-qc]].
- [74] E. T. Newman and A. I. Janis, "Note on the Kerr spinning-particle metric", Journal of Mathematical Physics 6, 915 (1965).
- [75] E. T. Newman, et. al., "Metric of a rotating charged mass", Journal of Mathematical Physics 6, 918 (1965).
- [76] C. J. Talbot, "Newman-Penrose approach to twisting degenerate metrics", Communications in Mathematical Physics 13, 45 (1969).
- [77] S. P. Drake, S.P. and P. Szekeres, "Uniqueness of the Newman–Janis algorithm in generating the Kerr– Newman metric", General relativity and Gravitation, 32, 445 (2000).
- [78] M. Azreg-Aïnou, "Generating rotating regular black hole solutions without complexification", Physical Review D 90, 064041 (2014).
- [79] M. Azreg-Aïnou, "From static to rotating to conformal static solutions: rotating imperfect fluid wormholes with(out) electric or magnetic field", Eur. Phys. J. C 74, 2865 (2014).
- [80] E. Contreras, J. M. Ramirez-Velasquez, A Rincón, G. Panotopoulos, P. Bargueño, "Black hole shadow of a rotating polytropic black hole by the Newman–Janis algorithm without complexification", Eur. Phys. J. C 79, 802 (2019).
- [81] B. Toshmatov, Z. Stuchlík, and B. Ahmedov, "Rotating black hole solutions with quintessential energy", Eur. Phys. J. Plus 132, 98 (2017).
- [82] A. Abdujabbarov, B. Toshmatov, Z. Stuchlík, and B. Ahmedov, "Shadow of the rotating black hole with quintessential energy in the presence of plasma", Int. J. Mod. Phys. D 26, 1750051 (2017).
- [83] Z. Xu and J. Wang, "Kerr–Newman-AdS black hole in quintessential dark energy", Phys. Rev. D 95, 064015 (2017).
- [84] B. Toshmatov, Z. Stuchlík, and B. Ahmedov, "Comments on "Casimir effect in the Kerr spacetime with quintessence", Mod. Phys. Lett. A 32, 1775001 (2017).
- [85] S. Haroon, M. Jamil, K. Lin, P. Pavlovic, M. Sossich, and A. Wang, "The Effects of Running Gravitational Coupling On Rotating Black Holes", Eur. Phys. J. C 78, 519 (2018).
- [86] Z. Xu, J. Wang, "Kerr–Newman-AdS Black Hole Surrounded By Scalar Field Matter In Rastall Gravity", arXiv:1711.04542.
- [87] B. Toshmatov, Z. Stuchlík, and B. Ahmedov, "Generic rotating regular black holes in general relativity coupled to nonlinear electrodynamics", Phys. Rev. D 95, 084037 (2017).
- [88] M. Azreg-Aïnou, "Wormhole solutions sourced by fluids, I: Two-fluid charged sources", Eur. Phys. J. C 76, 3 (2016).
- [89] M. Azreg-Aïnou, "Wormhole solutions sourced by fluids, II: three-fluid two-charged sources", Eur. Phys. J. C 76,

7 (2016).

- [90] Z. Xu, X. Hou, and J. Wang, "Kerr-anti-de Sitter/de Sitter black hole in perfect fluid dark matter background", Class. Quantum Grav. 35, 115003 (2018).
- [91] C. A. Benavides-Gallego, A. A. Abdujabbarov, and C. Bambi, "Rotating and non-linear magneticcharged black hole surrounded by quintessence", arXiv:1811.01562v1 [gr-qc].
- [92] M. Azreg-Aïnou, S. Haroon, M. Jamil, and M. Rizwan "Rotating normal and phantom Einstein–Maxwell– dilaton black holes: Geodesic analysis", Int. J. Mod. Phys. D 28, 1950063 (2019).
- [93] Z. Xu, X. Gong, and S-N. Zhang, "Black hole immersed dark matter halo", Phys. Rev. D 101, 024029 (2020).
- [94] M. Sharif and Q. Ama-Tul-Mughani, "Greybody factor for a rotating Bardeen black hole", Eur. Phys. J. Plus 134, 616 (2019).
- [95] N. Bretón, C. Lämmerzahl, and A. Macías, "Rotating black holes in the Einstein–Euler–Heisenberg theory", Class. Quantum Grav. 36, 235022 (2019).
- [96] C-Y. Chen and P. Chen, "Separability of the Klein-Gordon equation for rotating spacetimes obtained from Newman-Janis algorithm", Phys. Rev. D 100, 104054 (2019).
- [97] Z. Xu, Y. Liao and J. Wang, "Thermodynamics and phase transition in rotational Kiselev black hole", Int. J. Mod. Phys. A 34, 1950185 (2019).
- [98] V. Cardoso, A. S. Miranda, E. Berti, H. Witek, and V. T. Zanchin, Geodesic stability, Lyapunov exponents, and quasinormal modes, Phys. Rev. D 79, 064016 (2009).
- [99] I. Z. Stefanov, S. S. Yazadjiev and G. G. Gyulchev, "Connection between Black-Hole Quasinormal Modes and Lensing in the Strong Deflection Limit," Phys. Rev. Lett. 104, 251103 (2010).
- [100] S. W. Wei and Y. X. Liu, "Null Geodesics, Quasinormal Modes, and Thermodynamic Phase Transition for Charged Black Holes in Asymptotically Flat and dS Spacetimes," arXiv:1909.11911 [gr-qc].
- [101] K. Jusufi, "Quasinormal Modes of Black holes Surrounded by Dark Matter and Their Connection with Shadow Radius," arXiv:1912.13320 [gr-qc].
- [102] R. A. Konoplya and Z. Stuchlík, "Are eikonal quasinormal modes linked to the unstable circular null geodesics?," Phys. Lett. B 771 (2017) 597.
- [103] P. Boonserm, T. Ngampitipan and M. Visser, "Regge-Wheeler equation, linear stability, and greybody factors for dirty black holes," Phys. Rev. D 88 (2013) 041502.
- [104] B. F. Schutz and C. M. Will, Black hole normal modes -A semianalytic approach, Astrophys. J. Lett. 291 (1985) L33.
- [105] S. Iyer and C. M. Will, Black-hole normal modes: A WKB approach. I. Foundations and application of a higher-order WKB analysis of potential-barrier scattering, Phys. Rev. D 35, 3621 (1987).
- [106] R. A. Konoplya, Quasinormal behavior of the *D*dimensional Schwarzschild black hole and the higher order WKB approach, Phys. Rev. D 68, 024018 (2003).
- [107] F. Moulin, A. Barrau and K. Martineau, "An overview of quasinormal modes in modified and extended gravity," Universe 5 (2019) no.9, 202
- [108] G. Crisnejo, E. Gallo and K. Jusufi, "Higher order corrections to deflection angle of massive particles and light rays in plasma media for stationary spacetimes using

the Gauss-Bonnet theorem," Phys. Rev. D $\mathbf{100}$ (2019) no.10, 104045.

- [109] N. E. J. Bjerrum-Bohr, J. F. Donoghue, B. R. Holstein, L. Planté and P. Vanhove, "Bending of Light in Quantum Gravity," Phys. Rev. Lett. **114** (2015) no.6, 061301.
- [110] A. Younas, S. Hussain, M. Jamil and S. Bahamonde,

"Strong Gravitational Lensing by Kiselev Black Hole," Phys. Rev. D **92**, 084042 (2015).

[111] M. Azreg-Aïnou, S. Bahamonde and M. Jamil, "Strong Gravitational Lensing by a Charged Kiselev Black Hole," Eur. Phys. J. C 77, 414 (2017).