DARBOUX INTEGRABILITY AND DYNAMICS OF THE BASENER-ROSS POPULATION MODEL

FARUK GÜNGÖR¹, JAUME LLIBRE² AND CHARA PANTAZI³

ABSTRACT. We deal with the Basener and Ross model for the evolution of human population in Easter island. We study the Darboux integrability of this model and characterize all its global dynamics in the Poincaré disc, obtaining 15 different topological phase portraits.

1. INTRODUCTION AND STATEMENT OF THE MAIN RESULTS

In order to explore the evolution of ecosystems an isolated island is a good laboratory due to the total absence of external distortion factors like migration. Basener and Ross, see equation (5) in [3], proposed the following model for the evolution of human population in Easter island

(1)
$$\dot{x} = x(1-y), \quad \dot{y} = (h-1)y^2 + (1-c)y + \frac{c}{k}x,$$

where c, k, h are positive constants, c is the growth rate of the recourses, k the carrying capacity of the population, h is the harvesting constant, y(t) is the quotient between the amount of resources x(t) and the human population in the island at time t.

It is known that the population of Easter Island grew regularly for some time and then diminished very rapidly; to the extent that humans almost disappeared from the island. Basener and Ross [3] provided the mathematical model (1) that allowed to explain this type of behavior. With respect to other predator-prey models the Basener–Ross model shows a rich variety of dynamical behaviors, allowing the extinction in finite time. Therefore it has been considered as an acceptable model for the evolution of population in ancient civilizations and some generalizations have been done and studied, for instance see [2, 4, 5, 14] and the references therein. On the other hand, the Basener–Ross model has been extended considering that its ecological parameters can change with the time, see for instance [1, 11, 12, 13, 24, 25].

Nucci and Sanchini [19] applied the Lie group theory to system (1) and proved that this system can be integrated by quadrature for some values of the parameters. They also provided a comparison analysis with the qualitative study given by Basener and Ross.

We have two objectives, first to study the Darboux first integrals of system (1), and second to characterize all the phase portraits of the differential system (1), thus

²⁰¹⁰ Mathematics Subject Classification. Primary: 34C05 34C23.

Key words and phrases. Basener-Ross population model, quadratic system, Poincaré disc, Darboux integrability, Darboux invariant.

completing the initial qualitative analysis done by Basener and Ross. More precisely, we will classify all the phase portraits of the differential system (1) in the Poincaré disc. Thus, in particular we control all the orbits which come or go to infinity, which never were studied previously for system (1).

By scaling the time and the x coordinate we can reduce the study to the values of the parameters k = c, and the analysis of the differential system (1) is reduced to study the differential system

$$\dot{x} = x(1-y), \quad \dot{y} = (h-1)y^2 + (1-c)y + x.$$

Additionally, setting b = h - 1 we have

(2)
$$\dot{x} = x(1-y) = P(x,y), \quad \dot{y} = by^2 + (1-c)y + x = Q(x,y),$$

with b > -1 and c > 0.

Darboux [38] showed how can be constructed the first integrals of planar polynomial vector fields possessing sufficient invariant algebraic curves. System (2) is *integrable* on an open subset U of \mathbb{R}^2 if there exists a nonconstant analytic function $H: U \to \mathbb{R}$, called a *first integral* of the system on U, which is constant on all solution curves (x(t), y(t)) of system (2) contained in U. We say that an analytic function H(x, y, t) : $U \times \mathbb{R} \to \mathbb{R}$ is an *invariant* of system (2) on U, if H(x, y, t) = constant for all values of t for which the solution (x(t), y(t)) is defined and contained in U. If an invariant H is independent of t then, of course, it is a first integral.

The knowledge provided by an invariant is weaker than the one provided by a first integral. The invariant, in general, only gives information about either the α - or the ω -limit set of the orbits of the system (see for instance [16]), while the level curves of a first integral contain the orbits of the system.

Let f = f(x, y) be a real polynomial in the variables x and y. The algebraic curve f(x, y) = 0 is an *invariant algebraic curve* of system (2) if for some polynomial K = K(x, y) we have

(3)
$$P\frac{\partial f}{\partial x} + Q\frac{\partial f}{\partial y} = Kf.$$

The polynomial K is called the *cofactor* of the invariant algebraic curve f = 0. We note that since the polynomial system has degree m, then any cofactor has at most degree m - 1. Since on the points of the algebraic curve f = 0 the gradient $(\partial f/\partial x, \partial f/\partial y)$ of the curve is orthogonal to the vector field (P, Q) associated to system (2), the vector field (P, Q) is tangent to the curve f = 0 at every point of this curve. Hence, the curve f = 0 is formed by orbits of system (2). This justifies the name of invariant algebraic curve given to the algebraic curve f = 0 satisfying (3) for some polynomial K, because it is *invariant* under the flow defined by system (2).

In the next theorem we summarize the basic results on the Darboux theory of integrability that we shall use in this paper, for a proof see [9] or Chapter 8 of [10].

Theorem 1. Suppose that a polynomial system

(4) $\dot{x} = P(x, y), \qquad \dot{y} = Q(x, y),$

admits p irreducible invariant algebraic curves $f_i = 0$ with cofactors K_i for $i = 1, \ldots, p$.

(a) There exist λ_i 's in \mathbb{R} not all zero such that $\sum_{i=1}^p \lambda_i K_i = 0$, if and only if the function

(5)
$$f_1^{\lambda_1} \cdots f_p^{\lambda_p}$$

- is a first integral of system (4).
- (b) There exist λ_i 's in \mathbb{R} not all zero such that $\sum_{i=1}^p \lambda_i K_i = -s$ for some $s \in \mathbb{R} \setminus \{0\}$, if and only if the function

(6)
$$f_1^{\lambda_1} \cdots f_p^{\lambda_p} e^{st}$$

is an invariant of system (4).

The first integrals of the form (5) are called the *Darboux first integrals*, and the invariants of the form (6) are called the *Darboux invariants*.

Our main result on the Darboux integrability of the Basener–Ross differential system (2) is the following.

Theorem 2. The following statements hold.

(a) For c = 2b + 1 system (2) has the Darboux first integral

(7)
$$H(x,y) = x^{2b} \left((2b+1) y^2 - 2 (2b+1) y + 2x \right).$$

(b) For c = 1/2 and b = -1/4 (note that c = 2b + 1) system (2) has the previous Darboux first integral and the Darboux invariants

(8)
$$I_1 = x^{-1/2}(y^2 + 4x) \exp(-t/2), \qquad I_2 = x^{-1/2}[(y-2)^2 + 4x] \exp(t/2).$$

(c) For b = (1 - c)/(2c - 3) system (2) has the Darboux invariant

(9)
$$I_3 = x^{2(1-c)/(2c-3)} \left[(y - (3-2c))^2 + 2(3-2c)x \right] \exp\left(\frac{2(1-c)}{3-2c}t\right).$$

Theorem 2 is proved in Section 2.

In this paper all the phase portraits are drawn in the so called Poincaré disc, which roughly speaking, is the closed disc centered at the origin of coordinates and of radius one. The interior of this disc is identified with \mathbb{R}^2 . Its boundary, the circle \mathbb{S}^1 , is identified with the infinity of \mathbb{R}^2 . In the plane \mathbb{R}^2 we can go to infinity in as many directions as points in the circle \mathbb{S}^1 . For more details about the Poincaré disc and the coordinates for studying the polynomial differential system (2) in it, see Appendix 1.

Theorem 3. The Basener–Ross differential system (2) has 15 non-topological equivalent phase portraits in the Poincaré disc (see Figures 1, 2 and 3 and the proof of this theorem).

Theorem 3 is proved in Section 3.

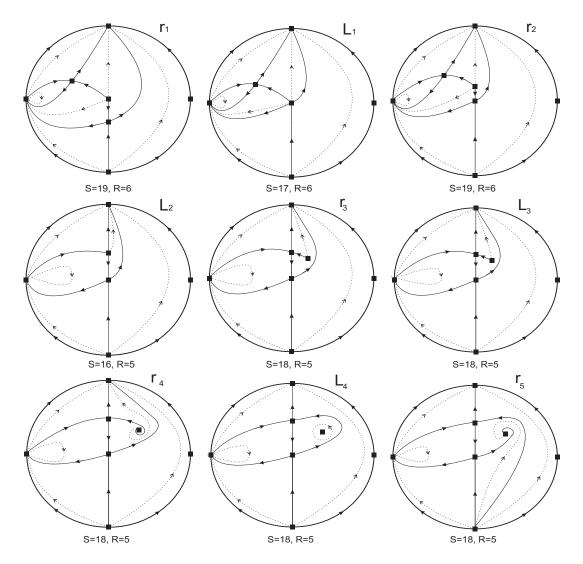


FIGURE 1. Global phase portraits of system (2).

2. DARBOUX INTEGRABILITY

In this section we prove Theorem 2.

We denote by

(10)
$$\mathcal{X} = x(1-y)\frac{\partial}{\partial x} + (by^2 + (1-c)y + x)\frac{\partial}{\partial y}$$

the vector field defined by system (2).

The straight line $f_1 = x = 0$ is an invariant algebraic curve of the vector field (10) with cofactor $K_1 = 1 - y$.

First consider $c = 2b + 1 \neq 0$. Then system (2) admits the invariant algebraic curve

$$f_2 = \frac{2b+1}{2}y^2 - (2b+1)y + x = 0,$$

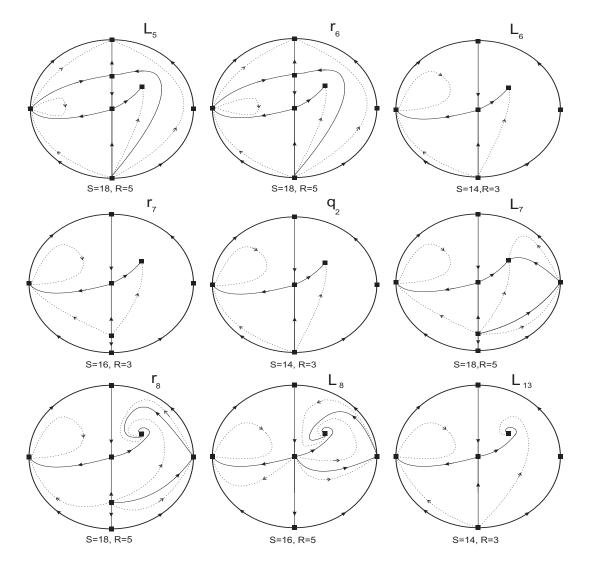


FIGURE 2. Global phase portraits of systems (2).

with cofactor $K_2 = 2b(y-1)$. Note that $2bK_1 + K_2 = 0$, so from statement (a) of Theorem 1 we have that for c = 2b + 1 system (2) admits the Darboux first integral $H = f_1^{2b} f_2$ given in (7). Therefore statement (a) of Theorem 2 is proved.

Now we consider the special choice of the parameters c = 1/2 and b = -1/4. Note that still relation c = 2b+1 holds, and consequently system (2) has the Darboux first integral (7) for these values of the parameters. Furthermore, $f_3 = y^2 + 4x = 0$ and $f_4 = (y-2)^2 + 4x = 0$ are invariant algebraic curves of system (2) with cofactors $K_3 = (2-y)/2$ and $K_4 = -y/2$, respectively. Since

$$-\frac{1}{2}K_1 + K_3 = \frac{1}{2}$$
 and $-\frac{1}{2}K_1 + K_4 = -\frac{1}{2}$

from statement (b) of Theorem 1 it follows that I_1 and I_2 are Darboux invariants of system (2). This completes the proof of statement (b) of Theorem 2.

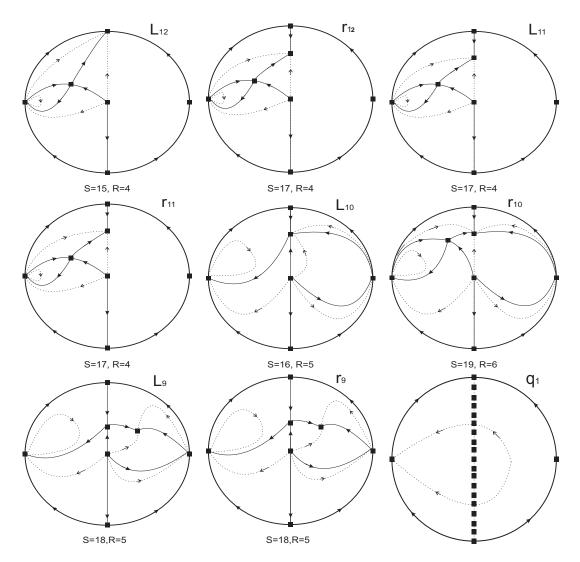


FIGURE 3. Global phase portraits of system (2).

Finally we consider system (2) with b = (1 - c)/(2c - 3). Then $f_5 = 2(3 - 2c)x + (-3 + 2c + y)^2 = 0$ is an invariant algebraic curve of this system with cofactor $K_5 = 2(c - 1)y/(3 - 2c)$. Since

$$\frac{2(1-c)}{2c-3}K_1 + K_5 = \frac{2(c-1)}{3-2c}.$$

Again from statement (b) of Theorem 1 we get that I_3 is a Darboux invariant of system (2). So statement (c) of Theorem 2 is proved.

3. The global phase portraits in the Poincaré disc of system (2)

In order to present the global phase portraits of the two-parametric family (2) we first study its finite singular points, in Subsection 3.1 and after the infinite singular points in Subsection 3.2.

3.1. The Finite singular points of system (2). System (2) has the following finite singular points whenever they are defined (i.e. if $b \neq 0$)

(11)
$$P_0 = (0,0), P_1 = (0, (c-1)/b), P_2 = (c-b-1,1).$$

The origin P_0 has eigenvalues 1 and 1 - c. So P_0 is a hyperbolic unstable node for c < 1 and a hyperbolic saddle for c > 1. For c = 1 the origin P_0 collapses to the point P_1 and becomes a semi-hyperbolic saddle node, see Theorem 2.19 of [10]. Hence we consider the bifurcation curve $g_1 = c - 1 = 0$.

The point P_1 is defined for $b \neq 0$ and has eigenvalues c - 1 and (b - c + 1)/b. We consider the bifurcation curves $g_0 = b = 0$, and $g_2 = b - c + 1 = 0$. Note that for our study we always have $g_0 > -1$. Then for b > 0, $g_1 > 0$ and $g_2 > 0$ the point P_1 is a hyperbolic unstable node, and for b > 0, $g_1 < 0$ and $g_2 > 0$ it is a hyperbolic saddle. Then for b < 0, $g_1 > 0$ and $g_2 > 0$ it is a hyperbolic saddle. Then for b < 0, $g_1 > 0$ and $g_2 > 0$ it is a hyperbolic saddle. Then for b < 0, $g_1 > 0$ and $g_2 > 0$ it is a hyperbolic saddle, and for b < 0, $g_1 < 0$ and $g_2 < 0$ it is a hyperbolic stable node. Then for b > 0, $g_1 > 0$ and $g_2 < 0$ it is a hyperbolic stable node. Then for b > 0, $g_1 > 0$ and $g_2 < 0$ it is a hyperbolic stable node. Then for b < 0, $g_1 > 0$ and $g_2 < 0$ it is a hyperbolic stable node. Then for b > 0, $g_1 > 0$ and $g_2 < 0$ it is a hyperbolic stable node. Then for b < 0, $g_1 > 0$ and $g_2 < 0$ it is a hyperbolic stable node. Then for b < 0, $g_1 > 0$ and $g_2 < 0$ it is a hyperbolic stable node. Then for b < 0, $g_1 > 0$ and $g_2 < 0$ it is a hyperbolic stable node. Then for b < 0, $g_1 > 0$ and $g_2 < 0$ it is a hyperbolic stable node, and for b < 0, $g_1 < 0$ and $g_2 < 0$ it is a hyperbolic stable node. Then for b < 1, $g_1 = 0$ and $g_2 < 0$ it is a hyperbolic stable node, and for b < 0, $g_1 < 0$ and $g_2 < 0$ it is a hyperbolic stable. For c = b + 1 we have that $g_2 = 0$ and the point P_1 collapses to the point P_2 and it becomes a semi-hyperbolic stable-node, see again Theorem 2.19 of [10].

The point P_2 has the eigenvalues

$$\lambda_{\pm} = \frac{2b-c+1}{2} \pm \frac{\sqrt{D_1}}{2},$$

with $D_1 = c^2 - 4cb + 4b^2 - 6c + 8b + 5 = 0$ a parabola in the (b, c)-plane and it is a bifurcation curve. Note that $\lambda_{-}\lambda_{+} = c - b - 1 = -g_2$. First consider $D_1 \ge 0$. Then for $g_2 < 0$ the point P_2 is a hyperbolic node, whereas for $g_2 > 0$ is a hyperbolic saddle. For $g_2 = 0$ we recall that the point P_2 collapses to the point P_1 and it is a semi-hyperbolic saddle node.

Now we consider $D_1 < 0$. Additionally we must consider the curve $g_3 = 2b - c + 1 = 0$. For $g_3 > 0$ the point P_2 is a hyperbolic unstable focus, whereas for $g_3 < 0$ we have that P_2 is a hyperbolic stable focus. For $g_3 = 0$ the point P_2 could be a focus or a center. Since for $c = 2b + 1 \neq 0$ there is the first integral (7) defined at P_2 , it follows that P_2 is a center.

3.2. The infinite singular points of system (2). In order to describe the global phase portraits of system (2) in the Poincaré disc we must study the infinite singular points, see Appendix 1.

System (2) in the chart (U_1, F_1) is written

(12)
$$\begin{aligned} \dot{z_1} &= z_2 + (b+1)z_1^2 - cz_1 z_2 \\ \dot{z_2} &= z_2 (z_1 - z_2), \end{aligned}$$

and the origin (0,0) of (U_1, F_1) is a singular point. Note that the linear part of system (12) at the origin is not identically zero but its two eigenvalues are equal to zero. So the origin is a nilpotent singular point. Applying Theorem 3.5 of [10] we have that

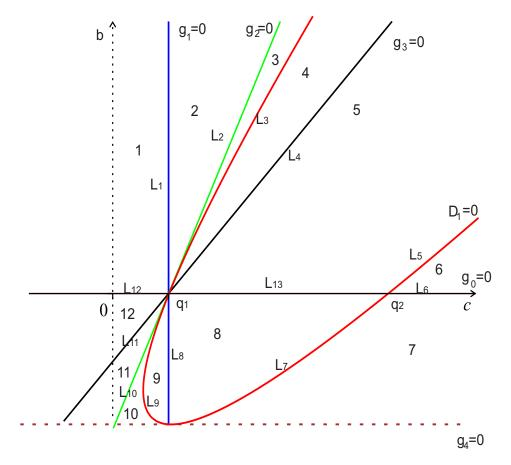


FIGURE 4. The bifurcation diagram of system (2) with c > 0 and b > -1.

for b > -1 the origin (0,0) of the chart (U_1, F_1) is the union of one hyperbolic and one elliptic sector.

System (2) in the chart (U_2, F_2) is

(13)
$$\begin{aligned} \dot{z_1} &= z_1 \left(cz_2 - z_1 z_2 - b - 1 \right), \\ \dot{z_2} &= z_2 \left(cz_2 - z_1 z_2 - z_2 - b \right), \end{aligned}$$

and the origin is the only singular point with eigenvalues -b-1, -b. We consider the bifurcation curve $g_4 = b + 1 = 0$. Since b > -1 we have that the origin of the chart (U_2, F_2) is a hyperbolic saddle for -1 < b < 0, and for b > 0 is a hyperbolic stable node. For b = 0 it is a semi-hyperbolic saddle-node.

3.3. The topological classification of the global phase portraits of system (2). From Subsections 3.1 and 3.2 we obtain the bifurcation diagram of system (2) given in Figure 4.

In the bifurcation diagram of Figure 4 we have twelve regions r_1, \ldots, r_{12} , the thirteen lines L_1, \ldots, L_{13} , and two points $q_1 = (1, 0)$ and $q_2 = (5, 0)$.

Using that the straight line x = 0 of system (2) is invariant, how is the flow of system (2) on y = 0, and the local phase portraits of the finite and infinite singular points of system (2) we obtain the phase portraits of system (2) described in the Figures 1, 2 and 3 according with the twelve regions, the thirteen lines and the two points. In these figures we denote by S the number of separatrices and by R the number of the canonical regions, see for more details Appendix 2.

In Figures 1, 2 and 3 are claimed that the phase portraits of system (2) has no limit cycles. Now we prove the claim. First it is known that if a quadratic polynomial differential system has a limit cycle this limit cycle must surround a focus, see Theorem 6 of [7]. Also it is known that if a quadratic polynomial differential system has an invariant straight line it has at most one limit cycle, which must be stable or unstable. The first proof of this result is due to Ryckov [23], a more clear proofs appear later on in [6, 8]. From the phase portraits of Figures 1, 2 and 3 it follows that if there is a focus surrounded by a limit cycle, this limit cycle must be semistable, but since system (2) has the invariant straight line x = 0 if it has a limit cycle this must be unique and either stable or unstable, hence system (2) cannot have limit cycles. The claim is proved.

Proof of Theorem 3. We recall that two global phase portraits are topological equivalent if and only if does exist a homeomorphism to bring the separatrix configuration of one phase portrait into the separatrix configuration of the other, see Theorem 5 in Appendix 2.

We distinguish the following 15 topologically different phase portraits in the Poincaré disc using the mentioned Theorem 5.

Case S = 14, R = 3. We have that the phase portraits of the lines L_6 and L_{13} , and of the point q_2 are topological equivalents, and we simply write $L_6 = L_{13} = q_2$.

Case S = 15, R = 4. We obtain the unique phase portrait L_{12} .

Case S = 16, R = 3. There is only the phase portrait r_7 .

Case S = 16, R = 5. We have three different topological phase portraits L_2 , L_8 and L_{10} .

Case S = 17, R = 4. We obtain a unique phase portrait $r_{12} = L_{11} = r_{11}$.

Case S = 17, R = 6. There is only the phase portrait L_1 .

Case S = 18, R = 5. We have four different topological phase portraits $r_3 = r_4 = L_3$, $r_5 = r_6 = L_5$, $r_8 = r_9 = L_9 = L_7$ and L_4 .

Case S = 19, R = 6. We obtain two different topological phase portraits $r_1 = r_2$ and r_{10} .

Case q_1 .

This completes the proof of the theorem.

F. GÜNGÖR, J. LLIBRE AND C. PANTAZI

4. Appendix 1: Poincaré compactification

We consider the quadratic polynomial differential system (2) and its corresponding vector field $\mathcal{X} = (P, Q)$. We want to obtain the global phase portrait of system (2), and consequently we need to control the orbits that come from or escape to infinity. For this reason we use the so called *Poincaré compactification*, see Chapter 5 of [10].

Let \mathbb{R}^2 be the plane in \mathbb{R}^3 defined by $(y_1, y_2, y_3) = (x_1, x_2, 1)$. Consider the *Poincaré* sphere $\mathbb{S}^2 = \{y = (y_1, y_2, y_3) \in \mathbb{R}^3 : y_1^2 + y_2^2 + y_3^2 = 1\}$ and we denote by $T_{(0,0,1)}\mathbb{S}^2$ the tangent space to \mathbb{S}^2 at the point (0, 0, 1) (see also [21]). We consider the central projection $f : T_{(0,0,1)} : \mathbb{R}^2 \to \mathbb{S}^2$. Note that f defines two copies of \mathcal{X} , one in the northern hemisphere $\{y \in \mathbb{S}^2 : y_3 > 0\}$ and the other in the southern hemisphere. Now set $\hat{\mathcal{X}} = Df \circ \mathcal{X}$. We observe that $\hat{\mathcal{X}}$ is defined on \mathbb{S}^2 except on its equator \mathbb{S}^1 . Hence, the points at infinity of \mathbb{R}^2 are in bijective correspondence with $\mathbb{S}^1 = \{y \in \mathbb{S}^2 : y_3 = 0\}$, (the equator of \mathbb{S}^2). So according to this construction \mathbb{S}^1 is identified to be the infinity of \mathbb{R}^2 . The resulting *Poincaré compactified vector field* $p(\mathcal{X})$ of \mathcal{X} will be an analytic vector field induced on \mathbb{S}^2 as follows:

First we multiply $\hat{\mathcal{X}}$ by the factor y_3^2 , and so the vector field $y_3^2 \hat{\mathcal{X}}$ is defined in the whole \mathbb{S}^2 . Additionally, on $\mathbb{S}^2 \setminus \mathbb{S}^1$ there are two symmetric copies of \mathcal{X} and note that the behavior of $p(\mathcal{X})$ around \mathbb{S}^1 gives the behavior of \mathcal{X} near the infinity. Then the *Poincaré disc* \mathbb{D}^2 is the projection of the closed northern hemisphere of \mathbb{S}^2 on $y_3 = 0$ under $(y_1, y_2, y_3) \longmapsto (y_1, y_2)$.

Since \mathbb{S}^2 is a differentiable manifold, we can consider the six local charts $U_i = \{y \in \mathbb{S}^2 : y_i > 0\}$, and $V_i = \{y \in \mathbb{S}^2 : y_i < 0\}$ for i = 1, 2, 3 with the diffeomorphisms $F_i : U_i \longrightarrow \mathbb{R}^2$ and $G_i : V_i \longrightarrow \mathbb{R}^2$, which are the inverses of the central projections from the planes tangent at the points (1, 0, 0), (-1, 0, 0), (0, 1, 0), (0, -1, 0), (0, 0, 1) and (0, 0, -1) respectively. We set $z = (z_1, z_2)$ to be the value of $F_i(y)$ or $G_i(y)$ for any i = 1, 2, 3. Hence, the expressions of the compactified vector field $p(\mathcal{X})$ of \mathcal{X} are

$$z_{2}^{2}\Delta(z)\left(Q\left(\frac{1}{z_{2}},\frac{z_{1}}{z_{2}}\right)-z_{1}P\left(\frac{1}{z_{2}},\frac{z_{1}}{z_{2}}\right), -z_{2}P\left(\frac{1}{z_{2}},\frac{z_{1}}{z_{2}}\right)\right) \quad \text{in} \quad U_{1},$$

$$z_{2}^{2}\Delta(z)\left(P\left(\frac{z_{1}}{z_{2}},\frac{1}{z_{2}}\right)-z_{1}Q\left(\frac{z_{1}}{z_{2}},\frac{1}{z_{2}}\right), -z_{2}Q\left(\frac{z_{1}}{z_{2}},\frac{1}{z_{2}}\right)\right) \quad \text{in} \quad U_{2},$$

$$\Delta(z)\left(P(z_{1},z_{2}),Q(z_{1},z_{2})\right) \quad \text{in} \quad U_{3},$$

where $\Delta(z) = (z_1^2 + z_2^2 + 1)^{-\frac{1}{2}}$. The expressions of the vector field $p(\mathcal{X})$ in the local chart V_i is the same as in the chart U_i multiplied by the factor -1. In these coordinates $z_2 = 0$ denotes the points of \mathbb{S}^1 . Usually, we omit the factor $\Delta(z)$ by rescaling the vector field $p(\mathcal{X})$, and so we obtain a polynomial vector field in each local chart. Also note that the infinity \mathbb{S}^1 is invariant with respect to $p(\mathcal{X})$.

Two polynomial vector fields \mathcal{X} and \mathcal{Y} on \mathbb{R}^2 are topologically equivalent if there exists a homeomorphism on \mathbb{S}^2 preserving the infinity \mathbb{S}^1 carrying orbits of the flow induced by $p(\mathcal{X})$ into orbits of the flow induced by $p(\mathcal{Y})$. Note that the homeomorphism should preserve or reverse simultaneously the sense of all orbits of the two compactified vector fields $p(\mathcal{X})$ and $p(\mathcal{Y})$.

5. Appendix 2: Separatrix configuration

In order to proceed with the topological classification of the global phase portraits of system (2) we need to consider the definition of parallel flows. We use the definition given by Markus [17] and Neumann in [18]. Let ϕ be a \mathcal{C}^k local flow on the two dimensional manifold \mathbb{R}^2 or $\mathbb{R}^2 \setminus \{0\}$. Here k is either a positive integer, or ∞ (smooth), or ω (analytic). The flow (M, ϕ) is \mathcal{C}^k parallel if it is \mathcal{C}^k -equivalent to one of the following ones:

strip: (\mathbb{R}^2, ϕ) with the flow ϕ defined by $\dot{x} = 1, \dot{y} = 0$; annular: $(\mathbb{R}^2 \setminus \{0\}, \phi)$ with the flow ϕ defined (in polar coordinates) by $\dot{r} = 0, \dot{\theta} = 1$; spiral: $(\mathbb{R}^2 \setminus \{0\}, \phi)$ with the flow ϕ defined by $\dot{r} = r, \dot{\theta} = 1$.

The separatrices of the vector field $p(\mathcal{X})$ in the Poincaré disc D are

- (i) all the orbits of $p(\mathcal{X})$ which are in the boundary \mathbb{S}^1 of the Poincaré disc (recall that \mathbb{S}^1 is the infinity of \mathbb{R}^2);
- (ii) all the finite singular points of $p(\mathcal{X})$;
- (iii) all the limit cycles of $p(\mathcal{X})$; and
- (iv) all the separatrices of the hyperbolic sectors of the finite and infinite singular points of $p(\mathcal{X})$.

We denote by Σ the union of all separatrices of the flow (\mathbb{D}, ϕ) defined by the compactified vector field $p(\mathcal{X})$ in the Poincaré disc \mathbb{D} . Note that Σ is a closed invariant subset of \mathbb{D} . Every open connected component of $\mathbb{D} \setminus \Sigma$, with the restricted flow, is called a *canonical region* of ϕ .

For a proof of the following result see [15, 18].

Theorem 4. Let ϕ be a C^k flow in the Poincaré disc with finitely many separatrices, and let Σ be the union of all its separatrices. Then the flow restricted to every canonical region is C^k parallel.

The separatrix configuration Σ_c of a flow (\mathbb{D}, ϕ) is the union of all the separatrices Σ of the flow together with an orbit belonging to each canonical region. The separatrix configuration Σ_c of the flow (\mathbb{D}, ϕ) is said to be topologically equivalent to the separatrix configuration $\tilde{\Sigma}_c$ of the flow $(\mathbb{D}, \tilde{\phi})$ if there exists a homeomorphism from Σ_c to $\tilde{\Sigma}_c$ which transforms orbits of Σ_c into orbits of $\tilde{\Sigma}_c$, and orbits of Σ into orbits of $\tilde{\Sigma}$.

For a proof of the next Theorem see [17, 18, 20].

Theorem 5. Let (\mathbb{D}, ϕ) and $(\mathbb{D}, \tilde{\phi})$ be two compactified Poincaré flows with finitely many separatrices coming from two polynomial vector fields (2). Then they are topologically equivalent if and only if their separatrix configurations are topologically equivalent.

Note that from Theorem 5 in order to classify the phase portraits in the Poincaré disc of a planar polynomial differential system having finitely many separatrices, it is enough to describe their separatrix configuration.

F. GÜNGÖR, J. LLIBRE AND C. PANTAZI

References

- P. AMARASEKARE, Effects of temperature on consumer-resource interactions, J. Anim. Ecol. 84 (2015), 665–679.
- [2] W. BASENER, B. BROOKS, M. RADIN AND T. WIANDT, Rat instigated human population collapse on Easter Island, Nonlinear Dyn. Psychol. Life Sci. 12(3) (2008), 227–240.
- B. BASENER AND D.S. ROSS, Booming and crashing populations and Easter Island, SIAM J. Appl. Math. 65 (2004), 684–701.
- [4] M. BOLOGNA AND J.C. FLORES, A simple mathematical model of society collapse applied to Easter Island, Europhys. Lett. EPL 81 (2008), no. 4, Art. 48006, 4 pp.
- [5] G. BRANDT AND A. MERICO, The slow demise of Easter Island: insights from a modeling investigation, Front. Ecol. Evol. 3 (2015), 1–13.
- [6] B. COLL AND J. LLIBRE, Limit cycles for a quadratic system with an invariant straight line and some evolution of phase portraits, in "Qualitative Theory of Differential Equations", Colloquia Mathematica Societatis János Bolyai, Bolyai Institut, Szeged, Hungria 53 (1988), 111–123.
- [7] W.A. COPPEL, A survey of quadratic systems, J. Diff. Eqns. 2 (1966), 293–304.
- [8] W.A. COPPEL, Some quadratic systems with at most one limit cycle, Dynamics reported, Vol. 2 (1989), 61–88.
- [9] G. DARBOUX, Mémoire sur les équations différentielles algébriques du premier ordre et du premier degré (Mélanges), Bull. Sci. Math. 2ème Série 2 (1878), 60–96, 123–144, 151–200.
- [10] F. DUMORTIER, J. LLIBRE AND J. C. ARTÉS, Qualitative theory of planar polynomial systems, Springer, 2006.
- [11] M. FENG, M. FAN, X. YUAN AND H. ZHU, Effect of seasonal changing temperature on the growth of phytoplankton, Math. Biosci. Eng. 14(56), (2017), 1091–1117.
- [12] F. GÜNGÖR AND P.J. TORRES, Integrability of the BasenerRoss model with time-dependent coefficients, SeMA Journal 76 (2019), 485–493.
- [13] A. HUPPERT, B. BLASIUS R. OLINKY AND L. STONE, A model for seasonal phytoplankton blooms, J. Theor. Biol. 236, (2005), 276–290.
- [14] L. Koss, Ordinary differential equations and Easter Island: a survey of recent research developments on the relationship between humans, trees, and rats, Eur. J. Math. 5 (2019), 929–936.
- [15] W. LI, J. LLIBRE, M. NICOLAU AND X. ZHANG, On the differentiability of first integrals of two dimensional flows, Proc. Amer. Math. Soc. 130 (2002), 2079–2088.
- [16] J. LLIBRE AND R. OLIVEIRA, Quadratic systems with an invariant conic having Darboux invariants, Commun. Contemp. Math. 20 (2018), no. 4, 1750033, 15 pp.
- [17] L. MARKUS, Global structure of ordinary differential equations in the plane, Trans. Amer. Math Soc. 76 (1954), 127–148.
- [18] D.A. NEUMANN, Classification of continuous flows on 2-manifolds, Proc. Amer. Math. Soc. 48 (1975), 73–81.
- [19] M.C. NUCCI AND G. SANCHINI, Symmetries, Lagrangians and conservation laws of an Easter island population model, Symmetry 7(3) (2015), 1613–1632.
- [20] M.M. PEIXOTO, Dynamical Systems. Proceedings of a Symposium held at the University of Bahia, 389–420, Acad. Press, New York, 1973.
- [21] H. POINCARÉ, Sur l'intégration des équations différentielles du premier ordre et du premier degré I, Rend. Circ. Mat. di Palermo, 5 (1891), 161–191.
- [22] H. POINCARÉ, Sur les courbes définies par une équation différentielle, Oevres compltes, Vol.1, 1928.
- [23] G.S. RYCKOV, The limit cycles of the equation $u(x+1)du = (-x + ax^2 + bxu + cu + du^2)dx$ Differential Equations 8 (1972), 1748–1750.
- [24] M. SCHEFFER, S. RINALDI, Y.A. KUZNETSOV AND E.H. VAN NES, Seasonal dynamics of Daphnia and Algae explained as a periodically forced predator-prey system, Oikos 80(3), (1997), 519–532.
- [25] M. ZHIEN AND T.G. HALLAM, Effects of parameter fluctuations on community survival, Math. Biosci. 86(1) (1987), 35–49.

INTEGRABILITY AND DYNAMICS OF THE BASENER-ROSS POPULATION MODEL 13

¹ Department of Mathematics, Faculty of Science and Letters, Istanbul Technical University, 34469 Istanbul, Turkey

E-mail address: gungorf@itu.edu.tr

 2 Departament de Matemàtiques, Universitat Autònoma de Barcelona, 08
193 Bellaterra, Barcelona, Catalonia, Spain

E-mail address: jllibre@mat.uab.cat

 3 Departament de Matemàtica Aplicada I, Universitat Politècnica de Catalunya, (EPSEB), Av. Doctor Marañón, 44–50, 08028 Barcelona, Spain

E-mail address: chara.pantazi@upc.edu