# Posterior Contraction Rate of Sparse Latent Feature Models with Application to Proteomics

Tong Li<sup>\*</sup>, Tianjian Zhou<sup>†</sup>, Kam-Wah Tsui<sup>‡</sup>, Lin Wei<sup>§</sup>, and Yuan Ji<sup>†</sup>

April 8, 2024

#### Abstract

The Indian buffet process (IBP) and phylogenetic Indian buffet process (pIBP) can be used as prior models to infer latent features in a data set. The theoretical properties of these models are under-explored, however, especially in high dimensional settings. In this paper, we show that under mild sparsity condition, the posterior distribution of the latent feature matrix, generated via IBP or pIBP priors, converges to the true latent feature matrix asymptotically. We derive the posterior convergence rate, referred to as the contraction rate. We show that the convergence holds even when the dimensionality of the latent feature matrix increases with the sample size, therefore making the posterior inference valid in high dimensional setting. We demonstrate the theoretical results using computer simulation, in which the parallel-tempering Markov chain Monte Carlo method is applied to overcome computational hurdles. The practical utility of the derived properties is demonstrated by inferring the latent features in a reverse phase protein arrays (RPPA) dataset under the IBP prior model. Software and dataset reported in the manuscript are provided at http: //www.compgenome.org/IBP.

*Keywords:* High dimension; Indian buffet process; Latent feature; Markov chain Monte Carlo; Posterior convergence; Reverse phase protein arrays

# 1 Introduction

The latent feature models are concerned about finding latent structures in a data set  $X_{n \times p}$  where each row  $\boldsymbol{x}_i = (x_{i1}, \dots, x_{ip})$  represents a single observation of p objects and n is the sample size. We consider the case where the number of objects  $p = p_n$  increases as sample size n increases. The

<sup>\*</sup>Department of Statistics, Columbia University

<sup>&</sup>lt;sup>†</sup>Department of Public Health Sciences, University of Chicago

<sup>&</sup>lt;sup>‡</sup>Department of Statistics, University of Wisconsin–Madison

<sup>&</sup>lt;sup>§</sup>Research Institute, NorthShore University HealthSystem

goal is to explain the variability of the observed data with a latent binary feature matrix  $Z_{p\times K}$ where each column of Z represents a latent feature that includes a subset of the p objects. The number of latent features K is unknown and is inferred as well.

Bayesian nonparametric latent feature models such as the Indian buffet process (IBP) (Griffiths and Ghahramani, 2006, 2011) can be used to define the prior distribution of the binary latent feature matrix with arbitrarily many columns. In many applications (such as Chu et al. 2006) these priors could lead to desirable posterior inference. An important property of IBP is that the corresponding distribution maintains exchangeability across the rows that index the experimental units, making posterior inference relatively simple and easy to implement. However, sometimes the rows of the latent feature matrix must follow a group structure, such as in phylogenetic inferences. To address such needs, the phylogenetic Indian Buffet Process (pIBP) (Miller et al., 2008) has been developed to allow different rows to be partially exchangeable.

Despite the increasing popularity in the application of IBP and pIBP prior models, such as in cancer and evolutional genomics, few theoretical results have been discussed on the posterior inference based on these models. For example, from a frequentist view, it is important to investigate the asymptotic convergence of the posterior distribution of the latent feature matrix under IBP and pIBP priors. Existing literature on the theory of Bayesian posterior consistency includes, for example, Schwartz (1965); Barron et al. (1999) and Ghosal et al. (2000). Chen et al. (2016) is a motivational work exploring theoretical properties of the posterior distribution of the latent feature matrix based on IBP or pIBP priors. They explored the asymptotic behavior of the IBP or pIBP-based posterior inference, where the sample size n increases in a much faster speed than the number of objects  $p_n$ , i.e., the dimensionality of Z. This might be hard to achieve in some real applications. We consider important extensions based on Chen et al. (2016). In particular, we consider properties of posterior inference based on IBP and pIBP priors in high dimensions and with sparsity. Under a similar high dimensional and sparse setting, a related work is Pati et al. (2014), where the authors studied the asymptotic behavior of sparse Bayesian factor models discussed in West (2003). These models are concerned about continuous latent features, which are different from the binary feature models like IBP and pIBP.

High dimensional inference is now routinely needed in many applications, such as genomics and proteomics. Due to the reduced cost of high-throughput biological experiments (e.g., nextgeneration sequencing), a number of genomics elements (such as genes) can be measured with a relatively short amount of time and low cost for a large number of patients. In our application, the number of genomics elements n is the sample size, the number of patients p is the number of rows, or the number of objects in the latent feature matrix, and the number of latent features Kis assumed unknown. Depending on the particular research question, in some applications, genes can be the objects and patients can be the samples. When  $p = p_n$  becomes large relative to n, the sparsity of the feature matrix critically ensures the efficiency and validity of statistical inference. We will show that under the sparsity condition, the requirement for posterior convergence can be relaxed from  $p_n^3 = o(n)$  (Chen et al., 2016) to  $p_n(\log p_n)^2 = o(n)$  (see Remark 2).

The proposed sparsity condition can be reasonably interpreted and checked in practice. For example, in genomics and proteomics applications, our sparsity condition means that the number of features shared by different patients is small, *i.e.*, the patients are heterogeneous. This is different from some published sparsity conditions that involve more complicated mathematical expressions, possibly in terms of the properties of complex matrices, which are difficult to check in real-world applications.

The rest of the paper is organized as follows. Section 2 introduces the latent feature model and the IBP/pIBP priors. Section 3 establishes the posterior contraction rate of sparse latent feature models under IBP and pIBP prior, which is the main theoretical result of this paper. Section 4 proposes an efficient posterior inference scheme based on Markov chain Monte Carlo (MCMC) simulations. Section 5 provides both simulated and real-world proteomics examples that support the theoretical derivations. We conclude the paper with a brief discussion in Section 6. Some technical details are provided in the supplement.

# 2 Notation and Probability Framework

In this section, we first introduce some notation, and then specify the hierarchical model including the sampling model and the prior model. In particular, the sampling model is the latent feature model, and the prior model is the IBP mixture or pIBP mixture.

### 2.1 Notation

Throughout the paper, we denote by  $p(\cdot)$  and  $P(\cdot)$  probability density functions (pdf) and probability mass functions (pmf), respectively. Specifically for the latent feature matrix Z, we use  $\Pi(Z)$ and  $\Pi(Z \mid X)$  to denote the prior and posterior distribution of Z, respectively. The likelihood  $p(X \mid Z) = \prod_{i=1}^{n} p(\mathbf{x}_i^T \mid Z)$ . For two sequences  $a_n$  and  $b_n$ , the notation  $a_n = O(b_n)$  means there exists a positive real number C and a constant  $n_0$  such that  $a_n \leq Cb_n$  for all  $n \geq n_0$ ; the notation  $a_n = o(b_n)$  means for every positive real number  $\varepsilon$  there exists a constant  $n_0$  such that  $a_n \leq \varepsilon b_n$ for all  $n \geq n_0$ . For a matrix A, ||A|| denotes the spectral norm defined as the largest singular value of A. Finally, C is a generic notation for positive constants whose value might change depending on the context but is independent from other quantities.

### 2.2 Latent Feature Model

Suppose that  $X_{n \times p}$  is a collection of the observed data. Each row  $\boldsymbol{x}_i = (x_{i1}, \dots, x_{ip})$  represents a single observation of p objects, for  $i = 1, \dots, n$ , where  $\boldsymbol{x}_i$ 's are independent. Assume that the mechanism of generating X can be characterized by latent features,

$$X^T = ZA + E. (1)$$

Here  $Z = (z_{jk})_{p \times K}$  denotes the latent binary feature matrix, each entry  $z_{jk} \in \{0, 1\}$  represents object j possesses feature k ( $z_{jk} = 1$ ) or not ( $z_{jk} = 0$ ), respectively. The loading matrix  $A = (a_{ki})_{K \times n}$ , with each entry being the contribution of the k-feature to the i-th observation. We assume  $a_{ki} \stackrel{i.i.d}{\sim} N(0, \sigma_a^2)$ . The error matrix  $E = (e_{ji})_{p \times n}$ , where  $e_{ji}$ 's are independent Gaussian errors,  $e_{ji} \stackrel{i.i.d}{\sim} N(0, \sigma^2)$ .

After integrating out A, we obtain for each observation of the p objects,

$$\boldsymbol{x}_{i}^{T} \overset{i.i.d}{\sim} N_{p}(\boldsymbol{0}, \sigma_{a}^{2}ZZ^{T} + \sigma^{2}\boldsymbol{I}_{p}),$$

where  $N_p$  is a *p*-variate Gaussian distribution. Therefore, the conditional distribution of X given Z is

$$p(X|Z) = \prod_{i=1}^{n} \frac{1}{\sqrt{(2\pi)^{p} \det\left(\sigma_{a}^{2} Z Z^{T} + \sigma^{2} \boldsymbol{I}_{p}\right)}} \exp\left(-\frac{1}{2}\boldsymbol{x}_{i}\left(\sigma_{a}^{2} Z Z^{T} + \sigma^{2} \boldsymbol{I}_{p}\right)^{-1} \boldsymbol{x}_{i}^{T}\right).$$
(2)

Without loss of generality, we always assume that  $\sigma^2 = \sigma_a^2 = 1$ . One of the primary interests is to conduct appropriate estimation on  $ZZ^T$ , which is usually called the *similarity matrix* since each entry of  $ZZ^T$  is the number of features shared by two objects.

### 2.3 Prior Distributions Based on IBP and pIBP

In the latent feature model (Equation 1), it remains to specify the prior for the binary feature matrix Z. IBP and pIBP are popular prior choices on binary matrices with an unbounded number of columns. IBP assumes exchangeability among the objects, while pIBP introduces dependency among the entries of the k-th column of Z through a rooted tree  $\mathcal{T}$ . See Figure 1 for an example of the tree. IBP is a special case of pIBP when the root node is the only internal node of the tree. The construction and the pmf of IBP are described and derived in detail in Griffiths and Ghahramani (2011). For pIBP, only a brief definition is given in Miller et al. (2008). For the proof of the main theoretical result of this paper, we propose a construction of pIBP in a similar way as IBP and derive the pmf of pIBP.

We first introduce some notation. Let  $\mathcal{Z}_{p\times K}$  denote the collection of binary matrices with p rows and K ( $K \in \mathbb{N}^+$ ) columns such that none of these columns consist of all 0's. Let  $\mathcal{Z}_p = \bigcup_{K=1}^{\infty} \mathcal{Z}_{p\times K}$ and let **0** denote a p-dimensional vector whose elements are all 0's, *i.e.*,

$$\mathbf{0} = (0, 0, \cdots, 0)^T$$

In the following sections, we also regard  $\mathbf{0}$  as a  $p \times 1$  matrix when needed. Both IBP and pIBP are defined over  $\mathcal{Z}_p^0 \triangleq \{\mathbf{0}\} \bigcup \mathcal{Z}_p$ . It can be shown that with probability 1, a draw from IBP or pIBP has only finitely many columns. For the construction of IBP and pIBP, we introduce some more notations as follows. Denote by  $\tilde{\mathcal{Z}}_{p \times \tilde{K}}$  the collection of all binary matrices with prows and  $\tilde{K}$  columns (where the columns can be all zeros). We define a many-to-one mapping  $G(\cdot): \tilde{\mathcal{Z}}_{p \times \tilde{K}} \to \mathcal{Z}_p^0$ . For a binary matrix  $\tilde{Z} \in \tilde{\mathcal{Z}}_{p \times \tilde{K}}$ , if all columns of  $\tilde{Z}$  are  $\mathbf{0}$ 's, then  $G(\tilde{Z}) = \mathbf{0}$ ; otherwise,  $G(\tilde{Z})$  is obtained by deleting all zero columns of  $\tilde{Z}$ . For the purpose of performing inference on the similarity matrix  $ZZ^T$ , it suffices to focus on the set of equivalence classes induced by  $G(\cdot)$ . Two matrices  $\tilde{Z}_1, \tilde{Z}_2 \in \tilde{\mathcal{Z}}_{p \times \tilde{K}}$  are G-equivalent if  $G(\tilde{Z}_1) = G(\tilde{Z}_2)$ , and in this case the similarity matrices induced by  $\tilde{Z}_1$  and  $\tilde{Z}_2$  are the same,  $\tilde{Z}_1 \tilde{Z}_1^T = \tilde{Z}_2 \tilde{Z}_2^T$ .

We now turn to a constructive definition of pIBP. The pIBP can be constructed in the following three steps by taking the limit of a finite feature model.

Step 1. Given some hyperparameter  $\alpha$  and tree structure  $\mathcal{T}$ , we start by defining a probability distribution  $P_{\tilde{K}}(\tilde{Z} \mid \alpha, \mathcal{T})$  over  $\tilde{Z} \in \tilde{Z}_{p \times \tilde{K}}$ . Denote by  $\tilde{Z} = (\tilde{z}_1, \tilde{z}_2, \cdots, \tilde{z}_{\tilde{K}})$ . Let  $\boldsymbol{\pi} = \{\pi_1, \pi_2, \cdots, \pi_{\tilde{K}}\}$ be a vector of success probabilities such that  $(\pi_k \mid \alpha) \overset{i.i.d.}{\sim} \text{Beta}(\alpha/\tilde{K}, 1)$ . The columns of  $\tilde{Z}$  are conditionally independent given  $\boldsymbol{\pi}$  and  $\mathcal{T}$ ,

$$P_{\tilde{K}}(\tilde{Z} \mid \boldsymbol{\pi}, \mathcal{T}) = \prod_{k=1}^{\tilde{K}} P(\tilde{\boldsymbol{z}}_k \mid \pi_k, \mathcal{T}),$$

where  $P(\tilde{\boldsymbol{z}}_k \mid \pi_k, \mathcal{T})$  is determined as in Miller et al. (2008) (more details in Supplementary Section S1). If  $P(\tilde{\boldsymbol{z}}_k \mid \pi_k, \mathcal{T}) = \prod_{j=1}^p P(\tilde{\boldsymbol{z}}_{jk} \mid \pi_k)$  where  $\tilde{\boldsymbol{z}}_{jk} \stackrel{i.i.d}{\sim}$  Bernoulli $(\pi_k)$ , pIBP reduces to IBP. The marginal probability of  $\tilde{Z}$  is

$$P_{\tilde{K}}(\tilde{Z} \mid \alpha, \mathcal{T}) = \prod_{k=1}^{\tilde{K}} \int P(\tilde{\boldsymbol{z}}_k \mid \pi_k, \mathcal{T}) p(\pi_k \mid \alpha) d\pi_k$$

**Step 2.** Next, for any  $Z \in \mathbb{Z}_p^0$  with K columns, we define a probability distribution (for  $\tilde{K} \ge K$ )

$$\Pi_{\tilde{K}}(Z \mid \alpha, \mathcal{T}) \triangleq \sum_{\tilde{Z} \in \tilde{Z}_{p \times \tilde{K}} : G(\tilde{Z}) = Z} P_{\tilde{K}}(\tilde{Z} \mid \alpha, \mathcal{T}),$$

for  $P_{\tilde{K}}(\tilde{Z} \mid \alpha, \mathcal{T})$  defined in Step 1. That is, we collapse all binary matrices in  $\tilde{\mathcal{Z}}_{p \times \tilde{K}}$  that are *G*-equivalent.

**Step 3.** Finally, for any  $Z \in \mathcal{Z}_p^0$ , define

$$\Pi(Z \mid \alpha, \mathcal{T}) \triangleq \lim_{\tilde{K} \to \infty} \Pi_{\tilde{K}}(Z \mid \alpha, \mathcal{T})$$

Here  $\Pi(Z \mid \alpha, \mathcal{T})$  is the pmf of pIBP under *G*-equivalence classes.

Based on the three steps of constructing pIBP, we derive the pmf of pIBP given  $\alpha$  and  $\mathcal{T}$ . Details on the derivation is given in Supplementary Section S1. Let  $S(\mathcal{T})$  denote the total edge lengths of the tree structure (see Figure 1) and  $\psi(\cdot)$  denote the digamma function. For  $Z \in \mathbb{Z}_p^0$ , we have

$$\Pi(Z \mid \alpha, \mathcal{T}) = \begin{cases} \exp\left\{-\left(\psi\left(S(\mathcal{T})+1\right)-\psi(1)\right)\alpha\right\}, & \text{if } Z = \mathbf{0}; \\ \exp\left\{-\left(\psi\left(S(\mathcal{T})+1\right)-\psi(1)\right)\alpha\right\} \frac{\alpha^{K}}{K!} \prod_{k=1}^{K} \lambda_{k}, & \text{if } Z \in \mathcal{Z}_{p \times K}, \end{cases}$$
(3)

where  $\lambda_k \triangleq \lambda(\boldsymbol{z}_k, \mathcal{T}) = \int_0^1 P(\boldsymbol{z}_k \mid \pi_k, \mathcal{T}) \pi_k^{-1} d\pi_k$  (See Supplementary Section S1) and  $\boldsymbol{z}_k$  is the k-th column of Z.

Assume  $\alpha \sim \text{Gamma}(1,1)$ . After integrating out  $\alpha$ , we obtain the pmf of pIBP mixture,

$$\Pi(Z \mid \mathcal{T}) = \begin{cases} \left(\psi(S(\mathcal{T}) + 1) - \psi(1) + 1\right)^{-1}, & \text{if } Z = \mathbf{0}; \\ \left(\psi(S(\mathcal{T}) + 1) - \psi(1) + 1\right)^{-(K+1)} \prod_{k=1}^{K} \lambda_k, & \text{if } Z \in \mathcal{Z}_{p \times K} \end{cases}$$

For notational simplicity, we suppress the condition on  $\mathcal{T}$  hereafter when we discuss pIBP.

When  $S(\mathcal{T}) = p$  and  $\lambda_k = \int_0^1 \prod_{j=1}^p \pi_k^{m_k-1} (1-\pi_k)^{p-m_k} d\pi_k$ , pIBP reduces to IBP, where  $m_k = \sum_{j=1}^p z_{jk}$  denotes the number of objects possessing feature k. The pmf of IBP mixture is

$$\Pi(Z) = \begin{cases} (H_p + 1)^{-1}, & \text{if } Z = \mathbf{0}; \\ (H_p + 1)^{-(K+1)} \prod_{k=1}^{K} \frac{(p - m_k)!(m_k - 1)!}{p!}, & \text{if } Z \in \mathcal{Z}_{p \times K} \end{cases}$$

where  $H_p = \sum_{j=1}^{p} (1/j)$ .

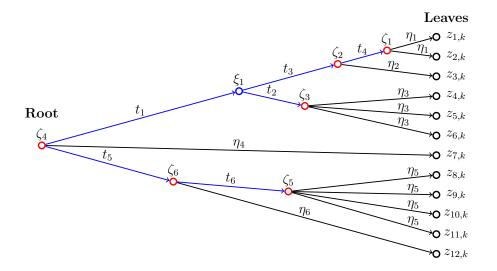


Figure 1: An example of a tree structure  $\mathcal{T}$ , which is a directed graph with random variables at the nodes (marked as circles). Entries of the k-th column of Z,  $z_{jk}$ 's, are at the leaves. The lengths of all edges of  $\mathcal{T}$ ,  $t_i$ 's and  $\eta_l$ 's, are marked on the figure. In particular,  $\eta_l$ 's represent the lengths between each leaf ( $z_{jk}$ , in black) and its parent node ( $\zeta_l$ , in red). The total edge lengths  $S(\mathcal{T})$  is the summation of the lengths of all edges of  $\mathcal{T}$ . In this example,  $S(\mathcal{T}) = \sum_{1 \le i \le 6} t_i + (2\eta_1 + \eta_2 + 3\eta_3 + \eta_4 + 4\eta_5 + \eta_6)$ . The condition in case (2) of Lemma 1 in Section 3 means  $\inf_{1 \le l \le 6} \eta_l \ge \eta_0$  for some  $\eta_0 > 0$ .

# 3 Posterior Contraction Rate under the Sparsity Condition

In this section, we establish the posterior contraction rate of IBP mixture and pIBP mixture under a sparsity condition. All the proofs are given in the supplement.

The sparsity condition is defined below for a sequence of binary matrices  $\{Z_n^*, n = 1, 2, \ldots\}$ .

**Definition 1** (Sparsity). Consider a sequence of binary matrices  $\{Z_n^*, n = 1, 2, ...\}$  where  $Z_n^* = (z_{jk}^*)_{p_n \times K_n^*}$ . Assume that  $m_{kn} \triangleq \sum_{j=1}^{p_n} z_{jk}^* \leq s_n$  for some  $s_n \geq 1$  and all  $k = 1, ..., K_n^*$ . We say  $\{Z_n^*, n = 1, 2, ...\}$  are sparse if  $s_n/p_n \to 0$  as  $n \to \infty$ .

The condition indicates that as sample size increases, the number of objects possessing any feature is upper-bounded and must be relatively small compared to the total number of objects. Therefore, such an assumption may be assessed via simulation studies and then applied to real-world applications. Examples will be provided later on. Similar but more strict assumptions are made in Castillo et al. (2012) and Pati et al. (2014), under different contexts.

Next, we review the definition of posterior contraction rate.

**Definition 2** (Posterior Contraction Rate). Let  $\{Z_n^*, n = 1, 2, ...\}$  represent a sequence of true latent feature matrices where each  $Z_n^*$  has  $p_n$  rows. For each n, the observations are generated from  $\boldsymbol{x}_i^T \stackrel{i.i.d.}{\sim} N(0, Z_n^* Z_n^{*T} + \boldsymbol{I}_{p_n})$  for i = 1, 2, ..., n. Denote by  $\Pi(\cdot \mid X)$  the posterior distribution of the latent feature matrix under IBP mixture or pIBP mixture prior. If

$$E_{Z_n^*}\left[\Pi\left(\|Z_n Z_n^T - Z_n^* Z_n^{*T}\| \le C\epsilon_n \mid X\right)\right] \to 1$$

as  $n \to \infty$ , where  $\|\cdot\|$  represents the spectral norm and C is a positive constant, then we say the posterior contraction rate of  $Z_n Z_n^T$  to the true  $Z_n^* Z_n^{*T}$  is  $\epsilon_n$  under the spectral norm.

For the proof of the main theorem, we derive the following lemma. The lemma establishes the lower bound of  $\Pi(Z_n = Z_n^*)$  for a sequence of binary matrices  $\{Z_n^*, n = 1, 2, ...\}$  satisfying the sparsity condition, where  $\Pi(\cdot)$  represents the pmf of IBP mixture or pIBP mixture.

**Lemma 1.** Consider a sequence of binary matrices  $\{Z_n^* : Z_n^* \in \{\mathbf{0}\} \bigcup \mathcal{Z}_{p_n \times K_n^*}, n = 1, 2, ...\}$  that are sparse under Definition 1. Parameters  $m_{kn}$  and  $s_n$  are defined accordingly (for **0** matrices, let

 $s_n = K_n^* = 1$ ). We have

$$\Pi(Z_n = Z_n^*) \ge \exp\left(-Cs_n K_n^* \log(p_n + 1)\right)$$

for some positive constant C, if either of the following two cases is true: (1)  $Z_n$  follows IBP mixture; (2)  $Z_n$  follows pIBP mixture, and the minimal length between each leaf and its parent node is lower bounded by  $\eta_0 > 0$  (see Figure 1).

Remark 1. Results in Lemma 1 depend on the sparsity condition. As a counterexample, we approximate  $\Pi(Z_n = Z_n^*)$  for a sequence of non-sparse binary matrices  $\{Z_n^*, n = 1, 2, \ldots\}$ , where  $Z_n^* \in \mathcal{Z}_{p_n}$ , and  $Z_n$  follows IBP mixture. Recall that for IBP mixture, we have

$$\Pi(Z_n = Z_n^*) = \frac{1}{(H_{p_n} + 1)^{K_n^* + 1}} \prod_{k=1}^{K_n^*} \frac{(p_n - m_{kn})!(m_{kn} - 1)!}{p_n!}.$$

Let  $m_{kn} = p_n/2$  for every column  $k = 1, ..., K_n^*$ , then  $[(p_n - m_{kn})!(m_{kn} - 1)!]/(p_n!) = [(p_n/2)!(p_n/2 - 1)!]/(p_n!)$  and Stirling's formula implies that  $[(p_n/2)!(p_n/2 - 1)!]/(p_n!) \sim \sqrt{2\pi/p_n} \ 2^{-p_n}$ . Since  $H_{p_n} = \log p_n + O(1)$ ,

$$\Pi(Z_n = Z_n^*) \le \exp(-CK_n^* \log \log(p_n + 2)) \left(C\sqrt{\frac{2\pi}{p_n}} \frac{1}{2^{p_n}}\right)^{K_n^*} \le \exp(-CK_n^*p_n)$$

Comparing the results obtained with and without sparsity conditions, we find the lower-bound with sparsity condition is very likely to be larger than the upper-bound without sparsity condition. To consider a very extreme case, when  $s_n = \log(p_n + 1)$ , the lower-bound  $\exp(-CK_n^*(\log(p_n + 1))^2)$  is much larger than  $\exp(-CK_n^*p_n)$ .

We present the main theorem of this paper, which proves that for a sequence of true latent feature matrix  $Z_n^*$  that satisfy the sparsity condition in Definition 1, the posterior distribution of the similarity matrix  $Z_n Z_n^T$  converges to  $Z_n^* Z_n^{*T}$ . The theorem eventually leads to the main theoretical result in Remark 2 later.

**Theorem 1.** Consider a sequence of sparse binary matrices  $\{Z_n^*, n = 1, 2, ...\}$  as in Definition 1 and the prior in either of the two cases of Lemma 1. For each n, suppose the observations are generated from  $\boldsymbol{x}_i^T \stackrel{i.i.d.}{\sim} N(0, Z_n^* Z_n^{*T} + \boldsymbol{I}_{p_n})$  for i = 1, 2, ..., n. Let

$$\epsilon_n = \frac{\max\left\{\sqrt{p_n}, \sqrt{s_n K_n^* \log(p_n + 1)}\right\}}{\sqrt{n}} \max\{1, \|Z_n^* Z_n^{*T}\|\}.$$

If  $\epsilon_n \to 0$  as  $n \to \infty$ , then we have

$$E_{Z_n^*}\left[\Pi\left(\|Z_n Z_n^T - Z_n^* Z_n^{*T}\| \le C\epsilon_n \mid X\right)\right] \to 1$$

as  $n \to \infty$  for some positive constant C. In other words,  $\epsilon_n$  is the posterior contraction rate under the spectral norm.

For the sequence of sparse binary matrices  $\{Z_n^*, n = 1, 2, ...\}$  considered in Theorem 1, if  $\|Z_n^* Z_n^{*T}\| \leq M_n$  for some  $M_n \geq 1$  and  $\tilde{\epsilon}_n \triangleq \frac{\max\left\{\sqrt{p_n}, \sqrt{s_n K_n^* \log(p_n+1)}\right\}}{\sqrt{n}} M_n \to 0$  as  $n \to \infty$ , then  $\tilde{\epsilon}_n$  is a valid posterior contraction rate. We show in the following corollary that if the number of features possessed by each object is upper bounded, then a new posterior contraction rate with a simpler expression (compared to Theorem 1) can be derived.

**Corollary 1.** Consider a sequence of sparse binary matrices  $\{Z_n^*, n = 1, 2, ...\}$  as in Definition 1 where  $Z_n^* = (z_{jk}^*)_{p_n \times K_n^*}$ . Suppose that there exists  $q_n \ge 1$  such that

$$\sup_{1 \le j \le p_n} \left( \sum_{k=1}^{K_n^*} z_{jk}^* \right) \le q_n,$$

*i.e.*, the number of features possessed by each object (non-zero entries of each row of  $Z_n^*$ ) is upper bounded by  $q_n$ . Given the same assumptions in Theorem 1 except for replacing  $\epsilon_n \to 0$  by

$$\tilde{\epsilon}_n \triangleq \frac{\max\left\{\sqrt{p_n}, \sqrt{s_n K_n^* \log(p_n + 1)}\right\}}{\sqrt{n}} s_n q_n \to 0$$

as  $n \to \infty$ , we have

$$E_{Z_n^*}\left[\Pi\left(\|Z_n Z_n^T - Z_n^* Z_n^{*T}\| \le C\tilde{\epsilon}_n \mid X\right)\right] \to 1$$

as  $n \to \infty$  for some positive constant C. Specifically,

1. if there is no additional condition on  $q_n$ ,

$$\tilde{\epsilon}_n = \frac{\max\left\{\sqrt{p_n}, \sqrt{s_n K_n^* \log(p_n + 1)}\right\}}{\sqrt{n}} s_n K_n^*;$$

2. if  $q_n$  is a constant,

$$\tilde{\epsilon}_n = \frac{\max\left\{\sqrt{p_n}, \sqrt{s_n K_n^* \log(p_n + 1)}\right\}}{\sqrt{n}} s_n.$$

Remark 2. Consider the second case of Corollary 1. If (1)  $s_n K_n^* \log(p_n + 1) = O(p_n)$  and (2)  $s_n = O(\log(p_n+1))$ , then  $\tilde{\epsilon}_n \leq C \frac{\sqrt{p_n} \log(p_n+1)}{\sqrt{n}}$ ; therefore, if  $p_n (\log(p_n+1))^2 = o(n)$ , then  $\frac{\sqrt{p_n} \log(p_n+1)}{\sqrt{n}}$ is a valid posterior contraction rate. In other words, to ensure posterior convergence, we only need n to increase a little bit faster than  $p_n$ , given the assumptions (1), (2) and the condition in the second case of Corollary 1.

# 4 Posterior Inference Based on MCMC

We have specified the hierarchical models including the sampling model  $p(X \mid Z)$  and the prior models for the parameters  $\Pi(Z \mid \alpha)$  and  $p(\alpha)$ . In particular,  $p(X \mid Z)$  is the latent feature model (Equation 2),  $\Pi(Z \mid \alpha)$  is the IBP or pIBP prior (Equation 3) and  $p(\alpha) = \text{Gamma}(1, 1)$ . For the theoretical results in Section 3, we integrate out  $\alpha$ . For posterior inference, we keep  $\alpha$  so that the conditional distributions can be obtained in closed form.

We use Markov chain Monte Carlo simulations to generate samples from the posterior  $(Z, \alpha) \sim \Pi(Z, \alpha \mid X) \propto p(X \mid Z) \Pi(Z \mid \alpha) p(\alpha)$ . After iterating sufficiently many steps, the samples of Z drawn from the Markov chain approximately follow  $\Pi(Z \mid X)$ . Gibbs sampling transition probabilities can be used to update Z and  $\alpha$ , as described in Griffiths and Ghahramani (2011) and Miller et al. (2008).

To overcome trapping of the Markov chain in local modes in the high-dimensional setting, we use parallel tempering Markov chain Monte Carlo (PTMCMC) (Geyer, 1991) in which several Markov chains at different temperatures run in parallel and interchange the states across each other. In particular, the target distribution of the Markov chain indexed by temperature T is

$$\Pi^{(T)}(Z, \alpha \mid X) \propto p(X \mid Z)^{\frac{1}{T}} \Pi(Z \mid \alpha) p(\alpha).$$

Parallel tempering helps the original Markov chain (the Markov chain whose temperature T is 1) avoid getting stuck in local modes and approximate the target distribution efficiently.

We give an algorithm below for sampling from  $\Pi(Z, \alpha \mid X)$  where  $\Pi(Z \mid \alpha)$  follows IBP. The algorithm describes in detail how PTMCMC can be combined with the Gibbs sampler in Griffiths and Ghahramani (2011). The algorithm iterates Step 1 and Step 2 in turn.

Step 1 (Updating Z and  $\alpha$ ). Denote by  $z_{jk}$  the entries of Z, j = 1, ..., p and k = 1, ..., K. We update Z by row. For each row j, we iterate through the columns k = 1, ..., K. We first make a decision to drop the k-th column of Z,  $\mathbf{z}_k$ , if and only if  $m_{(-j)k} = \sum_{j'\neq j} z_{j'k} = 0$ . In other words, if feature k is not possessed by any object other than j, then the k-th column of Z should be dropped, regardless of whether  $z_{jk} = 0$  or 1.

If the k-th column is not dropped, we sample  $z_{jk}$  from

$$\Pi^{(T)}(z_{jk} \mid \ldots) \propto p(X \mid Z)^{\frac{1}{T}} \Pi(z_{jk} \mid Z_{(-jk)}, \alpha),$$

where  $Z_{(-jk)}$  represents all entries of Z except  $z_{jk}$  and  $P(X \mid Z)$  is determined by  $\boldsymbol{x}_i^T \mid Z \stackrel{i.i.d.}{\sim} N(0, ZZ^T + \boldsymbol{I}_p)$ , in which  $\boldsymbol{x}_i$ 's are rows of X. The conditional prior  $\Pi(z_{jk} \mid Z_{(-jk)}, \alpha)$  only depends on  $\boldsymbol{z}_{(-j)k}$  (i.e., the k-th column of Z excluding  $z_{jk}$ ). Specifically,

$$\Pi(z_{jk} = 1 \mid Z_{(-jk)}, \alpha) = \frac{m_{(-j)k}}{p}$$

After updating all entries in the *j*-th row, we add a random number of  $K_j^+$  columns (features) to Z. The  $K_j^+$  new features are only possessed by object *j*, i.e. only the *j*-th entry is 1 while all other entries are 0. Let  $Z_+$  denote the feature matrix after  $K_j^+$  columns are added to the old feature matrix. The conditional posterior distribution of  $K_j^+$  is

$$P^{(T)}(K_j^+ \mid ...) \propto p(X \mid Z_+)^{\frac{1}{T}} P(K_j^+ \mid \alpha),$$

in which  $P(K_j^+ \mid \alpha)$  is the prior distribution of  $K_j^+$  under IBP,  $P(K_j^+ \mid \alpha) = \text{Pois}(\alpha/p)$ . The support of  $P^{(T)}(K_j^+ \mid \ldots)$  is  $\mathbb{N}$ . For easier evaluation of  $P^{(T)}(K_j^+ \mid \ldots)$ , we work with an approximation by truncating  $P^{(T)}(K_j^+ \mid \ldots)$  at level  $K_{\text{max}}^+$ , similar to the idea of truncating a stick-breaking prior in Ishwaran and James (2001). The value  $K_{\text{max}}^+$  is the maximum number of new columns (features) that can be added to Z each time we update the *j*-th row. Denote by  $\tilde{P}^{(T)}(K_j^+ \mid \ldots)$  the truncated conditional posterior, we have

$$\tilde{P}^{(T)}(K_j^+ = k \mid \ldots) = \frac{P^{(T)}(k \mid \ldots)}{\sum_{k'=0}^{K_{\max}^+} P^{(T)}(k' \mid \ldots)}, \quad \text{for } k = 0, 1, \cdots, K_{\max}^+.$$
(4)

Lastly, we update  $\alpha$ . Given Z, the observed data X and  $\alpha$  are conditionally independent, which implies that the conditional posterior distribution of  $\alpha$  at any temperature T is the same. We sample  $\alpha$  from

$$(\alpha \mid \ldots) \sim \operatorname{Gamma}\left(K+1, \left(\sum_{j=1}^{p} \frac{1}{j}+1\right)^{-1}\right).$$

Step 2 (Interchanging States across Parallel Chains). We sort the Markov chains in descending order by their temperatures T. The next step of PTMCMC is interchanging states between adjacent Markov chains. Let  $(Z^{(T)}, \alpha^{(T)})$  denote the state of the Markov chain indexed by temperature T. Suppose we run N parallel chains with descending temperatures  $T_N, T_{N-1}, \ldots, T_2, T_1$ , where  $T_1 = 1$ . Sequentially for each  $i = N, N - 1, \ldots, 2$ , we propose an interchange of states between  $(Z^{(T_i)}, \alpha^{(T_i)})$  and  $(Z^{(T_{i-1})}, \alpha^{(T_{i-1})})$  and accept the proposal with probability

$$A_{T_{i},T_{i-1}} = \min\left\{ \left( \frac{p(X \mid Z^{(T_{i-1})})}{p(X \mid Z^{(T_{i})})} \right)^{\frac{1}{T_{i}} - \frac{1}{T_{i-1}}}, 1 \right\}.$$

# 5 Examples

### 5.1 Simulation Studies

We conduct simulation to examine the convergence of the posterior distribution of  $Z_n Z_n^T$  (under IBP mixture prior) to the true similarity matrix  $Z_n^* Z_n^{*T}$ . We consider several true similarity matrices with different sample sizes n's and explore the contraction of the posterior distribution. Hereinafter, we suppress the index n.

#### Simulations under the Sparsity Condition of $Z^*$

In this simulation, the true latent feature matrix,  $Z^* = (z_{jk}^*)_{p \times K^*}$ , is randomly generated under the sparsity condition in Definition 1 (i.e.,  $m_k \leq s$  for  $k = 1, \ldots, K^*$ , where s is relatively small compared with p). We set s = 10,  $K^* = 10$  and p = 50, 100, or 150. We use s/p to measure the sparsity (as in Definition 1).

Once  $Z^*$  is generated, the samples  $\boldsymbol{x}_1, \boldsymbol{x}_2, \cdots, \boldsymbol{x}_n$  are generated under the sampling model (Equation 2) with

$$\boldsymbol{x}_{i}^{T} \overset{i.i.d.}{\sim} N(0, Z^{*}Z^{*T} + \boldsymbol{I}_{p})$$

where  $\boldsymbol{x}_i$ 's are rows of X. For each value of p, we conduct 4 simulations, with sample sizes n = 20, 50, 80 or 100.

Given simulated data X, we use the proposed PTMCMC algorithm introduced in Section 4 to sample from the posterior distribution  $\Pi(Z \mid X)$ , setting  $K_{\max}^+$  in (4) at 10. We set the number of parallel Markov chains N = 11 with geometrically spaced temperatures. Namely, the ratio between adjacent temperatures  $\beta \triangleq T_{i+1}/T_i = 1.2$ , with  $T_1 = 1$ . We run 1,000 MCMC iterations. The chains converge quickly and mix well based on basic MCMC diagnostics.

We repeat the simulation scheme 40 times, each time generating a new data set with a new random seed and applying the PTMCMC algorithm for inference. We report two summaries in Table 1 based on the 40 simulation studies. The entries are the true values of (n, p) (first column), p/n (second column), average (across the 40 simulation studies) of the 1,000-th MCMC value of K (third column), average residual  $||ZZ^T - Z^*Z^{*T}||$  (across the 40 simulation studies) based on the 1,000-th MCMC value of Z (fourth column).

For fixed p,  $ZZ^T$  converges to  $Z^*Z^{*T}$  as sample size increases. When n = 100,  $||ZZ^T - Z^*Z^{*T}||$ is very close to 0 and K is close to the truth  $K^* = 10$ . On the other hand, for fixed n, increasing p does not make the posterior distribution of  $ZZ^T$  significantly less concentrated at the true  $Z^*Z^{*T}$ , implying that the inference is robust to high-dimensional matrix of Z as long as the true matrix  $Z^*$  is sparse. This verifies the theoretical results we have reported early on.

#### Sensitivity of Sparsity

In this part, we use simulation results to demonstrate the effect of sparsity of  $Z^*$  in the posterior convergence. We set p = 50,  $K^* = 10$  and n = 100, and use different s = 10, 15, 18, 20, 23, 25, reducing the sparsity of  $Z^*$  gradually. We generate  $Z^*$  and X the same way as in the previous simulation. We set the number of parallel Markov chains N = 11 and  $K^+_{\text{max}} = 10$ . To increase the frequency of interchange between adjacent chains, we reduce  $\beta$  to 1.15.

Table 2 reports the simulation results. As  $Z^*$  becomes less sparse, the posterior distribution of Z becomes less concentrated on  $Z^*$ , in terms of both K and  $||ZZ^T - Z^*Z^{*T}||$ . Specifically, for  $s \in \{15, 20, 25\}$ , when s increases by 5,  $||ZZ^T - Z^*Z^{*T}||$  inflates more than 10 fold.

### 5.2 Application for Proteomics

We apply the binary latent feature model to the analysis of a reverse phase protein arrays (RPPA) dataset from The Cancer Genome Atlas (TCGA, https://tcga-data.nci.nih.gov/tcga/) downloaded by TCGA Assembler 2 (Wei et al., 2017). The RPPA dataset records the levels of protein expression based on incubating a matrix of biological samples on a microarray with

(n,p)	p/n	$K_{sd}$	$\ ZZ^T - Z^*Z^{*T}\ _{sd}$
(20, 50)	2.5	$13.550_{2.385}$	$16.349_{5.315}$
(50, 50)	1	$10.700_{0.791}$	$3.444_{2.205}$
(80, 50)	0.625	$10.300_{0.564}$	$0.591_{1.117}$
(100, 50)	0.5	$10.275_{0.506}$	$0.478_{0.951}$
(20, 100)	5	$12.650_{1.718}$	$12.505_{3.029}$
(50, 100)	2	$10.750_{0.776}$	$3.495_{1.552}$
(80, 100)	1.25	$10.275_{0.506}$	$0.709_{1.315}$
(100, 100)	1	$10.250_{0.494}$	$0.343_{0.734}$
(20, 150)	7.5	$12.600_{2.073}$	$11.339_{2.618}$
(50, 150)	3	$10.675_{0.797}$	$3.387_{1.876}$
(80, 150)	1.875	$10.282_{0.456}$	$0.472_{0.884}$
(100, 150)	1.5	$10.250_{0.439}$	$0.250_{0.439}$

Table 1: Simulation results based on the sample value of K and Z from the 1,000-th MCMC iteration. Entries in normal size and in the subscript (columns 3 and 4) are the averages and standard deviations of 40 independent simulation studies.

s	s/p	$K_{sd}$	$\ ZZ^T - Z^*Z^{*T}\ _{sd}$
10	0.2	$10.225_{0.480}$	$0.200_{0.405}$
15	0.3	$10.100_{0.304}$	$0.100_{0.304}$
18	0.36	$10.225_{0.423}$	$1.212_{5.454}$
20	0.4	$10.275_{0.554}$	$1.959_{5.146}$
23	0.46	$10.850_{0.802}$	$20.192_{26.867}$
25	0.5	$11.150_{0.736}$	$24.552_{19.141}$

Table 2: The true $(n, p, K^*) = (100, 50, 10)$ . Simulation results based on the sample value of K and Z from the 1,000-th MCMC iteration. Entries in normal size and in the subscript (rows 3 and 4) are the average and standard deviations of 40 independent simulation studies.

specific antibodies that target corresponding proteins (Sheehan et al., 2005; Spurrier et al., 2008). We focus on patients categorized as 5 different cancer types, including breast cancer (BRCA), diffuse large B-cell lymphoma (DLBC), glioblastoma multiforme (GBM), clear cell kidney carcinoma (KIRC) and lung adenocarcinoma (LUAD). Data of n = 157 proteins are available. We randomly choose p = 100 patients for our analysis, with an equal number of 20 patients for each cancer type. Note that we consider proteins as experimental units and patients as objects in the data matrix with an aim to allocate latent features to patients (not proteins). This will be clear later when we report the inference results. The rows of the data matrix  $X_{n\times p}$  are standardized, with  $\sum_{j=1}^{p} x_{ij} = 0$  for  $i = 1, \ldots, n$ . Since the patients are from different cancer types, we expect the data to be highly heterogeneous and the number of common features that two patients share to be small, i.e the feature matrix is sparse.




Figure 2: The inferred binary feature matrix  $\hat{Z}$  for the TCGA RPPA dataset. The dataset consists of 100 patients, with 20 patients for each of the 5 cancer type, BRCA, DLBC, GBM, KIRC and LUAD. A shaded gray rectangle indicates the corresponding patient j possesses feature k, i.e. the corresponding matrix element  $\hat{Z}_{jk} = 1$ . The columns are in descending order of the number of objects possessing each feature. The rows are reordered for better display.

We fit the binary latent feature model under the IBP prior  $\Pi(Z \mid \alpha)$  and  $\alpha \sim \text{Gamma}(1, 1)$ . In addition, rather than fixing  $\sigma^2 = \sigma_a^2 = 1$ , we now assume inverse-Gamma distribution priors on them,  $\sigma^2 \sim \text{IG}(1,1)$  and  $\sigma_a^2 \sim \text{IG}(1,1)$ . We run 1,000 MCMC iterations, as in the simulation studies. We also repeat the MCMC algorithm 3 times with different random seeds and do not observe substantial difference across the runs. We report point estimates  $(\hat{Z}, \hat{\alpha}, \hat{\sigma}^2, \hat{\sigma}_a^2)$  according to the maximum a posteriori (MAP) estimate,

$$(\hat{Z}, \hat{\alpha}, \hat{\sigma}^2, \hat{\sigma}_a^2) = \underset{(Z, \alpha, \sigma^2, \sigma_a^2)}{\arg \max} p(Z, \alpha, \sigma^2, \sigma_a^2 \mid X)$$

Figure 2 shows the inferred binary feature matrix  $\hat{Z}$ , where a shaded gray rectangle indicates the corresponding patient j possesses feature k. For the real data analysis we do not know the true latent feature matrix and its sparsity, but can use the estimated  $\hat{Z}$  to approximate the truth. From the  $\hat{Z}$  matrix, we find that a feature is possessed by at most  $\hat{s} = 31$  patients, and therefore the sparsity of  $\hat{Z}$  is about  $\hat{s}/p = 0.31$ . If the estimated sparsity is close to the truth, according to simulation results (Section 5.1 Table 2), the posterior distribution of Z should be highly concentrated at the truth  $Z^*$ .

#### **Biological Interpretation of the Features**

We report the unique genes for the top 10 proteins that have the largest loading values  $\hat{a}_{ki}$ for the five most popular features. That is, for the top five features k possessed by the largest numbers of patients (the first five columns in Figure 2), we report the proteins with the largest  $\hat{a}_{ki}$ values. The  $\hat{a}_{ki}$  values are posterior mean from the MCMC samples, in which parameters  $a_{ki}$ 's are sampled from their full conditional distributions. This additional sampling step for  $a_{ki}$ 's is added to the proposed PTMCMC algorithm for the purpose of assessing the biological implication of the features. It is a simple Gibbs step as the full conditional distributions of  $a_{ki}$ 's are known Gaussian distributions. Table S1 in the supplement lists these genes and their feature membership. We conduct the gene set enrichment analysis (GSEA) in Subramanian et al. (2005) comparing the genes in each feature with pathways from the Kyoto Encyclopedia of Genes and Genomes (KEGG) database (Kanehisa and Goto, 2000). The GSEA analysis reports back the enriched pathways and the corresponding genes, which is listed in Table S2 in the supplement. We observe the following findings.

**Feature 1.** Among all the features, only genes in feature 1 are enriched in the cell cycle pathway. They are also enriched in the p53 signaling pathway. This indicates that feature 1 might be related to cell death and cell cycle. **Feature 2.** Feature 2 is enriched in many different

types of pathways, which may be caused by its two key gene members: NRAS:4893 (oncogene) and PTEN:5728 (tumor suppressor). These two genes play key roles in the PI3K-Akt signaling pathway and also regulate many other cancer-related pathways. **Feature 3**. Genes in feature 3 are enriched in inflammation related pathways, such as the non-alcoholic fatty liver disease, Hepatitis B, viral carcinogenesis, hematopoietic cell lineage and phagosome pathways. This means feature 3 is mostly related to inflammation. **Feature 4 and 5.** Genes in features 4 and 5 are enriched in the largest number of pathways that are similar, with the exception of the p53 pathway (enriched with feature 4 but not 5) and the Jak-STAT signaling pathway (enriched with feature 5 but not 4). This indicates that feature 4 is more related to intracellular factors like DNA damage, oxidative stress and activated oncogenes, while feature 5 is more related to extracellular factors such as cytokines and growth factors.

Depending on the possession of the first five features, the patients in each cancer type can be further divided into potential molecular subgroups. For example, most BRCA patients possess features 1, 2 or 3, which indicate that these tumors are related to cell death and cell cycle (features 1 & 2), or inflammation (feature 3) pathways; most of the GBM and KIRC patients possess features 1, 2, 3 or 4, indicating an additional subgroup of patients with tumor associated to DNA damage (feature 4). The DLBC patients are highly heterogeneous, as many of them do not possess any of the first five main features. This has been well recognized in the literature (Zhang et al., 2013). Lastly, LUAD seems to have two subgroups, possessing mostly feature 1 or 2, respectively. They correspond to cell death and cell cycle functions, which suggest that these two subgroups of cancer could be related to abnormal cell death and cell cycle regulation.

We also note that there are other informative features besides the five mentioned above. For example, feature 16 is only possessed by BRCA patients, in which the top genes include ESR1, AR, GATA3, AKT1, CASP7, ETS1, BCL2, FASN and CCNE2, all of which have been shown closely related to breast cancer (see Clatot et al. (2017); Cochrane et al. (2014); Takaku et al. (2015); Ju et al. (2007); Chaudhary et al. (2016); Furlan et al. (2014); Dawson et al. (2010); Menendez and Lupu (2017); Tormo et al. (2017)).

# 6 Conclusion and Discussion

Our main contributions in this paper are (1) reducing the requirement on the growth rate of sample size with respect to dimensionality that ensures posterior convergence of IBP mixture or pIBP mixture under proper sparsity condition, (2) proposing an efficient MCMC scheme for sampling from the model, and (3) demonstrating the practical utility of the derived properties through an analysis of an RPPA dataset. The sparsity condition is mild and interpretable, making real-case applications possible. This result guarantees the validity of using IBP mixture or pIBP mixture for posterior inference in high dimensional settings theoretically.

There are several directions along which we plan to investigate further. First, since the assumptions made on the true latent feature matrix  $Z_n^*$  are quite mild, the posterior convergence in Theorem 1 only holds when  $p_n = o(n)$ . It is of interest whether posterior convergence still holds when  $p_n$  increases faster, e.g.,  $p_n \gg n$ . As a trade-off, results with a faster-increasing  $p_n$ would likely require additional assumptions on  $Z_n^*$ , such as the Assumption 3.2 (A3) in Pati et al. (2014). It is also of interest to explore whether the contraction rate in Theorem 1 can be further improved with additional assumptions. This is closely related to the problem of minimax rate optimal estimators for  $Z_n^* Z_n^{*T}$ , or more broadly, the covariance matrix of random samples, which has been partially addressed in Pati et al. (2014).

Another potential direction for further investigation is to extend the latent feature model (1) to a more general latent factor model, in which the binary matrix Z is replaced with a real-valued factor matrix G. The binary matrix Z is then used to indicate the sparsity of G. See, *e.g.*, Knowles and Ghahramani (2011). To prove posterior convergence for such a model, Lemma 1 needs to be modified based on the factor loading matrix, such as Lemma 9.1 in Pati et al. (2014).

Throughout this paper we measure the difference between the similarity matrices by the spectral norm. Other matrix norms, such as the Frobenius norm, may be explored. Our current results focus on the posterior convergence of  $Z_n Z_n^T$  rather than  $Z_n$  itself due to the identifiability issue of  $Z_n$  arose from (2). A future direction is to investigate to what extent can  $Z_n^*$  be estimated, and a Hamming distance like measure between the feature matrices can be considered.

Finally, we are working on general hierarchical models that embed sparsity into the model construction.

# References

- Barron, A., Schervish, M. J., Wasserman, L., et al. (1999). The consistency of posterior distributions in nonparametric problems. *The Annals of Statistics*, 27(2):536–561.
- Castillo, I., van der Vaart, A., et al. (2012). Needles and straw in a haystack: Posterior concentration for possibly sparse sequences. *The Annals of Statistics*, 40(4):2069–2101.
- Chaudhary, S., Madhukrishna, B., Adhya, A., Keshari, S., and Mishra, S. (2016). Overexpression of caspase 7 is ER $\alpha$  dependent to affect proliferation and cell growth in breast cancer cells by targeting p21Cip. *Oncogenesis*, 5(4):e219.
- Chen, M., Gao, C., and Zhao, H. (2016). Posterior contraction rates of the phylogenetic Indian buffet processes. *Bayesian Analysis*, 11(2):477–497.
- Chu, W., Ghahramani, Z., Krause, R., and Wild, D. L. (2006). Identifying protein complexes in high-throughput protein interaction screens using an infinite latent feature model. In *Proceedings* of the Pacific Symposium in Biocomputing, volume 11, pages 231–242.
- Clatot, F., Augusto, L., and Di Fiore, F. (2017). ESR1 mutations in breast cancer. Aging (Albany NY), 9(1):3.
- Cochrane, D. R., Bernales, S., Jacobsen, B. M., Cittelly, D. M., Howe, E. N., DAmato, N. C., Spoelstra, N. S., Edgerton, S. M., Jean, A., Guerrero, J., et al. (2014). Role of the androgen receptor in breast cancer and preclinical analysis of enzalutamide. *Breast Cancer Research*, 16(1):R7.
- Dawson, S.-J., Makretsov, N., Blows, F., Driver, K., Provenzano, E., Le Quesne, J., Baglietto, L., Severi, G., Giles, G., McLean, C., et al. (2010). BCL2 in breast cancer: a favourable prognostic marker across molecular subtypes and independent of adjuvant therapy received. *British Journal* of Cancer, 103(5):668–675.
- Furlan, A., Vercamer, C., Bouali, F., Damour, I., Chotteau-Lelievre, A., Wernert, N., Desbiens, X., and Pourtier, A. (2014). ETS-1 controls breast cancer cell balance between invasion and growth. *International Journal of Cancer*, 135(10):2317–2328.

- Geyer, C. J. (1991). Markov chain Monte Carlo maximum likelihood. In Computing Science and Statistics, Proceedings of the 23rd Symposium on the Interface, pages 156–163. Interface Foundation of North America.
- Ghosal, S., Ghosh, J. K., Van Der Vaart, A. W., et al. (2000). Convergence rates of posterior distributions. Annals of Statistics, 28(2):500–531.
- Griffiths, T. L. and Ghahramani, Z. (2006). Infinite latent feature models and the Indian buffet process. In Advances in Neural Information Processing Systems, pages 475–482.
- Griffiths, T. L. and Ghahramani, Z. (2011). The Indian buffet process: An introduction and review. *Journal of Machine Learning Research*, 12(Apr):1185–1224.
- Ishwaran, H. and James, L. F. (2001). Gibbs sampling methods for stick-breaking priors. Journal of the American Statistical Association, 96(453):161–173.
- Ju, X., Katiyar, S., Wang, C., Liu, M., Jiao, X., Li, S., Zhou, J., Turner, J., Lisanti, M. P., Russell, R. G., et al. (2007). AKT1 governs breast cancer progression in vivo. *Proceedings of* the National Academy of Sciences, 104(18):7438–7443.
- Kanehisa, M. and Goto, S. (2000). KEGG: Kyoto encyclopedia of genes and genomes. Nucleic Acids Research, 28(1):27–30.
- Knowles, D. and Ghahramani, Z. (2011). Nonparametric bayesian sparse factor models with application to gene expression modeling. *The Annals of Applied Statistics*, pages 1534–1552.
- Menendez, J. and Lupu, R. (2017). Fatty acid synthase regulates estrogen receptor- $\alpha$  signaling in breast cancer cells. *Oncogenesis*, 6(2):e299.
- Miller, K. T., Griffiths, T. L., and Jordan, M. I. (2008). The phylogenetic Indian buffet process: A non-exchangeable nonparametric prior for latent features. In *Proceedings of the 24th Conference* in Uncertainty in Artificial Intelligence, pages 403–410.
- Pati, D., Bhattacharya, A., Pillai, N. S., Dunson, D., et al. (2014). Posterior contraction in sparse Bayesian factor models for massive covariance matrices. *The Annals of Statistics*, 42(3):1102– 1130.

- Schwartz, L. (1965). On Bayes procedures. Zeitschrift für Wahrscheinlichkeitstheorie und verwandte Gebiete, 4(1):10–26.
- Sheehan, K. M., Calvert, V. S., Kay, E. W., Lu, Y., Fishman, D., Espina, V., Aquino, J., Speer, R., Araujo, R., Mills, G. B., et al. (2005). Use of reverse phase protein microarrays and reference standard development for molecular network analysis of metastatic ovarian carcinoma. *Molecular* & Cellular Proteomics, 4(4):346–355.
- Spurrier, B., Ramalingam, S., and Nishizuka, S. (2008). Reverse-phase protein lysate microarrays for cell signaling analysis. *Nature Protocols*, 3(11):1796–1808.
- Subramanian, A., Tamayo, P., Mootha, V. K., Mukherjee, S., Ebert, B. L., Gillette, M. A., Paulovich, A., Pomeroy, S. L., Golub, T. R., Lander, E. S., et al. (2005). Gene set enrichment analysis: A knowledge-based approach for interpreting genome-wide expression profiles. *Proceedings of the National Academy of Sciences*, 102(43):15545–15550.
- Takaku, M., Grimm, S. A., and Wade, P. A. (2015). GATA3 in breast cancer: Tumor suppressor or oncogene? *Gene Expression*, 16(4):163–168.
- Tormo, E., Adam-Artigues, A., Ballester, S., Pineda, B., Zazo, S., González-Alonso, P., Albanell, J., Rovira, A., Rojo, F., Lluch, A., et al. (2017). The role of miR-26a and miR-30b in HER2+ breast cancer trastuzumab resistance and regulation of the CCNE2 gene. *Scientific Reports*, 7.
- Vershynin, R. (2012). Introduction to the non-asymptotic analysis of random matrices. In Eldar, Y. and Kutyniok, G., editors, *Compressed Sensing, Theory and Applications*, chapter 5, pages 210–268. Cambridge University Press.
- Wei, L., Jin, Z., Yang, S., Xu, Y., Zhu, Y., and Ji, Y. (2017). TCGA-assembler 2: Software pipeline for retrieval and processing of TCGA/CPTAC data. *Bioinformatics*, 34(9):1615–1617.
- West, M. (2003). Bayesian factor regression models in the "large p, small n" paradigm. In Bernardo, J. M., Bayarri, M. J., Berger, J. O., Dawid, A. P., Heckerman, D., Smith, A. F. M., and West, M., editors, *Bayesian Statistics* 7, pages 733–742. Oxford University Press.

Zhang, J., Grubor, V., Love, C. L., Banerjee, A., Richards, K. L., Mieczkowski, P. A., Dunphy, C., Choi, W., Au, W. Y., Srivastava, G., et al. (2013). Genetic heterogeneity of diffuse large b-cell lymphoma. *Proceedings of the National Academy of Sciences*, 110(4):1398–1403.

# Supplementary Materials

### S1 Derivation of the PMF of pIBP

In Step 1 of the construction of pIBP, recall

$$P_{\tilde{K}}(\tilde{Z} \mid \alpha, \mathcal{T}) = \prod_{k=1}^{\tilde{K}} \int P(\tilde{z}_k \mid \pi_k, \mathcal{T}) p(\pi_k \mid \alpha) d\pi_k.$$

Here  $P(\tilde{\boldsymbol{z}}_k \mid \pi_k, \mathcal{T})$  is defined by the universal tree structure  $\mathcal{T}$  for any  $k = 1, \ldots, \tilde{K}$  according to Miller et al. (2008).

Denote by  $\tilde{\boldsymbol{z}}_k = (z_{1k}, z_{2k}, \cdots, z_{pk})^T$ . For each k, we treat the tree as a directed graph with random variables at the interior nodes and  $z_{jk}$ 's at the leaf nodes,  $j = 1, \ldots, p$ . See Figure S1. Given  $\pi_k$ , for any variable x at the parent node (including the root node) and any variable y at the child node (including the leaf node, in which case  $y = z_{jk}$ ), if the edge between x and y has length t, then

$$P(y = 0 | x = 0, \pi_k) = \exp(-\gamma_k t),$$
  

$$P(y = 1 | x = 0, \pi_k) = 1 - \exp(-\gamma_k t),$$
  

$$P(y = 0 | x = 1, \pi_k) = 0,$$
  

$$P(y = 1 | x = 1, \pi_k) = 1,$$
  
(S1)

where  $\gamma_k = -\log(1 - \pi_k)$ . The value of the random variable at the root node is always fixed at 0. The joint distribution of all random variables on the tree (nodes and leaves) is uniquely defined by the conditional probabilities (see Figure S1). So is  $P(\tilde{z}_k \mid \pi_k, \mathcal{T})$ . Note that given  $\pi$  and  $\mathcal{T}$ , the columns of  $\tilde{Z}$  are conditionally independent, i.e.  $P_{\tilde{K}}(\tilde{Z} \mid \alpha, \mathcal{T})$  is column-exchangeable. If  $\tilde{Z}_1$ is generated by permuting columns of  $\tilde{Z}$ , then  $P_{\tilde{K}}(\tilde{Z} \mid \alpha, \mathcal{T}) = P_{\tilde{K}}(\tilde{Z} \mid \alpha, \mathcal{T})$ .

In Step 2, for  $Z \in \mathcal{Z}_p^0$  with K columns,

$$\Pi_{\tilde{K}}(Z \mid \alpha, \mathcal{T}) \triangleq \sum_{\tilde{Z} \in \tilde{Z}_{p \times \tilde{K}} : G(\tilde{Z}) = Z} P_{\tilde{K}}(\tilde{Z} \mid \alpha, \mathcal{T}) = \binom{K}{K} P_{\tilde{K}}(\tilde{Z}_* \mid \alpha, \mathcal{T}),$$

where  $\tilde{Z}_*$  is such that the first K columns of  $\tilde{Z}_*$  are exactly the same with Z and the rest  $\tilde{K} - K$  columns are all **0**. For notational simplicity we still denote  $\tilde{Z}_*$  by  $\tilde{Z}$ .

In Step 3, to obtain the pmf  $\Pi(Z \mid \alpha, \mathcal{T})$ , we take the limit  $\lim_{\tilde{K}\to\infty} \Pi_{\tilde{K}}(Z \mid \alpha, \mathcal{T})$ . We consider two cases (1)  $Z \in \mathcal{Z}_p$  and (2)  $Z = \mathbf{0}$ .

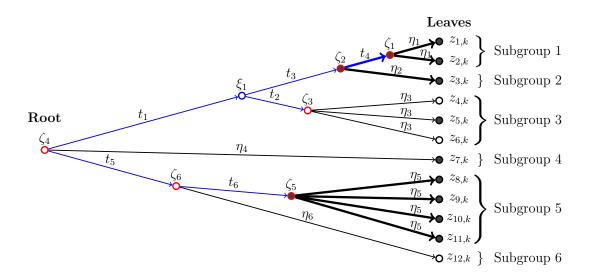


Figure S1: An example of a tree structure  $\mathcal{T}$ , which is a directed graph with random variables  $(\xi$ 's,  $\zeta$ 's and z's) at the nodes. In particular, entries of the k-th column of Z,  $z_{jk}$ 's, are at the leaves. The length of the edge between  $\zeta_4$  and  $\xi_1$  is  $t_1$ , and similarly for  $t_2$  and  $\eta_3$ . The total edge length from the root to any leaf is always equal to 1. For example,  $t_1 + t_2 + \eta_3 = 1$ . Thus  $S(\mathcal{T}) \leq p$ . Conditional probabilities (S1) imply that once the variable at a node becomes 1, all its child nodes (including leaf nodes) become 1. Solid circles represent that the variables at the corresponding positions are 1. Hollow circles denote 0's. Bold segments are drawn for the edges connecting 1's. The leaves are divided into 6 subgroups according to their common parent nodes  $\zeta_l$ 's.

We first consider  $Z \in \mathcal{Z}_p$ . Denote by  $Z = (\mathbf{z}_1, \mathbf{z}_2, \cdots, \mathbf{z}_K)$ , we have

$$\Pi_{\tilde{K}}(Z \mid \alpha, \mathcal{T}) = \frac{\tilde{K}!}{K!(\tilde{K} - K)!} P_{\tilde{K}}(\tilde{Z} \mid \alpha, \mathcal{T})$$

$$= \underbrace{\frac{\tilde{K}!}{K!(\tilde{K} - K)!} \prod_{k=1}^{K} \int P(\mathbf{z}_{k} \mid \pi_{k}, \mathcal{T}) p(\pi_{k} \mid \alpha) d\pi_{k}}_{P_{1,\tilde{K}}(\tilde{Z} \mid \alpha, \mathcal{T})} \underbrace{\prod_{k>K}^{\tilde{K}} \int P(\mathbf{0} \mid \pi_{k}, \mathcal{T}) p(\pi_{k} \mid \alpha) d\pi_{k}}_{P_{2,\tilde{K}}(\tilde{Z} \mid \alpha, \mathcal{T})} \cdot \underbrace{\prod_{k>K}^{\tilde{K}} \int P(\mathbf{0} \mid \pi_{k}, \mathcal{T}) p(\pi_{k} \mid \alpha) d\pi_{k}}_{P_{2,\tilde{K}}(\tilde{Z} \mid \alpha, \mathcal{T})} \cdot \underbrace{\prod_{k>K}^{\tilde{K}} \int P(\mathbf{0} \mid \pi_{k}, \mathcal{T}) p(\pi_{k} \mid \alpha) d\pi_{k}}_{P_{2,\tilde{K}}(\tilde{Z} \mid \alpha, \mathcal{T})} \cdot \underbrace{\prod_{k>K}^{\tilde{K}} \int P(\mathbf{0} \mid \pi_{k}, \mathcal{T}) p(\pi_{k} \mid \alpha) d\pi_{k}}_{P_{2,\tilde{K}}(\tilde{Z} \mid \alpha, \mathcal{T})} \cdot \underbrace{\prod_{k=1}^{\tilde{K}} \int P(\mathbf{0} \mid \pi_{k}, \mathcal{T}) p(\pi_{k} \mid \alpha) d\pi_{k}}_{P_{2,\tilde{K}}(\tilde{Z} \mid \alpha, \mathcal{T})} \cdot \underbrace{\prod_{k=1}^{\tilde{K}} \int P(\mathbf{0} \mid \pi_{k}, \mathcal{T}) p(\pi_{k} \mid \alpha) d\pi_{k}}_{P_{2,\tilde{K}}(\tilde{Z} \mid \alpha, \mathcal{T})} \cdot \underbrace{\prod_{k=1}^{\tilde{K}} \int P(\mathbf{0} \mid \pi_{k}, \mathcal{T}) p(\pi_{k} \mid \alpha) d\pi_{k}}_{P_{2,\tilde{K}}(\tilde{Z} \mid \alpha, \mathcal{T})} \cdot \underbrace{\prod_{k=1}^{\tilde{K}} \int P(\mathbf{0} \mid \pi_{k}, \mathcal{T}) p(\pi_{k} \mid \alpha) d\pi_{k}}_{P_{2,\tilde{K}}(\tilde{Z} \mid \alpha, \mathcal{T})} \cdot \underbrace{\prod_{k=1}^{\tilde{K}} \int P(\mathbf{0} \mid \pi_{k}, \mathcal{T}) p(\pi_{k} \mid \alpha) d\pi_{k}}_{P_{2,\tilde{K}}(\tilde{Z} \mid \alpha, \mathcal{T})} \cdot \underbrace{\prod_{k=1}^{\tilde{K}} \int P(\mathbf{0} \mid \pi_{k}, \mathcal{T}) p(\pi_{k} \mid \alpha) d\pi_{k}}_{P_{2,\tilde{K}}(\tilde{Z} \mid \alpha, \mathcal{T})} \cdot \underbrace{\prod_{k=1}^{\tilde{K}} \int P(\mathbf{0} \mid \pi_{k}, \mathcal{T}) p(\pi_{k} \mid \alpha) d\pi_{k}}_{P_{2,\tilde{K}}(\tilde{Z} \mid \alpha, \mathcal{T})} \cdot \underbrace{\prod_{k=1}^{\tilde{K}} \int P(\mathbf{0} \mid \pi_{k}, \mathcal{T}) p(\pi_{k} \mid \alpha) d\pi_{k}}_{P_{2,\tilde{K}}(\tilde{Z} \mid \alpha, \mathcal{T})} \cdot \underbrace{\prod_{k=1}^{\tilde{K}} \int P(\mathbf{0} \mid \pi_{k}, \mathcal{T}) p(\pi_{k} \mid \alpha) d\pi_{k}}_{P_{2,\tilde{K}}(\tilde{Z} \mid \alpha, \mathcal{T})} \cdot \underbrace{\prod_{k=1}^{\tilde{K}} \int P(\mathbf{0} \mid \pi_{k}, \mathcal{T}) p(\pi_{k} \mid \alpha) d\pi_{k}}_{P_{2,\tilde{K}}(\tilde{Z} \mid \alpha, \mathcal{T})} \cdot \underbrace{\prod_{k=1}^{\tilde{K}} \int P(\mathbf{0} \mid \pi_{k}, \mathcal{T}) p(\pi_{k} \mid \alpha) d\pi_{k}}_{P_{2,\tilde{K}}(\tilde{Z} \mid \alpha, \mathcal{T})} \cdot \underbrace{\prod_{k=1}^{\tilde{K}} \int P(\mathbf{0} \mid \pi_{k}, \mathcal{T}) p(\pi_{k} \mid \alpha) d\pi_{k}}_{P_{2,\tilde{K}}(\tilde{Z} \mid \alpha, \mathcal{T})} \cdot \underbrace{\prod_{k=1}^{\tilde{K}} \int P(\mathbf{0} \mid \pi_{k}, \mathcal{T}) p(\pi_{k} \mid \alpha) d\pi_{k}} \cdot \underbrace{\prod_{k=1}^{\tilde{K}} \prod_{k=1}^{\tilde{K}} \prod_{k=1}^{\tilde{K}} \prod_{k=1}^{\tilde{K} \prod_{k=1}^{\tilde{K}} \prod_{k=1}^{\tilde{K} \prod_{k=1}^{\tilde{K}$$

We consider  $P_{1,\tilde{K}}(\tilde{Z} \mid \alpha, \mathcal{T})$  and  $P_{2,\tilde{K}}(\tilde{Z} \mid \alpha, \mathcal{T})$  separately. For  $P_{1,\tilde{K}}(\tilde{Z} \mid \alpha, \mathcal{T})$ , we define

$$\lambda(\boldsymbol{z}_k, \mathcal{T}) \triangleq \lim_{\tilde{K} \to \infty} \int_0^1 P(\boldsymbol{z}_k \mid \pi_k, \mathcal{T}) \pi_k^{\frac{\alpha}{K} - 1} \mathrm{d}\pi_k = \int_0^1 P(\boldsymbol{z}_k \mid \pi_k, \mathcal{T}) \pi_k^{-1} \mathrm{d}\pi_k,$$
(S2)

where  $\lambda(\boldsymbol{z}_k, \mathcal{T}) < \infty$  for  $\boldsymbol{z}_k \neq \boldsymbol{0}$ . Thus,

$$\lim_{\tilde{K}\to\infty} P_{1,\tilde{K}}(\tilde{Z} \mid \alpha, \mathcal{T}) = \lim_{\tilde{K}\to\infty} \frac{\tilde{K}!}{K!(\tilde{K}-K)!} \cdot (\frac{\alpha}{\tilde{K}})^K \cdot \prod_{k=1}^K \int_0^1 P(\boldsymbol{z}_k \mid \pi_k, \mathcal{T}) \pi_k^{\frac{\alpha}{\tilde{K}}-1} \mathrm{d}\pi_k$$
$$= \lim_{\tilde{K}\to\infty} \frac{\tilde{K}!}{(\tilde{K}-K)!\tilde{K}^K} \cdot \frac{\alpha^K}{K!} \cdot \prod_{k=1}^K \int_0^1 P(\boldsymbol{z}_k \mid \pi_k, \mathcal{T}) \pi_k^{\frac{\alpha}{\tilde{K}}-1} \mathrm{d}\pi_k$$
$$= 1 \cdot \frac{\alpha^K}{K!} \cdot \prod_{k=1}^K \lambda(\boldsymbol{z}_k, \mathcal{T}).$$
(S3)

For  $P_{2,\tilde{K}}(\tilde{Z} \mid \alpha, \mathcal{T})$ , we need to calculate  $P(\mathbf{0} \mid \pi_k, \mathcal{T})$ . In the case that the variables at the leaves  $\mathbf{z}_k = \mathbf{0}$ , the random variables at all nodes of the tree must take value 0 (see Figure S1). Based on equations (S1), we calculate

$$P(\mathbf{0} \mid \pi_k, \mathcal{T}) = \prod_{t \in \text{edges of } \mathcal{T}} \exp(-\gamma_k t) = \exp(-\gamma_k \sum_{t \in \text{edges of } \mathcal{T}} t) = (1 - \pi_k)^{S(\mathcal{T})}$$

where  $\gamma_k = -\log(1 - \pi_k)$  and  $S(\mathcal{T})$  is defined as the total edge lengths of  $\mathcal{T}$ . Accordingly,

$$\int P(\mathbf{0} \mid \pi_k, \mathcal{T}) p(\pi_k \mid \alpha) \mathrm{d}\pi_k = \int P(\mathbf{0} \mid \pi, \mathcal{T}) p(\pi \mid \alpha) \mathrm{d}\pi = \frac{\alpha}{\tilde{K}} \int_0^1 (1 - \pi)^{S(\mathcal{T})} \pi^{\frac{\alpha}{\tilde{K}} - 1} \mathrm{d}\pi.$$

Thus

$$P_{2,\tilde{K}}(\tilde{Z} \mid \alpha, \mathcal{T}) = \left( \int P(\mathbf{0} \mid \pi, \mathcal{T}) p(\pi \mid \alpha) d\pi \right)^{\tilde{K}-K} \\ = \left( \frac{\alpha}{\tilde{K}} \int_{0}^{1} (1-\pi)^{S(\mathcal{T})} \pi^{\frac{\alpha}{K}-1} d\pi \right)^{\tilde{K}-K} \\ = \left[ \frac{\alpha}{\tilde{K}} \text{Beta}\left(\frac{\alpha}{\tilde{K}}, S(\mathcal{T}) + 1\right) \right]^{\tilde{K}-K} \\ = \left[ \frac{\Gamma(\frac{\alpha}{\tilde{K}} + 1)\Gamma(S(\mathcal{T}) + 1)}{\Gamma(\frac{\alpha}{\tilde{K}} + S(\mathcal{T}) + 1)} \right]^{\tilde{K}-K} \\ = \exp\left[ (\tilde{K} - K) \log\left(\frac{\Gamma(\frac{\alpha}{\tilde{K}} + 1)\Gamma(S(\mathcal{T}) + 1)}{\Gamma(\frac{\alpha}{\tilde{K}} + S(\mathcal{T}) + 1)} \right) \right],$$

where

$$\log(\frac{\Gamma(\frac{\alpha}{\tilde{K}}+1)\Gamma(S(\mathcal{T})+1)}{\Gamma(\frac{\alpha}{\tilde{K}}+S(\mathcal{T})+1)}) = \log(1 + \frac{\Gamma(\frac{\alpha}{\tilde{K}}+1)\Gamma(S(\mathcal{T})+1) - \Gamma(\frac{\alpha}{\tilde{K}}+S(\mathcal{T})+1)}{\Gamma(\frac{\alpha}{\tilde{K}}+S(\mathcal{T})+1)})$$
$$\sim \frac{\Gamma(\frac{\alpha}{\tilde{K}}+1)\Gamma(S(\mathcal{T})+1) - \Gamma(\frac{\alpha}{\tilde{K}}+S(\mathcal{T})+1)}{\Gamma(\frac{\alpha}{\tilde{K}}+S(\mathcal{T})+1)}$$
$$\sim \frac{\Gamma(\frac{\alpha}{\tilde{K}}+1)\Gamma(S(\mathcal{T})+1) - \Gamma(\frac{\alpha}{\tilde{K}}+S(\mathcal{T})+1)}{\Gamma(S(\mathcal{T})+1)}$$
$$= \Gamma(\frac{\alpha}{\tilde{K}}+1) - \frac{\Gamma(\frac{\alpha}{\tilde{K}}+S(\mathcal{T})+1)}{\Gamma(S(\mathcal{T})+1)}.$$

Here  $A(\tilde{K}) \sim B(\tilde{K})$  means that  $A(\tilde{K})/B(\tilde{K}) \to 1$  as  $\tilde{K} \to \infty$ . Recall that  $\psi(x) = \Gamma'(x)/\Gamma(x)$  denote the digamma function. We have

$$\Gamma(\frac{\alpha}{\tilde{K}}+1) - \frac{\Gamma(\frac{\alpha}{\tilde{K}}+S(\mathcal{T})+1)}{\Gamma(S(\mathcal{T})+1)} = -\left(\psi(S(\mathcal{T})+1) - \psi(1)\right)\frac{\alpha}{\tilde{K}} + o(\frac{1}{\tilde{K}}).$$

Finally,

$$\lim_{\tilde{K}\to\infty} P_{2,\tilde{K}}(\tilde{Z} \mid \alpha, \mathcal{T}) = \lim_{\tilde{K}\to\infty} \left( \int P(\mathbf{0} \mid \pi, \mathcal{T}) p(\pi \mid \alpha) \mathrm{d}\pi \right)^{\tilde{K}-K}$$
$$= \lim_{\tilde{K}\to\infty} \exp\left[ (\tilde{K}-K) \log\left(\frac{\Gamma(\frac{\alpha}{\tilde{K}}+1)\Gamma(S(\mathcal{T})+1)}{\Gamma(\frac{\alpha}{\tilde{K}}+S(\mathcal{T})+1)}\right) \right]$$
$$= \exp\{-\left(\psi(S(\mathcal{T})+1) - \psi(1)\right)\alpha\}.$$
(S4)

as  $\tilde{K} \to \infty$ .

Combining equations (S3) and (S4), we get

$$\Pi(Z \mid \alpha, \mathcal{T}) = \lim_{\tilde{K} \to \infty} \Pi_{\tilde{K}}(Z \mid \alpha, \mathcal{T})$$
$$= \exp\{-\left(\psi(S(\mathcal{T}) + 1) - \psi(1)\right)\alpha\}\frac{\alpha^{K}}{K!}\prod_{k=1}^{K}\lambda(\boldsymbol{z}_{k}, \mathcal{T}),$$

for  $Z \in \mathcal{Z}_p$ .

We then consider  $Z = \mathbf{0}$ , in which case  $\tilde{Z}$  is a matrix with  $\tilde{K}$  all zero columns. We have

$$\Pi_{\tilde{K}}(Z \mid \alpha, \mathcal{T}) = \prod_{k=1}^{\tilde{K}} \int P(\mathbf{0} \mid \pi_k, \mathcal{T}) p(\pi_k \mid \alpha) \mathrm{d}\pi_k$$
$$= \left( \int P(\mathbf{0} \mid \pi, \mathcal{T}) p(\pi \mid \alpha) \mathrm{d}\pi \right)^{\tilde{K}}.$$

According to equation (S4), we get

$$\Pi(Z \mid \alpha, \mathcal{T}) = \lim_{\tilde{K} \to \infty} \Pi_{\tilde{K}}(Z \mid \alpha, \mathcal{T})$$
$$= \exp\{-\left(\psi(S(\mathcal{T}) + 1) - \psi(1)\right)\alpha\},\$$

for  $Z = \mathbf{0}$ .

To summarize,

$$\Pi(Z \mid \alpha, \mathcal{T}) = \begin{cases} \exp\{-\left(\psi(S(\mathcal{T}) + 1) - \psi(1)\right)\alpha\}, & Z = \mathbf{0}; \\ \exp\{-\left(\psi(S(\mathcal{T}) + 1) - \psi(1)\right)\alpha\}\frac{\alpha^{\kappa}}{K!}\prod_{k=1}^{K}\lambda(\mathbf{z}_k, \mathcal{T}), & Z \in \mathcal{Z}_p. \end{cases}$$

## S2 Proof of Lemma 1

For the proof of Lemma 1, we first introduce some definition and notation. We say two leaf nodes belong to the same *subgroup*, if they share the same parent node. Let L denote the total number of subgroups. Denote by node<sub>l</sub> the common parent node for subgroup l,  $M_l$  the number of leaf nodes in subgroup l, and  $\eta_l$  the length between node<sub>l</sub> and any leaf node in subgroup l,  $l = 1, \ldots, L$ . We have  $p = \sum_{l=1}^{L} M_l$ . Furthermore, denote by  $m_{kl}$  the number of leaf nodes in column k that belong to subgroup l and equal to 1, i.e.  $m_{kl} = \sum_{j \in \text{subgroup } l} z_{jk}$ . We have  $\sum_{l=1}^{L} m_{kl} = m_k$ . See Figure S1 for an example.

Next, we give a preparatory lemma.

**Lemma 2.** Consider  $\lambda_k = \lambda(\mathbf{z}_k, \mathcal{T}) = \int_0^1 P(\mathbf{z}_k \mid \pi_k, \mathcal{T}) \pi_k^{-1} d\pi_k$  (see Equation (S2)). Each  $\lambda_k$  has the following lower bound

$$\lambda_k \ge \int_0^1 (1-\pi_k)^{S(\mathcal{T})-\sum_l \eta_l m_{kl}} \prod_l \left( [1-(1-\pi_k)^{\eta_l}]^{m_{kl}} \right) \pi_k^{-1} d\pi_k,$$

where  $S(\mathcal{T})$  denotes the total length of tree structure  $\mathcal{T}$  (see example in Figure 1).

Proof of Lemma 2. Let  $\Omega$  denote the event that the variables at all interior nodes of the tree take value 0. For example, in Figure S1, all interior nodes (in blue and red) should take value 0 (hollow

circle). We have

$$P(\boldsymbol{z}_{k} \mid \pi_{k}, \mathcal{T}) \geq P(\Omega \mid \pi_{k}, \mathcal{T}) \times P(\boldsymbol{z}_{k} \mid \Omega, \pi_{k}, \mathcal{T})$$
  
=  $(1 - \pi_{k})^{S(\mathcal{T}) - \sum_{l} \eta_{l} M_{l}} \times \prod_{l} \left( [1 - (1 - \pi_{k})^{\eta_{l}}]^{m_{kl}} (1 - \pi_{k})^{\eta_{l}(M_{l} - m_{kl})} \right)$   
=  $(1 - \pi_{k})^{S(\mathcal{T}) - \sum_{l} \eta_{l} m_{kl}} \prod_{l} \left( [1 - (1 - \pi_{k})^{\eta_{l}}]^{m_{kl}} \right),$ 

which implies that

$$\lambda_k \ge \int_0^1 (1 - \pi_k)^{S(\mathcal{T}) - \sum_l \eta_l m_{kl}} \prod_l \left( [1 - (1 - \pi_k)^{\eta_l}]^{m_{kl}} \right) \pi_k^{-1} \mathrm{d}\pi_k.$$

Proof of Lemma 1. For notational simplicity, we omit the index n in  $K_n^*$ ,  $p_n$ ,  $s_n$ ,  $m_{kn}$ ,  $Z_n$ ,  $Z_n^*$ , etc., in the following proof. We use  $C, C_1, C_2, \ldots, C_7$  to represent positive constants. It suffices to prove the result for pIBP, as IBP is a special case of pIBP, in which the length between each leaf node and its parent node (the root) is always 1.

We first consider  $Z^* \in \mathcal{Z}_{p \times K^*}$ , *i.e.*, none of the columns of  $Z^*$  consist of all 0's. Based on the assumption in case (2),  $\eta_l \ge \eta_0$ ,  $\forall \ 1 \le l \le L$  and  $\forall n$ . Lemma 2 implies that

$$\begin{split} \lambda_k &\geq \int_0^1 (1 - \pi_k)^{S(\mathcal{T}) - \sum_l \eta_l m_{kl}} [1 - (1 - \pi_k)^{\eta_0}]^{\sum_l m_{kl}} \pi_k^{-1} \mathrm{d}\pi_k \\ &\geq \int_0^1 (1 - \pi_k)^{S(\mathcal{T})} [1 - (1 - \pi_k)^{\eta_0}]^{m_k} \pi_k^{-1} \mathrm{d}\pi_k \quad \left( \mathrm{Let} \ u = (1 - \pi_k)^{1 - \eta_0} \right) \\ &= \int_0^1 u^{\frac{S(\mathcal{T})}{1 - \eta_0}} (1 - u)^{m_k} (1 - u^{\frac{1}{1 - \eta_0}})^{-1} \frac{1}{1 - \eta_0} u^{\frac{\eta_0}{1 - \eta_0}} \mathrm{d}u \\ &\geq \frac{1}{1 - \eta_0} \int_0^1 u^{C_1 S(\mathcal{T})} (1 - u)^{m_k} \mathrm{d}u \\ &\geq \frac{1}{1 - \eta_0} \int_0^1 u^{C_1 p} (1 - u)^{m_k} \mathrm{d}u, \end{split}$$

for some positive constant  $C_1$ , considering that  $S(\mathcal{T}) \leq p$  (see Figure S1 for an explanation).

Given 
$$m_k \leq s$$
,  $\int_0^1 u^{C_1 p} (1-u)^{m_k} du \geq \int_0^1 u^{C_1 p} (1-u)^s du$ . Thus we have  
 $\int_0^1 u^{C_1 p} (1-u)^{r_k} du \geq \int_0^1 u^{C_1 p} (1-u)^{r_k} du$ .

$$\lambda_k \ge C_2 \int_0^1 u^{C_1 p} (1-u)^s \mathrm{d}u = C_2 \operatorname{Beta}(C_1 p + 1, s+1) = C_2 \frac{\Gamma(C_1 p + 1)\Gamma(s+1)}{\Gamma(C_1 p + s + 2)}.$$

By Stirling's formula, we get

$$\lambda_k \ge C_2 \frac{\Gamma(C_1 p + 1)\Gamma(s + 1)}{\Gamma(C_1 p + s + 2)} \\ \sim C_2 \frac{\sqrt{2\pi C_1 p} \left(\frac{C_1 p}{e}\right)^{C_1 p} \sqrt{2\pi s} \left(\frac{s}{e}\right)^s}{\sqrt{2\pi (C_1 p + s + 1)} \left(\frac{C_1 p + s + 1}{e}\right)^{C_1 p + s + 1}} \\ \sim C_3 \frac{(C_1 p)^{C_1 p} s^{s + \frac{1}{2}}}{(C_1 p + s + 1)^{C_1 p + s + 1}} \\ \ge C_3 \left(\frac{C_1 p}{C_1 p + s + 1}\right)^{C_1 p} \left(\frac{1}{C_1 p + s + 1}\right)^{s + 1}$$

considering  $s/p \to 0$  and  $s \ge 1$ . Since  $s/p \to 0$ ,  $\exists C_4 > 0$  and  $n_0 \in \mathbb{N}^+$  such that  $\log\left(1 - \frac{s+1}{C_1p+s+1}\right) \ge -C_4 \frac{s+1}{C_1p+s+1}$  as  $n \ge n_0$ . So

,

$$\left(\frac{C_1p}{C_1p+s+1}\right)^{C_1p} = \exp\left(C_1p\log\left(1-\frac{s+1}{C_1p+s+1}\right)\right) \ge \exp(-C_5s)$$

Thus,

$$\lambda_k \ge C_3 \exp(-C_5 s) \left(\frac{1}{C_1 p + s + 1}\right)^{s+1} \ge \exp(-C_6 s \log(p+1)),$$

for  $n \ge n_0$ . And  $\lambda_k \ge \exp(-C_6 s \log(p+1))$  also holds for  $n < n_0$  by choosing a sufficiently large  $C_6$ .

For pIBP mixture,

$$\Pi(Z = Z^*) = \left(\psi\left(S(\mathcal{T}) + 1\right) - \psi(1) + 1\right)^{-(K^*+1)} \prod_{k=1}^{K^*} \lambda_k,$$

and for the digamma function  $\psi(\cdot)$ , we have

$$\psi(S(\mathcal{T}) + 1) - \psi(1) + 1 = \log(S(\mathcal{T})) + O(1) \le \log p + O(1).$$

Therefore,

$$\log(\psi(S(\mathcal{T})+1) - \psi(1) + 1) \le C_7 \max\{\log\log(p+1), 1\}.$$

Thus,

$$(\psi(S(\mathcal{T})+1) - \psi(1) + 1)^{-(K^*+1)} = \exp\{-(K^*+1)\log(\psi(S(\mathcal{T})+1) - \psi(1) + 1)\}$$
  
 
$$\geq \exp(-2C_7K^*\max\{\log\log(p+1), 1\}),$$

and we finally have

$$\Pi(Z = Z^*) \ge \exp(-2C_7 K^* \max\{\log\log(p+1), 1\}) \left(\exp(-C_6 s \log(p+1))\right)^{K^*} \ge \exp(-C s K^* \log(p+1)),$$
(S5)

for some positive constant C.

Next, we consider  $Z_n^* = \mathbf{0}$ . We immediately have

$$\Pi(Z_n = Z_n^*) = \left(\psi(S(\mathcal{T}) + 1) - \psi(1) + 1\right)^{-1}$$
  

$$\geq \exp(-C_7 \max\{\log\log(p+1), 1\})$$
  

$$\geq \exp(-C\log(p+1)).$$

### S3 Proof of Theorem 1

For the proof of Theorem 1, we first introduce two preparatory lemmas from the literature.

**Lemma 3** (Theorem 1 in Chen et al. 2016). Let  $\mathcal{Z}$  be a collection of binary matrices that contains  $Z^*$ . Consider a family of probability measures indexed by  $Z \in \mathcal{Z}$ , i.e.,  $\{\mu_Z : Z \in \mathcal{Z}\}$ . For any subset U of  $\mathcal{Z}$  and any testing function  $\phi$  based on X,

$$E_{Z^*}[\Pi(U \mid X)] \le E_{Z^*}(\phi) + \frac{1}{\Pi(ZZ^T = Z^*Z^{*T})} \sup_{Z \in U} E_Z(1 - \phi),$$

where  $E_Z(\cdot)$  means taking expectation in the case where  $X \sim \mu_Z$ .

**Lemma 4** (Remark 5.40.2 in Vershynin 2012). Suppose that p dimensional random variables  $\boldsymbol{x}_i^T \stackrel{i.i.d.}{\sim} N(\boldsymbol{0}, \Sigma)$  for  $i = 1, 2, \cdots, n$  and let  $\hat{\Sigma} = \sum_{i=1}^n \boldsymbol{x}_i^T \boldsymbol{x}_i / n$  denote the sample covariance matrix. Then for every  $t \geq 0$ ,

$$P_{\Sigma}(\|\hat{\Sigma} - \Sigma\| \ge \max\{\delta, \delta^2\} \|\Sigma\|) \le \exp(-Ct^2),$$

where  $\delta = C' \sqrt{\frac{p}{n}} + \frac{t}{\sqrt{n}}$  and C and C' are positive constants.

Proof of Theorem 1. Let  $\Sigma_n = Z_n Z_n^T + I_{p_n}$  and  $\Sigma_n^* = Z_n^* Z_n^{*T} + I_{p_n}$  denote the model covariance matrix and the true covariance matrix, respectively. For any  $\tilde{Z}_n^* \in \tilde{Z}_{p_n \times \tilde{K}_n^*}$  and  $Z_n^* = G(\tilde{Z}_n^*) \in \mathcal{Z}_{p_n}^0$ , we have

- 1.  $\{Z_n : \|Z_n Z_n^T \tilde{Z}_n^* \tilde{Z}_n^{*T}\| \le C\epsilon_n\} = \{Z_n : \|Z_n Z_n^T Z_n^* Z_n^{*T}\| \le C\epsilon_n\};$
- 2.  $E_{\tilde{Z}_n^*}(\cdot) = E_{Z_n^*}(\cdot)$ , considering the binary factor model where

$$\boldsymbol{x}_i^T \mid Z_n^* \overset{i.i.d}{\sim} N(\boldsymbol{0}, Z_n^* Z_n^{*T} + \boldsymbol{I}_{p_n}).$$

Based on the above two facts, it suffices to prove for  $Z_n^* \in \mathcal{Z}_{p_n}^0$ . In the following proof, C represents the positive constant in Theorem 1, and C',  $C_1, C_2, \ldots, C_{11}$  represent other positive constants.

We first consider the case that  $Z_n^* \in \mathcal{Z}_{p_n \times K_n^*}$ . That is,  $m_{kn} \ge 1$  for all  $k = 1, \ldots, K_n^*$  and  $n = 1, 2, \ldots$ . Recall Lemma 1,

$$\Pi(Z_n = Z_n^*) \ge \exp(-C_1 s_n K_n^* \log(p_n + 1)).$$
(S6)

Also, recall the assumption

$$\epsilon_n = \frac{\max\{\sqrt{p_n}, \sqrt{s_n K_n^* \log(p_n + 1)}\}}{\sqrt{n}} \|Z_n^* Z_n^{*T}\| \to 0,$$

as  $n \to \infty$ . Since  $\|\Sigma_n^*\| = \|Z_n^* Z_n^{*T} + I_{p_n}\| = \|Z_n^* Z_n^{*T}\| + 1 \le C_2 \|Z_n^* Z_n^{*T}\|$ , the following three conditions hold:

$$\epsilon'_{n} \triangleq \frac{\max\{\sqrt{p_{n}}, \sqrt{s_{n}K_{n}^{*}\log(p_{n}+1)}\}}{\sqrt{n}} \|\Sigma_{n}^{*}\| \to 0, \quad \text{as } n \to \infty;$$
(S7)

$$\frac{p_n}{n} \to 0, \quad \text{as } n \to \infty;$$
 (S8)

$$\frac{s_n K_n^* \log(p_n + 1)}{n} \to 0, \quad \text{as } n \to \infty.$$
(S9)

Condition (S7) is due to  $\epsilon'_n \leq C_2 \epsilon_n \to 0$  as  $n \to \infty$ , condition (S8) is due to  $\sqrt{p_n/n} \leq \sqrt{p_n/n} \left( \|Z^* Z^{*T}\| + 1 \right) \leq \epsilon'_n \to 0$  as  $n \to \infty$ , and condition (S9) is due to  $\sqrt{s_n K_n^* \log(p_n + 1)/n} \leq \sqrt{s_n K_n^* \log(p_n + 1)/n} \left( \|Z^* Z^{*T}\| + 1 \right) \leq \epsilon'_n \to 0$  as  $n \to \infty$ .

Since  $C_2 \epsilon_n \geq \epsilon'_n$ , we can re-write  $C \epsilon_n \geq C' \epsilon'_n$  for some positive constant  $C' \leq C/C_2$ . To show

$$E_{Z_n^*}[\Pi(\|Z_n Z_n^T - Z_n^* Z_n^{*T}\| \le C\epsilon_n \mid X)] \to 1, \quad \text{as } n \to \infty,$$

it suffices to show

$$E_{Z_n^*}[\Pi(\|Z_n Z_n^T - Z_n^* Z_n^{*T}\| \ge C\epsilon_n \mid X)] \to 0, \quad \text{as } n \to \infty,$$

or

$$E_{Z_n^*}[\Pi(\|Z_n Z_n^T - Z_n^* Z_n^{*T}\| \ge C' \epsilon'_n \mid X)] \to 0, \text{ as } n \to \infty.$$

For notational simplicity, we omit the index n in  $K_n^*$ ,  $p_n$ ,  $s_n$ ,  $m_{kn}$ ,  $Z_n$ ,  $Z_n^*$ ,  $\Sigma_n$ ,  $\Sigma_n^*$ , etc., in the following proof. Let

$$U \triangleq \{ \|ZZ^T - Z^*Z^{*T}\| \ge C'\epsilon' \} = \{ \|\Sigma - \Sigma^*\| \ge C'\epsilon' \}.$$
(S10)

Thus,

$$E_{Z^*}[\Pi(U \mid X)] = E_{Z^*}[\Pi(\|ZZ^T - Z^*Z^{*T}\| \ge C'\epsilon' \mid X)].$$

Lemma 3 implies that to show  $E_{Z^*}[\Pi(U \mid X)] \to 0$  as  $n \to \infty$ , it suffices to show  $\frac{1}{\Pi(ZZ^T = Z^*Z^{*T})} \sup_{Z \in U} E_Z(1 - \phi) \to 0$  and  $E_{Z^*}\phi \to 0$  as  $n \to \infty$ , for some testing function  $\phi$ .

Define the testing function

$$\phi = \mathbb{1}_{\{\|\hat{\Sigma} - \Sigma^*\| > \frac{C'\epsilon'}{2}\}}.$$

We first show  $\lim_{n\to\infty} \frac{1}{\Pi(ZZ^T = Z^*Z^{*T})} \sup_{Z\in U} E_Z(1-\phi) = 0$ , where  $E_Z(1-\phi) = P_{\Sigma}(\|\hat{\Sigma} - \Sigma^*\| \le \frac{C'\epsilon'}{2})$ . We consider two scenarios  $\|\Sigma\| \ge 2\|\Sigma^*\|$  and  $\|\Sigma\| < 2\|\Sigma^*\|$  separately.

For  $\|\Sigma\| \ge 2\|\Sigma^*\|$ ,

$$P_{\Sigma}(\|\hat{\Sigma} - \Sigma^*\| \le \frac{C'\epsilon'}{2}) \le P_{\Sigma}(\|\hat{\Sigma} - \Sigma\| \ge \|\Sigma\| - \|\Sigma^*\| - \frac{C'\epsilon'}{2})$$

$$= P_{\Sigma}\left(\frac{\|\hat{\Sigma} - \Sigma\|}{\|\Sigma\|} \ge 1 - \frac{\|\Sigma^*\|}{\|\Sigma\|} - \frac{C'\epsilon'}{2\|\Sigma\|}\right)$$

$$\le P_{\Sigma}\left(\frac{\|\hat{\Sigma} - \Sigma\|}{\|\Sigma\|} \ge \frac{1}{2} - \frac{C'\epsilon'}{2\|\Sigma\|}\right)$$

$$\le P_{\Sigma}\left(\frac{\|\hat{\Sigma} - \Sigma\|}{\|\Sigma\|} \ge \frac{1}{2} - \frac{C'\epsilon'}{4\|\Sigma^*\|}\right)$$

$$\le P_{\Sigma}\left(\frac{\|\hat{\Sigma} - \Sigma\|}{\|\Sigma\|} \ge \frac{1}{2} - \frac{C'\epsilon'}{4}\right).$$

Since  $\epsilon' \to 0$  as  $n \to \infty$ , for sufficiently large n, we have

$$P_{\Sigma}\left(\frac{\|\hat{\Sigma}-\Sigma\|}{\|\Sigma\|} \ge \frac{1}{2} - \frac{C'\epsilon'}{4}\right) \le P_{\Sigma}\left(\frac{\|\hat{\Sigma}-\Sigma\|}{\|\Sigma\|} \ge \frac{1}{4}\right).$$

Applying Lemma 4 with  $t = \sqrt{n}/5$ . Since  $p/n \to 0$  as  $n \to \infty$ ,  $\delta = C_3 \sqrt{\frac{p}{n}} + \frac{t}{\sqrt{n}} \leq \frac{1}{4}$  for sufficiently large n. Thus

$$P_{\Sigma}\left(\frac{\|\hat{\Sigma}-\Sigma\|}{\|\Sigma\|} \ge \frac{1}{4}\right) \le P_{\Sigma}\left(\frac{\|\hat{\Sigma}-\Sigma\|}{\|\Sigma\|} \ge \max\{\delta,\delta^2\}\right) \le \exp(-C_4 n)$$

Applying Lemma 1 (S6) and since  $[sK^*\log(p+1)]/n \to 0$  as  $n \to \infty$ ,

$$\frac{1}{\Pi(ZZ^T = Z^*Z^{*T})} \sup_{\|\Sigma\| \ge 2\|\Sigma^*\|} P_{\Sigma}(\|\hat{\Sigma} - \Sigma^*\| \le \frac{C'\epsilon'}{2}) \le \frac{\exp(-C_4n)}{\exp(-C_1sK^*\log(p+1))} \to 0,$$

as  $n \to \infty$ .

Next, we consider  $\|\Sigma\| \le 2\|\Sigma^*\|$ . Applying Lemma 4 with  $t = C_5\sqrt{sK^*\log(p+1)}$ ,

$$P_{\Sigma}(\|\hat{\Sigma} - \Sigma\| \ge 2\max\{\delta, \delta^2\} \|\Sigma^*\|) \le P_{\Sigma}(\|\hat{\Sigma} - \Sigma\| \ge \max\{\delta, \delta^2\} \|\Sigma\|)$$
$$\le \exp(-C_6 C_5^2 s K^* \log(p+1)),$$

where  $\delta = C_7 \sqrt{\frac{p}{n}} + C_5 \sqrt{\frac{sK^* \log(p+1)}{n}}$ . Again, according to Lemma 1 (S6),

$$\begin{aligned} \frac{1}{\Pi(ZZ^T = Z^*Z^{*T})} \sup_{\|\Sigma\| \le 2\|\Sigma^*\|} P_{\Sigma}(\|\hat{\Sigma} - \Sigma\| \ge 2\max\{\delta, \delta^2\}\|\Sigma^*\|) \le \\ \frac{\exp(-C_6C_5^2 sK^*\log(p+1))}{\exp(-C_1 sK^*\log(p+1))} \to 0, \end{aligned}$$

for a sufficiently large  $C_5 > 0$ . Due to conditions (S8) and (S9),  $\delta \to 0$  as  $n \to \infty$ . Thus, for sufficiently large n,

$$\max\{\delta, \delta^2\} = \delta \le \frac{C_8}{2} \cdot \frac{\max\{\sqrt{p}, \sqrt{sK^* \log(p+1)}\}}{\sqrt{n}},$$

for some positive constant  $C_8$ , which implies

$$\frac{1}{\Pi(ZZ^T = Z^*Z^{*T})} \sup_{\|\Sigma\| \le 2\|\Sigma^*\|} P_{\Sigma} \Big( \|\hat{\Sigma} - \Sigma\| \ge C_8 \frac{\max\{\sqrt{p}, \sqrt{sK^*\log(p+1)}\}}{\sqrt{n}} \|\Sigma^*\| \Big) = \frac{1}{\Pi(ZZ^T = Z^*Z^{*T})} \sup_{\|\Sigma\| \le 2\|\Sigma^*\|} P_{\Sigma} \Big( \|\hat{\Sigma} - \Sigma\| \ge C_8 \epsilon' \Big) \to 0,$$

as  $n \to \infty$ . Recall that  $\phi$  is the indicator function  $\mathbb{1}_{\{\|\hat{\Sigma}-\Sigma^*\|>\frac{C'\epsilon'}{2}\}}$  and  $U = \{\|\Sigma-\Sigma^*\|\geq C'\epsilon'\}$  as

in (S10). By choosing  $C' \geq 2C_8$ , we have

$$\frac{1}{\Pi(ZZ^{T} = Z^{*}Z^{*T})} \sup_{Z \in U, \|\Sigma\| \le 2\|\Sigma^{*}\|} E_{Z}(1 - \phi)$$

$$= \frac{1}{\Pi(ZZ^{T} = Z^{*}Z^{*T})} \sup_{Z \in U, \|\Sigma\| \le 2\|\Sigma^{*}\|} P_{\Sigma} \left( \|\hat{\Sigma} - \Sigma^{*}\| \le \frac{C'\epsilon'}{2} \right)$$

$$\leq \frac{1}{\Pi(ZZ^{T} = Z^{*}Z^{*T})} \sup_{\|\Sigma\| \le 2\|\Sigma^{*}\|} P_{\Sigma} \left( \|\hat{\Sigma} - \Sigma\| \ge \frac{C'\epsilon'}{2} \right)$$

$$\leq \frac{1}{\Pi(ZZ^{T} = Z^{*}Z^{*T})} \sup_{\|\Sigma\| \le 2\|\Sigma^{*}\|} P_{\Sigma} \left( \|\hat{\Sigma} - \Sigma\| \ge C_{8}\epsilon' \right) \to 0,$$

as  $n \to \infty$ .

Combining the results for  $\|\Sigma\| \ge 2\|\Sigma^*\|$  and  $\|\Sigma\| \le 2\|\Sigma^*\|$ , we have proved

$$\frac{1}{\Pi(ZZ^T = Z^*Z^{*T})} \sup_{Z \in U} E_Z(1 - \phi) \to 0,$$
(S11)

as  $n \to \infty$ , for  $C' \ge 2C_8$ .

Next, it remains to show  $\lim_{n \to \infty} E_{Z^*} \phi = 0.$ 

Applying Lemma 4 with  $t = \sqrt{p}$  and  $\delta = C_9 \sqrt{\frac{p}{n}} + \frac{t}{\sqrt{n}} = C_{10} \sqrt{\frac{p}{n}}$ . Due to condition (S8),  $\delta \to 0$  as  $n \to \infty$ . Thus, max $\{\delta, \delta^2\} = \delta = C_{10} \sqrt{\frac{p}{n}}$  for sufficiently large n and

$$P_{\Sigma^*}\left(\|\hat{\Sigma} - \Sigma^*\| \ge C_{10}\sqrt{\frac{p}{n}}\|\Sigma^*\|\right) = P_{\Sigma^*}(\|\hat{\Sigma} - \Sigma^*\| \ge \max\{\delta, \delta^2\}\|\Sigma^*\|) \le \exp(-C_{11}p) \to 0,$$

as  $n \to \infty$ .

Since  $\epsilon' = \frac{\max\{\sqrt{p}, \sqrt{sK^* \log(p+1)}\}}{\sqrt{n}} \|\Sigma^*\| \ge \sqrt{\frac{p}{n}} \|\Sigma^*\|$ , we have

$$E_{Z^*}\phi = P_{\Sigma^*}\left(\|\hat{\Sigma} - \Sigma^*\| > \frac{C'\epsilon'}{2}\right) \le P_{\Sigma^*}\left(\|\hat{\Sigma} - \Sigma^*\| \ge C_{10}\sqrt{\frac{p}{n}}\|\Sigma^*\|\right) \to 0 \tag{S12}$$

as  $n \to \infty$ , for  $C' \ge 2C_{10}$ .

Combining results in (S11) and (S12), by Lemma 3, we have

$$E_{Z^*}[\Pi(||ZZ^T - Z^*Z^{*T}|| \ge C'\epsilon' | X)] \to 0, \text{ as } n \to \infty,$$

for  $C' \ge 2 \max\{C_8, C_{10}\}$ . By choosing  $C \ge C'C_2$  we have

$$E_{Z^*}[\Pi(\|ZZ^T - Z^*Z^{*T}\| \ge C\epsilon \mid X)] \to 0, \quad \text{as } n \to \infty.$$

The proof for  $Z^* \in \mathcal{Z}_{p \times K^*}$  is now complete.

Next, we consider  $Z^* = \mathbf{0}$ , in which situation  $\epsilon = \frac{\max\{\sqrt{p}, \sqrt{\log(p+1)}\}}{\sqrt{n}}$ . Lemma 1 ensures that

$$\Pi(Z = Z^*) \ge \exp(-C\log(p+1)).$$

Similar to the proof for  $Z^* \in \mathcal{Z}_{p \times K^*}$ , if  $\epsilon \to 0$  as  $n \to \infty$ , then

$$E_{Z^*}\left[\Pi\left(\|ZZ^T - Z^*Z^{*T}\| \le C\epsilon \mid X\right)\right] \to 1,$$

as  $n \to \infty$  for some positive constant C. The proof is now complete.

## S4 Proof of Corollary 1

Proof of Corollary 1. For notational simplicity, we omit the index n. Let  $Z^* = (\boldsymbol{z}_1, \boldsymbol{z}_2, \cdots, \boldsymbol{z}_p)^T$ , then  $Z^*Z^{*T} = (\boldsymbol{z}_a^T \boldsymbol{z}_b)_{p \times p}$ . We have

$$\|Z^*Z^{*T}\| \leq \sup_{1\leq a\leq p} \Big(\sum_{b=1}^p \boldsymbol{z}_a^T \boldsymbol{z}_b\Big).$$

For each a,  $\sum_{b=1}^{p} \boldsymbol{z}_{a}^{T} \boldsymbol{z}_{b}$  represents the total number of features shared by object a and all the other objects. If  $\boldsymbol{z}_{a}$  has at most q non-zero entries and each column of  $Z^{*}$  has at most s non-zero entries, then

$$\sum_{b=1}^{p} \boldsymbol{z}_{a}^{T} \boldsymbol{z}_{b} \leq sq,$$

for every a, which implies that

$$\|Z^*Z^{*T}\| \le sq,$$

Since  $s, q \ge 1$ , we immediately have

$$\epsilon = \frac{\max\{\sqrt{p}, \sqrt{sK^*\log(p+1)}\}}{\sqrt{n}} \max\{1, \|Z^*Z^{*T}\|\} \le \tilde{\epsilon} = \frac{\max\{\sqrt{p}, \sqrt{sK^*\log(p+1)}\}}{\sqrt{n}} sq.$$

Thus,  $\tilde{\epsilon} \to 0$  implies  $\epsilon \to 0$  (as  $n \to \infty$ ). According to Theorem 1, we have  $E_{Z^*}[\Pi(||ZZ^T - Z^*Z^{*T}|| \le C\epsilon \mid X)] \to 1$ . Therefore

$$E_{Z^*}[\Pi(\|ZZ^T - Z^*Z^{*T}\| \ge C\tilde{\epsilon} \mid X)] \le E_{Z^*}[\Pi(\|ZZ^T - Z^*Z^{*T}\| \ge C\epsilon \mid X)] \to 0,$$

as  $n \to \infty$ , i.e.  $E_{Z^*}[\Pi(||ZZ^T - Z^*Z^{*T}|| \le C\tilde{\epsilon} \mid X)] \to 1$ , meaning that  $\tilde{\epsilon}$  is the posterior contraction rate given  $\tilde{\epsilon} \to 0$  as  $n \to 0$ . Specifically,

- 1. if there is no contraint on the total number of active features in each row, then we set  $q = K^*$ , meaning that  $\tilde{\epsilon} = \frac{\max\{\sqrt{p}, \sqrt{sK^* \log(p+1)}\}}{\sqrt{n}} sK^*$  is a valid posterior contraction rate given  $\tilde{\epsilon} \to 0$ as  $n \to \infty$ ;
- 2. if q is bounded or fixed, then  $\tilde{\epsilon} = \frac{\max\{\sqrt{p}, \sqrt{sK^* \log(p+1)}\}}{\sqrt{n}}s$  is a valid posterior contraction rate given  $\tilde{\epsilon} \to 0$  as  $n \to \infty$ .

## S5 Supplementary Tables

Gene	1	2	3	4	5	Count
TSC2:7249	$\checkmark$			$\checkmark$		2
DIRAS3:9077		$\checkmark$	$\checkmark$			2
BAX:581			$\checkmark$	$\checkmark$		2
GSK3A:2931			$\checkmark$		$\checkmark$	2
AKT1:207				$\checkmark$	$\checkmark$	2
ABL1:25	$\checkmark$					1
ARAF:369	$\checkmark$					1
BID:637	$\checkmark$					1
CASP7:840	$\checkmark$					1
DIABLO:56616	$\checkmark$					1
EEF2K:29904	$\checkmark$					1
EIF4EBP1:1978	$\checkmark$					1
RB1:5925	$\checkmark$					1
RPS6KB1:6198	$\checkmark$					1
JAK2:3717		$\checkmark$				1
MYH9:4627		$\checkmark$				1
NRAS:4893		$\checkmark$				1
PREX1:57580		$\checkmark$				1
PTEN:5728		$\checkmark$				1
SRSF1:6426		$\checkmark$				1
STAT3:6774		$\checkmark$				1
STAT5A:6776		$\checkmark$				1
STMN1:3925		$\checkmark$				1
ANXA7:310			$\checkmark$			1
COPS5:10987			$\checkmark$			1

Table S1: Genes (gene symbol:entrez id) associated with the top 10 proteins with the largest loadings for the 5 most popular features. A  $\checkmark$  means the gene is included in the feature.

	$\checkmark$			1
	$\checkmark$			1
		$\checkmark$		1
			$\checkmark$	1

Group	Pathways	1	2	3	4	5	Count
Cancer	Pathways in	ABL1:25,	NRAS:4893,	ITGA2:3673,	AKT1:207,	AKT1:207,	5
	cancer	ARAF:369,	PTEN:5728,	BAX:581	NFKB1:4790,	MAPK1:5594,	
		RB1:5925,	STAT3:6774,		PRKCA:5578,	MAP2K1:5604,	
		BID:637	STAT5A:6776		MAPK9:5601,	BCL2:596	
					BAX:581		
PI3K	PI3K-Akt	EIF4EBP1:1978,	JAK2:3717,	ITGA2:3673,	AKT1:207,	BCL2L11:10018,	5
	signaling	RPS6KB1:6198,	NRAS:4893,	YWHAB:7529	NFKB1:4790,	AKT1:207,	
	pathway	TSC2:7249	PTEN:5728		PRKCA:5578,	MAPK1:5594,	
					TSC2:7249	MAP2K1:5604,	
						BCL2:596	
Cancer	Prostate	ARAF:369,	NRAS:4893,	_	AKT1:207,	AKT1:207,	4
	cancer	RB1:5925	PTEN:5728		NFKB1:4790	MAPK1:5594,	
						MAP2K1:5604,	
						BCL2:596	
Cancer	Chronic	ABL1:25,	NRAS:4893,	_	AKT1:207,	AKT1:207,	4
	myeloid	ARAF:369,	STAT5A:6776		NFKB1:4790	MAPK1:5594,	
	leukemia	RB1:5925				MAP2K1:5604	
Cancer	Glioma	ARAF:369,	NRAS:4893,	_	AKT1:207,	AKT1:207,	4
		RB1:5925	PTEN:5728		PRKCA:5578	MAPK1:5594,	
						MAP2K1:5604	

Table S2: Pathways that the top genes of the first 5 features are enriched in. Each cell shows the genes (gene symbol:entrez id) of each feature that are enriched in the corresponding pathway.

Cancer	Non-small	ARAF:369,	NRAS:4893,	_	AKT1:207,	AKT1:207,	4
	cell lung	RB1:5925	STAT3:6774,		PRKCA:5578	MAPK1:5594,	
	cancer		STAT5A:6776			MAP2K1:5604	
Cancer	Acute	EIF4EBP1:1978,	NRAS:4893,	_	AKT1:207,	AKT1:207,	4
	myeloid	ARAF:369,	STAT3:6774,		NFKB1:4790	MAPK1:5594,	
	leukemia	RPS6KB1:6198	STAT5A:6776			MAP2K1:5604	
PI3K	mTOR	EIF4EBP1:1978,	NRAS:4893,	_	AKT1:207,	AKT1:207,	4
	signaling	RPS6KB1:6198,	PTEN:5728		PRKCA:5578,	MAPK1:5594,	
	pathway	TSC2:7249			TSC2:7249	MAP2K1:5604	
PI3K	ErbB	EIF4EBP1:1978,	NRAS:4893,	_	AKT1:207,	AKT1:207,	4
	signaling	ABL1:25,	STAT5A:6776		PRKCA:5578,	MAPK1:5594,	
	pathway	ARAF:369,			MAPK9:5601	MAP2K1:5604	
		RPS6KB1:6198					
_	Non-alcoholic	BID:637,	_	GSK3A:2931,	AKT1:207,	BCL2L11:10018,	4
	fatty liver	CASP7:840		BAX:581	NFKB1:4790,	AKT1:207,	
	disease				MAPK9:5601,	GSK3A:2931	
	(NAFLD)				BAX:581		
_	Regulation of	RPS6KB1:6198,	NRAS:4893,	_	AKT1:207,	AKT1:207,	4
	autophagy	TSC2:7249	PTEN:5728		MAPK9:5601,	MAPK1:5594,	
					TSC2:7249	MAP2K1:5604,	
						BCL2:596	

_	Proteoglycans	ARAF:369,	NRAS:4893,	_	AKT1:207,	AKT1:207,	4
	in cancer	RPS6KB1:6198	STAT3:6774		PRKCA:5578	MAPK1:5594,	
						MAP2K1:5604	
_	Hepatitis B	_	NRAS:4893,	BAX:581,	AKT1:207,	AKT1:207,	4
			PTEN:5728,	YWHAB:7529	NFKB1:4790,	MAPK1:5594,	
			STAT3:6774,		PRKCA:5578,	MAP2K1:5604,	
			STAT5A:6776		MAPK9:5601,	BCL2:596	
					BAX:581		
Cancer	Melanoma	ARAF:369,	NRAS:4893,	_	_	AKT1:207,	3
		RB1:5925	PTEN:5728			MAPK1:5594,	
						MAP2K1:5604	
Cancer	Pancreatic	ARAF:369,	_	_	AKT1:207,	AKT1:207,	3
	cancer	RB1:5925			NFKB1:4790,	MAPK1:5594,	
					MAPK9:5601	MAP2K1:5604	
PI3K	Insulin	EIF4EBP1:1978,	—	_	AKT1:207,	AKT1:207,	3
	signaling	ARAF:369,			MAPK9:5601,	MAPK1:5594,	
	pathway	RPS6KB1:6198,			TSC2:7249	MAP2K1:5604	
		TSC2:7249					
PI3K	Apoptosis	DIABLO:56616,	_	_	AKT1:207,	BCL2L11:10018,	3
		BID:637,			NFKB1:4790,	AKT1:207,	
		CASP7:840			MAPK9:5601,	MAPK1:5594,	
					BAX:581	MAP2K1:5604,	
						BCL2:596	

DIGU	<u> </u>						-
PI3K	Chemokine	—	JAK2:3717,	—	AKT1:207,	AKT1:207,	3
	signaling		NRAS:4893,		NFKB1:4790	GSK3A:2931,	
	pathway		PREX1:57580,			MAPK1:5594,	
			STAT3:6774			MAP2K1:5604	
PI3K	FoxO	_	NRAS:4893,	_	AKT1:207,	BCL2L11:10018,	3
	signaling		PTEN:5728,		MAPK9:5601	AKT1:207,	
	pathway		STAT3:6774			MAPK1:5594,	
						MAP2K1:5604	
PI3K	MAPK	_	STMN1:3925,	_	AKT1:207,	AKT1:207,	3
	signaling		NRAS:4893		NFKB1:4790,	MAPK1:5594,	
	pathway				PRKCA:5578,	MAP2K1:5604	
					MAPK9:5601		
_	HIF-1	EIF4EBP1:1978,	_	_	AKT1:207,	AKT1:207,	3
	signaling	RPS6KB1:6198			NFKB1:4790,	MAPK1:5594,	
	pathway				PRKCA:5578	MAP2K1:5604,	
						BCL2:596	
_	Choline	EIF4EBP1:1978,	_	_	AKT1:207,	AKT1:207,	3
	metabolism	RPS6KB1:6198,			PRKCA:5578,	MAPK1:5594,	
	in cancer	TSC2:7249			MAPK9:5601,	MAP2K1:5604	
					TSC2:7249		
_	Viral carcino-	_	NRAS:4893,	BAX:581,	NFKB1:4790,	_	3
	genesis		STAT3:6774,	YWHAB:7529	BAX:581		
			STAT5A:6776				

_	Cholinergic	_	JAK2:3717,	_	AKT1:207,	AKT1:207,	3
	synapse		NRAS:4893		PRKCA:5578	MAPK1:5594,	
						MAP2K1:5604,	
						BCL2:596	
_	Prolactin	_	JAK2:3717,		AKT1:207,	AKT1:207,	3
	signaling		NRAS:4893,		NFKB1:4790,	MAPK1:5594,	
	pathway		STAT3:6774,		MAPK9:5601	MAP2K1:5604	
			STAT5A:6776				
_	Toxoplas-	_	JAK2:3717,		AKT1:207,	AKT1:207,	3
	mosis		STAT3:6774		NFKB1:4790,	MAPK1:5594,	
					MAPK9:5601	BCL2:596	
_	Sphingolipid	_	NRAS:4893,	_	AKT1:207,	AKT1:207,	3
	signaling		PTEN:5728		NFKB1:4790,	MAPK1:5594,	
	pathway				PRKCA:5578,	MAP2K1:5604,	
					MAPK9:5601,	BCL2:596	
					BAX:581		
_	MicroRNAs	_	STMN1:3925,	_	NFKB1:4790,	BCL2L11:10018,	3
	in cancer		NRAS:4893,		PRKCA:5578	MAPK1:5594,	
			PTEN:5728,			MAP2K1:5604,	
			STAT3:6774			BCL2:596	
_	Hepatitis C		NRAS:4893,		AKT1:207,	AKT1:207,	3
			STAT3:6774		NFKB1:4790,	MAPK1:5594	
					MAPK9:5601		

Cancer	Bladder	ARAF:369,	-	_	-	MAPK1:5594,	2
	cancer	RB1:5925				MAP2K1:5604	
Cancer	Endometrial	_	NRAS:4893,	_	_	AKT1:207,	2
	cancer		PTEN:5728			MAPK1:5594,	
						MAP2K1:5604	
Cancer	Colorectal	_	_	_	AKT1:207,	AKT1:207,	2
	cancer				MAPK9:5601,	MAPK1:5594,	
					BAX:581	MAP2K1:5604,	
						BCL2:596	
Cancer	Small cell	_	_	_	AKT1:207,	AKT1:207,	2
	lung cancer				NFKB1:4790	BCL2:596	
PI3K	p53 signaling	BID:637,	_	_	BAX:581,	_	2
	pathway	TSC2:7249			TSC2:7249		
PI3K	Jak-STAT	_	JAK2:3717,	_	_	AKT1:207,	2
	signaling		STAT3:6774,			BCL2:596	
	pathway		STAT5A:6776				
PI3K	Focal	_	_	_	AKT1:207,	AKT1:207,	2
	adhesion				PRKCA:5578,	MAPK1:5594,	
					MAPK9:5601	MAP2K1:5604,	
						BCL2:596	

PI3K	B cell	_	_	_	AKT1:207,	AKT1:207,	2
	receptor				NFKB1:4790	MAPK1:5594,	
	signaling					MAP2K1:5604	
	pathway						
PI3K	Toll-like	_	_	_	AKT1:207,	AKT1:207,	2
	receptor				NFKB1:4790,	MAPK1:5594,	
	signaling				MAPK9:5601	MAP2K1:5604	
	pathway						
PI3K	VEGF	_	_	_	AKT1:207,	AKT1:207,	2
	signaling				PRKCA:5578	MAPK1:5594,	
	pathway					MAP2K1:5604	
_	AMPK	EIF4EBP1:1978,	—	_	AKT1:207,	_	2
	signaling	EEF2K:29904,			TSC2:7249		
	pathway	RPS6KB1:6198,					
		TSC2:7249					
_	Natural killer	ARAF:369,	_	_	_	MAPK1:5594,	2
	cell mediated	BID:637				MAP2K1:5604	
	cytotoxicity						
-	HTLV-I	-	NRAS:4893,	_	AKT1:207,	_	2
	infection		STAT5A:6776		NFKB1:4790,		
					BAX:581		

	Measles		JAK2:3717,		AKT1:207,		2
	Wieasies	_					2
			STAT3:6774,		NFKB1:4790		
			STAT5A:6776				
_	Herpes	-	JAK2:3717,	_	NFKB1:4790,	-	2
	simplex		SRSF1:6426		MAPK9:5601		
	infection						
_	Adipocytokine	_	JAK2:3717,	_	AKT1:207,	_	2
	signaling		STAT3:6774		NFKB1:4790,		
	pathway				MAPK9:5601		
_	Signaling	_	JAK2:3717,	_	_	AKT1:207,	2
	pathways		NRAS:4893,			MAPK1:5594,	
	regulating		STAT3:6774			MAP2K1:5604	
	pluripotency						
	of stem cells						
_	Regulation of	_	MYH9:4627,	_	_	MAPK1:5594,	2
	actin		NRAS:4893			MAP2K1:5604	
	cytoskeleton						
_	Central	_	NRAS:4893,	_	-	AKT1:207,	2
	carbon		PTEN:5728			MAPK1:5594,	
	metabolism					MAP2K1:5604	
	in cancer						

		1	1		1	1	
_	Epstein-Barr	_	_	_	AKT1:207,	AKT1:207,	2
	virus				NFKB1:4790,	BCL2:596	
	infection				MAPK9:5601		
_	TNF	_	_	_	AKT1:207,	AKT1:207,	2
	signaling				NFKB1:4790,	MAPK1:5594,	
	pathway				MAPK9:5601	MAP2K1:5604	
_	Tuberculosis	_	_	_	AKT1:207,	AKT1:207,	2
					NFKB1:4790,	MAPK1:5594,	
					MAPK9:5601,	BCL2:596	
					BAX:581		
_	Neurotrophin	_	_	_	AKT1:207,	AKT1:207,	2
	signaling				NFKB1:4790,	MAPK1:5594,	
	pathway				MAPK9:5601,	MAP2K1:5604,	
					BAX:581	BCL2:596	
	Ras signaling	_	_	_	AKT1:207,	AKT1:207,	2
	pathway				NFKB1:4790,	MAPK1:5594,	
					PRKCA:5578,	MAP2K1:5604	
					MAPK9:5601		
_	Adrenergic	_	-	_	AKT1:207,	AKT1:207,	2
	signaling in				PRKCA:5578	MAPK1:5594,	
	cardiomy-					BCL2:596	
	ocytes						
	1	1			1	1	1

_	Thyroid	—	—	—	AKT1:207,	AKT1:207,	2
	hormone				PRKCA:5578,	MAPK1:5594,	
	signaling				TSC2:7249	MAP2K1:5604	
	pathway						
_	Progesterone-	_	_		AKT1:207,	AKT1:207,	2
	mediated				MAPK9:5601	MAPK1:5594,	
	oocyte					MAP2K1:5604	
	maturation						
_	Chagas	_	_	_	AKT1:207,	AKT1:207,	2
	disease				NFKB1:4790,	MAPK1:5594	
	(American				MAPK9:5601		
	trypanosomi-						
	asis)						
_	Osteoclast	_	_	_	AKT1:207,	AKT1:207,	2
	differentia-				NFKB1:4790,	MAPK1:5594,	
	tion				MAPK9:5601	MAP2K1:5604	
_	T cell	_	_	_	AKT1:207,	AKT1:207,	2
	receptor				NFKB1:4790,	MAPK1:5594,	
	signaling				MAPK9:5601	MAP2K1:5604	
	pathway						
_	cAMP	_	_	_	AKT1:207,	AKT1:207,	2
	signaling				NFKB1:4790,	MAPK1:5594,	
	pathway				MAPK9:5601	MAP2K1:5604	

_	Influenza A	—	—	_	AKT1:207,	AKT1:207,	2
					NFKB1:4790,	MAPK1:5594,	
					PRKCA:5578,	MAP2K1:5604	
					MAPK9:5601		
_	Fc gamma	—	—	_	AKT1:207,	AKT1:207,	2
	R-mediated				PRKCA:5578	MAPK1:5594,	
	phagocytosis					MAP2K1:5604	
_	Rap1	_	_	_	AKT1:207,	AKT1:207,	2
	signaling				PRKCA:5578	MAPK1:5594,	
	pathway					MAP2K1:5604	
_	Dopaminergic	_	_	_	AKT1:207,	AKT1:207,	2
	synapse				PRKCA:5578,	GSK3A:2931	
					MAPK9:5601		
_	Fc epsilon RI	_	_	_	AKT1:207,	AKT1:207,	2
	signaling				PRKCA:5578,	MAPK1:5594,	
	pathway				MAPK9:5601	MAP2K1:5604	
_	NOD-like	_	_	_	NFKB1:4790,	MAPK1:5594,	2
	receptor				MAPK9:5601	BCL2:596	
	signaling						
	pathway						
_	GnRH	_	_	_	PRKCA:5578,	MAPK1:5594,	2
	signaling				MAPK9:5601	MAP2K1:5604	
	pathway						

Cancer	Renal cell	_	_	_	_	AKT1:207,	1
	carcinoma					MAPK1:5594,	
						MAP2K1:5604	
Cancer	Thyroid	_	_	_	_	MAPK1:5594,	1
	cancer					MAP2K1:5604	
PI3K	Cell cycle	ABL1:25,	_	_	_	_	1
		RB1:5925					
_	Viral	ABL1:25,	_	_	_	_	1
	myocarditis	BID:637					
_	Alzheimer's	BID:637,	_	_	_	_	1
	disease	CASP7:840					
_	Hematopoietic	_	_	ITGA2:3673,	_	_	1
	cell lineage			TFRC:7037			
_	Phagosome	—	_	ITGA2:3673,	_	_	1
				TFRC:7037			
_	Protein	—	_	_	MAPK9:5601,	_	1
	processing in				BAX:581		
	endoplasmic						
	reticulum						

						1	
_	Epithelial cell	_	_	_	NFKB1:4790,	_	1
	signaling in				MAPK9:5601		
	Helicobacter						
	pylori						
	infection						
_	Pertussis	_	_	_	NFKB1:4790,	_	1
					MAPK9:5601		
_	RIG-I-like	_	_	_	NFKB1:4790,	_	1
	receptor				MAPK9:5601		
	signaling						
	pathway						
_	Salmonella	_		_	NFKB1:4790,	_	1
	infection				MAPK9:5601		
_	Shigellosis	_	_	_	NFKB1:4790,	_	1
					MAPK9:5601		
_	Amoebiasis	_	_	_	NFKB1:4790,	_	1
					PRKCA:5578		
_	Inflammatory	_	_	_	PRKCA:5578,	_	1
	mediator				MAPK9:5601		
	regulation of						
	TRP						
	channels						

	Datasala				DDVCAFF70		1
_	Retrograde	_	_	_	PRKCA:5578,	_	1
	endocannabi-				MAPK9:5601		
	noid						
	signaling						
_	Wnt	_	_	_	PRKCA:5578,	_	1
	signaling				MAPK9:5601		
	pathway						
	Platelet	_		_	_	AKT1:207,	1
	activation					MAPK1:5594	
_	cGMP-PKG	_	_	_	_	AKT1:207,	1
	signaling					MAPK1:5594,	
	pathway					MAP2K1:5604	
_	Alcoholism	_	_	_	_	MAPK1:5594,	1
						MAP2K1:5604	
_	Dorso-ventral	_	_	_	_	MAPK1:5594,	1
	axis					MAP2K1:5604	
	formation						
_	Gap junction	_	_	_	_	MAPK1:5594,	1
						MAP2K1:5604	
_	Long-term	_	_	_	_	MAPK1:5594,	1
	depression					MAP2K1:5604	

_	Long-term	_	_	—	_	MAPK1:5594,	1
	potentiation					MAP2K1:5604	
_	Melanogenesis	_				MAPK1:5594,	1
						MAP2K1:5604	
_	Oxytocin	_	_	_	_	MAPK1:5594,	1
	signaling					MAP2K1:5604	
	pathway						
_	Prion	_	_	_	_	MAPK1:5594,	1
	diseases					MAP2K1:5604	
_	Serotonergic	_	_	_	_	MAPK1:5594,	1
	synapse					MAP2K1:5604	
_	Vascular	_	_	_	_	MAPK1:5594,	1
	smooth					MAP2K1:5604	
	muscle						
	contraction						
_	Estrogen	_	_	_	_	AKT1:207,	1
	signaling					MAPK1:5594,	
	pathway					MAP2K1:5604	
_	Oocyte	_	_	_		MAPK1:5594,	1
	meiosis					MAP2K1:5604	