Cross section ratios as a precision tool for $t\bar{t}\gamma$

Manfred Kraus

Humboldt-Universität zu Berlin, Institut für Physik Newtonstraße 15, D-12489 Berlin, Germany

We report on our recent calculation for the off-shell $t\bar{t}\gamma$ process and its potential for precision measurements by constructing ratios of total and differential cross sections. Precise theoretical predictions for these ratios can help to constrain new physics contributions in the top-quark sector of the Standard Model.

1 Introduction

Top quarks are abundantly produced in pairs via strong interactions at the Large Hadron Collider (LHC) and are subject of precision measurements. Besides the dominant top-quark pair production process the LHC, running at a center-of-mass energy of $\sqrt{s} = 13$ TeV, offers the possibility to investigate also rare top-quark processes such as single top-quark production or associated top-quark pair production with additional bosons. In Fig. 1 the cross section measurements of various production channels are summarized. In particular the detailed study of

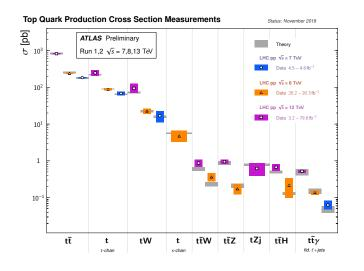


Figure 1 – Cross sections for various top-quark processes. Taken from Ref.¹

top-quark pair production in association with a hard photon opens up a new window for precision measurements of top-quark properties such as the top-quark electric charge, its electroweak dipole moments² or the top-quark charge asymmetry³.

Due to the rich phenomenology of the $t\bar{t}\gamma$ final state this process has received a lot of attention in recent years. For on-shell top-quarks the NLO QCD corrections were computed

first in Refs. ^{4,5,6}, while electroweak corrections became available ⁷ only recently. For on-shell tops also the matching to parton showers has been achieved via the POWHEG method ⁸. At fixed-order in NLO also the corrections to the top-quark decay have been incorporated via the Narrow-width-approximation ⁹ and only recently the full off-shell calculation in the dileptonic decay channel has been presented in Refs. ^{10,11}. On the experimental side also strong efforts are being made to isolate the $t\bar{t}\gamma$ process. Already in 2011, the first evidence had been reported by the CDF Collaboration ¹² at the TeVatron. Afterwards, studies were continued at the LHC and the first observation at $\sqrt{s} = 7$ TeV has been made ¹³ with subsequent analyses performed at $\sqrt{s} = 8$ TeV ^{14,15} and $\sqrt{s} = 13$ TeV ¹⁶.

In this proceeding we are discussing the recent results ¹¹ for precise cross section ratios for top-quark pair production in association with a photon in the fiducial phase space volume

$$\mathcal{R} = \frac{\sigma_{pp \to e^+ \nu_e \mu^- \bar{\nu}_\mu b \bar{b} \gamma}}{\sigma_{pp \to e^+ \nu_e \mu^- \bar{\nu}_\mu b \bar{b}}} \,. \tag{1}$$

From the experimental point of view these cross section ratios offer a possibility to reduce the impact of systematic uncertainties since they can cancel between the numerator and denominator. However, for theoretical predictions these cancellations are not guaranteed. For example, the dependence on the unphysical renormalisation and factorisation scales is expected to decrease only if the processes involved in the ratio are highly correlated. In Fig. 2 we show an example for

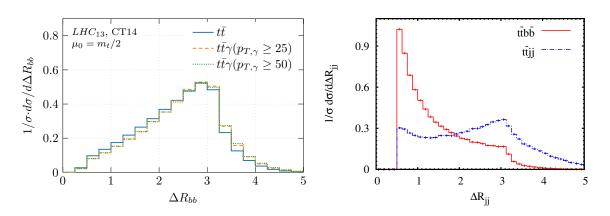


Figure 2 – Shape differences for differential cross sections. Left: $t\bar{t}\gamma$ vs. $t\bar{t}$ Right: $t\bar{t}jj$ vs. $t\bar{t}b\bar{b}$

a correlated and an uncorrelated process. On the left plot the shape comparison of $t\bar{t}$ and $t\bar{t}\gamma$ is shown for the observable ΔR_{bb} . We observe that the shape agrees well even for high transverse momentum cuts on the additional hard photon. Therefore, we can conclude that $t\bar{t}$ and $t\bar{t}\gamma$ are indeed correlated and should receive similar QCD corrections. A more thorough comparison can be found in Ref.¹¹. On the other hand, we present also a comparison from Ref.¹⁷ where the correlations between $t\bar{t}b\bar{b}$ and $t\bar{t}jj$ were investigated. Here we observe large differences in the differential distributions and therefore these processes can not be treated as correlated and a cancellation of the scale dependence can not be expected.

2 Cross section ratios

The calculation is performed using the HELAC-NLO framework¹⁸ that consists out of HELAC-1Loop¹⁹ and HELAC-Dipoles^{20,21}. The matrix elements are based on the complete final state $e^+\nu_e\mu^-\bar{\nu}_\mu b\bar{b}\gamma$ including all resonant and non-resonant contributions as well as off-shell and interference effects. Results are stored as ROOT Ntuple event files, where additional information is kept, such that a reweighting to different scales or PDFs can easily be accomplished²². The framework has been

previously used to obtain results for various off-shell top-quark processes ^{23,24,25,26,27}. Further details on input parameters and selection cuts can be found in Refs. ^{10,11}.

We study cross section ratios for $pp \to e^+ \nu_e \mu^- \bar{\nu}_\mu b \bar{b} \gamma$ with respect to $pp \to e^+ \nu_e \mu^- \bar{\nu}_\mu b \bar{b}$ at the LHC at a center-of-mass energy of $\sqrt{s} = 13$ TeV. The ratio of the fiducial cross sections \mathcal{R} are found to be

$$\mathcal{R}(\mu_0 = H_T/4, p_{T,\gamma} > 25 \text{ GeV}) = (4.62 \pm 0.06 \text{ [scales]} \pm 0.02 \text{ [PDFs]}) \cdot 10^{-3} ,$$

$$\mathcal{R}(\mu_0 = H_T/4, p_{T,\gamma} > 50 \text{ GeV}) = (1.93 \pm 0.06 \text{ [scales]} \pm 0.02 \text{ [PDFs]}) \cdot 10^{-3} .$$
 (2)

The resulting theoretical uncertainty stemming from the scale variation amounts to roughly 2 - 3%, which is smaller than the individual cross section uncertainties. Thus a partial cancellation of the scale variation can be observed. However, the uncertainties related to the scale choice still dominate over the PDF uncertainties. The dramatic reduction of the scale variation can also be observed in differential cross section ratios. Fig. 3 depicts the azimuthal angle between the

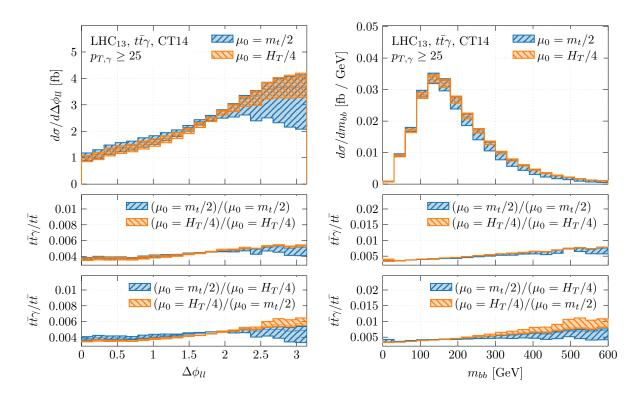


Figure 3 – Differential cross section ratios for $\Delta \phi_{\ell\ell}$ and the invariant mass of the b-jets M_{bb} .

leptons and the invariant mass of the two b-jets. The upper panel shows the absolute predictions for $t\bar{t}\gamma$, while the lower panels show the correlated and uncorrelated ratios. For both observables we notice that the dynamical scale yields a smaller scale variation for the absolute predictions as compared to the fixed scale choice. For example, in the case of $\Delta\phi_{\ell\ell}$ a reduction of the uncertainty by more than a factor of 2 can be observed at the end of the spectrum. Considering the differential ratios in the bottom panels we see that the correlated ratio, i.e. the same scale is used in the numerator and denominator, the ratio can be stabilised with a residual uncertainty of the order of 3%. On the other hand, if an uncorrelated scale choice has been made, the ratio yields a much larger uncertainties as before. Even for hadronic observables such as the invariant mass of the b-jets, the ratio becomes very precise, as can be seen on the right plot of Fig. 3. Also here the same scale choice for the $t\bar{t}$ and $t\bar{t}\gamma$ yields the smallest residual scale uncertainties.

3 Conclusions

We have investigated the potential precision of cross section ratios for $t\bar{t}\gamma$ and $t\bar{t}$ in the dileptonic decay channel including NLO QCD corrections. Due to the similarity of the processes a correlated scale choice reduces significantly the residual theoretical uncertainties. However, uncertainties stemming from scale variations are still the dominant source. The obtained (differential) cross section ratios can be used to constrain new physics contributions or to probe the top-quark interaction with the photon with high precision.

References

- 1. ATLAS Collaboration, ATL-PHYS-PUB-2018-034
- 2. M. Schulze and Y. Soreq, Eur. Phys. J. C 76, no. 8, 466 (2016)
- 3. J. Bergner and M. Schulze, Eur. Phys. J. C 79, no. 3, 189 (2019)
- P. F. Duan, W. G. Ma, R. Y. Zhang, L. Han, L. Guo and S. M. Wang, Phys. Rev. D 80, 014022 (2009)
- P. F. Duan, R. Y. Zhang, W. G. Ma, L. Han, L. Guo and S. M. Wang, Chin. Phys. Lett. 28, 111401 (2011)
- 6. F. Maltoni, D. Pagani and I. Tsinikos, JHEP 1602, 113 (2016)
- 7. P. F. Duan, Y. Zhang, Y. Wang, M. Song and G. Li, Phys. Lett. B 766, 102 (2017)
- 8. A. Kardos and Z. Trocsanyi, JHEP 1505, 090 (2015)
- 9. K. Melnikov, M. Schulze and A. Scharf, Phys. Rev. D 83, 074013 (2011)
- G. Bevilacqua, H. B. Hartanto, M. Kraus, T. Weber and M. Worek, JHEP 1810, 158 (2018)
- G. Bevilacqua, H. B. Hartanto, M. Kraus, T. Weber and M. Worek, JHEP **1901**, 188 (2019)
- 12. T. Aaltonen et al. [CDF Collaboration], Phys. Rev. D 84, 031104 (2011)
- 13. G. Aad et al. [ATLAS Collaboration], Phys. Rev. D 91, no. 7, 072007 (2015)
- 14. M. Aaboud et al. [ATLAS Collaboration], JHEP 1711, 086 (2017)
- 15. A. M. Sirunyan et al. [CMS Collaboration], JHEP 1710, 006 (2017)
- 16. M. Aaboud et al. [ATLAS Collaboration], Eur. Phys. J. C 79, no. 5, 382 (2019)
- 17. G. Bevilacqua and M. Worek, JHEP 1407, 135 (2014)
- G. Bevilacqua, M. Czakon, M. V. Garzelli, A. van Hameren, A. Kardos, C. G. Papadopoulos, R. Pittau and M. Worek, Comput. Phys. Commun. 184, 986 (2013)
- 19. A. van Hameren, C. G. Papadopoulos and R. Pittau, JHEP 0909, 106 (2009)
- 20. M. Czakon, C. G. Papadopoulos and M. Worek, JHEP 0908, 085 (2009)
- 21. G. Bevilacqua, M. Czakon, M. Kubocz and M. Worek, JHEP 1310, 204 (2013)
- Z. Bern, L. J. Dixon, F. Febres Cordero, S. Höche, H. Ita, D. A. Kosower and D. Maitre, Comput. Phys. Commun. 185, 1443 (2014)
- G. Bevilacqua, M. Czakon, A. van Hameren, C. G. Papadopoulos and M. Worek, JHEP 1102, 083 (2011)
- 24. G. Bevilacqua, H. B. Hartanto, M. Kraus and M. Worek, Phys. Rev. Lett. 116, no. 5, 052003 (2016)
- 25. G. Bevilacqua, H. B. Hartanto, M. Kraus and M. Worek, JHEP 1611, 098 (2016)
- G. Bevilacqua, H. B. Hartanto, M. Kraus, M. Schulze and M. Worek, JHEP 1803, 169 (2018)
- G. Bevilacqua, H. B. Hartanto, M. Kraus, T. Weber and M. Worek, arXiv:1907.09359 [hep-ph].