# Effect of discrete breathers on the specific heat of a nonlinear chain

Mohit Singh<sup>1</sup>,\* Alina Y. Morkina<sup>2</sup>,<sup>†</sup> Elena A. Korznikova<sup>2,3</sup>,<sup>‡</sup>

Volodymyr I. Dubinko<sup>4</sup>,<sup>§</sup> Dmitry A. Terentiev<sup>5</sup>,<sup>¶</sup> Daxing Xiong<sup>6</sup>,<sup>\*\*</sup>

Oleg B. Naimark<sup>7</sup>,<sup>††</sup> Vakhid A. Gani<sup>8,9</sup>,<sup>‡‡</sup> and Sergey V. Dmitriev<sup>3,10</sup>§§

<sup>1</sup>Indian Institute of Technology Kharagpur, Kharagpur 721302, India

<sup>2</sup>Ufa State Aviation Technical University, Ufa 450008, Russia <sup>3</sup>Institute for Molecule and Crystal Physics,

Ufa Federal Research Centre of the Russian Academy of Sciences, Ufa 450075, Russia

<sup>4</sup>NSC Kharkov Institute of Physics and Technology, Kharkov 61108, Ukraine <sup>5</sup>SCK CEN, Nuclear Materials Science Institute,

Boeretang 200, Mol, 2400, Belgium

<sup>6</sup>Department of Physics, Fuzhou University, Fuzhou 350108, Fujian, China <sup>7</sup>Institute of Continuous Media Mechanics, Ural Branch of RAS, Perm 614013, Russia

<sup>8</sup>National Research Nuclear University MEPhI (Moscow

Engineering Physics Institute), Moscow 115409, Russia

<sup>9</sup>Institute for Theoretical and Experimental Physics of National

Research Centre "Kurchatov Institute", Moscow 117218, Russia

<sup>10</sup>Institute of Mathematics with Computing Centre, UFRC, Russian Academy of Sciences, Ufa 450008, Russia

## Abstract

A nonlinear chain with six-order polynomial on-site potential is used to analyze the evolution of the total to kinetic energy ratio during development of modulational instability of extended nonlinear vibrational modes. For the on-site potential of hard-type (soft-type) anharmonicity, the instability of  $q = \pi$  mode (q = 0 mode) results in the appearance of long-living discrete breathers (DBs) that gradually radiate their energy and eventually the system approaches thermal equilibrium with spatially uniform and temporally constant temperature. In the hard-type (softtype) anharmonicity case, the total to kinetic energy ratio is minimal (maximal) in the regime of maximal energy localization by DBs. It is concluded that DBs affect specific heat of the nonlinear chain and for the case of hard-type (soft-type) anharmonicity they reduce (increase) the specific heat.

Keywords: Crystal lattice, nonlinear chain, modulational instability, discrete breather, intrinsic localized mode, heat capacity, specific heat

<sup>\*</sup>Electronic address: mohitsingh1997@gmail.com

<sup>&</sup>lt;sup>†</sup>Electronic address: alinamorkina@yandex.ru

<sup>&</sup>lt;sup>‡</sup>Electronic address: elena.a.korznikova@gmail.com

<sup>&</sup>lt;sup>§</sup>Electronic address: vlad@quantumgravityresearch.org

<sup>&</sup>lt;sup>¶</sup>Electronic address: dterenty@sckcen.be

<sup>\*\*</sup>Electronic address: phyxiongdx@fzu.edu.cn

<sup>&</sup>lt;sup>††</sup>Electronic address: naimark@icmm.ru

<sup>&</sup>lt;sup>‡‡</sup>Electronic address: vagani@mephi.ru

<sup>&</sup>lt;sup>§§</sup>Electronic address: dmitriev.sergey.v@gmail.com

#### I. INTRODUCTION

Discrete breathers (DBs) or intrinsic localized modes (ILMs) are spatially localized, largeamplitude oscillations in a nonlinear defect-free lattice. DBs have been discovered three decades ago by theoreticians in one-dimensional nonlinear lattices [1–3] and their properties have been extensively studied, as summarized in [4, 5].

There exist a number of physical systems where the existence of DBs has been proven experimentally, among them are macroscopic spring-mass chains and arrays of coupled pendula or magnets [6–8], granular crystals [9–16], micro-mechanical cantilever arrays [17–19], electrical lattices [20–22], nonlinear optical devices [23], Josephson junction arrays [24, 25].

Crystal lattices can also accommodate DBs [26] since discreteness of media and nonlinearity are the two prerequisites for their existence, and interatomic interactions are indeed anharmonic. A number of successful experimental studies showed the existence of DBs in crystals by measuring the vibrational spectra. The examples include DBs found in alphauranium [27–29], helium [30], NaI [31, 32], graphite [33], and PbSe [34]. The concentration of DBs in crystals under thermal equilibrium conditions is relatively low [35].

Contrary to the stable topological lattice defects, e.g. point defects, dislocations or grain boundaries, a direct experimental observation of DBs in crystals is challenging due to their nanometeric characteristic size and short (picosecond) lifetime. That is why computer simulation methods play an important role in helping the study of DB properties in various crystals. Earlier, the existence of DBs in strained graphene and graphane (fully hydrogenated graphene) has been confirmed with the help of *ab initio* simulations [36, 37]. Such first-principle simulations impose high computational demands and at present their application is limited to two-dimensional (2D) structures supporting highly localized DBs that can be analyzed in relatively small computational cells. DBs in 3D crystals are studied by means of classical molecular dynamics (MD) methods. For the first time, this method was successfully applied to the study of gap DBs in alkali halide NaI crystal [38] and this study was continued in [39, 40]. Using molecular dynamics, DBs have been found in monoatomic Morse crystals [41, 42], covalent crystals Si, Ge and diamond [43, 44], pure metals [45–53], ordered alloys [54–57], carbon and hydrocarbon nanomaterials [58–70], boron nitride [71], and proteins [72-75]. Essential limitation of any MD model is the choice of the interatomic potentials which largely determines the reliability of the obtained results [69].

An alternative approach to investigation of the role played by DBs is to predict how they could alter macroscopic properties of crystals depending on the ambient temperature [76]. Since DBs are nonlinear vibrational modes, their excitation is expected to be triggered by raising the temperature above a certain threshold value [77]. In several experimental works, the effect of DBs on macroscopic properties of crystals has been discussed. In particular, anomalies in thermal expansion [27] and heat capacity [28] of alpha-uranium were attributed to the excitation of DBs at high temperatures. At the same time, it was shown numerically that DBs are responsible for the transition from ballistic to normal thermal conductivity in a nonlinear chain [78, 79].

Identification of thermally excited DBs in lattices requires application of special procedures [40, 77, 80–85]. DBs, as dynamical lattice defects, interact with phonons [86], and they can be distinguished in lattices during non-equilibrium processes, e.g., by absorbing running phonon waves at the boundaries of heated lattice [74, 78, 87–97]. Here we choose an alternative approach related to modulational instability of particular delocalized vibrational modes. Such instabilities lead to energy localization in the form of long-living chaotic DBs and subsequent transition to thermal equilibrium [22, 98–107]. In the course of this transition of a nonlinear chain, the local temperature and the specific heat can be calculated. Here, we demonstrate that the specific heat of the crystal containing DBs is different (smaller for the hard-type anharmonicity and larger for the soft-type anharmonicity) from the one measured under thermal equilibrium. This feature can be used as indicator of the activation of DBs during increasing the crystal's temperature and measuring its specific heat at the same time. The specific heat and the anomaly of thermal conductivity in the presence of DBs can be linked also to the definition of the effective temperature related to the additional degrees of freedom of out-of-equilibrium systems.

Discrete breathers can be divided into two large groups according to the type of anharmonicity. DBs with a soft (hard) type of anharmonicity demonstrate a decrease (increase) in the frequency of oscillations with amplitude. Obviously, discrete breathers with a soft type of anharmonicity can exist only in crystals with a gap in the phonon spectrum; examples are NaI [31, 32, 38–40], graphane [37], strained graphene [36, 68], ordered alloys [54–57]. DBs with the hard-type anharmonicity have been reported in pure metals [27–29, 45–53] and covalent crystals [43, 44]. It seems important to study the effect of DBs on the macroscopic properties for both groups of crystals. In our previous work [108], the Fermi–Pasta–Ulam chain was considered, where the absence of an on-site potential made it possible to study the effect of DBs on thermal expansion and elastic constants. Nevertheless, within the framework of that model, only hard-type anharmonicity DBs could be analyzed due to the absence of a gap in the phonon spectrum. Here we construct a model with the ability to consider both types of anharmonicity, introducing a six-order polynomial on-site potential.

In this work, we discuss this methodology and provide computational assessment to evaluate the contribution of DBs in the change of the total to kinetic energy ratio, which is related to the specific heat. After description of the model and simulation procedure provided in Sec. II, the modulational instability analysis is performed in Sec. III for the chains with soft- and hard-type anharmonicity. Then the simulation results on the development of modulational instability of the zone boundary mode  $(q = \pi)$  are presented in Sec. IV for the hard-type anharmonicity. The modulational instability of  $\Gamma$ -point mode (q = 0) is studied in Sec. V for the soft-type anharmonicity. Properties of discrete breathers are then analyzed in Sec. VI to rationalize results of the performed simulations. Summary and conclusions are presented in Sec. VII.

### **II. THE MODEL AND SIMULATION SETUP**

We consider a 1D chain of particles having mass m (see Fig. 1) whose Hamiltonian is defined by

$$H = K + P = \sum_{n} \frac{m \dot{u}_{n}^{2}}{2} + \sum_{n} \left[ \frac{s}{2} (u_{n+1} - u_{n})^{2} + U(u_{n}) \right],$$
(1)

where K is the kinetic energy, P is the potential energy,  $u_n$  is the displacement of the nth particle from its equilibrium position and  $\dot{u}_n$  is its velocity (overdot means derivative with respect to time t). The particles are harmonically coupled to their nearest neighbors by the elastic bonds with stiffness s. For the on-site potential, we take

$$U(\xi) = k\xi^2 + \alpha\xi^4 + \beta\xi^6, \tag{2}$$

where k is the coefficient in front of the harmonic term, while the coefficients  $\alpha$  and  $\beta$  define the contributions from the quartic and six-order terms, respectively. This model has been considered in [109] for solving a different problem. Without loss in generality we set bond length equal to unity. By a proper choice of the units of time and energy we can set m = 1and s = 1, respectively.

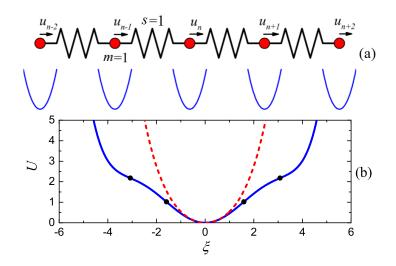


Figure 1: (a) Chain of harmonically coupled, unit mass point-like particles interacting with the six-order polynomial on-site potential. (b) On-site potential Eq. (2) for the cases of soft-type (blue solid line) and hard-type (red dashed line) anharmonicity. Potential parameters are k = 1/2,  $\alpha = \pm 1/24$ , and  $\beta = 1/720$ , where positive and negative  $\alpha$  corresponds to the hard- and soft-type anharmonicity, respectively. The soft-type potential has inflection points at  $\xi_i^* = \pm \sqrt{6 \pm 6/\sqrt{3}}$ , i.e.,  $\xi_{1,2}^* \approx \pm 1.59$  and  $\xi_{3,4}^* \approx \pm 3.08$  (indicated by dots).

As mentioned in the Introduction, it is important to analyze the effect of DBs on macroscopic properties of the lattices for the cases of soft- and hard-type anharmonicity. In the framework of the present work, this can be done by choosing the following parameters for the on-site potential (2): k = 1/2,  $\alpha = \pm 1/24$ , and  $\beta = 1/720$  [see Fig. 1(b)]. Note that for  $\alpha > 0$  we have the on-site potential with the hard-type anharmonicity and for  $\alpha < 0$  the onsite potential features the soft-type anharmonicity for not very large vibration amplitudes. The value of the parameter  $\beta$  is such that the on-site potential for the soft-type anharmonicity is the Taylor series expansion of the Frenkel–Kontorova sinusoidal potential, which will simplify the analysis of DBs in Sec. VI B. The on-site potential is shown in Fig. 1(b) by the blue solid and red dashed lines for the cases of soft- and hard-type anharmonicity. It can be seen that in both cases the potential has single well. The soft-type potential has inflection points at  $\xi_i^* = \pm \sqrt{6 \pm 6/\sqrt{3}}$ , i.e.,  $\xi_{1,2}^* \approx \pm 1.59$  and  $\xi_{3,4}^* \approx \pm 3.08$  (indicated by dots). If particle displacements exceed the inflection points  $\xi_{3,4}^*$  then even for negative  $\alpha$  the on-site potential will become effectively hard due to the six-order term, which is introduced in order to prevent bond breaking at large vibration amplitudes. The equations of motion that stem from Eqs. (1) and (2) are

$$m\ddot{u}_n = s\left(u_{n-1} - 2u_n + u_{n+1}\right) - 2ku_n - 4\alpha u_n^3 - 6\beta u_n^5.$$
(3)

These equations are integrated numerically using the Störmer method [110] of the sixth order with the time step  $\tau = 10^{-3}$ . This symplectic method is very efficient in solving the Cauchy problem for a set of second-order ordinary differential equations not containing  $\dot{u}_n$ . Symplectic integrators are popular because they allow the total energy of the system to be controlled with high precision [111–113]. In our simulations, the total energy is conserved with a relative error not exceeding  $10^{-5}$  during the entire numerical run.

In the case of small amplitude vibrations, the nonlinear terms can be neglected and the solutions of the linearized equation are the normal modes  $u_n \sim \exp[i(qn - \omega_q t)]$  with the wave number q and frequency  $\omega_q$ . These modes obey the following dispersion relation:

$$\omega_q^2 = \frac{2}{m} \left[ k + s \left( 1 - \cos q \right) \right].$$
(4)

The considered chain supports the small-amplitude running waves (phonons) with frequencies within the band from  $\omega_{\min} = 1$  for q = 0 to  $\omega_{\max} = \sqrt{5} \approx 2.236$  for  $q = \pi$ .

In the case of hard-type anharmonicity ( $\alpha = 1/24$ ), the zone-boundary mode with  $q = \pi$ and the amplitude A,

$$u_n = A\sin(\pi n - \omega_{\max}t),\tag{5}$$

is excited in the chain of N = 1000 particles at t = 0. For the chain with soft-type anharmonicity ( $\alpha = -1/24$ ) the  $\Gamma$ -point mode with q = 0 and the amplitude A,

$$u_n = A\sin(\omega_{\min}t),\tag{6}$$

is initially excited.

Note that the modes (5) and (6) are lattice symmetry dictated exact solutions to the equations of motion regardless the type of interaction potential and for arbitrary amplitude. There exist other modes with short periods having the same properties [114–116]. However those modes, at least for small amplitudes, typically have frequencies within the phonon band and the development of their instability does not produce long-lived chaotic DBs.

If A is not too small, the modes (5) and (6) are modulationally unstable. Initially the energy is evenly shared between all the particles. Development of the instability results in

energy localization which can be monitored by calculating the localization parameter

$$L = \frac{\sum e_n^2}{\left(\sum e_n\right)^2},\tag{7}$$

where

$$e_n = \frac{m\dot{u}_n^2}{2} + \frac{s}{4} \left( u_n - u_{n-1} \right)^2 + \frac{s}{4} \left( u_{n+1} - u_n \right)^2 + U(u_n)$$
(8)

is the energy of the nth particle.

In our study, the energies of particles  $e_n$  are chosen as observables, as in a number of other studies on DBs [82, 117, 118]. The use of such local observables is justified for the high energy regime when they are constants of motion. On the other hand, in the low energy regimes, energies of normal modes can be used as observables, as they become constants of motion [119]. In the present study, it seems that we have an intermediate case which cannot be classified as the low energy regime because, as it will be seen below, chaotic DBs emerging as a result of modulational instability, are highly localized and have relatively large amplitudes. This is why the local observables  $e_n$  seem to be informative in our study.

As a measure of temperature, the averaged kinetic energy per atom,

$$\bar{K} = \frac{1}{N} \sum_{n} \frac{m \dot{u}_n^2}{2},\tag{9}$$

will be used. In fact, the temperature of a one-dimensional lattice is  $T = 2\bar{K}/k_{\rm B}$ , where  $k_{\rm B} = 8.617 \times 10^{-5} \ {\rm eVK^{-1}}$  is the Boltzmann constant.

Heat capacity of the whole chain is defined as

$$C = \lim_{\Delta T \to 0} \frac{\Delta H}{\Delta T},\tag{10}$$

where  $\Delta H$  is the portion of energy given to the system and  $\Delta T$  is the corresponding increase of temperature. Specific heat is defined as the heat capacity per unit mass or per particle. Since periodic boundary conditions are used in this study, and thermal expansion of the chain is not allowed, we evaluate the specific heat at constant volume.

The definition (10) cannot be used in our simulations performed at constant total energy H. An alternative way to characterize heat capacity is to consider the total energy to kinetic energy ratio for the chain [120, 121]. In linear chains the total energy is equally shared between the kinetic and potential energies so that  $\Delta H = 2\Delta K$  and C = 2, while

the portion of the kinetic energy can differ from 1/2 in a nonlinear chain. In this study the specific heat of the chain at constant volume is characterized by the ratio

$$c_V = \frac{\bar{H}}{\bar{K}},\tag{11}$$

where  $\bar{H}$  and  $\bar{K}$  are the total energy and the kinetic energy of the chain per atom, respectively.

In the following section, the time evolution of  $c_V$  will be calculated for the chain during the development of modulational instability. The values of  $c_V$  in the regime when energy is localized by DBs will be compared to that in thermal equilibrium.

## III. MODULATIONAL INSTABILITY

Several analytical approaches have been developed for the analysis of modulational instabilities in lattices [101, 122]. Here we follow the one proposed by Kosevich and Lepri [101]. We first derive the wavenumber of the modulation wave with the largest growth rate for the  $\Gamma$ -point mode and zone-boundary mode in the cases of soft-type and hard-type anharmonicity, respectively, and then compare the analytical results to the results of numerical simulations.

### A. Soft-type anharmonicity

Let us analyze the modulational instability of the  $\Gamma$ -point mode (6) with the amplitude A. Long-wavelength approximation of Eq. (3) reads (the lattice spacing is equal to 1 in our model)

$$mu_{tt} = su_{xx} - 2ku - 4\alpha u^3, \tag{12}$$

where the quintic term is omitted assuming that  $A \sim 1$  and taking into account that  $\beta \ll |\alpha|$ .

We look for the solution to Eq. (12) in the form

$$u(x,t) = A\sin(\omega_{\min}t) + \epsilon(t)\cos(Qx), \tag{13}$$

where the first term in the right-hand side is the  $\Gamma$ -point mode and the second term is a small perturbation ( $\epsilon \ll A$ ) in the form of standing wave with the wavenumber Q. Substituting Eq. (13) into Eq. (12) one finds the frequency of the  $\Gamma$ -point mode as a function of amplitude,

$$\omega_{\min}^2 = \frac{2k + 3\alpha A^2}{m},\tag{14}$$

and the linearized equation for the evolution of the perturbative term,

$$m\ddot{\epsilon} + [sQ^2 + 2k + 12\alpha A^2 \sin^2(\omega_{\min}t)]\epsilon = 0.$$
(15)

This result assumes the weakness of nonresonant interaction between the mode with fundamental frequency and its third harmonic, which allows to substitute  $\sin^3(\omega_{\min}t)$  with  $(3/4)\sin(\omega_{\min}t)$ .

The solution of Eq. (15) is taken in the form [101]

$$\epsilon = [a\cos(\omega_{\min}t) + b\sin(\omega_{\min}t)]e^{pt}, \qquad (16)$$

where p is the instability growth rate. Substitution of Eq. (16) into Eq. (15) yields

$$m^{2}p^{4} + 2m(sQ^{2} + 4k + 9\alpha A^{2})p^{2} + sQ^{2}(sQ^{2} + 6\alpha A^{2}) = 0,$$
(17)

where again the assumption of weak interaction of the fundamental harmonic with the third harmonic was used. Physically meaningful root of Eq. (17) for the parameters used in this study is

$$p = \sqrt{-2 + \frac{3}{8}A^2 - Q^2 + \sqrt{4 - \frac{3}{2}A^2 + \frac{9}{64}A^4 + \left(4 - \frac{1}{2}A^2\right)Q^2}}.$$
 (18)

Condition dp/dQ = 0 gives the wavenumber corresponding to the maximal growth rate,

$$Q_{\max} = \frac{A}{\sqrt{8}} \sqrt{\frac{8 - 5A^4/4}{8 - A^2}},\tag{19}$$

which for small A can be simplified to

$$Q_{\max} = \frac{A}{\sqrt{8}}.$$
 (20)

Corresponding maximal growth rate for small A is

$$p_{\max} = \frac{A^2}{16}.\tag{21}$$

### B. Hard-type anharmonicity

Following the work [101], for the analysis of instability of the zone-boundary mode we introduce new variable  $f_n = (-1)^n u_n$  and rewrite Eq. (3) in the form

$$m\ddot{f}_n = -s(f_{n-1} - 2f_n + f_{n+1}) - (4s + 2k)f_n - 4\alpha f_n^3 - 6\beta f_n^5.$$
 (22)

Assuming that  $f_n$  varies slowly with n we substitute the last equation with the long-wave approximation

$$mf_{tt} = -sf_{xx} - (4s + 2k)f - 4\alpha f^3,$$
(23)

where the quintic term is omitted since  $\beta \ll \alpha$ .

The following analysis is very similar to the case of the soft-type nonlinearity. Looking for the solution to Eq. (23) in the form

$$f(x,t) = A\sin(\omega_{\max}t) + \epsilon(t)\cos(Qx), \qquad (24)$$

one finds the frequency of the zone boundary mode as a function of amplitude,

$$\omega_{\max}^2 = \frac{4s + 2k + 3\alpha A^2}{m},\tag{25}$$

and the linearized equation for the evolution of the modulation wave,

$$m\ddot{\epsilon} + [-sQ^2 + 4s + 2k + 12\alpha A^2 \sin^2(\omega_{\max}t)]\epsilon = 0.$$
 (26)

Substitution of Eq. (16) into Eq. (26) yields

$$m^{2}p^{4} + 2m(-sQ^{2} + 8s + 4k + 9\alpha A^{2})p^{2} + sQ^{2}(sQ^{2} - 6\alpha A^{2}) = 0.$$
 (27)

Physically meaningful root of Eq. (27) for the parameters used in this study is

$$p = \sqrt{Q^2 - \frac{3}{8}A^2 - 10} + \sqrt{100 + \frac{15}{2}A^2 + \frac{9}{64}A^4 - \left(20 + \frac{1}{2}A^2\right)Q^2}.$$
 (28)

The wavenumber corresponding to the maximal growth rate is

$$Q_{\rm max} = \sqrt{5}A \sqrt{\frac{1 + A^2/32}{40 + A^2}},\tag{29}$$

which for small A simplifies to

$$Q_{\max} = \frac{A}{\sqrt{8}}.$$
(30)

Corresponding maximal growth rate for small A is

$$p_{\max} = \frac{A^2}{36}.\tag{31}$$

Interestingly, Eqs. (20) and (30) coincide for  $\Gamma$ -point and zone-boundary modes.

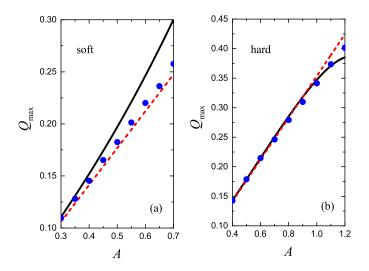


Figure 2: Wavenumber of the modulation wave with the highest grows rate as a function of amplitude for (a)  $\Gamma$ -point mode and (b) zone-boundary mode in the cases of soft-type and hard-type anharmonicity, respectively. Numerical data are presented by dots. Black solid lines correspond to Eqs. (19) and (29), red dashed lines correspond to Eqs. (20) and (30), in (a) and (b), respectively.

## C. Numerical results

After excitation of a  $\Gamma$ -point or zone-boundary mode with the amplitude A we calculate energy of the particles,  $e_n$ , according to Eq. (8). Initially, all particles have equal energy, but situation changes with the development of instability. We find the particles with the minimal and maximal energies,  $e_{\min}$ ,  $e_{\max}$ , and at the time when  $(e_{\max} - e_{\min})/(e_{\max} + e_{\min}) > 0.01$ the Fourier transform of  $e_n$  is performed in order to find the wavenumber of the modulation wave, Q.

In Fig. 2, the numerical result is presented by dots, showing the wavenumber of the modulation wave as a function of mode amplitude for (a)  $\Gamma$ -point and (b) zone-boundary mode, in the cases of the soft- and hard-type anharmonicity, respectively. Black solid lines in (a) and (b) are plotted with the use of Eqs. (19) and (29), respectively. Red dashed lines in (a) and (b) correspond to Eqs. (20) and (30), respectively, and, as it has been mentioned, they actually coincide. As expected, the analytical expressions fit the numerical results very well for the small amplitudes. More complicated expressions (19) and (29) give a better result for small amplitudes, but for increasing amplitudes they deviate from the numerical results faster than the simplified expressions (20) and (30).

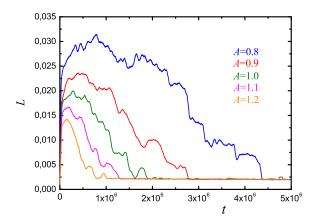


Figure 3: Localization parameter vs time for various amplitudes A of the initially excited zoneboundary mode ( $\alpha = 1/24$ , hard-type anharmonicity). For all cases at t = 0,  $L = 1/N = 10^{-3}$ . Modulational instability results in increase of L due to energy localization on DBs. Then L decreases because DBs gradually radiate energy and eventually the system reaches thermal equilibrium with a small value of L.

In the following, for the soft-type (hard-type) anharmonicity the range of amplitudes from 0.35 to 0.6 (from 0.8 to 1.2) will be analyzed. Even in these ranges of amplitudes the analytical estimation provides adequate results.

## IV. CHAOTIC DISCRETE BREATHERS. HARD-TYPE ANHARMONICITY

We take  $\alpha = 1/24$  in the on-site potential (2) and excite in the chain the zone-boundary mode (5) considering various amplitudes A. While integrating the equations of motion (3), we monitor the change in the localization parameter L, Eq. (7), and specific heat  $c_V$ , Eq. (11).

Localization parameter as a function of time is presented in Fig. 3 for various values of A. At t = 0, all curves start from the minimal possible value of the localization parameter that is  $L = 1/N = 10^{-3}$ . The development of modulational instability results in energy localization due to the formation of DBs and this leads to an increase in the localization parameter. DBs slowly radiate their energy and thus, the localization parameter gradually decreases and in the end, when the system reaches the state of thermal equilibrium, L oscillates near the small value of  $2 \times 10^{-3}$ .

Distribution of energy over the chain at the time when the localization parameter is

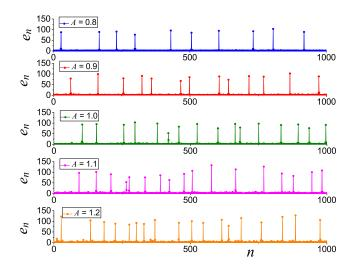


Figure 4: Total energies of particles in the chain at the time when the localization parameter reaches its maximum for various amplitudes of the initially excited zone-boundary mode, as indicated for each panel. Results for  $\alpha = 1/24$  (hard-type anharmonicity).

maximal is shown in Fig. 4 for various mode amplitudes from A = 0.8 to A = 1.2. One can see the sets of highly localized DBs. Of course, the model considered here does not support compact DBs described by Eleftheriou et al. for the anharmonic chain [123], or DBs with superexponential tails explored by Dey et al. [124], but supports common DBs with exponentially localized tails. The tail solution can be obtained by substituting  $u_n(t) =$  $d^n \sin \omega t$  into linearized equation of motion (3). The resulting characteristic equation has two roots,  $d_1 = 1/d_2 = (-\kappa + \sqrt{\kappa^2 - 4})/2$ , where  $\kappa = (m\omega^2 - 2s - 2k)/s$ . The solution is valid for  $u_n \ll 1$ .

In Fig. 5, we plot (a) the number of DBs and (b) the average energy of DBs as functions of the zone-boundary mode amplitude at the time when L is maximal. When calculating the number of DBs only the particles with  $e_n > 10$  were taken into consideration. This cut-off value corresponds to about 10% of the averaged DB energy. Doubling or even tripling the cut-off energy has very little effect on the result. It can be seen that the data shown in Fig. 5 has some noise. The noise could be reduced by averaging over realizations, but we did not do that in this study. It follows from the plots in Fig. 5 that  $N_{\rm DB}$  increases linearly with A nearly two times within the studied range of amplitudes, while  $E_{\rm DB}$  increases with A very slowly.

Our main result is shown in Fig. 6, where the time-dependence of specific heat is plotted

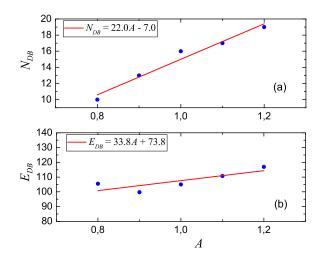


Figure 5: (a) Number of discrete breathers and (b) average energy of discrete breathers at the time when localization parameter is maximal, as functions of the zone-boundary mode amplitude.

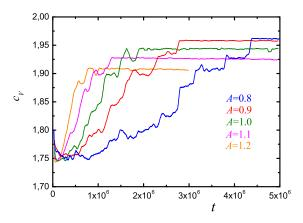


Figure 6: Specific heat as a function of time for various amplitudes of the initially excited zoneboundary mode. Specific heat is minimal when DBs are in the system and it increases while system approaches thermal equilibrium. Results for  $\alpha = 1/24$  (hard-type anharmonicity).

for various mode amplitudes. From comparison of Fig. 3 and Fig. 6, it can be seen that the specific heat is minimal when the localization parameter is maximal. During the transition to thermal equilibrium, the specific heat increases. From this, we conclude that the DBs reduce the specific heat of the chain with hard-type anharmonicity.

Thus, we have two distinct regimes: the regime with high localization parameter L, when chaotic DBs share almost all the energy of the system, and the regime with small localization parameter, when almost all the energy belongs to phonons. In the phonon regime, as follows

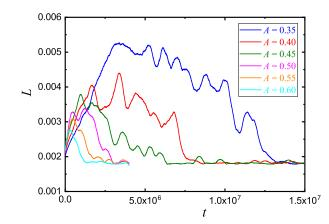


Figure 7: The same as in Fig. 3 but for the soft-type anharmonicity ( $\alpha = -1/24$ ).

from Fig. 6,  $c_V$  oscillates near a constant value which decreases with increase in the total energy of the system, the latter is higher for larger A. In the regime of chaotic DBs the contribution to  $c_V$  from phonons is small and in the regime of thermal equilibrium, the contribution from DBs is small.

### V. CHAOTIC DISCRETE BREATHERS. SOFT-TYPE ANHARMONICITY

Now, we take  $\alpha = -1/24$  in the on-site potential (2) and excite in the chain the  $\Gamma$ -point mode (6) considering various amplitudes A. Again, while integrating the equations of motion (3), we monitor the change in the localization parameter L, Eq. (7), and specific heat  $c_V$ , Eq. (11).

Localization parameter as a function of time is presented in Fig. 7 for various values of A. Similar to the case of the hard-type anharmonicity, at t = 0, all curves start from the minimal possible value of the localization parameter that is  $L = 1/N = 10^{-3}$ . The development of modulational instability results in energy localization due to the formation of DBs, and this leads to an increase in the localization parameter. DBs slowly radiate their energy, and thus the localization parameter gradually decreases and in the end, when the system reaches the state of thermal equilibrium, L oscillates near the small value of  $2 \times 10^{-3}$ .

Distribution of energy over the chain at the time when localization parameter is maximal is shown in Fig. 8 for various mode amplitudes from A = 0.35 to A = 0.6. One can see the sets of DBs localized on a few particles (they are not as sharply localized as in the case of hard-type anharmonicity). In Fig. 9, we plot (a) the number of DBs and (b) the average

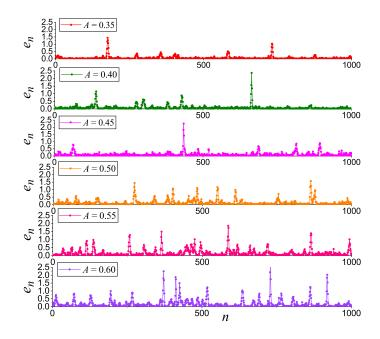


Figure 8: Total energies of particles in the chain at the time when the localization parameter reaches its maximum for various amplitudes of the initially excited  $\Gamma$ -point mode, as indicated for each panel. Results for  $\alpha = -1/24$  (soft-type anharmonicity).

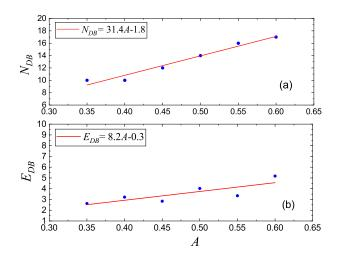


Figure 9: (a) Number of discrete breathers and (b) Average energy of discrete breathers at the time when localization parameter is maximal, as the functions of the  $\Gamma$ -point mode amplitude.

energy of DBs as functions of the  $\Gamma$ -point mode amplitude at the time when L is maximal. In this case the cut-off energy for calculation of the number of DBs is set to  $e_n < 0.3$ , which is about 10% of the averaged DB energy. It follows from the plots that  $N_{\rm DB}$  increases linearly with A nearly two times within the studied range of amplitudes, while  $E_{\rm DB}$  increases with A

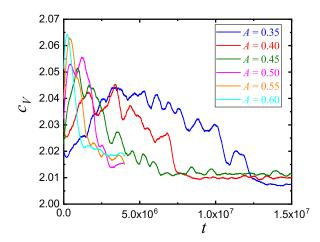


Figure 10: The same as in Fig. 6, but for the soft-type anharmonicity ( $\alpha = -1/24$ ). Contrary to the case of the hard-type anharmonicity, here specific heat is maximal when DBs are in the system.

more slowly. Our main result is shown in Fig. 10, where the time-dependence of the specific heat is plotted for various mode amplitudes. From comparison of Fig. 7 and Fig. 10, it can be seen that the specific heat is maximal when the localization parameter is maximal. During the transition to thermal equilibrium, the specific heat decreases. From this, we conclude that the DBs increase the specific heat of the chain with soft-type anharmonicity.

In contrast to the case of the hard-type anharmonicity, here, in the phonon regime,  $c_V$  oscillates near a constant value which increases with increase in the total energy of the system.

## VI. PROPERTIES OF DISCRETE BREATHERS

Approximate solutions for DBs in the chain (3) have been derived in [109]. However, the solution reported for the hard-type anharmonicity cannot be used here because it is valid only for relatively wide DBs but in our simulations very sharp DBs are formed as a result of modulational instability, see Fig. 4. In the following we will give another approximate solution, which is valid for very sharp DBs in the case of hard-type anharmonicity. On the other hand, in the case of soft-type anharmonicity the emerging DBs are not very sharp, see Fig. 8, and the solution reported in [109] gives a reasonable accuracy. Below we will reproduce that solution for the convenience of the reader.

#### A. Hard-type anharmonicity

For a very sharp DB localized on *n*th particle, we assume that  $u_{n-1} = u_{n+1} = 0$ . Hence, Eq. (3) becomes

$$\ddot{u}_n + a_1 u_n + a_3 u_n^3 + a_5 u_n^5 = 0, (32)$$

where

$$a_1 = \frac{2(s+k)}{m}, \ a_3 = \frac{4\alpha}{m} \text{ and } a_5 = \frac{6\beta}{m}.$$

The exact periodic solution to this equation has been reported, e.g., in [125] in the form

$$u_n(t) = \frac{A_{\rm DB} {\rm cn}(P, M)}{\sqrt{{\rm cn}^2(P, M) + \sqrt{\frac{6q_1}{q_2}} {\rm sn}^2(P, M) {\rm dn}^2(P, M)}},$$
(33)

where cn, sn and dn are the Jacobi elliptic functions,  $A_{\rm DB}$  is the DB amplitude and

$$q_1 = a_1 + a_3 A_{\rm DB}^2 + a_5 A_{\rm DB}^4, \tag{34}$$

$$q_2 = 6a_1 + 3a_3A_{\rm DB}^2 + 2a_5A_{\rm DB}^4, \tag{35}$$

$$q_3 = 4a_1 + 3a_3A_{\rm DB}^2 + 2a_5A_{\rm DB}^4, \tag{36}$$

$$P = \left(\frac{q_1 q_2}{6}\right)^{\frac{1}{4}} t, \tag{37}$$

$$M = \frac{1}{2} - \frac{q_3}{4} \sqrt{\frac{3}{2q_1q_2}}.$$
(38)

The red solid line in Fig. 11(a) shows the relation between the DB frequency  $(f_{\text{DB}})$  and the DB amplitude  $(A_{\text{DB}})$  obtained from the analytical solution (33) of Eq. (32). Numerically exact result for the on-site DB obtained starting from the anticontinuous limit as described in the work [126] is shown by the blue dashed line. Here we also plot the numerical results (scattered dots) for the chaotic DBs emerged in the simulations of the modulational instability of the zone-boundary mode with A = 1.0, see Fig. 4. It can be seen that the results for the chaotic DBs are very close to the solution obtained with the machine accuracy and the analytical solution (33) underestimates DB frequency by approximately 5%. This difference between the numerical and analytical results can be attributed to the assumption, that the DB is localized on single particle, used in calculating the analytical solution. This assumption is responsible for underestimation of the rigidity of the actual breather. As the DB amplitude is increased, the degree of DB localization also increases and thus, the simulation results become closer to the analytical solution at higher amplitudes.

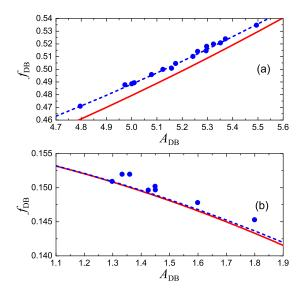


Figure 11: The DB Frequency  $f_{\text{DB}}$  as a function of the DB amplitude  $A_{\text{DB}}$ , for (a) hard-type anharmonicity and (b) soft-type anharmonicity. The red solid line in (a) is for the analytical solution (33), while the red solid line in (b) is for the solution (41). Blue dashed lines in (a) and (b) show the numerically exact solutions for on-site DBs. Scattered dots in (a) and (b) are for the chaotic breathers emerged as a result of the modulational instability of the zone-boundary mode with the amplitude A = 1.0 and the  $\Gamma$ -point mode with A = 0.6, respectively.

#### B. Soft-type anharmonicity

In the case of soft-type anharmonicity, for not very large displacements, Eq. (3) can be approximated by the Frenkel-Kontorova model [127]

$$m\ddot{u}_n = s(u_{n-1} - 2u_n + u_{n+1}) - \sin(u_n), \tag{39}$$

which reduces to the sine-Gordon equation in the continuum limit  $(s \to \infty)$ ,

$$u_{tt} - u_{xx} + \sin u = 0. (40)$$

Then the well-known moving breather solution of Eq. (40) can be written in the discrete form to give an approximate solution to Eq. (39) as follows

$$u_n(t) = 4 \arctan \frac{\eta \cos[\zeta \omega_{\rm DB}(t - v_{\rm DB}n)]}{\omega_{\rm DB} \cosh[\zeta \eta (n - v_{\rm DB}t)]},\tag{41}$$

where

$$\eta = \sqrt{1 - \omega_{\rm DB}^2}, \quad \zeta = \frac{1}{\sqrt{1 - v_{\rm DB}^2}}.$$
(42)

Amplitude of standing DB  $(v_{\text{DB}} = 0)$  is

$$A_{\rm DB} = 4 \arctan \frac{\eta}{\omega_{\rm DB}}.$$
(43)

The red solid line in Fig. 11(b) shows the relation between the DB frequency  $f_{\rm DB} = \omega_{\rm DB}/2\pi$  and the DB amplitude  $A_{\rm DB}$  for soft-type anharmonicity obtained from the analytical solution (43). Blue dashed line gives the frequency-amplitude relation obtained with the machine accuracy for the on-site DB [126]. Accuracy of the analytical solution (43) is much better than in the case of the hard-type of anharmonicity, and, in contrast to that case, here the accuracy increases with decreasing amplitude. Numerical results for the chaotic DBs (scattered dots) obtained from the simulation of the modulational instability of the  $\Gamma$ -point mode with the amplitude A = 0.6 are also shown. The analytical solution (43) is in a good agreement with the simulation results (within 1.5%).

#### VII. CONCLUSIONS

In the present study, the effect of DBs on the total to kinetic energy ratio of the chain is discussed and related to the specific heat of a nonlinear chain. Chaotic DBs arise in the chain as a result of the modulational instability of particular extended vibrational modes, namely, the zone-boundary mode ( $q = \pi$ ) for the case of hard-type anharmonicity and the  $\Gamma$ -point mode (q = 0) for the case of soft-type anharmonicity. The analytical results presented in Sec. VI prove that the localized modes observed in the system are DBs.

As it can be seen in Fig. 6, when DBs are excited in the chain with the hard-type anharmonicity, the specific heat is about 10% lower as compared to thermal equilibrium. For the soft-type anharmonicity (see Fig. 10), the specific heat reduces by about 2% during the transition from the regime with DBs to thermal equilibrium. This means that DBs reduce (increase) the heat capacity of the nonlinear chain with hard-type (soft-type) anharmonicity.

The results obtained here have a very simple physical interpretation. DBs in the hard-type anharmonicity chain have frequencies above the phonon spectrum, so that their excitation would increase the velocities of particles and hence the kinetic energy (or temperature) of the system. In this situation, DBs are responsible for a decrease of heat capacity because temperature or kinetic energy is in the denominator of Eq. (10) or Eq. (11). For the chain with the soft-type anharmonicity the effect of DBs on heat capacity is opposite because DBs have frequencies below the phonon spectrum and their appearance in the system will lead to a decrease in particle velocities and kinetic energy (or temperature) of the system.

In this study, chaotic DBs emerged as a result of instability of the zone-boundary mode were analyzed. No doubt that the conclusions made are valid for thermally populated DBs in the regime of thermal equilibrium as well. On the other hand, the effect will be considerably weaker, since the portion of energy carried by DBs in thermal equilibrium is much smaller than in the far-from-equilibrium case considered here.

Having this in mind, one can deduce that the heat capacity of the crystals having a gap in the phonon spectrum and supporting soft-type anharmonicity DBs (e.g., NaI [31, 32, 38–40], ordered alloys [54–57], and graphane [37]) should increase due to the excitation of DBs. For the crystals without a gap in the phonon spectrum (e.g., pure metals [45, 46, 49–52] and covalent crystals [43, 44]) only hard-type anharmonicity DBs can exist and their excitation will reduce heat capacity.

Note that in the experimental work [28] an increase of heat capacity of alpha-uranium at high temperatures was related to the contribution from DBs. Apparently this is a misleading interpretation since DBs in alpha-uranium are of the hard-type anharmonicity [50] and they can only *reduce* the heat capacity.

In future studies, it is planned to analyze the effect of DBs on other macroscopic properties of nonlinear chains and crystal lattices, e.g., on the elastic constants and thermal expansion. These properties could not be analyzed in the present study since the model with the onsite potential was considered. The on-site potential precludes the free thermal expansion of the chain and alters the mechanical response of the chain to external loads. On the other hand, models without on-site potential support only hard-type anharmonicity DBs and they cannot be used to study the effect of the type of anharmonicity, which was addressed here.

Overall, the works devoted to the effect of DBs on macroscopic properties of nonlinear lattices will suggest the ways of indirect detection of DBs in crystals by measuring macroscopic properties sensitive to the presence of DBs.

#### Acknowledgments

The work of E.A.K. was supported by the Grant of the President of the Russian Federation for State support of young Russian scientists (No. MD-3639.2019.2). The work of D.X. is supported by NNSF (Grant No. 11575046) of China, NSF (Grant No. 2017J06002) of Fujian Province of China. The work of V.A.G. was supported by the MEPhI Academic Excellence Project. S.V.D. acknowledges the support of the Russian Foundation for Basic Research, Grant No. 19-02-00971. The work was partly supported by the State assignment of IMSP RAS No. AAAA-A17-117041310220-8. The work of O.B.N. was supported by the State Assignment of ICMM UB RAS, Government Contract No. AAAA-A19-119013090021-5.

- [1] A. S. Dolgov, Sov. Phys. Solid State 28, 907 (1986).
- [2] A. J. Sievers and S. Takeno, Intrinsic Localized Modes in Anharmonic Crystals, Phys. Rev. Lett. 61, 970 (1988).
- [3] J. B. Page, Asymptotic solutions for localized vibrational modes in strongly anharmonic periodic systems, Phys. Rev. B 41, 7835 (1990).
- [4] S. Flach and C. R. Willis, Discrete breathers, Phys. Rep. 295, 181 (1998).
- [5] S. Flach and A. V. Gorbach, Discrete breathers Advances in theory and applications, Phys. Rep. 467, 1 (2008).
- [6] Y. Watanabe, T. Nishida, Y. Doi, and N. Sugimoto, Experimental demonstration of excitation and propagation of intrinsic localized modes in a mass-spring chain, Phys. Lett. A 382, 1957 (2018).
- [7] J. Cuevas, L. Q. English, P. G. Kevrekidis, and M. Anderson, Discrete Breathers in a Forced-Damped Array of Coupled Pendula: Modeling, Computation, and Experiment, Phys. Rev. Lett. 102, 224101 (2009).
- [8] F. M. Russell, Y. Zolotaryuk, J. C. Eilbeck, and T. Dauxois, Moving breathers in a chain of magnetic pendulums, Phys. Rev. B 55, 6304 (1997).
- [9] K. Vorotnikov, Y. Starosvetsky, G. Theocharis, and P. G. Kevrekidis, Wave propagation in a strongly nonlinear locally resonant granular crystal, Physica D **365**, 27 (2018).
- [10] C. Chong, M. A. Porter, P. G. Kevrekidis, and C. Daraio, Nonlinear coherent structures in granular crystals, J. Phys.: Condens. Matter 29, 413003 (2017).
- [11] Y. Zhang, D. M. McFarland, and A. F. Vakakis, Propagating discrete breathers in forced one-dimensional granular networks: theory and experiment, Granular Matter 19, 59 (2017).
- [12] L. Liu, G. James, P. Kevrekidis, and A. Vainchtein, Strongly nonlinear waves in locally

resonant granular chains, Nonlinearity 29, 3496 (2016).

- [13] L. Liu, G. James, P. Kevrekidis, and A. Vainchtein, Breathers in a locally resonant granular chain with precompression, Physica D 331, 27 (2016).
- [14] K. R. Jayaprakash, Y. Starosvetsky, A. F. Vakakis, M. Peeters, and G. Kerschen, Nonlinear normal modes and band zones in granular chains with no pre-compression, Nonlinear Dyn. 63, 359 (2011).
- [15] G. Theocharis, N. Boechler, P. G. Kevrekidis, S. Job, M. A. Porter, and C. Daraio, Intrinsic energy localization through discrete gap breathers in one-dimensional diatomic granular crystals, Phys. Rev. E 82, 056604 (2010).
- [16] N. Boechler, G. Theocharis, S. Job, P. G. Kevrekidis, M. A. Porter, and C. Daraio, Discrete Breathers in One-Dimensional Diatomic Granular Crystals, Phys. Rev. Lett. **104**, 244302 (2010).
- [17] M. Sato, B. E. Hubbard, and A. J. Sievers, Nonlinear energy localization and its manipulation in micromechanical oscillator arrays, Rev. Mod. Phys. 78, 137 (2006).
- [18] M. Sato, B. E. Hubbard, A. J. Sievers, B. Ilic, and H. G. Craighead, Optical manipulation of intrinsic localized vibrational energy in cantilever arrays, Europhys. Lett. 66, 318 (2004).
- [19] M. Sato, B. E. Hubbard, A. J. Sievers, B. Ilic, D. A. Czaplewski, and H. G. Craighead, Observation of Locked Intrinsic Localized Vibrational Modes in a Micromechanical Oscillator Array, Phys. Rev. Lett. 90, 044102 (2003).
- [20] F. Palmero, L. Q. English, X.-L. Chen, W. Li, J. Cuevas-Maraver, and P. G. Kevrekidis, Experimental and numerical observation of dark and bright breathers in the band gap of a diatomic electrical lattice, Phys. Rev. E 99, 032206 (2019).
- [21] A. Gomez-Rojas and P. Halevi, Discrete breathers in an electric lattice with an impurity: Birth, interaction, and death, Phys. Rev. E 97, 022225 (2018).
- [22] R. Stearrett and L. Q. English, Experimental generation of intrinsic localized modes in a discrete electrical transmission line, J. Phys. D: Appl. Phys. 40, 5394 (2007).
- [23] F. Lederer, G. I. Stegeman, D. N. Christodoulides, G. Assanto, M. Segev, and Y. Silberberg, Discrete solitons in optics, Phys. Rep. 463, 1 (2008).
- [24] E. Trias, J. J. Mazo, and T. P. Orlando, Discrete Breathers in Nonlinear Lattices: Experimental Detection in a Josephson Array, Phys. Rev. Lett. 84, 741 (2000).
- [25] P. Binder, D. Abraimov, A. V. Ustinov, S. Flach, and Y. Zolotaryuk, Observation of Breathers

in Josephson Ladders, Phys. Rev. Lett. 84, 745 (2000).

- [26] S. V. Dmitriev, E. A. Korznikova, J. A. Baimova, and M. G. Velarde, Discrete breathers in crystals, Phys. Usp. 59, 446 (2016).
- [27] M. E. Manley *et al.*, Intrinsically localized vibrations and the mechanical properties of αuranium, J. Alloys Compd. 444, 129 (2007).
- [28] B. Mihaila *et al.*, Pinning Frequencies of the Collective Modes in α-Uranium, Phys. Rev. Lett. **96**, 076401 (2006).
- [29] M. E. Manley *et al.*, Formation of a New Dynamical Mode in α-Uranium Observed by Inelastic X-Ray and Neutron Scattering, Phys. Rev. Lett. **96**, 125501 (2006).
- [30] T. Markovich, E. Polturak, J. Bossy, and E. Farhi, Observation of a New Excitation in bcc <sup>4</sup>He by Inelastic Neutron Scattering, Phys. Rev. Lett. 88, 195301 (2002).
- [31] M. E. Manley *et al.*, Intrinsic localized modes observed in the high-temperature vibrational spectrum of NaI, Phys. Rev. B 79, 134304 (2009).
- [32] M. E. Manley, D. L. Abernathy, N. I. Agladze, and A. J. Sievers, Symmetry-breaking dynamical pattern and localization observed in the equilibrium vibrational spectrum of NaI, Sci. Rep. 1, 4 (2011).
- [33] W. Liang, G. M. Vanacore, and A. H. Zewail, Observing (non)linear lattice dynamics in graphite by ultrafast Kikuchi diffraction, Proc. Natl. Acad. Sci. USA 111, 5491 (2014).
- [34] M. E. Manley *et al.*, Intrinsic anharmonic localization in thermoelectric PbSe, Nature Commun. **10**, 1928 (2019).
- [35] A. J. Sievers, M. Sato, J. B. Page, and T. Rössler, Thermally populated intrinsic localized modes in pure alkali halide crystals, Phys. Rev. B 88, 104305 (2013).
- [36] I. P. Lobzenko, G. M. Chechin, G. S. Bezuglova, Yu. A. Baimova, E. A. Korznikova, and S. V. Dmitriev, Ab initio simulation of gap discrete breathers in strained graphene, Phys. Solid State 58, 633 (2016).
- [37] G. M. Chechin, S. V. Dmitriev, I. P. Lobzenko, and D. S. Ryabov, Properties of discrete breathers in graphane from *ab initio* simulations, Phys. Rev. B 90, 045432 (2014).
- [38] S. A. Kiselev and A. J. Sievers, Generation of intrinsic vibrational gap modes in threedimensional ionic crystals, Phys. Rev. B 55, 5755 (1997).
- [39] L. Z. Khadeeva and S. V. Dmitriev, Discrete breathers in crystals with NaCl structure, Phys. Rev. B 81, 214306 (2010).

- [40] A. Riviere, S. Lepri, D. Colognesi, and F. Piazza, Wavelet imaging of transient energy localization in nonlinear systems at thermal equilibrium: The case study of NaI crystals at high temperature, Phys. Rev. B 99, 024307 (2019).
- [41] A. A. Kistanov, R. T. Murzaev, S. V. Dmitriev, V. I. Dubinko, and V. V. Khizhnyakov, Moving discrete breathers in a monoatomic two-dimensional crystal, JETP Lett. 99, 353 (2014).
- [42] E. A. Korznikova, S. Yu. Fomin, E. G. Soboleva, and S. V. Dmitriev, Highly symmetric discrete breather in a two-dimensional Morse crystal, JETP Lett. 103, 277 (2016).
- [43] N. K. Voulgarakis, G. Hadjisavvas, P. C. Kelires, and G. P. Tsironis, Computational investigation of intrinsic localization in crystalline Si, Phys. Rev. B 69, 113201 (2004).
- [44] R. T. Murzaev, D. V. Bachurin, E. A. Korznikova, and S. V. Dmitriev, Localized vibrational modes in diamond, Phys. Lett. A 381, 1003 (2017).
- [45] M. Haas, V. Hizhnyakov, A. Shelkan, M. Klopov, and A. J. Sievers, Prediction of highfrequency intrinsic localized modes in Ni and Nb, Phys. Rev. B 84, 144303 (2011).
- [46] O. V. Bachurina, Linear discrete breather in fcc metals, Comp. Mater. Sci. 160, 217 (2019).
- [47] O. V. Bachurina, Plane and plane-radial discrete breathers in fcc metals, Model. Simul. Mater. Sci. Eng. 27, 055001 (2019).
- [48] O. V. Bachurina and A. A. Kudreyko, Two-dimensional discrete breathers in fcc metals, Comp. Mater. Sci. 182, 109737 (2020).
- [49] O. V. Bachurina, R. T. Murzaev, A. S. Semenov, E. A. Korznikova, and S. V. Dmitriev, Properties of Moving Discrete Breathers in Beryllium, Phys. Solid State 60, 989 (2018).
- [50] R. T. Murzaev, R. I. Babicheva, K. Zhou, E. A. Korznikova, S. Y. Fomin, V. I. Dubinko, and S. V. Dmitriev, Discrete breathers in alpha-uranium, Eur. Phys. J. B 89, 168 (2016).
- [51] R. T. Murzaev, A. A. Kistanov, V. I. Dubinko, D. A. Terentyev, and S. V. Dmitriev, Moving discrete breathers in bcc metals V, Fe and W, Comp. Mater. Sci. 98, 88 (2015).
- [52] D. A. Terentyev, A. V. Dubinko, V. I. Dubinko, S. V. Dmitriev, E. E. Zhurkin, and M. V. Sorokin, Interaction of discrete breathers with primary lattice defects in bcc Fe, Model. Simul. Mater. Sci. Eng. 23, 085007 (2015).
- [53] K.A. Krylova, I. P. Lobzenko, A. S. Semenov, A. A. Kudreyko, S. V. Dmitriev, Spherically localized discrete breathers in bcc metals V and Nb, Comp. Mater. Sci. 180, 1096957 (2019).
- [54] V. Dubinko, D. Laptev, D. Terentyev, S. V. Dmitriev, and K. Irwin, Assessment of discrete breathers in the metallic hydrides, Comp. Mater. Sci. 158, 389 (2019).

- [55] P. V. Zakharov, E. A. Korznikova, S. V. Dmitriev, E. G. Ekomasov, and K. Zhou, Surface discrete breathers in *Pt<sub>3</sub>Al* intermetallic alloy, Surf. Sci. **679**, 1 (2019).
- [56] M. D. Starostenkov, A. I. Potekaev, S. V. Dmitriev, P. V. Zakharov, A. M. Eremin, and V. V. Kulagina, Dynamics of Discrete Breathers in a *Pt<sub>3</sub>Al* Crystal, Russ. Phys. J. 58, 1353 (2016).
- [57] N. N. Medvedev, M. D. Starostenkov, and M. E. Manley, Energy localization on the Al sublattice of  $Pt_3Al$  with  $L1_2$  order, J. Appl. Phys. **114**, 213506 (2013).
- [58] J. A. Baimova, E. A. Korznikova, I. P. Lobzenko, and S. V. Dmitriev, Discrete breathers in carbon and hydrocarbon nanostructures, Rev. Adv. Mater. Sci. 42, 68 (2015).
- [59] B. Liu, J. A. Baimova, S. V. Dmitriev, X. Wang, H. Zhu, and K. Zhou, Discrete breathers in hydrogenated graphene, J. Phys. D: Appl. Phys. 46, 305302 (2013).
- [60] E. A. Korznikova, J. A. Baimova, and S. V. Dmitriev, Effect of strain on gap discrete breathers at the edge of armchair graphene nanoribbons, Europhys. Lett. **102**, 60004 (2013).
- [61] J. A. Baimova, S. V. Dmitriev, and K. Zhou, Discrete breather clusters in strained graphene, Europhys. Lett. 100, 36005 (2012).
- [62] E. A. Korznikova, A. V. Savin, Yu. A. Baimova, S. V. Dmitriev, and R. R. Mulyukov, Discrete breather on the edge of the graphene sheet with the armchair orientation, JETP Lett. 96, 222 (2012).
- [63] A. V. Savin and Yu. S. Kivshar, Nonlinear breatherlike localized modes in C<sub>60</sub> nanocrystals, Phys. Rev. B 85, 125427 (2012).
- [64] Y. Yamayose, Y. Kinoshita, Y. Doi, A. Nakatani, and T. Kitamura, Excitation of intrinsic localized modes in a graphene sheet, Europhys. Lett. 80, 40008 (2007).
- [65] T. Shimada, D. Shirasaki, and T. Kitamura, Stone-Wales transformations triggered by intrinsic localized modes in carbon nanotubes, Phys. Rev. B 81, 035401 (2010).
- [66] Y. Kinoshita, Y. Yamayose, Y. Doi, A. Nakatani, and T. Kitamura, Selective excitations of intrinsic localized modes of atomic scales in carbon nanotubes, Phys. Rev. B 77, 024307 (2008).
- [67] Y. Doi and A. Nakatani, Numerical Study on Unstable Perturbation of Intrinsic Localized Modes in Graphene, J. Solid Mech. Mater. Eng. 6, 71 (2012).
- [68] L. Z. Khadeeva, S. V. Dmitriev, and Yu. S. Kivshar, Discrete breathers in deformed graphene, JETP Lett. 94, 539 (2011).

- [69] E. Barani, I. P. Lobzenko, E. A. Korznikova, E. G. Soboleva, S. V. Dmitriev, K. Zhou, and A. Moradi Marjaneh, Transverse discrete breathers in unstrained graphene, Eur. Phys. J. B 90, 38 (2017).
- [70] I. Evazzade, I. P. Lobzenko, E. A. Korznikova, I. A. Ovid'ko, M. R. Roknabadi, and S. V. Dmitriev, Energy transfer in strained graphene assisted by discrete breathers excited by external ac driving, Phys. Rev. B 95, 035423 (2017).
- [71] E. Barani, E. A. Korznikova, A. P. Chetverikov, K. Zhou, and S. V. Dmitriev, Gap discrete breathers in strained boron nitride, Phys. Lett. A 381, 3553 (2017).
- [72] A. P. Chetverikov, K. S. Sergeev, and V. D. Lakhno, Trapping and transport of charges in DNA by mobile discrete breathers, Math. Biol. Bioinf. 13, t59 (2018).
- [73] F. Piazza and Y.-H. Sanejouand, Discrete breathers in protein structures, Phys. Biol. 5, 026001 (2008).
- [74] B. Juanico, Y.-H. Sanejouand, F. Piazza, and P. De Los Rios, Discrete Breathers in Nonlinear Network Models of Proteins, Phys. Rev. Lett. 99, 238104 (2007).
- [75] M. Peyrard, S. Cuesta-López, and G. James, Nonlinear Analysis of the Dynamics of DNA Breathing, J. Biol. Phys. 35, 73 (2009).
- [76] M. E. Manley, Impact of intrinsic localized modes of atomic motion on materials properties, Acta Mater. 58, 2926 (2010).
- [77] Y. Ming, D.-B. Ling, H.-M. Li, and Z.-J. Ding, Energy thresholds of discrete breathers in thermal equilibrium and relaxation processes, Chaos 27, 063106 (2017).
- [78] D. Xiong, D. Saadatmand, and S. V. Dmitriev, Crossover from ballistic to normal heat transport in the  $\phi^4$  lattice: If nonconservation of momentum is the reason, what is the mechanism?, Phys. Rev. E **96**, 042109 (2017).
- [79] J. Wang, S. V. Dmitriev, and D. Xiong, Thermal transport in long-range interacting Fermi-Pasta-Ulam chains, Phys. Rev. Research 2, 013179 (2020).
- [80] L. Z. Khadeeva and S. V. Dmitriev, Lifetime of gap discrete breathers in diatomic crystals at thermal equilibrium, Phys. Rev. B 84, 144304 (2011).
- [81] A. A. Kistanov and S. V. Dmitriev, Spontaneous excitation of discrete breathers in crystals with the NaCl structure at elevated temperatures, Phys. Solid State 54, 1648 (2012).
- [82] M. V. Ivanchenko, O. I. Kanakov, V. D. Shalfeev, and S. Flach, Discrete breathers in transient processes and thermal equilibrium, Physica D 198, 120 (2004).

- [83] M. Eleftheriou and S. Flach, Discrete breathers in thermal equilibrium: distributions and energy gaps, Physica D 202, 142 (2005).
- [84] B. Gershgorin, Yu. V. Lvov, and D. Cai, Renormalized waves and discrete breathers in  $\beta$ -Fermi-Pasta-Ulam chains, Phys. Rev. Lett. **95**, 264302 (2005).
- [85] M. Eleftheriou, S. Flach, and G. P. Tsironis, Breathers in one-dimensional nonlinear thermalized lattice with an energy gap, Physica D 186, 20 (2003).
- [86] F. Hadipour, D. Saadatmand, M. Ashhadi, A. Moradi Marjaneh, I. Evazzade, A. Askari, and S. V. Dmitriev, Interaction of phonons with discrete breathers in one-dimensional chain with tunable type of anharmonicity, Phys. Lett. A 384, 126100 (2020).
- [87] G. P. Tsironis and S. Aubry, Slow Relaxation Phenomena Induced by Breathers in Nonlinear Lattices, Phys. Rev. Lett. 77, 5225 (1996).
- [88] R. Reigada, A. Sarmiento, and K. Lindenberg, Asymptotic dynamics of breathers in Fermi-Pasta-Ulam chains, Phys. Rev. E 66, 046607 (2002).
- [89] A. Bikaki, N. K. Voulgarakis, S. Aubry, and G. P. Tsironis, Energy relaxation in discrete nonlinear lattices, Phys. Rev. E 59, 1234 (1999).
- [90] F. Piazza, S. Lepri, and R. Livi, Cooling nonlinear lattices toward energy localization, Chaos 13, 637 (2003).
- [91] M. Eleftheriou, S. Lepri, R. Livi, and F. Piazza, Stretched-exponential relaxation in arrays of coupled rotators, Physica D 204, 230 (2005).
- [92] F. Piazza, S. Lepri, and R. Livi, Slow energy relaxation and localization in 1D lattices, J. Phys. A: Math. Gen. 34, 9803 (2001).
- [93] F. Piazza, P. De Los Rios, and Y.-H. Sanejouand, Slow Energy Relaxation of Macromolecules and Nanoclusters in Solution, Phys. Rev. Lett. 94, 145502 (2005).
- [94] R. Reigada, A. Sarmiento, and K. Lindenberg, Energy relaxation in nonlinear onedimensional lattices, Phys. Rev. E 64, 066608 (2001).
- [95] R. Reigada, A. Sarmiento, and K. Lindenberg, Energy relaxation in Fermi–Pasta–Ulam arrays, Physica A 305, 467 (2002).
- [96] R. Reigada, A. Sarmiento, and K. Lindenberg, Breathers and thermal relaxation in Fermi– Pasta–Ulam arrays, Chaos 13, 646 (2003).
- [97] G. P. Tsironis, A. R. Bishop, A. V. Savin, and A. V. Zolotaryuk, Dependence of thermal conductivity on discrete breathers in lattices, Phys. Rev. E 60, 6610 (1999).

- [98] V. M. Burlakov and S. Kiselev, Molecular-dynamics simulation of the decay kinetics of uniform excitation of an anharmonic 1D chain, Sov. Phys. JETP 72, 854 (1991).
- [99] V. V. Mirnov, A. J. Lichtenberg, and H. Guclu, Chaotic breather formation, coalescence, and evolution to energy equipartition in an oscillatory chain, Physica D 157, 251 (2001).
- [100] K. Ullmann, A. J. Lichtenberg, and G. Corso, Energy equipartition starting from high-frequency modes in the Fermi–Pasta–Ulam  $\beta$  oscillator chain, Phys. Rev. E **61**, 2471 (2000).
- [101] Yu. A. Kosevich and S. Lepri, Modulational instability and energy localization in anharmonic lattices at finite energy density, Phys. Rev. B 61, 299 (2000).
- [102] T. Cretegny, T. Dauxois, S. Ruffo, and A. Torcini, Localization and equipartition of energy in the β-FPU chain: Chaotic breathers, Physica D 121, 109 (1998).
- [103] B. Tang and K. Deng, Discrete breathers and modulational instability in a discrete  $\phi^4$  nonlinear lattice with next-nearest-neighbor couplings, Nonlinear Dyn. 88, 2417 (2017).
- [104] E. A. Korznikova, D. V. Bachurin, S. Yu. Fomin, A. P. Chetverikov, and S. V. Dmitriev, Instability of vibrational modes in hexagonal lattice, Eur. Phys. J. B 90, 23 (2017).
- [105] L. Kavitha, A. Mohamadou, E. Parasuraman, D. Gopi, N. Akila, and A. Prabhu, Modulational instability and nano-scale energy localization in ferromagnetic spin chain with higher order dispersive interactions, J. Magn. Magn. Mat. 404, 91 (2016).
- [106] L. Kavitha, E. Parasuraman, D. Gopi, A. Prabhu, and R. A. Vicencio, Nonlinear nano-scale localized breather modes in a discrete weak ferromagnetic spin lattice, J. Magn. Magn. Mat. 401, 394 (2016).
- [107] K. Ikeda, Y. Doi, B. F. Feng, and T. Kawahara, Chaotic breathers of two types in a twodimensional Morse lattice with an on-site harmonic potential, Physica D 225, 184 (2007).
- [108] E. A. Korznikova, A. Y. Morkina, M. Singh, A. M. Krivtsov, V. A. Kuzkin, V. A. Gani, Yu. V. Bebikhov, and S. V. Dmitriev, Effect of discrete breathers on macroscopic properties of the Fermi-Pasta-Ulam chain, Eur. Phys. J. B 93, 123 (2020).
- [109] D. Saadatmand, D. Xiong, V. A. Kuzkin, A. M. Krivtsov, A. V. Savin, and S. V. Dmitriev, Discrete breathers assist energy transfer to ac-driven nonlinear chains, Phys. Rev. E 97, 022217 (2018).
- [110] N. S. Bakhvalov, Numerical methods: analysis, algebra, ordinary differential equations, MIR Publishers, Moscow, 1977.
- [111] Ch. Skokos, E. Gerlach, J. D. Bodyfelt, G. Papamikos, and S. Eggl, High order three part

split symplectic integrators: Efficient techniques for the long time simulation of the disordered discrete nonlinear Schrödinger equation, Phys. Lett. A **378**, 1809 (2014).

- [112] B. Senyange and Ch. Skokos, Computational efficiency of symplectic integration schemes: application to multidimensional disordered Klein–Gordon lattices, Eur. Phys. J. Spec. Top. 227, 625 (2018).
- [113] C. Danieli, B. M. Manda, T. Mithun, and C. Skokos, Computational efficiency of numerical integration methods for the tangent dynamics of many-body Hamiltonian systems in one and two spatial dimensions, Mathematics in Engineering 1, 447 (2019).
- [114] P. Poggi and S. Ruffo, Exact solutions in the FPU oscillator chain, Physica D 103, 251 (1997).
- [115] G. M. Chechin, D. S. Ryabov, and K. G. Zhukov, Stability of low-dimensional bushes of vibrational modes in the Fermi–Pasta–Ulam chains, Physica D 203, 121 (2005).
- [116] G. M. Chechin and S. A. Shcherbinin, Delocalized periodic vibrations in nonlinear LC and LCR electrical chains, Commun. Nonlinear Sci. Numer. Simulat. 22, 244 (2015).
- [117] C. Danieli, D. K. Campbell, and S. Flach, Intermittent many-body dynamics at equilibrium, Phys. Rev. E 95, 060202(R) (2017).
- [118] C. Danieli, T. Mithun, Y. Kati, D. K. Campbell, and S. Flach, Dynamical glass in weakly nonintegrable Klein-Gordon chains, Phys. Rev. E 100, 032217 (2019).
- [119] S. Flach, M. V. Ivanchenko, and O. I. Kanakov, q-breathers in Fermi-Pasta-Ulam chains: Existence, localization, and stability, Phys. Rev. E 73, 036618 (2006).
- [120] M. G. Velarde, W. Ebeling, and A. P. Chetverikov, Thermal solitons and solectrons in 1D anharmonic lattices up to physiological temperatures, Int. J. Bifurcat. Chaos 18, 3815 (2008).
- [121] A. P. Chetverikov, W. Ebeling, and M. G. Velarde, Dissipative solitons and complex currents in active lattices, Int. J. Bifurcat. Chaos 16, 1613 (2006).
- [122] Yu. S. Kivshar and M. Peyrard, Modulational instabilities in discrete lattices, Phys. Rev. A 46, 3198 (1992).
- [123] M. Eleftheriou, B. Dey, and G. P. Tsironis, Compactlike breathers: Bridging the continuous with the anticontinuous limit, Phys. Rev. E 62, 7540 (2000).
- [124] B. Dey, M. Eleftheriou, S. Flach, and G. P. Tsironis, Shape profile of compactlike discrete breathers in nonlinear dispersive lattice systems, Phys. Rev. E 65, 017601 (2001).
- [125] A. Beléndez, T. Beléndez, F. J. Martínez, C. Pascual, M. L. Alvarez, and E. Arribas,

Exact solution for the unforced Duffing oscillator with cubic and quintic nonlinearities, Nonlinear Dyn. **86**, 1687 (2016).

- [126] J. L. Marin and S. Aubry, Breathers in nonlinear lattices: Numerical calculation from the anticontinuous limit, Nonlinearity 9, 1501 (1996).
- [127] O. M. Braun and Yu. S. Kivshar, Nonlinear dynamics of the Frenkel–Kontorova model, Phys. Rep. 306, 1 (1998).