Improving the Josephson energy in High-T_c superconducting junctions for ultra-fast electronics

Navarro Henry^{1*,†}, Sirena Martin^{1,2}, Haberkorn Nestor^{1,2}.

¹Instituto Balseiro, Universidad Nacional de Cuyo and Comisión Nacional de Energía Atómica, Av. Bustillo 9500, 8400 San Carlos de Bariloche, Argentina.

²Comisión Nacional de Energía Atómica and Consejo Nacional de Investigaciones Científicas y Técnicas, Centro Atómico Bariloche, Av. Bustillo 9500, 8400 San Carlos de Bariloche, Argentina.

KEYWORDS: Josephson junctions; High-T_c superconductors; thin film.

We report the electrical transport in vertical Josephson tunnel junctions (area 400 μ m2) using GdBa₂Cu₃O_{7- δ} electrodes and SrTiO₃ as an insulating barrier (with thicknesses between 1 nm and 4 nm). The results show Josephson coupling for junctions with SrTiO₃ barriers of 1 nm and 2 nm. The latter displays a Josephson of 8.9 mV at 12 K. This value is larger than the usually observed in planar arrays of junctions. Our results are promising for the development of superconducting electronic devices in the terahertz regime.

The development of tunnel Josephson junctions (JJ) is of technological relevance for many applications going from superconducting quantum interference devices (SQUIDS), to radiation detectors and rapid single flux quantum (RSFQ) digital electronic circuits^{1,2,3,4,5}. Most of them require close-packed arrays of junctions, whose characteristic critical current I_c and normal state resistance R_n have to be uniform over large areas and on large scales from a few to tens of thousands of junctions. The use of high- T_c superconductors (HTS) in JJ, due to the large superconducting gap and operating temperature range⁶, offers numerous advantages over other superconducting materials such as Nb⁷, nitrides⁸ and MgB₂^{9,10}. The large superconducting gap corresponds to a higher Josephson energy, increasing the devices frequency operation rates, relaxing the cooling requirements and reducing significantly the influence of the thermal noise. Most research in JJ based on HTS such as YBa₂Cu₃O_{7-δ} is oriented to planar arrays developed using ion irradiation ^{11,12}, edge ramp^{13,14} and bicrystals^{15,16}. The design and fabrication of vertical JJs allows an increased functionality by using barriers with different electronic and magnetic properties. Nevertheless, few successful reports have been published to this date. The main obstacle for the design of vertical tunnel junctions (TJ) using HTS is related to the 3D growth mechanism usually observed in thin films.

In this letter, we report the electrical properties of superconductor/ insulator /superconductor (SIS) vertical TJ's using GdBa₂CuO₃O₇ (GBCO) as superconducting electrodes and SrTiO₃ (STO) as the insulating barrier. The crystalline structure of GBCO/STO/GBCO trilayers was previously discussed in ref.¹⁷. The heterostructures display single phase with (00*l*) orientation. The STO surface displays steps which are mainly originated by the roughness of the bottom GBCO electrode (typical 1unit cell ~1.2 nm)¹⁸. The electronic homogeneity of the STO barrier as a function of the thickness was previously analyzed in GBCO/STO bilayers by

conducting atomic force microscopy at room temperature¹⁹. Conductivity maps indicate higher values at the borders of topological defects than in the terraces. The superconducting critical temperature (T_s) of 16 nm thick GBCO films is reduced ($T_s \sim 77$ K) in comparison with bulk specimens ($T_s \sim 90$ K). Moreover, for GBCO/insulator bilayers the T_s value decreases from ~ 77 K to ~ 40 K when the barrier thickness increases from 1 nm to 4 nm²⁰. The reduction in T_s could be related mainly with the stress induced by the substrate and the barrier, probably modifying the oxygen content²¹. In our research, the GBCO thickness has been selected by considering a trade-off between T_s and the presence of smooth surfaces^{16,20}.

The epitaxial GBCO/STO/GBCO trilayers were grown on STO using the conditions previously described in refs.18 and 19. The substrate temperature was kept at 730°C in an Ar (90%)/O₂(10%) mixture at a pressure of 400 mTorr. After deposition, the temperature was decreased to 500°C, and the O₂ pressure was increased to 100 Torr. Finally, the samples were cooled down to room temperature at a rate of 1.5° C/min. A 2 nm thick STO buffer layer was introduced to reduce the nucleation of 3D topological defects in the GBCO bottom electrode. The tunnel junctions design used 16 nm thick GBCO electrodes and a STO barrier with thickness (d_{STO}) of 1 nm, 2 nm, 3 nm, and 4 nm. Wherever used, the notations [G- d_{STO} -G] indicate a GBCO bottom and top electrodes and a STO barrier with thickness d (nm). The results presented in this work correspond to TJs with an area of 400 µm². The fabrication process includes successive steps of optical lithography and Argon ion milling²². To avoid electrical shorts while contacting the samples, the TJs were covered with a 100 nm thick SiO₂ layer.

Characteristic current-voltage (IV) curves were measured by using the standard four-point geometry in closed cycle refrigerator with a base temperature of 12 K. The current was applied

using a Keithley source. The magnetic field *H* parallel to the barrier surface was applied with a copper coil.

Figure 1 shows IV curves taken in the four studied samples for temperatures ranging from 12 K to 100 K. The slope of the IV curves (emphasized by the dotted line) corresponds to the normal-state junction resistance R_n . Josephson coupling is observed for STO barriers with thicknesses of 1 nm and 2 nm. The IV curves for [G-3-G] show features related to superconductivity below 35 K, however as we will discuss below, the effect does not correspond to Josephson coupling. The IV curves in [G-4-G] show features usually observed in metalinsulator-metal junctions¹⁷. The R_n values are 1.6 Ω [G-1-G], 99 Ω [G-2-G] and 550 Ω [G-3-G], indicating a significant increment in the resistance of the junctions when the STO thickness is increased. The gradual reduction of the T_s with the increment of the barrier thickness, previously reported in bilayers²⁰, is also manifested in the Josephson coupling temperature (T_J) , ranging from ~77 K for [G-1-G] to ~35 K for [G-3-G]. It is important to note that the IV curves for [G-1-G] show hysteresis, which is usually associated with an underdamped behavior, while the IV curves for [G-2-G] do not show hysteresis, corresponding to the overdamped behavior. For the latte, due to a higher Josephson energy, a reduced influence of thermal fluctuations leads to smaller variations in the switching behavior.

In order to verify the presence of Josephson coupling, we investigated the effect of the external magnetic field H perpendicular to the Josephson current. For that, we performed IV curves applying different magnetic fields. The expected field dependence of the I_c in the Fraunhofer patterns for rectangular Josephson junctions is given by:

$$I(H) = I_0 \left| \frac{\sin(\frac{\pi \Phi}{\Phi_0})}{\frac{\pi \Phi}{\Phi_0}} \right|, \text{ [eq. 1]}$$

here $I_0 = J_1 WL$ (J_1 the total current density, W and L the lengths of the junction), $\phi_0 = 2.07 \cdot 10^{-7}$ G·cm⁻², $\phi = H \cdot L \cdot d$ (with *d* being the effective junction thickness). Figures 2 *a* and *b* show the I_c versus H dependences for [G-1-G] and [G-2-G]. The measurements for [G-3-G] are not included because the I_c in this sample was not affected by the field. There are two typical characteristics to be considered in the Fraunhofer patterns observed for these two samples. The first refers to the node spacing and the second to the partial suppression of the current at the minimums. The node spacing in the samples takes place at $\Delta H \sim 30$ G. Using $\phi_0 = \Delta H \cdot A_{effective} = 30 \cdot L \cdot d$ with $L = 20 \,\mu\text{m}$, we obtain $d \sim 35$ nm. This value is in agreement with the total thickness of the junctions considering electrodes with thicknesses of ~16 nm and an STO of ~1-2 nm. The result indicates that in the limit of penetration depth $\lambda \gg d$, the value of ΔH could be tuned by changing the thickness of the electrodes. It is important to note that for bulk and optimal doped samples, $\lambda^{\text{GBCO}}(0) \sim 120$ nm. This value increases as T_s is reduced. Following we will discuss the partial suppression of the current at the nodes. Equation 1 predicts that the critical current vanishes for ϕ = $n \cdot \phi_0$. However, a residual current was measured at the nodes for [G-1-G] and [G-2-G] samples. The main reason for this behavior could be related to the presence of pinholes. As we have shown previously for GBCO/STO bilayers, the electrical conductivity at the border of topological defects is significantly higher than the one in the terraces^{19,20}. If the borders of the 3D defects are pinholes (short circuits), I_c is given by two different contributions: Josephson I_J (terraces) and pinholes I_p (borders of 3D defects). According to this scenario, I_J decreases faster than I_p when the STO thickness is increased. This agrees with the fact that our measurements indicate that $I_c \sim I_p$ for [G-3-G] (see below).

It is important to mention that the IV curves for [G-3-G] display a different behavior than [G-1-G] and [G-2-G] (see Fig. 3). No Josephson coupling was observed for this sample,

suggesting that the measured superconducting current originates in the electrodes and propagates through pinholes. When the polarization is up, the curves show a step-like transition to a normal state (current is injected from the top to the bottom electrode), however, when the polarization is inverted the normal state remains until a characteristic voltage where a reentrant superconducting state is observed. Suppression of the superconducting state with polarization has been previously observed in superconducting/ferroelectric (FE) bilayers²³. It is known that ferroelectricity can appear in strained STO²⁴. In this scenario, the jumps for the increment / decrement of the resistance could be originated by the switching of the FE domains²⁵. The asymmetric properties for the polarization could be related to different T_s for the bottom and top electrodes. Although in [G-3-G] the IV curve is dominated by pinholes ($I_p \sim I_c$), the results suggest that in JJ with FE barriers the I_J could be tuned by changing the polarization. It is important to note, that no features related to FE are observed in [G-4-G], which may be related to the fact that usually the strain at the interfaces relaxes at around 3 nm²⁶.

Figure 4 shows the temperature dependence of I_cR_n for [G-1-G] and [G-2-G]. For SIS with identical superconductors, the theoretical temperature dependence of I_cR_n is limited by the gap as

$$I_c R_n = \frac{\pi \Delta(T)}{2e} tanh \frac{\Delta(T)}{2kT}$$
, [eq. 2]

where $\Delta(T) = \Delta(0) tanh \left\{ 1.82 \left[1.018 \left(\frac{T_c}{T} - 1 \right) \right]^{0.51} \right\}^{27}$ and $\Delta(0) = 1.76kT_c$. It is important to note that for *d*-wave superconductors the $I_c(T)$ curves could display a non-monotonic behavior due to changes in the superconducting lobes that contribute to the tunneling²⁸ (not considered in our analysis). The results show that at 12 K (our lower temperature), the I_cR_n value is strongly affected by the barrier thickness and by the reduction in the T_s of the electrodes. The [G-1-G] displays I_cR_n (12 K) = 4.2 mV and systematically decreases to disappear close to 77 K. [G-2-G]

displays I_cR_n (12 K) = 8.9 mV and systematically decreases to disappear at approximately 44 K. A possible explanation for the reduction in its value for [G-1-G] could be related with the barrier uniformity covering the base electrode. A not uniform covering of the electrode may result in junction areas with thick barrier that does not contribute to the total I_J but provides a resistive shunt to the junction. Similar behavior (I_cR_n lower than the theoretical value) has been observed in MgB₂/TiB₂/MgB₂ junctions¹⁰. In our case, the performance of the junction is significantly improved for 2 nm STO barriers where a higher covering of the electrode is expected.

The value of $I_c R_n$ (12 K) = 8.9 mV observed for [G-2-G] is close to de predictions for SIS for superconductors with $T_s \sim 40$ K. The value is much larger than that generally observed in NbN²⁹ and MgB₂³⁰ tunnel junctions. Moreover, the obtained value is larger than the ones usually observed in planar TJ fabricated using YBCO^{31,32}. The results suggest that larger values of $I_c R_n$ could be achieved increasing the T_c of the bottom electrode. The large Josephson energy is evidenced from the IV curves. High $I_c R_n$ values are of great importance to increase the working frequency for RSFQ devices and superconducting detectors. Using High-T_c with high Josephson energies allows reaching the Terahertz regime with time-resolved sub picoseconds detection. Additionally, increasing the Josephson energy is fundamental to overcome temperature limitations in the operation of superconducting devices.

In summary, the presence of Josephson coupling is reported for GBCO/STO/GBCO tunnel junctions for STO barriers with thicknesses of 1 nm and 2 nm. The I_cR_n values are affected by the presence of pinholes and fluctuations in the barrier thickness. We found that the I_c could be divided in the contribution of Josephson coupling and pinholes. For thin insulator barriers, the presence of short circuits tends to reduce the I_cR_n value. The $I_cR_n(12 \text{ K}) = 8.9 \text{ mV}$ observed for 2 nm thick STO is close to the theoretical prediction for TJ with $T_c \sim 40 \text{ K}$. Our results are promising for the development of JJ based electrical circuits going to the terahertz regime and reducing the influence of thermal noise.

FIGURES.

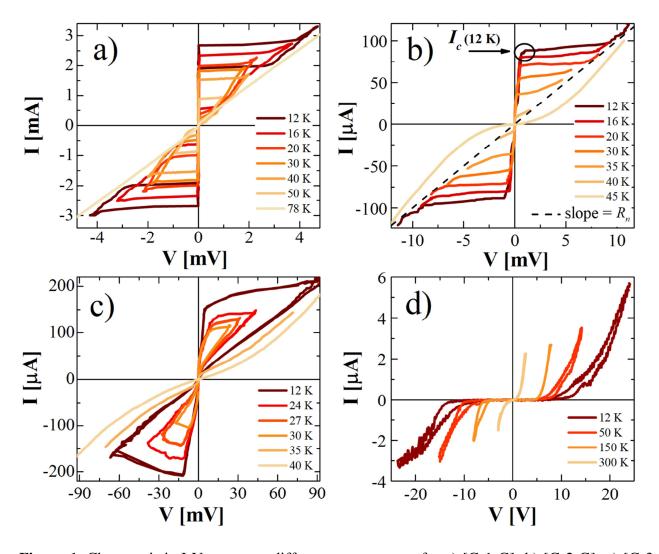


Figure 1. Characteristic I-V curves at different temperatures for a) [G-1-G]; b) [G-2-G]; c) [G-3-G]; and d) [G-4-G]. The curves are obtained applying current and measuring voltage. Josephson coupling is observed for JJ with STO barriers of 1 nm and 2 nm. The criteria for the determination of I_c and R_n are indicated in b).

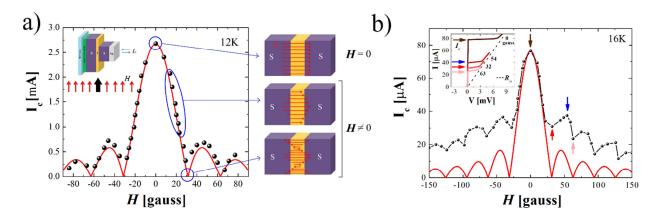


Figure 2. I_c modulation by an external magnetic field for: a) [G-1-G]; b) [G-2-G]. The straight lines correspond to the fit for an ideal Josephson junction using equation 1. Inset a) shows a schematic tunnel junction and the magnetic field configuration. The right part of the panel a) shows a schematic representation of the effect of the magnetic field on the tunneling currents in a uniform junction. Inset b) shows typical I-V curves obtained at 16 K for different applied magnetic fields. The curves are obtained fixing the magnetic field, applying a current and measuring the voltage.

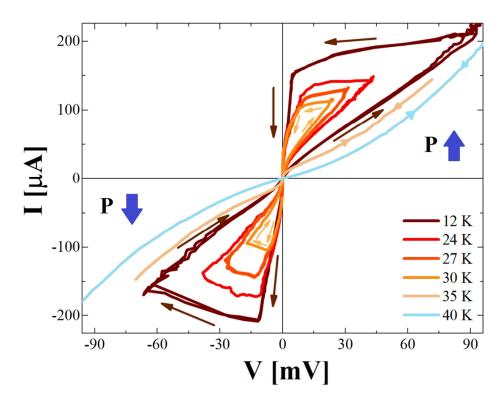


Figure 3. Current versus voltage measurements for [G-3-G] at different temperatures. The arrows indicate the path in which the current is applied. P indicates the direction of the polarization (up: from bottom electrode to top electrode; down: from top electrode to bottom electrode). The curves are obtained applying current and measuring voltage. Hysteretic behavior is observed for temperatures below 30 K.

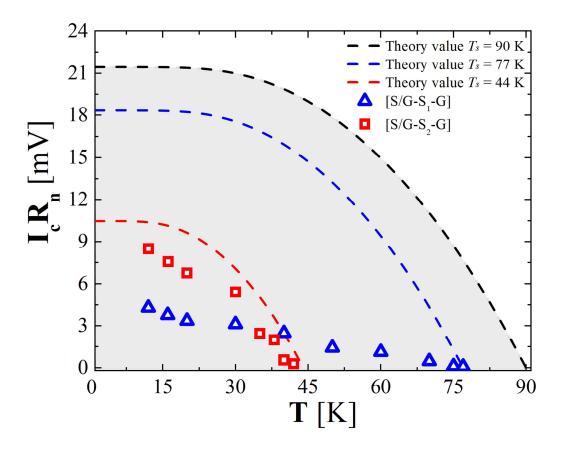


Figure 4. Comparison of $I_c R_n$ measured in [G-1-G] and [G-2-G] with the theoretical expectations according to the equation 2. The dashed lines correspond to the expected values considering T_S of 44 K, 77 K and 90 K.

AUTHOR INFORMATION

Corresponding Author

*E-mail: hnavarro@physics.ucsd.edu

Present Addresses

†Department of Physics and Center for Advanced Nanoscience, University of California, San

Diego, La Jolla, California 92093, USA.

Author Contributions

The manuscript was written through contributions of all authors. All authors have given approval to the final version of the manuscript.

Funding Sources

ANPCYT (PICT 2015-2171)

Notes

The authors declare no competing financial interest.

ACKNOWLEDGMENT

This work was partially supported by the ANPCYT (PICT 2015-2171). HN, MS and NH are members of the Instituto de Nanociencia y Nanotecnología CNEA-CONICET (Argentina).

REFERENCES

(2) Friedrich, S. Superconducting Tunnel Junction Photon Detectors: Theory and Applications. J. Low Temp. Phys. (2008), 151, 277-286.

(3) Virtanen, P.; Ronzani, A.; Giazotto, F. Josephson Photodetectors via Temperature-to-Phase Conversion. *Phys. Rev Appl.* (2018), 9, 054027.

(4) Mitchell, E.; Hannam, K.; Lazar, J.; Leslie, K.; Lewis, C.; Grancea, A.; Keenan, S.; Lam, S.; Foley, C. 2D SQIF arrays using 20.000 YBCO high Rn Josephson junctions. *Supercond. Sci. Technol.* 2016, 29, 06LT01.

(5) Mukhanov, O.; Inamdar, A.; Filippov, T.; Sahu, A.; Sarwana, S.; Semenov, V. Superconductor components for direct digital synthesizer. *IEEE Trans. Appl. Supercond.* (2007), 17, 416-421.

(6) Dagan, Y.; Krupke, R.; Deutscher, G. Determination of the superconducting gap in YBa₂Cu₃O_{7- δ} by tunneling experiments under magnetic fields. *Phys. Rev. B.* (2000), 62, 146.

⁽¹⁾ Koelle, D.; Kleiner, R.; Ludwig, F.; Dantsker, E.; Clarke, J. High-transition-temperature superconducting quantum interference devices. *Rev. Mod. Phys.* (1999), 71, 631.

(7) Lacquaniti, V.; Andreone, D.; De Leo, N.; Fretto, M.; Sosso, A.; Belogolovskii, M. Engineering Overdamped Niobium-Based Josephson Junctions for Operation Above 4.2 K. *IEEE Trans. Appl. Supercond.* (2009), 19, 234.

(8) Wang, Z.; Terai, H.; Qiu, W.; Makise, K.; Uzawa, Y.; Kimoto, K.; Nakamura, Y. High-quality epitaxial NbN/AlN/NbN tunnel junctions with a wide range of current density. *Appl. Phys. Lett.* (2013), 102, 142604.

(9) Burnell, G.; Kang, D.; Lee, H; Moon, S.; Oh, B.; Blamire, M. Planar superconductor-normal-superconductor Josephson junctions in MgB₂. *Appl. Phys. Lett.* (2001),79, 3464.

(10) Galan, E.; Cunnane, D.; Xi, X, X.; Chen, K. Sandwich-type MgB₂/TiB₂/MgB₂ Josephson junctions. *Supercond. Sci. Technol.* (2014), 27, 065015.

(11) Booij, W.; Pauza, A.; Tarte, E.; Moore, D.; Blamire. M. Proximity coupling in high- T_c Josephson junctions produced by focused electron beam irradiation. *Phys. Rev. B.* (1997), 55, 14600-14609.

(12) Cybart, S.; Cho, E.; Wong, T.; Wehlin, B.; Ma, M.; Huynh, C.; Dynes, R. Nano Josephson superconducting tunnel junctions in YBa₂Cu₃O_{7- δ} directly patterned with a focused helium ion beam. *Nat. Nanotechnol.* (2015), 10, 598.

(13) Moeckly, B.; Char, K. Properties of interface-engineered high T_c Josephson junctions. *Appl. Phys. Lett.* (1997), 71, 2526.

(14) Oh, B.; Choi, Y.; Moon, S.; Kim, H.; Min, B. $YBa_2Cu_3O_{7-\delta}$ / $NdBa_2Cu_3O_{7-\delta}$ / $YBa_2Cu_3O_{7-\delta}$ edge junctions and SQUIDS. *Appl. Phys. Lett.* (1996), 69, 2288.

(15) Babcock, S.; Cai, X.; Kaiser, D.; Larbalestier, D. Weak-link-free behaviour of high-angle $YBa_2Cu_3O_{7-\delta}$ grain boundaries in high magnetic fields. *Nature*. (1990), 347, 167-169.

(16) Boris, A.; Rydh, A.; Golod, T.; Motzkau, H.; Klushin, A.; Krasnov, V. Evidence for Nonlocal Electrodynamics in Planar Josephson Junctions. *Phys. Rev. Lett.* (2013), 111, 117002.

(17) Navarro H.; Sirena, M.; González J.; Troiani, H.; del Corro, P.; Granell, P.; Golmar, F.; Haberkorn, N. Electrical transport across nanometric SrTiO₃ and BaTiO₃ barriers in conducting/ insulator/ conducting junctions. *Mater. Res. Express.* (2018) 5, 016408.

(18) Navarro, H.; Sirena, M.; Kim, J.; Haberkorn, N. Smooth surfaces in very thin $GdBa_2Cu_3O_{7-\delta}$ films for application in superconducting tunnel junctions. *Physica C*. (2015), 510, 21-26.

(19) Sirena, M.; Avilés, L.; Haberkorn, N. High transition temperature superconductor/insulator bilayers for the development of ultra-fast electronics. *Appl. Phys. Lett.* (2013), 103, 052902.

(20) Navarro, H.; Yang, I; Sirena, M.; Kim, J.; Haberkorn, N. Characterization of the insulator barrier and the superconducting transition temperature in $GdBa_2Cu_3O_{7-\delta}/BaTiO_3$ bilayers for application in tunnel junctions. J. Appl. Phys. (2015), 118, 45308.

(21) Wuyts, B.; Moshchalkov, V.; Bruynseraede, Y. Resistivity and Hall effect of metallic oxygen-deficient $YBa_2Cu_3O_x$ films in the normal state. *Phys. Rev. B.* (1996), 53, 9418.

(22) Kroger Harry. Superconductive tunnel junction device and method of manufacture. US Patent: US4421785, Assignee to Sperry Corporation, New York, (1980).

(23) Crassous, A.; Bernard, R.; Fusil, S.; Bouzehouane, K.; Le Bourdais, D.; Enouz-Vedrenne, S.; Briatico, J.; Bibes, M.; Barthélémy, A.; Villegas, J. Nanoscale Electrostatic Manipulation of Magnetic Flux Quanta in Ferroelectric/Superconductor BiFeO₃/YBa₂Cu₃O_{7-δ} Heterostructures. *Phys. Rev. Lett.* (2011), 107, 247002.

(24) Haeni, J.; Irvin, P.; Chang, W.; Uecker, R.; Reiche, P.; Li, L.; Choudhury, S.; Tian, W.; Hawley, M.; Craigo, B.; Tagantsev, A.; Pan, X.; Streiffer, S.; Chen, L.; Kirchoefer, S.; Levy, J.; Schlom, D. Room-temperature ferroelectricity in strained SrTiO₃. *Nature*. (2004), 430, 758–761.

(25) Kohlstedt, H.; Pertsev, N.; Rodríguez, J.; Waser, R. Theoretical current-voltage characteristics of ferroelectric tunnel junctions. *Phys. Rev. B*. (2005), 72, 125341.

(26) Niebieskikwiat, D.; Hueso, L.; Borchers, J.; Mathur, N.; Salamon, M. Nanoscale Magnetic Structure of Ferromagnet/Antiferromagnet Manganite Multilayers. *Phys. Rev. Lett.* (2007), 99, 247207.

(27) Carrington, A.; Manzano, F. Magnetic penetration depth of MgB₂. *Physica C*. (2003), 385, 205-214.

(28) Gabovich, A.; Voitenko, A. Anomalous temperature dependence of the stationary Josephson tunnel current in junctions between d-wave superconductors. *Low. Temp. Phys.* (2014), 40, 816.

(29) Wang, Z.; Terai, H.; Qiu, W.; Makise, K.; Uzawa, Y.; Kimoto, K.; Nakamura, Y. Highquality epitaxial NbN/AlN/NbN tunnel junctions with a wide range of current density. *Appl. Phys. Lett.* (2013), 102, 142604.

(30) Burnell, G.; Kang, D.; Lee, H.; Moon, S.; Oh, B.; Blamire, M. Planar superconductornormal-superconductor Josephson junctions in MgB₂. *Appl. Phys. Let.* (2001), 79, 3464.

(31) Bergeal, N.; Lesueur, J.; Sirena, M.; Aprili, M.; Contour, J.; Leridon, B. Using ion irradiation to make high-Tc Josephson junctions. *J. Appl. Phys.* (2007), 102, 083903.

(32) Mitchell, E.; Foley, C. YBCO step-edge junctions with high I_cR_n . *Supercond. Sci. Technol.* (2010), 23, 065007.