FIMP dark matter candidate(s) in a B - L model with inverse seesaw mechanism

Waleed Abdallah,^{1,2} Sandhya Choubey^{1,3} and Sarif Khan^{1,4}

¹Harish-Chandra Research Institute, HBNI, Chhatnag Road, Jhunsi, Allahabad 211019, India

²Department of Mathematics, Faculty of Science, Cairo University, Giza 12613, Egypt

³Department of Physics, School of Engineering Sciences, KTH Royal Institute of Technology, AlbaNova University Center, 106 91 Stockholm, Sweden

⁴Institut für Theoretische Physik, Georg-August-Universität Göttingen, Friedrich-Hund-Platz 1, Göttingen, D-37077 Germany

E-mail:

waleedabdallah@hri.res.in, sandhya@hri.res.in, sarifkhan@hri.res.in

ABSTRACT: The non-thermal dark matter (DM) production via the so-called freeze-in mechanism provides a simple alternative to the standard thermal WIMP scenario. In this work, we consider a popular $U(1)_{B-L}$ extension of the standard model (SM) in the context of inverse seesaw mechanism which has at least one (fermionic) FIMP DM candidate. Due to the added \mathbb{Z}_2 symmetry, a SM gauge singlet fermion, with mass of order keV, is stable and can be a warm DM candidate. Also, the same \mathbb{Z}_2 symmetry helps the lightest right-handed neutrino, with mass of order GeV, to be a stable or long-lived particle by making a corresponding Yukawa coupling very small. This provides a possibility of a two component DM scenario as well. Firstly, in the absence of a GeV DM component (*i.e.*, without tuning its corresponding Yukawa coupling to be very small), we consider only a keV DM as a single component DM, which is produced by the freeze-in mechanism via the decay of the extra Z' gauge boson associated to $U(1)_{B-L}$ and can consistently explain the DM relic density measurements. In contrast with most of the existing literature, we have found a reasonable DM production from the annihilation processes. After numerically studying the DM production, we show the dependence of the DM relic density as a function of its relevant free parameters. We use these results to obtain the parameter space regions that are compatible with the DM relic density bound. Secondly, we study a two component DM scenario and emphasize that the current DM relic density bound can be satisfied for a wide range of parameter space.

KEYWORDS: Beyond Standard Model, Neutrino Physics, Dark Matter, Cosmology of Theories Beyond the SM

Contents

1	Introduction	1
2	B-L model with inverse seesaw scenario and neutrino masses	3
3	Warm DM as FIMP	7
4	Two component FIMP dark matter	14
	4.1 Region I: $M_{Z'} > 2M_{\nu_{H}^{1}}$	16
	4.2 Region II: $M_{Z'} < 2M_{\nu_H^1}$	18
5	Conclusion	19
\mathbf{A}	Analytical expression of the collision terms	20

1 Introduction

The standard model (SM) is a very successful theory in describing nature. The discovery of the last missing piece of the SM, *viz.*, the Higgs boson, further increases its concreteness. In spite of its tremendous success, the SM can not explain a number of phenomena - two of the most important ones being the presence of dark matter (DM) and non-zero neutrino mass. Presence of DM in the universe is a very well established fact. The first indication of DM came from the observation of Galactic velocities within the Coma cluster by Fritz Zwicky in 1933 [1], followed by the observation of galaxy rotation curves by Vera Rubin in 1970 [2]. Subsequently, the observation of bullet cluster [3] firmly confirmed the presence of DM. Currently the best measurement of the amount of DM present in the universe comes from the Planck data [4],

$$\Omega h^2 = 0.1199 \pm 0.0027 \text{ at } 68\% \text{ CL}, \qquad (1.1)$$

where h is the reduced Hubble parameter and of order unity. Unfortunately, the SM does not have any fundamental particle which can be a viable DM candidate. Therefore, to address the issue of DM from particle physics point of view, we need to extend the SM particle content and/or its gauge group. One of the most promising scenarios is to consider the DM candidate as a Weakly Interacting Massive Particle (WIMP) [5, 6], which is produced in the early universe through the thermal freeze-out mechanism [5, 6]. However, WIMP type DM attracts stringent bounds from direct and indirect detection experiments [7-14]. In particular, a large portion of the parameter space in the spin independent/dependent WIMP-nucleon cross section and DM mass plane is ruled out by the direct detection (DD) bounds. Moreover, in near future with increasing sensitivity of the DD experiments [7-11], these bounds might touch the so-called neutrino floor [15, 16]. In this work, we follow a non-thermal way of DM production, *viz.*, via the freeze-in mechanism [17]. In this scenario, the DM is very feebly interacting with the other particles, and as a result never achieves thermal equilibrium in the early universe with the cosmic soup. Hence it is named Feebly Interacting Massive Particles (FIMPs). Due to their very feeble interactions, FIMPs easily escape the above mentioned DD bounds while satisfying the measured value for the DM relic density [17–25].

On the other hand, results of the neutrino oscillation experiments [26–36] have confirmed oscillations between neutrino flavours. Since neutrino flavour oscillations are a clear proof of the neutrinos being massive and mixed, the neutrino oscillation experiments contradict the SM which postulates that the neutrinos are massless. Consequently, in order to explain tiny neutrino masses, one has to extend the SM by adding new particles and/or additional gauge groups.

In the present work we explain the above two puzzles by extending the SM gauge group by a $U(1)_{B-L}$ gauge symmetry as a simple (minimal) and well motivated extension of the SM, where B is the baryon number and L is the lepton number. In addition to the extra neutral gauge boson Z' associated with the $U(1)_{B-L}$, an extra SM singlet scalar ϕ_H (charged under $U(1)_{B-L}$ to break B-L gauge symmetry spontaneously) is added in this simple extension, which leads to interesting signatures at the LHC [37–41]. Moreover, nine additional SM singlet fermions $(N_R^i \text{ and } S_{1,2}^i, i = 1, 2, 3)$ are needed to explain the naturally¹ small neutrino masses through the inverse seesaw mechanism [49–52]. These additional fermions are not only required to generate the tiny neutrino masses via the inverse seesaw mechanism but are also needed for the gauge anomaly cancellation. In such a framework, three of these SM singlet fermions, S_1^i , are completely decoupled due to the introduction of \mathbb{Z}_2 symmetry and have naturally small mass (of order keV) according to 't Hooft's naturalness criterion [53]. Therefore, the lightest one, S_1^1 , will be a stable particle and hence a warm DM (WDM) candidate [54–57], as discussed in Ref. [58]. Moreover, since these keV mass singlet fermions are odd under the \mathbb{Z}_2 symmetry, they have no mixing with the active neutrinos and consequently are safe from the bound imposed by the x-ray observations [59]. In Ref. [58], an extra moduli field was introduced to produce this keV WDM non-thermally to achieve the correct ballpark

¹Here, "naturally" means the Dirac neutrino masses, M_D , have the same size as the Dirac masses of the SM fermions and, in contrary to the usual type-I seesaw mechanism [42–48], large Dirac neutrino Yukawa couplings, $\lambda_d \sim \mathcal{O}(0.1)$, with right-handed neutrino (N_R^i) masses are of order TeV.

value of relic density consistent with the WMAP and Planck observations. In the current work, without introducing any extra field contrary to Ref. [58], we successfully produce the keV WDM by the freeze-in mechanism through the decay and annihilation channels of Z'. After explaining the keV FIMP WDM as a successful single component FIMP DM scenario to satisfy the correct value of the DM relic density, we study a two component FIMP DM as another possible scenario in the present model, where in addition to the FIMP WDM S_1^1 , the lightest heavy right-handed neutrino ν_H^1 can be a FIMP DM (with mass of order GeV) by tuning its corresponding Yukawa coupling to be very small [60, 61]. The GeV scale FIMP DM can be produced through the decay and annihilation processes of both the extra neutral gauge boson Z' as well as the extra B - L Higgs h', while the keV FIMP WDM is produced only through the decay and annihilation processes of Z'.

The rest of the paper is organized as follows. In section 2 we discuss the B - L model with inverse seesaw mechanism and how the light neutrinos acquire their tiny masses. In section 3 we show that a keV sterile neutrino can be a WDM and produce the observed DM relic density as a single component FIMP DM. Section 4 is dedicated for studying two component FIMP type DM. Finally, our conclusions are given in section 5.

2 B-L model with inverse seesaw scenario and neutrino masses

The gauged B - L extension of the SM (BLSM) is based on the gauge group $SU(3)_C \times$ $SU(2)_L \times U(1)_Y \times U(1)_{B-L}$. By imposing $U(1)_{B-L}$, the gauge sector of the SM is extended to include a new neutral gauge boson Z' associated with the B - L gauge symmetry. In addition, it has three SM singlet fermions N_R^i (three right-handed neutrinos) with B-Lcharge = -1 that arise as a result of anomaly cancellation conditions. Included also is an extra SM singlet scalar ϕ_H with B-L charge =-1, while ϕ_h is the usual electroweak (EW) Higgs doublet. In order to satisfy the experimental measurements for the non-vanishing light neutrino masses with TeV scale right-handed (RH) neutrino using type-I seesaw mechanism, a very small Dirac neutrino Yukawa couplings, $\lambda_d \lesssim \mathcal{O}(10^{-6})$ must be assumed [42–48]. Therefore, the mixing angle between the left- and right-handed neutrinos is quite suppressed, as it is proportional to $\lambda_d \lesssim \mathcal{O}(10^{-6})$. As a consequence of such small mixing angle, the interactions between the RH neutrinos and the SM particles are very suppressed, making it difficult to observe them at the LHC [37–41]. Thus, we generate neutrino masses using the so-called inverse seesaw mechanism [49-52] that can naturally accommodate light neutrino masses with TeV scale RH neutrinos and large Yukawa couplings. In addition to the particle content as mentioned above, the BLSM with Inverse Seesaw (BLSMIS) has three extra pairs of SM singlet fermions $(S_{1,2}^i, i = 1, 2, 3)$ with B - L charge $= \pm 2$, respectively. In Table 1, we show the complete particle spectrum for the BLSMIS model with their associated charges for different gauge groups. An additional discrete symmetry has been introduced, viz., \mathbb{Z}_2 .

Gauge	Gauge Baryon Fields			Lepton Fields					Scalar Fields	
Group	$Q_L^i = (u_L^i, d_L^i)^T$	u_R^i	d_R^i	$L_L^i = (\nu_L^i, e_L^i)^T$	e_R^i	N_R^i	S_1^i	S_2^i	ϕ_h	ϕ_H
$SU(2)_L$	2	1	1	2	1	1	1	1	2	1
$U(1)_Y$	1/6	2/3	-1/3	-1/2	-1	0	0	0	1/2	0
$U(1)_{B-L}$	1/3	1/3	1/3	-1	-1	-1	-2	2	0	-1

Table 1. Complete particle spectrum and their corresponding charges under various gauge groups.

All BLSMIS particles are even under this symmetry except S_1 which is odd. Due to this symmetry, terms like $N_R^c \phi_H^{\dagger} S_1$ and $S_1 S_2$, that could spoil the usual inverse seesaw mechanism, are forbidden [49–52]. The complete Lagrangian for this model is given by

$$\mathcal{L} = \mathcal{L}_{\rm SM} - \frac{1}{4} F'_{\mu\nu} F'^{\mu\nu} + (D_{\mu}\phi_{H})^{\dagger} D_{\mu}\phi_{H} + \frac{i}{2} \bar{N}_{R} \gamma^{\mu} D_{\mu} N_{R} + \frac{i}{2} \bar{S}_{1} \gamma^{\mu} D_{\mu} S_{1} + \frac{i}{2} \bar{S}_{2} \gamma^{\mu} D_{\mu} S_{2} - \mathcal{V}(\phi_{h}, \phi_{H}) - (\lambda_{d} \bar{L} \tilde{\phi}_{h} N_{R} + \lambda_{s} \bar{N}^{c}_{R} \phi_{H} S_{2} + h.c.),$$
(2.1)

where $F'_{\mu\nu} = \partial_{\mu}B'_{\nu} - \partial_{\nu}B'_{\mu}$ is the $U(1)_{B-L}$ field strength, D_{μ} is the covariant derivative, $\tilde{\phi}_{h} = i\sigma_{2}\phi_{h}$ and the flavor indices are omitted for simplicity. The general structure of the covariant derivative D_{μ} in the present model takes the following form

$$D_{\mu} = \partial_{\mu} - ig_c T^{\alpha} G^{\alpha}_{\mu} - ig\tau^a W^a_{\mu} - ig_Y Y B_{\mu} - ig' Y_{BL} B'_{\mu} , \qquad (2.2)$$

where $(g_c, T^{\alpha}, G^{\alpha}_{\mu})$ are the $SU(3)_C$ gauge coupling, generator and the gauge field, respectively. Similarly, (g, τ^a, W^a_{μ}) , (g_Y, Y, B_{μ}) and (g', Y_{BL}, B'_{μ}) are the corresponding quantities for $SU(2)_L$, $U(1)_Y$ and $U(1)_{B-L}$, respectively. It is worth mentioning that a kinetic mixing term $F'_{\mu\nu}F^{\mu\nu}$ is allowed and it leads to a non-vanishing Z-Z' mixing angle, θ' [62–64]. However, due to the stringent constraint from LEP experiments on the Z-Z' mixing angle $(|\theta'| \leq 10^{-3})$ [65–67], one may neglect this term. Finally, the potential $\mathcal{V}(\phi_h, \phi_H)$ is given by [37, 38]

$$\mathcal{V}(\phi_h, \phi_H) = \mu_h^2 \phi_h^{\dagger} \phi_h + \mu_H^2 \phi_H^{\dagger} \phi_H + \lambda_h (\phi_h^{\dagger} \phi_h)^2 + \lambda_H (\phi_H^{\dagger} \phi_H)^2 + \lambda_{hH} (\phi_h^{\dagger} \phi_h) (\phi_H^{\dagger} \phi_H) , (2.3)$$

where the potential $\mathcal{V}(\phi_h, \phi_H)$ will be bounded from below when the following inequalities are satisfied simultaneously

$$\mu_h^2 < 0, \ \mu_H^2 < 0, \ \lambda_h \ge 0, \ \lambda_H \ge 0 \text{ and } \lambda_{hH} \ge -2\sqrt{\lambda_h \lambda_H}.$$
 (2.4)

Here, both the scalars ϕ_H and ϕ_h acquire their non-zero vacuum expectation values (VEVs), therefore, the B - L and the EW symmetries are broken spontaneously and the SM Higgs doublet ϕ_h and the B - L singlet ϕ_H take the following form:

$$\phi_h = \begin{pmatrix} 0\\ \frac{v+h}{\sqrt{2}} \end{pmatrix}, \qquad \phi_H = \frac{v'+H}{\sqrt{2}}, \qquad (2.5)$$

where $v \simeq 246$ GeV is the EW symmetry breaking scale and v' is the scale of B-L symmetry breaking which is, in general, unknown and ranging from TeV to much higher scales. After breaking the B-L and the EW symmetries spontaneously, the extra neutral gauge boson Z' acquires its mass $(M_{Z'} = g'v')$ [37, 38]², and the neutrino Yukawa interaction terms in Eq. (2.1) and in addition a very small Majorana mass μ_S for $S_{1,2}$ lead to the following neutrino mass terms³

$$\mathcal{L}_{m}^{\nu} = \mu_{S}(\bar{S}_{1}^{c}S_{1} + \bar{S}_{2}^{c}S_{2}) + (M_{D}\bar{\nu}_{L}N_{R} + M_{N}\bar{N}_{R}^{c}S_{2} + h.c.), \qquad (2.6)$$

where $M_D = \lambda_d v / \sqrt{2}$ and $M_N = \lambda_s v' / \sqrt{2}$. Therefore, the neutrino mass matrix in the basis (ν_L^c, N_R, S_2, S_1) can be written as

$$\mathcal{M}_{\nu} = \begin{pmatrix} 0 & M_D & 0 & 0 \\ M_D^T & 0 & M_N & 0 \\ 0 & M_N^T & \mu_S & 0 \\ 0 & 0 & 0 & \mu_S \end{pmatrix}.$$
 (2.7)

It is clearly seen that S_1 is completely decoupled and has no mixing with active neutrinos. It only interacts with the neutral gauge boson Z' with a coupling $g_{Z'S_1S_1} = g'$. Therefore, S_1 is free from cosmological and astrophysical constraints coming from active-sterile mixing [59]. Thus its mass is given as,

$$M_{S_1} = \mu_S \,.$$
 (2.8)

After diagonalising the upper left 3×3 submatrix of the neutrino mass matrix \mathcal{M}_{ν} , the light and heavy neutrino masses, respectively, are given by

$$M_{\nu_l} \simeq M_D M_N^{-1} \mu_S (M_N^T)^{-1} M_D^T, \qquad (2.9)$$

$$M_{\nu_{H,H'}}^2 \simeq M_N^2 + M_D^2 \mp \frac{1}{2} \frac{M_N^2 \mu_S}{M_N^2 + M_D^2}, \qquad (2.10)$$

where $\mu_S \ll M_D, M_N$ is assumed. One can naturally obtain eV scale light neutrino masses with μ_S of order keV and M_N of order TeV, keeping Yukawa coupling λ_d of order one. Such large couplings between the heavy RH neutrinos and the SM particles leads to interesting implications and enhances the accessibility of TeV scale B - L at the LHC [72–74].

Recall that due to the added \mathbb{Z}_2 symmetry, S_1 is completely decoupled. Hence the lightest fermionic singlet, S_1^1 , is a stable particle and hence a DM candidate. Since its mass $(= \mu_S)$ is

²The experimental search for Z', by LEP II [68, 69], leads to another constraint: $M_{Z'}/g' \gtrsim 7$ TeV. This constraint will easily be satisfied due to a smallness of g' which is required by the freeze-in scenario [17].

 $^{{}^{3}\}mu_{S}$ is naturally small due to 't Hooft's naturalness criterion [53], for simplicity we assume S_{1} and S_{2} have the same small Majorana mass (μ_{S}), and the generation of such small μ_{S} from non-renormalizable terms has been discussed in [70] and radiatively in [71].

of order keV, hence S_1^1 is a warm DM (WDM) candidate [58]⁴. Moreover, one can easily make the lightest heavy RH neutrino, ν_H^1 , stable or long-lived by taking the corresponding Yukawa coupling to be very small $\leq 3 \times 10^{-26} (\text{GeV}/M_N)^{1/2}$ [60, 61]. Thus, from here onwards we focus on the two component DM scenario, where, one of them is GeV scale DM, ν_H^1 , and the other is keV scale WDM, S_1^1 .

It is important to note that due to the mixing term in the potential $\mathcal{V}(\phi_h, \phi_H)$, the squared mass matrix of the neutral Higgs bosons in the basis (h, H) is non-diagonal and takes the following form:

$$\mathcal{M}_{\text{scalar}}^2 = \begin{pmatrix} 2\lambda_h v^2 & \lambda_{hH} v' v \\ \lambda_{hH} v' v & 2\lambda_H v'^2 \end{pmatrix}.$$
 (2.11)

Rotating this matrix into the basis (h_1, h_2) which is defined as follows

$$h_1 = h \cos \alpha + H \sin \alpha ,$$

$$h_2 = -h \sin \alpha + H \cos \alpha ,$$
(2.12)

where the mixing angle α takes the following form:

$$\tan 2\alpha = \frac{\lambda_{hH} v' v}{\lambda_H v'^2 - \lambda_h v^2} \,. \tag{2.13}$$

Therefore, the masses of these two physical Higgs scalars (h_1, h_2) are given by⁵

$$M_{h_{1,2}}^2 = \lambda_h v^2 + \lambda_H v'^2 \mp \sqrt{(\lambda_H v'^2 - \lambda_h v^2)^2 + (\lambda_{hH} v v')^2} .$$
(2.14)

The quartic couplings λ 's can be written in terms of the physical masses $M_{h_{1,2}}$ as follows [78]

$$\lambda_{h} = \frac{M_{h_{1}}^{2} + M_{h_{2}}^{2} - (M_{h_{2}}^{2} - M_{h_{1}}^{2})\cos 2\alpha}{4v^{2}},$$

$$\lambda_{H} = \frac{M_{h_{1}}^{2} + M_{h_{2}}^{2} + (M_{h_{2}}^{2} - M_{h_{1}}^{2})\cos 2\alpha}{4v'^{2}},$$

$$\lambda_{hH} = \frac{(M_{h_{2}}^{2} - M_{h_{1}}^{2})\sin 2\alpha}{2vv'}.$$
(2.15)

We have used SARAH [79–81] to implement the BLSMIS and the relevant masses, couplings and decay widths have been calculated using SPheno [82].

⁴The contribution of the new light degrees of freedom (S_1^i) to the number of effective neutrino species, N_{eff} , has been checked using Eq. (5) in Ref. [75] to calculate extra effective neutrino species, ΔN_{eff} , and found it to be negligible.

⁵Hereafter, the physical state h_1 refers to the SM-like Higgs boson and its mass M_{h_1} is fixed at 125.5 GeV to agree with the LHC measurements [76, 77]. Also, according to the measured values of Higgs boson signal strengths for its various decay modes, the mixing angle α should be very small, thus we have fixed it at 0.01 rad.

3 Warm DM as FIMP

As mentioned earlier, S_1^1 is a WDM candidate with mass in the few keV range [83–85]. We next study in detail the production of this keV DM via the freeze-in mechanism. Here S_1^1 is produced solely from its coupling with the extra $U(1)_{B-L}$ gauge boson Z', as mentioned in the previous section. The corresponding gauge coupling g' is taken to be extremely feeble $\sim \mathcal{O}(10^{-10})$ with the result that S_1^1 is never in thermal equilibrium with the cosmic soup. Due to this small B - L gauge coupling, the corresponding gauge boson Z' also interacts very feebly with the cosmic soup and never attains thermal equilibrium [86],

$$\frac{\Gamma_{Z'}}{H(T=M_{Z'})} < 1, \tag{3.1}$$

where $\Gamma_{Z'}$ is the total decay width of Z' and H is the Hubble parameter. Therefore, we first determine the distribution function for Z'^{6} . The general formalism to determine the distribution function of any particle (say f) is to solve the following Boltzmann equation:

$$\hat{L}[f] = \mathcal{C}[f], \qquad (3.2)$$

where \hat{L} is the Lioville's operator and C[f] is known as the collision term of f. If we consider an isotropic and homogeneous universe, then, using the Friedman-Robertson-Walker metric, the Lioville's operator takes the following form:

$$\hat{L} = \frac{\partial}{\partial t} - Hp \frac{\partial}{\partial p}, \qquad (3.3)$$

where p is the absolute value of the particle's three momentum, $|\vec{p}|$. Following [18], we perform a transformation of variables, $(p, t) \rightarrow (\xi_p, z)$, in the following way:

$$z = \frac{M_{\rm sc}}{T}, \quad \xi_p = \left[\frac{g_s(T_0)}{g_s(T)}\right]^{1/3} \frac{p}{T},$$
 (3.4)

where $g_s(T)$ is the effective entropy degrees of freedom (d.o.f) at temperature T, $M_{\rm sc}$ is an arbitrary mass scale and hereafter we take it equal to the SM-like Higgs mass ($M_{\rm sc} = M_{h_1} = 125.5 \text{ GeV}$) and T_0 is the initial temperature at which the DM relic density is taken to be zero. Therefore, using the following time-temperature relation,

$$\frac{dT}{dt} = -HT \left(1 + \frac{Tg'_s(T)}{3g_s(T)}\right)^{-1}, \qquad (3.5)$$

the Lioville's operator defined in Eq. (3.3) can be simply written as

$$\hat{L} = zH\left(1 + \frac{Tg'_s}{3g_s}\right)^{-1} \frac{\partial}{\partial z}, \qquad (3.6)$$

⁶As Z' is not in thermal equilibrium (due to very small value of g'), one can not assume a Maxwell-Boltzmann distribution function for Z'. Therefore, the Z' distribution can be found by solving Eq. (3.2).

where $g'_s(T)$ is the derivative of $g_s(T)$ with respect to the temperature T.

Taking only the decay term for the Z' production⁷, the Boltzmann equation of the distribution function of Z' is given by

$$\hat{L}f_{Z'} = \sum_{i=1,2} \mathcal{C}^{h_i \to Z'Z'} + \mathcal{C}^{Z' \to \text{all}}, \qquad (3.7)$$

where $f_{Z'}$ is the distribution function of Z', $C^{h_i \to Z'Z'}$ is the collision term of Z' production from the decays of scalars $h_{1,2}$ and $C^{Z' \to \text{all}}$ is Z' decay collision term due to all its possible decay channels. The expression of these collision terms are given in the Appendix A. Once we get the distribution function of Z' by solving Eq. (3.7), we then can determine its co-moving number density by using the following relation:

$$Y_{Z'} = \frac{n_{Z'}(z)}{s} = \frac{45 \ g}{4\pi^4 g_s(M_{\rm sc}/z_0)} \int_0^\infty d\xi_p \,\xi_p^2 \,f_{Z'}(\xi_p, z)\,, \tag{3.8}$$

where $n_{Z'}$ is the Z' number density, g is the internal d.o.f of Z' and the universe entropy density s is given by $s = (2\pi^2/45)T^3g_s(T)$ [87].

From Eq. (3.8), one can note that the co-moving number density of Z' is directly proportional to the integrated $\xi_p^2 f_{Z'}$, *i.e.*, larger the area under a $\xi_p^2 f_{Z'}$ curve, larger is the Z' abundance. In Fig. 1, we show the variation of $\xi_p^2 f_{Z'}$ with respect to the dimensionless parameter ξ_p for different values of $z = M_{\rm sc}/T$). As shown in the figure, areas under the curves corresponding to z = 0.02 and 20.0 are different because for higher z = 20.0 (*i.e.*, lower temperature T of the universe), Z' gets more time to be produced and it then subsequently decays into WDM and the SM fermions. But as z is increased further (presently z = 100.0), Z' starts decaying significantly and its abundance gets depleted and the area under the curve for z = 100 is smaller than for z = 20.0, as seen in Fig. 1. For still higher values of z (z = 500.0), Z' abundance decreases further due to decay. Thus, as $z \to \infty$, Z' will gradually decay to DM and its abundance eventually goes to zero.

Once the distribution function of Z' is computed, we can describe the production of the keV DM S_1^1 . In the present scenario, the keV DM S_1^1 can be produced from the decay of $Z', Z' \to S_1^1 S_1^1$ (decay contribution), and from the annihilation processes, $f\bar{f} \to S_1^1 S_1^1$ mediated by Z', where $f = l, q, \nu_l$. The annihilation contribution has been calculated by using micrOMEGAs [88]. To determine the co-moving number density of the WDM S_1^1 , we

⁷In principle, the collision term for annihilation diagrams should also be considered but in this class of models those annihilation diagrams have subleading contribution [19], hence we have not taken into account those effects and for simplicity we consider only the decay of $h_{1,2}$ as the Z' production mechanism. Moreover, $h_{1,2}$ are in thermal equilibrium, and consequently the usual equilibrium Boltzmann distribution function has been assumed for them [18].

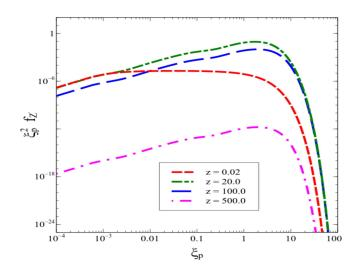


Figure 1. Z' distribution function versus the dimensionless parameter ξ_p . Here, the relevant BLSMIS parameters are fixed as follows: $g' = 12.5 \times 10^{-10}$, $M_{Z'} = 10$ GeV, $M_{h_2} = 1$ TeV, $M_{S_1^1} = 10$ keV, and $\alpha = 0.01$ rad.

solve the following Boltzmann equation,

$$\frac{dY_{S_1^1}}{dz} = \frac{2 M_{\text{Pl}} z \sqrt{g_\star}}{1.66 M_{\text{sc}}^2 g_s} \langle \Gamma_{Z' \to S_1^1 S_1^1} \rangle_{\text{NTH}} \left(Y_{Z'} - Y_{S_1^1} \right) \\
+ \frac{4\pi^2}{45} \frac{M_{\text{Pl}} M_{\text{sc}} \sqrt{g_\star}}{1.66 z^2} \sum_f \langle \sigma v_{f\bar{f} \to S_1^1 S_1^1} \rangle \left[\left(Y_f^{\text{eq}} \right)^2 - Y_{S_1^1}^2 \right],$$
(3.9)

where $M_{\rm Pl} = 1.22 \times 10^{19}$ GeV is the Planck mass, $\sqrt{g_{\star}} = \frac{g_s(z)}{\sqrt{g_{\rho}(z)}} \left(1 - \frac{1}{3} \frac{\mathrm{d} \ln g_s(z)}{\mathrm{d} \ln z}\right)$, where g_{ρ} is the effective energy degrees of freedom [5, 89], and the non-thermal average of Z' decay width is defined by

$$\langle \Gamma_{Z' \to S_1^1 S_1^1} \rangle_{\text{NTH}} = M_{Z'} \Gamma_{Z' \to S_1^1 S_1^1} \frac{\int_0^\infty d\xi_p \ \xi_p f_{Z'}(\xi_p, z) \left(\left[\mathcal{B}(z) \frac{M_{\text{sc}}}{z} \right]^2 + \left[\frac{M_{Z'}}{\xi_p} \right]^2 \right)^{-1/2}}{\int_0^\infty d\xi_p \ \xi_p^2 f_{Z'}(\xi_p, z)} , (3.10)$$

where

$$\mathcal{B}(z) = \left[\frac{g_s(M_{\rm sc}/z)}{g_s(M_{\rm sc}/z_0)}\right]^{1/3}.$$
(3.11)

The expressions of a thermal average annihilation cross section $\langle \sigma v_{f\bar{f}} \rightarrow S_1^1 S_1^1 \rangle$ and an equilibrium co-moving number density of $f(Y_f^{eq})$, appearing in Eq. (3.9), are given respectively by [5, 89]

$$\langle \sigma v_{f\bar{f}\to S_1^1 S_1^1} \rangle = \frac{z}{8M_f^4 M_{\rm sc} K_2 (zM_f/M_{\rm sc})^2} \int_{4M_f^2}^{\infty} \sigma_{f\bar{f}\to S_1^1 S_1^1} \left(s - 4M_f^2\right) \sqrt{s} \ K_1\left(\frac{z\sqrt{s}}{M_{\rm sc}}\right) ds,\tag{3.12}$$

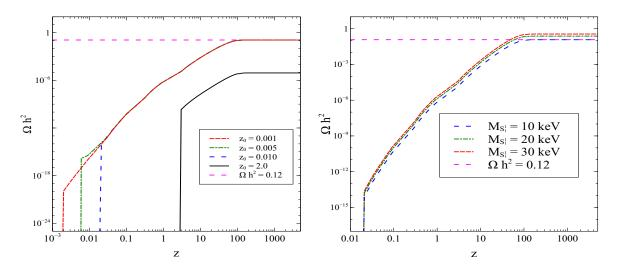


Figure 2. Variation of DM relic density, for the decay contribution only, as a function of z for different values of z_0 (left), where $M_{S_1^1} = 10$ keV and different values of the WDM mass $M_{S_1^1}$ (right), where $z_0 = 0.01$. Here $g' = 12.5 \times 10^{-10}$, $M_{Z'} = 10$ GeV, $M_{h_2} = 1$ TeV, and $\alpha = 0.01$ rad.

$$Y_f^{\rm eq} = \frac{45 \ g_f}{4\pi^4} \left(\frac{zM_f}{M_{\rm sc}}\right)^2 \frac{K_2 \left(zM_f/M_{\rm sc}\right)}{g_s(M_{\rm sc}/z)},\tag{3.13}$$

where g_f is the internal d.o.f of f, $K_1(z)$ and $K_2(z)$ are the Bessel function for first and second kind, respectively, and $\sigma_{f\bar{f}} \rightarrow S_1^1 S_1^1$ is given in Ref. [90]. Solving the Boltzmann equation given by Eq. (3.9) gives us the co-moving number density $Y_{S_1^1}$. The corresponding relic density of the WDM S_1^1 can be calculated by using the following formula [89],

$$\Omega h^2 \simeq 2.755 \times 10^8 \left(\frac{M_{S_1^1}}{\text{GeV}}\right) Y_{S_1^1}(\infty) .$$
 (3.14)

In order to understand the relative contribution of the decay and annihilation channels we will first consider them one at a time and solve the Boltzmann equation to get the relic density. We start with taking only the decay contribution and show in the left and right panels of Fig. 2 the variation of DM relic density as a function of z, for different values of the initial temperature $T_0 \ (= M_{\rm sc}/z_0)$ and different values of the WDM mass $M_{S_1^1}$, respectively. The horizontal magenta dashed line refers to the DM relic density measurement $(\Omega h^2 \simeq 0.12)$ [4]. In the left panel, as long as T_0 is greater than the mass of the mother particles $(h_{1,2})$ in $h_{1,2} \rightarrow Z'Z'$ decay channels, the final DM relic density is insensitive to T_0 , as seen for the $z_0 = 0.001, 0.005, 0.01$ cases. However, once T_0 drops below the mass of the mother particles (presently $z_0 = 2$ case), Z' production gets Boltzmann suppressed and consequently DM relic density is suppressed. In the right panel we show the dependence of the DM relic density on its mass $(M_{S_1^1})$ for $z_0 = 0.01$. It is clear that the relic density increases with the DM mass, as expected from Eq. (3.14).

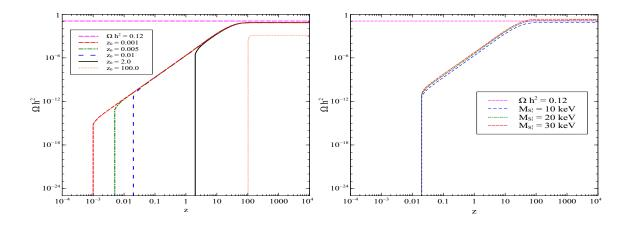


Figure 3. Variation of DM relic density, for the annihilation contribution only, as a function of z for different values of z_0 (left), where $M_{S_1^1} = 10$ keV and different values of the WDM mass $M_{S_1^1}$ (right), where $z_0 = 0.01$. Here, $g' = 12.5 \times 10^{-10}$, $M_{Z'} = 10$ GeV, $M_{h_2} = 1$ TeV, and $\alpha = 0.01$ rad.

For the annihilation contribution, $f\bar{f} \to S_1^1 S_1^1$, there are two relevant regimes are as follows. (i) The on-shell regime, where $2M_{S_1^1} < M_{Z'} < T_0$, in which $Y_{S_1^1}(\propto g'^4/\Gamma_{Z'})$ does not depend on T_0 and (ii) The EFT regime, where $2M_{S_1^1} < T_0 < M_{Z'}$, in which $Y_{S_1^1}(\propto$ $g'^4T_0^3/M_{Z'}^4)$ depends on T_0 . In the left panel of Fig. 3 we see that as long as T_0 is greater than $M_{Z'}$, the final DM relic density is insensitive to T_0 (on-shell regime), as seen for the $z_0 = 0.001, 0.005, 0.01, 2.0$ cases. Once T_0 drops below $M_{Z'}$ (presently $z_0 = 100.0$ case), then S_1^1 production gets the suppressed by a factor $T_0^3/M_{Z'}^4$ (EFT regime). In the right panel of Fig. 3, we show the dependence of the DM relic density on its mass $(M_{S_1^1})$ for $z_0 = 0.01$ (on-shell regime). It is clear that the relic density increases with the DM mass, as expected from Eq. (3.14).

For the decay contribution $(Z' \to S_1^1 S_1^1)$, we show in Fig. 4 the variation of the co-moving number density of Z' (left panel) and the co-moving number density of S_1^1 with z, for different values of B - L gauge coupling g' (left panel) and $M_{Z'}$ (right panel). Since Z' production is proportional to the B - L gauge coupling g', larger g' results in larger Z' production and consequently a larger production of DM, as seen in the left panel of this figure. Note also that $Z' \to S_1^1 S_1^1$ decay rate is directly proportional to g', and hence increasing g' increases the decay rate of Z' and hence the abundance of S_1^1 . Therefore, it is clear that for higher values of g' the Z' co-moving number density plateau starts bending at smaller values of z. On the other hand, in the right panel of Fig. 4, we see that by increasing $M_{Z'}$ exactly opposite behavior appears for Z' production while similar behavior happens for its decay. As mentioned, Z'production mainly happens through decay of the Higgs bosons $(h_{1,2})$ and those decay modes $(\Gamma_{h_i \to Z'Z'})$ are proportional to $M_{h_i}^3/M_{Z'}^2$ [see Eq. (A.6)]. Therefore, increasing $M_{Z'}$ reduces the production rate of Z' as $1/M_{Z'}^2$. However, its decay width is simply proportional to its

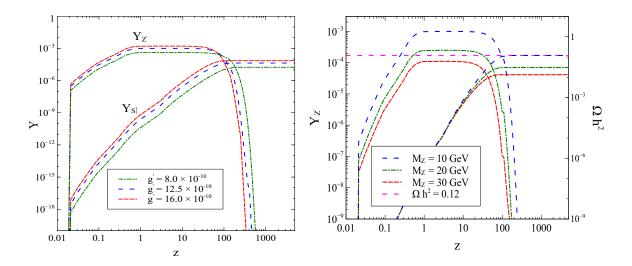


Figure 4. Variation of the co-moving number density of Z' and the WDM S_1^1 (for the decay contribution) as a function of z for different values of B - L gauge coupling g' (left) where $M_{Z'} = 10$ GeV and $M_{Z'}$ (right), where $g' = 12.5 \times 10^{-10}$. Here, $z_0 = 0.01$, $M_{S_1^1} = 10$ keV, $M_{h_2} = 1$ TeV, and $\alpha = 0.01$ rad.

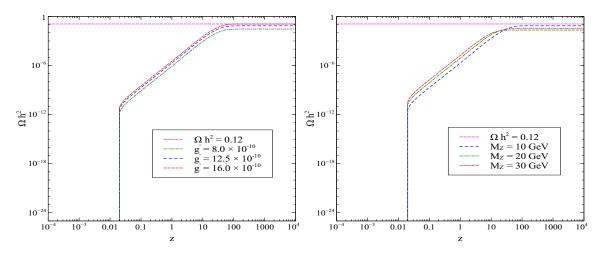


Figure 5. Variation of DM relic density, for the annihilation contribution, as a function of z for different values of B - L gauge coupling g' (left) where $M_{Z'} = 10$ GeV and $M_{Z'}$ (right), where $g' = 12.5 \times 10^{-10}$. Here, $z_0 = 0.01$, $M_{S_1^1} = 10$ keV, $M_{h_2} = 1$ TeV, and $\alpha = 0.01$ rad.

mass $M_{Z'}$ [see Eq. (A.3)] and so increasing $M_{Z'}$ results in faster decay of Z'. In Fig. 5 we show similar plots for the annihilation contribution. This figure shows features similar to Fig. 4.

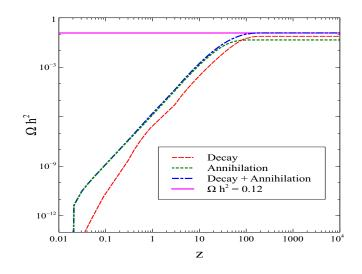


Figure 6. Variation of relic density contributions of the single DM component scenario as a function of z. Here, $M_{S_1^1} = 10$ keV, $M_{Z'} = 10$ GeV, $g' = 1.0 \times 10^{-9}$, $M_{h_2} = 1$ TeV, $z_0 = 0.01$, and $\alpha = 0.01$ rad.

In Fig. 6, we show the total relic density (blue dashed-dotted line) as well as the relative contributions of the two different types of WDM production processes, decay (red dashed line) and annihilation (green dotted line). Here, for a suitably selected set of model parameters $(M_{S_1^1} = 10 \text{ keV}, M_{Z'} = 10 \text{ GeV}, g' = 1.0 \times 10^{-9}, M_{h_2} = 1 \text{ TeV}, z_0 = 0.01, \text{ and } \alpha = 0.01 \text{ rad}),$ the total WDM relic density equals the observed relic density ($\Omega h^2 \simeq 0.12$) at the present epoch, where decay contributes ~ 62% of the WDM relic density while the rest comes from annihilation. It is worth mentioning that initially for $z \leq 100$, WDM is dominantly produced from the annihilation processes this is because of all ingoing particles are already in the cosmic soup, while for $z \gtrsim 100$, the decay process starts dominating, as seen in Fig. 4.

Variation of total WDM relic density (Ωh^2) as a function of the gauge coupling g' can be seen in Fig. 7, where the BLSMIS points have been generated over the following ranges of its fundamental parameters: $1 \leq M_{S_1^1} \leq 10$ keV, $1 \leq M_{Z'} \leq 100$ GeV, $10^{-12} \leq g' \leq 10^{-8}$, $M_{h_2} = 1$ TeV, $z_0 = 0.01$, and $\alpha = 0.01$ rad. From the left panel it is clear that Ωh^2 is inversely proportional to $M_{Z'}$ (which is represented by the color bar). More explicitly, for a fixed g'value, larger Ωh^2 values correspond to smaller $M_{Z'}$ values (red points) and vice versa for the blue points. On the other hand as illustrated in the right panel, Ωh^2 is directly proportional to the WDM mass $M_{S_1^1}$ (which is represented by the color bar). This is consistent with Ωh^2 expression given in Eq. (3.14).

In Fig. 8 we show the allowed points in the $(M_{Z'}, g')$ and $(M_{S_1^1}, g')$ planes in the left and right panels, respectively, which give the relic density consistent with a relic density upper bound of the Planck measurement $(\Omega h^2 \leq 0.12)$ [4]. All other parameter values are allowed to vary in the range mentioned in the previous paragraph. From the figure color bars (mapped

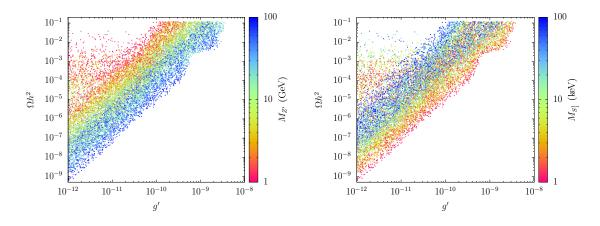


Figure 7. Allowed points in $(g', \Omega h^2)$ plane after imposing a constraint $\Omega h^2 \leq 0.12$, as an upper bound on the WDM relic density Ωh^2 . The color bars of left and right panels correspond to the Z'mass $(M_{Z'})$ in GeV and WDM mass $(M_{S^{\frac{1}{2}}})$ in keV, respectively.

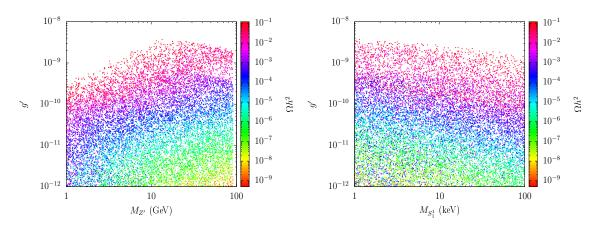


Figure 8. Allowed points in $(M_{Z'}, g')$ and $(M_{S_1^1}, g')$ planes after imposing an upper bound on the WDM relic density $\Omega h^2 \leq 0.12$. The color bars of left and right panels correspond to Ωh^2 .

to the total WDM relic density Ωh^2), it is clearly seen that many points (~ 84% of the scanned points) have a small DM relic density ($\Omega h^2 \leq 10^{-2}$). Therefore, in the next section we discuss a two component FIMP DM possibility as a well-motivated scenario to get an extra relic density contribution from the lightest heavy RH neutrino, ν_H^1 , as a GeV scale DM.

4 Two component FIMP dark matter

In the previous section we have studied the WDM FIMP S_1^1 , as a single component DM. As mentioned in section 2, the lightest heavy RH neutrino, ν_H^1 , can be long-lived particle by making the corresponding Yukawa couplings very small $\leq 3 \times 10^{-26} (\text{GeV}/M_N)^{1/2}$ [60, 61]. Therefore, it can be an additional DM component of mass of order GeV. Note that any interaction between S_1^1 and ν_H^1 is completely forbidden. Thus in the present section, we consider a two component DM scenario with two DM candidates: the WDM FIMP S_1^1 and the lightest heavy RH neutrino ν_H^1 . The dominant annihilation channels of ν_H^1 pair to SM particles are mediated by Z' and h_i (i = 1, 2).⁸ The coupling strength of ν_H^1 pair with Z' is given by g'/2, while with h_i (i = 1, 2) is given as

$$\lambda_{\nu_H^1 \nu_H^1 h_i} = \sqrt{2} g' \frac{M_{\nu_H^1}}{M_{Z'}} O_i , \qquad (4.1)$$

where $O_1 = \sin \alpha$ and $O_2 = \cos \alpha$. Therefore, ν_H^1 pair annihilation is proportional to the gauge coupling g' which is taken very small in the present model. Due to this feeble gauge coupling g', ν_H^1 will never reach thermal equilibrium and is produced by the freeze-in mechanism. The Boltzmann equation associated with ν_H^1 production is as follows

$$\frac{dY_{\nu_{H}^{1}}}{dz} = \frac{2M_{\text{Pl}} z \sqrt{g_{\star}}}{1.66 M_{\text{sc}}^{2} g_{s}} \left[\langle \Gamma_{Z' \to \nu_{H}^{1} \nu_{H}^{1}} \rangle_{\text{NTH}} \left(Y_{Z'} - Y_{\nu_{H}^{1}} \right) + \sum_{i=1,2} \langle \Gamma_{h_{i}} \rangle \left(Y_{h_{i}}^{\text{eq}} - Y_{\nu_{H}^{1}} \right) \right]
+ \frac{4\pi^{2}}{45} \frac{M_{\text{Pl}} M_{\text{sc}} \sqrt{g_{\star}}}{1.66 z^{2}} \sum_{f} \langle \sigma v_{f\bar{f} \to \nu_{H}^{1} \nu_{H}^{1}} \rangle \left[\left(Y_{f}^{\text{eq}} \right)^{2} - Y_{\nu_{H}^{1}}^{2} \right],$$
(4.2)

where $\langle \Gamma_{Z' \to \nu_H^1 \nu_H^1} \rangle_{\text{NTH}}$ and $\langle \sigma v_{f\bar{f} \to \nu_H^1 \nu_H^1} \rangle$ are defined as in Eqs. (3.10),(3.12), respectively, by replacing S_1^1 with ν_H^1 , while $Y_{h_i}^{\text{eq}}$ is defined as in Eq. (3.13) by replacing f with h_i . Thermal average of the decay width of h_i (i = 1, 2) is defined as [5]

$$\langle \Gamma_{h_i} \rangle = \frac{K_1(z)}{K_2(z)} \Gamma_{h_i} , \qquad (4.3)$$

where Γ_{h_i} is the total decay width of h_i . After solving the Boltzmann equation of ν_H^1 production, Eq. (4.2), the corresponding relic density of ν_H^1 can be determined by using the following relation,

$$\Omega_{\nu_H^1} h^2 = 2.755 \times 10^8 \left(\frac{M_{\nu_H^1}}{\text{GeV}}\right) Y_{\nu_H^1}(\infty) \,. \tag{4.4}$$

Finally, the total relic density of this two component DM scenario is given by

$$\Omega^{\text{tot}} h^2 = \Omega_{\nu_H^1} h^2 + \Omega_{S_1^1} h^2 \,, \tag{4.5}$$

where $\Omega_{S_1^1}h^2$ is the relic density of S_1^1 which is defined in Eq. (3.14).

⁸Due to the smallness of the corresponding Yukawa coupling of ν_H^1 (as assumed to be a stable DM candidate), the contribution of the channels mediated by Z and W^{\pm} bosons is negligible. Also, the annihilation channels mediated by the SM-like Higgs h_1 are suppressed as compared to the h_2 ones, because the coupling $\lambda_{\nu_H^1\nu_H^1h_1}$ is very small since it is proportional to $\sin \alpha$ which is constrained to be very small by LHC [91].

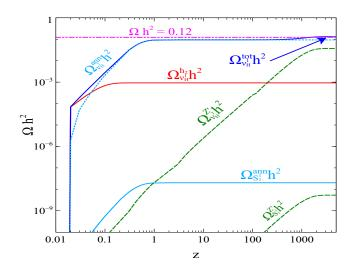


Figure 9. Variation of relic density contributions of the two DM component scenario as a function of z. Here, $M_{Z'} = 1$ TeV, $M_{\nu_H^1} = 70$ GeV, $M_{S_1^1} = 10$ keV, $g' = 9.0 \times 10^{-12}$, $M_{h_2} = 5$ TeV, $\alpha = 0.01$ rad, and $z_0 = 0.01$.

It is clear that the DM production depends crucially on the DM mass and the mass of the mother particles $(M_{Z'}, M_{h_2})$. Assuming $M_{h_2} > 2M_{Z'} > 4M_{S_1^1}$, we divide the ν_H^1 DM spectrum into two regions according to the dominant production modes of ν_H^1 DM - Region I, where $M_{Z'} > 2M_{\nu_H^1}$ and ν_H^1 production is Z' dominated, and Region II, where $M_{Z'} < 2M_{\nu_H^1}$ and ν_H^1 production is h_2 dominated.

4.1 Region I: $M_{Z'} > 2M_{\nu_{IJ}^1}$

For our chosen set of BLSMIS parameters $(M_{Z'} = 1 \text{ TeV}, M_{\nu_H^1} = 70 \text{ GeV}, M_{S_1^1} = 10 \text{ keV},$ $g' = 9.0 \times 10^{-12}, M_{h_2} = 5 \text{ TeV}, \alpha = 0.01 \text{ rad}, \text{ and } z_0 = 0.01)$, we show in Fig. 9 the variation of the total DM relic density (blue solid line) and its relative contributions for a two component DM scenario. In the figure, red solid and green dashed lines correspond to the ν_H^1 relic density contributions from the decay of h_2 and Z', respectively⁹, while cyan dashed line corresponds to the annihilation contribution $(\Omega_{\nu_H^1}^{ann}h^2)$. In addition, the S_1^1 relic density contribution from the decay of Z' $(\Omega_{S_1^{'}}^{Z'}h^2)$ and annihilation $(\Omega_{S_1^1}^{ann}h^2)$ are presented by green dashed and cyan solid lines, respectively. Note that in region I, the relative contribution of Z' decay to ν_H^1 production $(\Omega_{\nu_H^1}^{Z'}h^2)$ is larger than the h_2 decay contribution $(\Omega_{\nu_H^1}^{h_2}h^2)$ because the latter is suppressed by a factor of their partial decays ratio $(\Gamma_{h_2 \to \nu_H^1 \nu_H^1} / \Gamma_{Z' \to \nu_H^1 \nu_H^1})$ $\simeq 12M_{\nu_H^2}^2 M_{h_2}/M_{Z'}^3 \simeq \mathcal{O}(0.1)$). It is also worth noting that the relic density contribution of the keV DM (S_1^1) is negligible compared to the GeV DM $(\Omega_{\nu_H^1}h^2)$ even though they have the same gauge coupling strength (g') and their mediator masses $(M_{h_2} \text{ and } M_{Z'})$ are of the

⁹Due to a smallness of the mixing angle α , DM production of the SM-like Higgs h_1 is negligible.

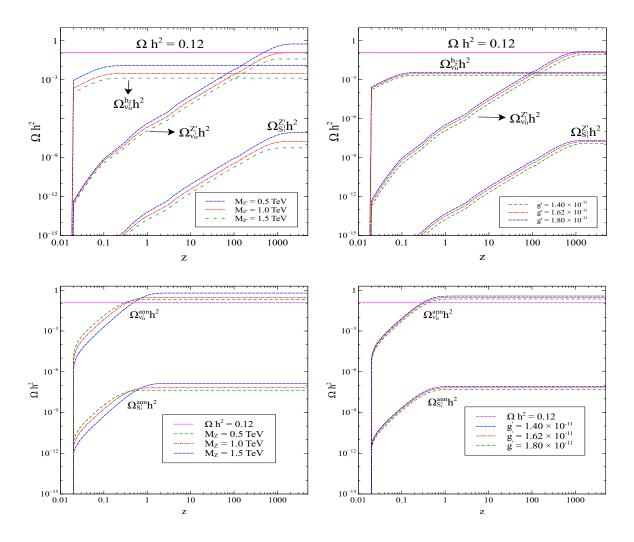


Figure 10. Variation of relative relic density contributions of a two DM component scenario as a function of z for different values of $M_{Z'}$ (left panels) and g' (right panels). Top figures correspond to decay contributions while the bottom ones correspond to annihilation contributions. Here, $M_{Z'} = 1$ TeV, $M_{\nu_H^1} = 70$ GeV, $M_{S_1^1} = 10$ keV, $g' = 1.62 \times 10^{-11}$, $M_{h_2} = 5$ TeV, $\alpha = 0.01$ rad, and $z_0 = 0.01$.

same order (~ TeV). This is simply because the relic density of a DM candidate is directly proportional to its mass [see Eqs. (3.14),(4.4)]. Therefore, the contribution of the keV mass S_1^1 to the DM total relic density is suppressed by a factor $\simeq M_{S_1^1}/M_{\nu_H^1} \simeq \mathcal{O}(10^{-7})$ as compared to the GeV mass ν_H^1 .

In the left and right panels of Fig. 10, we show the variation of relic density contributions of the two component DM scenario for different values of $M_{Z'}$ and g', respectively. The top panels stand for the decay contribution while the bottom ones stand for the annihilation contribution. Again from these figures, one can easily conclude that FIMP relic density contributions are inversely proportional to the mediator mass, as illustrated in left panels,

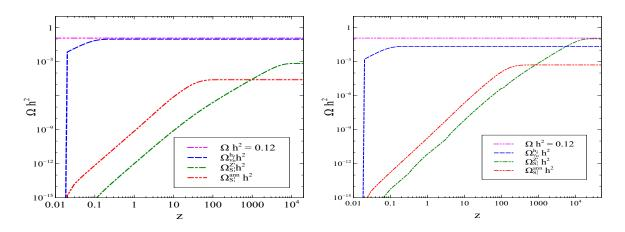


Figure 11. Variation of relative relic density contributions of ν_H^1 and S_1^1 as a function of z, for two different sets of model parameters as follows. Left (right) panel: $M_{Z'} = 10$ GeV (2.5 GeV), $M_{\nu_H^1} = 8$ GeV (2 GeV), $M_{S_1^1} = 10$ keV (100 keV), $\alpha = 0.01$ rad, $g' \simeq 2.4 \times 10^{-11}$, $M_{h_2} = 5$ TeV, and $z_0 = 0.01$.

and directly proportional to coupling strength as shown in right panels. We have discussed these features before in section 3.

4.2 Region II: $M_{Z'} < 2M_{\nu_{L'}}$

In discussed above, for $M_{Z'} > 2M_{\nu_H^1}$ (region I), the total relic density is dominated by Z'mediated diagrams. Now we turn to the region II, where $M_{Z'} < 2M_{\nu_H^1}$ and Z' decays to ν_H^1 pair is kinematically forbidden, and consequently, ν_H^1 production is h_2 dominated. Therefore in region II, a major portion of our two DM candidates, ν_H^1 and S_1^1 , is produced almost independently from the h_2 and Z' mediated processes, respectively. In other words, by fixing M_{h_2} , g' and $M_{\nu_H^1}/M_{Z'}$ at certain values to get a significant contribution from $\Omega_{\nu_H^1}h^2$, one can obtain a relevant $\Omega_{S_1^1}h^2$ contribution independently by changing $M_{S_1^1}$ within keV range. This possibility did not exist in region I because both ν_H^1 and S_1^1 are produced dominantly via Z'and therefore have the same number density. The only way to have comparable contribution from both in region I would be to raise the mass of S_1^1 to the GeV range. However, this is untenable since that will spoil the inverse seesaw mechanism scenario for generating light neutrino masses [49–52]. In region II this lacuna is remedied since here ν_H^1 and S_1^1 are produced independently - while ν_H^1 are dominantly produced from h_2 , S_1^1 are produced from Z'.

In Fig. 11, for two suitably chosen sets of BLSMIS parameters ($M_{Z'} = 10 \text{ GeV}$ (2.5 GeV), $M_{\nu_H^1} = 8 \text{ GeV}$ (2 GeV), $M_{S_1^1} = 10 \text{ keV}$ (100 keV), $\alpha = 0.01 \text{ rad}$, $g' \simeq 2.4 \times 10^{-11}$, $M_{h_2} = 5 \text{ TeV}$, and $z_0 = 0.01$), we show variation of decay and annihilation contributions to the relic density of S_1^1 and ν_H^1 , as a function of z. In the figure, green dashed-dotted and red dasheddouble-dotted lines correspond to the S_1^1 relic density contributions $(\Omega_{S_1^1}^{Z'}h^2)$ and $\Omega_{S_1^1}^{\text{ann}}h^2)$, respectively, while blue dashed line corresponds to ν_H^1 relic density contribution from decay of $h_2 (\Omega_{\nu_H^1}^{h_2}h^2)$. From the figure, it is clearly seen that S_1^1 has a relevant relic density contribution, unlike the situation in region I. Note that for a larger S_1^1 mass $(M_{S_1^1} = 100 \text{ keV})$, the S_1^1 contribution to the total relic density even starts to be the dominant one, as seen in the right panel of Fig. 11.

5 Conclusion

In this work we studied two beyond SM problems, viz., the non-zero neutrino masses and the existence of the DM. In studying the tiny neutrino masses, we followed the inverse seesaw mechanism within the B - L extension of the SM (BLSMIS). Six SM singlet fermions were introduced for inverse seesaw mechanism to work and three more singlet fermions (with mass of order keV) were added to cancel the $U(1)_{B-L}$ gauge anomaly. The lightest of these additional fermionic states, S_1^1 , can be a WDM, being odd under a \mathbb{Z}_2 discrete symmetry. We studied S_1^1 as a FIMP WDM and showed that it could be produced via the freeze-in mechanism from the decay of the extra neutral gauge boson Z' and the on-shell annihilation processes mediated by Z'. We showed that the relative contributions to the DM relic density from both the decay and the on-shell annihilation processes are more or less equal. We scanned over the relevant BLSMIS parameters by imposing the Planck constraint of the DM relic density and showed that a large portion of the parameter space gives a small contribution to the DM relic density. Therefore, we studied a two component FIMP DM as a possible scenario in the BLSMIS to get an extra contribution to the DM relic density. In this scenario, the lightest heavy RH neutrino, ν_H^1 , can contribute to the DM relic density as an independent DM component (with mass of order GeV). For $M_{Z'} > 2M_{\nu_{I}}$, we showed that the production of ν_{H}^{1} as a DM candidate through the Z' mediator has the dominant contribution to the total DM relic density. On the other hand for $M_{Z'} < 2M_{\nu_{II}}$, the h_2 mediated processes will contribute dominantly to ν_H^1 production while Z' mediated processes will contribute dominantly to S_1^1 production. We emphasized that in this region both FIMP candidates $(S_1^1 \text{ and } \nu_H^1)$ can contribute to the total DM relic density.

Acknowledgements

The authors would like to thank the Department of Atomic Energy Neutrino Project of Harish-Chandra Research Institute (HRI). We also acknowledge the HRI cluster computing facility (http://www.hri.res.in/cluster/). This project has received funding from the European Union's Horizon 2020 research and innovation programme InvisiblesPlus RISE under the Marie Sklodowska-Curie grant agreement No. 690575 and No. 674896. The authors would like to thank Abhass Kumar for fruitful discussions.

Appendix

A Analytical expression of the collision terms

For any generic process $A(\tilde{p}) \to B(\tilde{p_1}) C(\tilde{p_2})$ (where $\tilde{p} = (E_p, \bar{p})$), the collision term takes the following form [5, 87],

$$\mathcal{C}[f_A(p)] = \frac{1}{2E_p} \int \frac{g_B d^3 p_1}{(2\pi)^3 2E_{p_1}} \frac{g_C d^3 p_2}{(2\pi)^3 2E_{p_2}} (2\pi)^4 \,\delta^4(\tilde{p} - \tilde{p_1} - \tilde{p_2}) \times \overline{|\mathcal{M}|^2} \\ \times \left[f_B f_C \left(1 \pm f_A \right) - f_A \left(1 \pm f_B \right) \left(1 \pm f_C \right) \right]. \tag{A.1}$$

From Eq. (3.7), we can see that the Boltzmann equation which determine the distribution function of the extra gauge boson Z' contains two collision terms one is for its production and the another one is for its decay. The expression for the two collision terms are described below.

• $C^{Z' \to \text{all}}$: Collision term for the B - L gauge boson decay takes the following form after using the Eq. (A.1),

$$\mathcal{C}^{Z' \to \text{all}} = -f_{Z'}(\xi_p, z) \times \Gamma_{Z' \to \text{all}} \times \frac{r_{Z'}}{\sqrt{\xi_p^2 \mathcal{B}(z)^2 + r_{Z'}^2}}, \qquad (A.2)$$

where $r_{Z'} = M_{Z'}/T$ and $\Gamma_{Z' \to all} = \Gamma_{Z' \to f\bar{f}} + \Gamma_{Z' \to \chi\chi}$. Expression for the each decay terms are as follows,

$$\Gamma_{Z' \to f\bar{f}} = \frac{M_{Z'} n_c (q_f g')^2}{12 \pi} \left(1 + \frac{2M_f^2}{M_{Z'}^2} \right) \sqrt{1 - \frac{4M_f^2}{M_{Z'}^2}},$$

$$\Gamma_{Z' \to \chi\chi} = \frac{M_{Z'} g_{Z'\chi\chi}^2}{24 \pi} \left(1 - \frac{4M_\chi^2}{M_{Z'}^2} \right)^{3/2},$$
(A.3)

where f refers to the SM fermions and $\chi = S_1^1, \nu_H^1$. n_c and q_f are the corresponding color and electric charges, respectively. $g_{Z'\chi\chi} = g'$ for S_1^1 and g'/2 for ν_H^1 .

• $C^{h_i \to Z'Z'}$: The expression for this collision term where h_i (i = 1, 2) decays to Z' pair takes the following form,

$$\mathcal{C}^{h_i \to Z'Z'} = \frac{z}{48\pi M_{\rm sc}} \frac{g_{h_i Z'Z'}^2 \mathcal{B}^{-1}(z)}{\xi_p \sqrt{\xi_p^2 \mathcal{B}(z)^2 + \left(\frac{M_{Z'}z}{M_{\rm sc}}\right)^2}} \left(2 + \frac{(M_{h_i}^2 - 2M_{Z'}^2)^2}{4M_{Z'}^4}\right) \\ \times \left(e^{-\sqrt{(\xi_i^{\min})^2 \mathcal{B}(z)^2 + \left(\frac{M_{h_i}z}{M_{\rm sc}}\right)^2}} - e^{-\sqrt{(\xi_i^{\max})^2 \mathcal{B}(z)^2 + \left(\frac{M_{h_i}z}{M_{\rm sc}}\right)^2}}\right), \quad (A.4)$$

where

$$g_{h_{1}Z'Z'} = \frac{2M_{Z'}^{2}\sin\alpha}{v'}, \quad g_{h_{2}Z'Z'} = \frac{2M_{Z'}^{2}\cos\alpha}{v'},$$

$$\xi_{i}^{\min}(\xi_{p}, z) = \frac{M_{sc}}{2\mathcal{B}(z) z M_{Z'}} \left| \eta_{i}(\xi_{p}, z) - \frac{M_{h_{i}}^{2}\mathcal{B}(z)}{M_{Z'}M_{sc}}\xi_{p} z \right|,$$

$$\xi_{i}^{\max}(\xi_{p}, z) = \frac{M_{sc}}{2\mathcal{B}(z) z M_{Z'}} \left(\eta_{i}(\xi_{p}, z) + \frac{M_{h_{i}}^{2}\mathcal{B}(z)}{M_{Z'}M_{sc}}\xi_{p} z \right),$$

$$\eta_{i}(\xi_{p}, z) = \frac{M_{h_{i}}z}{M_{sc}} \sqrt{\frac{M_{h_{i}}^{2}}{M_{Z'}^{2}} - 4} \sqrt{\xi_{p}^{2}\mathcal{B}(z)^{2} + \left(\frac{M_{Z'}z}{M_{sc}}\right)^{2}}.$$
 (A.5)

• Relevant partial decay widths of the scalars h_i (i = 1, 2):

$$\Gamma_{h_i \to Z'Z'} = \frac{M_{h_i}^3 g'^2 O_i^2}{32\pi M_{Z'}^2} \sqrt{1 - \frac{4M_{Z'}^2}{M_{h_i}^2}} \left(1 - \frac{4M_{Z'}^2}{M_{h_i}^2} + \frac{12M_{Z'}^4}{M_{h_i}^4}\right), \quad (A.6)$$

$$\Gamma_{h_i \to \nu_H^1 \nu_H^1} = \frac{M_{h_i} \ \lambda_{\nu_H^1 \nu_H^1 h_i}^2}{16\pi} \left(1 - \frac{4M_{\nu_H^1}^2}{M_{h_i}^2} \right)^{3/2} , \qquad (A.7)$$

where $O_1 = \sin \alpha$, $O_2 = \cos \alpha$, and the coupling $\lambda_{\nu_H^1 \nu_H^1 h_i}$ is defined in Eq. (4.1).

References

- [1] F. Zwicky, Helv. Phys. Acta 6, 110 (1933) [Gen. Rel. Grav. 41, 207 (2009)].
- [2] V. C. Rubin and W. K. Ford, Jr., Astrophys. J. 159, 379 (1970).
- [3] D. Clowe, M. Bradac, A. H. Gonzalez, M. Markevitch, S. W. Randall, C. Jones and D. Zaritsky, Astrophys. J. 648, L109 (2006) [astro-ph/0608407].
- [4] P. A. R. Ade *et al.* [Planck Collaboration], Astron. Astrophys. 594, A13 (2016) [arXiv:1502.01589 [astro-ph.CO]].
- [5] P. Gondolo and G. Gelmini, Nucl. Phys. B **360**, 145 (1991).
- [6] M. Srednicki, R. Watkins and K. A. Olive, Nucl. Phys. B **310**, 693 (1988).
- [7] E. Aprile *et al.* [XENON Collaboration], Phys. Rev. Lett. **121**, no. 11, 111302 (2018)
 [arXiv:1805.12562 [astro-ph.CO]].
- [8] A. Tan *et al.* [PandaX-II Collaboration], Phys. Rev. Lett. **117**, no. 12, 121303 (2016)
 [arXiv:1607.07400 [hep-ex]].
- [9] D. S. Akerib *et al.* [LUX Collaboration], Phys. Rev. Lett. **118**, no. 2, 021303 (2017)
 [arXiv:1608.07648 [astro-ph.CO]].
- [10] C. Amole *et al.* [PICO Collaboration], Phys. Rev. Lett. **118**, no. 25, 251301 (2017) [arXiv:1702.07666 [astro-ph.CO]].

- [11] E. Aprile *et al.* [XENON Collaboration], Phys. Rev. Lett. **122**, no. 14, 141301 (2019)
 [arXiv:1902.03234 [astro-ph.CO]].
- [12] M. L. Ahnen *et al.* [MAGIC and Fermi-LAT Collaborations], JCAP **1602**, no. 02, 039 (2016) [arXiv:1601.06590 [astro-ph.HE]].
- [13] H. Abdallah *et al.* [H.E.S.S. Collaboration], Phys. Rev. Lett. **117**, no. 11, 111301 (2016)
 [arXiv:1607.08142 [astro-ph.HE]].
- [14] G. Giesen, M. Boudaud, Y. Génolini, V. Poulin, M. Cirelli, P. Salati and P. D. Serpico, JCAP 1509, no. 09, 023 (2015) [arXiv:1504.04276 [astro-ph.HE]].
- [15] A. Drukier and L. Stodolsky, Phys. Rev. D 30, 2295 (1984).
- [16] P. Cushman et al., arXiv:1310.8327 [hep-ex].
- [17] L. J. Hall, K. Jedamzik, J. March-Russell and S. M. West, JHEP **1003**, 080 (2010) [arXiv:0911.1120 [hep-ph]].
- [18] J. König, A. Merle and M. Totzauer, JCAP 1611, no. 11, 038 (2016) [arXiv:1609.01289 [hep-ph]].
- [19] A. Biswas and A. Gupta, JCAP 1609, no. 09, 044 (2016) Addendum: [JCAP 1705, no. 05, A01 (2017)] [arXiv:1607.01469 [hep-ph]].
- [20] A. Biswas and A. Gupta, JCAP **1703**, no. 03, 033 (2017) Addendum: [JCAP **1705**, no. 05, A02 (2017)] [arXiv:1612.02793 [hep-ph]].
- [21] A. Biswas, S. Choubey and S. Khan, JHEP **1702**, 123 (2017) [arXiv:1612.03067 [hep-ph]].
- [22] A. Biswas, S. Choubey and S. Khan, Eur. Phys. J. C 77, no. 12, 875 (2017) [arXiv:1704.00819 [hep-ph]].
- [23] A. Biswas, S. Choubey, L. Covi and S. Khan, JCAP 1802, no. 02, 002 (2018) [arXiv:1711.00553 [hep-ph]].
- [24] K. Kaneta, Z. Kang and H. S. Lee, JHEP **1702**, 031 (2017) [arXiv:1606.09317 [hep-ph]].
- [25] A. Caputo, P. Hernandez and N. Rius, arXiv:1807.03309 [hep-ph].
- [26] C. L. Cowan, F. Reines, F. B. Harrison, H. W. Kruse and A. D. McGuire, Science 124, 103 (1956).
- [27] Y. Fukuda *et al.* [Super-Kamiokande Collaboration], Phys. Rev. Lett. **81**, 1562 (1998) [hep-ex/9807003].
- [28] Q. R. Ahmad *et al.* [SNO Collaboration], Phys. Rev. Lett. **89**, 011301 (2002) [nucl-ex/0204008].
- [29] K. Eguchi *et al.* [KamLAND Collaboration], Phys. Rev. Lett. **90**, 021802 (2003) [hep-ex/0212021].
- [30] F. P. An *et al.* [Daya Bay Collaboration], Phys. Rev. Lett. **116**, no. 6, 061801 (2016) [arXiv:1508.04233 [hep-ex]].

- [31] J. H. Choi *et al.* [RENO Collaboration], Phys. Rev. Lett. **116**, no. 21, 211801 (2016) [arXiv:1511.05849 [hep-ex]].
- [32] Y. Abe *et al.* [Double Chooz Collaboration], JHEP **1410**, 086 (2014) Erratum: [JHEP **1502**, 074 (2015)] [arXiv:1406.7763 [hep-ex]].
- [33] K. Abe et al. [T2K Collaboration], Phys. Rev. D 91, no. 7, 072010 (2015) [arXiv:1502.01550 [hep-ex]].
- [34] M. Ravonel Salzgeber [T2K Collaboration], arXiv:1508.06153 [hep-ex].
- [35] P. Adamson *et al.* [NOvA Collaboration], Phys. Rev. Lett. **116**, no. 15, 151806 (2016) [arXiv:1601.05022 [hep-ex]].
- [36] P. Adamson *et al.* [NOvA Collaboration], Phys. Rev. D 93, no. 5, 051104 (2016) [arXiv:1601.05037 [hep-ex]].
- [37] S. Khalil, J. Phys. G G **35**, 055001 (2008) [hep-ph/0611205].
- [38] W. Emam and S. Khalil, Eur. Phys. J. C 55, 625 (2007) [arXiv:0704.1395 [hep-ph]].
- [39] S. Blanchet, Z. Chacko, S. S. Granor and R. N. Mohapatra, Phys. Rev. D 82, 076008 (2010) [arXiv:0904.2174 [hep-ph]].
- [40] L. Basso, A. Belyaev, S. Moretti and C. H. Shepherd-Themistocleous, Phys. Rev. D 80, 055030 (2009) [arXiv:0812.4313 [hep-ph]].
- [41] K. Huitu, S. Khalil, H. Okada and S. K. Rai, Phys. Rev. Lett. 101, 181802 (2008) [arXiv:0803.2799 [hep-ph]].
- [42] R. N. Mohapatra and R. E. Marshak, Phys. Rev. Lett. 44, 1316 (1980) [Erratum-ibid. 44, 1643 (1980)].
- [43] R. E. Marshak and R. N. Mohapatra, Phys. Lett. B 91, 222 (1980).
- [44] C. Wetterich, Nucl. Phys. B 187, 343 (1981).
- [45] A. Masiero, J. F. Nieves and T. Yanagida, Phys. Lett. B 116, 11 (1982).
- [46] R. N. Mohapatra and G. Senjanovic, Phys. Rev. D 27, 254 (1983).
- [47] W. Buchmuller, C. Greub and P. Minkowski, Phys. Lett. B 267, 395 (1991).
- [48] M. Abbas and S. Khalil, JHEP 0804, 056 (2008) [arXiv:0707.0841 [hep-ph]].
- [49] S. Khalil, Phys. Rev. D 82, 077702 (2010) [arXiv:1004.0013 [hep-ph]].
- [50] R. N. Mohapatra, Phys. Rev. Lett. 56, 561 (1986).
- [51] R. N. Mohapatra and J. W. F. Valle, Phys. Rev. D 34, 1642 (1986).
- [52] M. C. Gonzalez-Garcia and J. W. F. Valle, Phys. Lett. B 216, 360 (1989).
- [53] G. 't Hooft, NATO Sci. Ser. B **59**, 135 (1980).
- [54] H. Pagels and J. R. Primack, Phys. Rev. Lett. 48, 223 (1982).
- [55] P. J. E. Peebles, Astrophys. J. **258**, 415 (1982).

- [56] J. R. Bond, A. S. Szalay and M. S. Turner, Phys. Rev. Lett. 48, 1636 (1982).
- [57] K. A. Olive and M. S. Turner, Phys. Rev. D 25, 213 (1982).
- [58] A. El-Zant, S. Khalil and A. Sil, Phys. Rev. D 91, no. 3, 035030 (2015) [arXiv:1308.0836 [hep-ph]].
- [59] A. Boyarsky, O. Ruchayskiy and M. Shaposhnikov, Ann. Rev. Nucl. Part. Sci. 59, 191 (2009) [arXiv:0901.0011 [hep-ph]].
- [60] M. Re Fiorentin, V. Niro and N. Fornengo, JHEP 1611, 022 (2016) [arXiv:1606.04445 [hep-ph]].
- [61] P. Di Bari, P. O. Ludl and S. Palomares-Ruiz, JCAP 1611, no. 11, 044 (2016) [arXiv:1606.06238 [hep-ph]].
- [62] B. Holdom, Phys. Lett. B 166, 196 (1986).
- [63] P. H. Chankowski, S. Pokorski and J. Wagner, Eur. Phys. J. C 47, 187 (2006) [hep-ph/0601097].
- [64] M. E. Krauss, B. O'Leary, W. Porod and F. Staub, Phys. Rev. D 86, 055017 (2012) [arXiv:1206.3513 [hep-ph]].
- [65] P. Abreu et al. [DELPHI Collaboration], Z. Phys. C 65, 603 (1995).
- [66] J. Alcaraz et al. [ALEPH and DELPHI and L3 and OPAL Collaborations and LEP Electroweak Working Group], hep-ex/0612034.
- [67] J. Erler, P. Langacker, S. Munir and E. Rojas, JHEP 0908, 017 (2009) [arXiv:0906.2435 [hep-ph]].
- [68] G. Cacciapaglia, C. Csaki, G. Marandella and A. Strumia, Phys. Rev. D 74, 033011 (2006) [hep-ph/0604111].
- [69] M. Carena, A. Daleo, B. A. Dobrescu and T. M. P. Tait, Phys. Rev. D 70, 093009 (2004) [hep-ph/0408098].
- [70] W. Abdallah, A. Awad, S. Khalil and H. Okada, Eur. Phys. J. C 72, 2108 (2012) [arXiv:1105.1047 [hep-ph]].
- [71] E. Ma, Phys. Rev. D 80, 013013 (2009) [arXiv:0904.4450 [hep-ph]].
- [72] A. A. Abdelalim, A. Hammad and S. Khalil, Phys. Rev. D 90, no. 11, 115015 (2014) [arXiv:1405.7550 [hep-ph]].
- [73] P. Bandyopadhyay, E. J. Chun, H. Okada and J. C. Park, JHEP **1301**, 079 (2013) [arXiv:1209.4803 [hep-ph]].
- [74] W. Abdallah, D. Delepine and S. Khalil, Phys. Lett. B 725, 361 (2013) [arXiv:1205.1503 [hep-ph]].
- [75] D. Hooper, F. S. Queiroz and N. Y. Gnedin, Phys. Rev. D 85, 063513 (2012) [arXiv:1111.6599 [astro-ph.CO]].
- [76] G. Aad et al. [ATLAS Collaboration], Phys. Lett. B 716, 1 (2012) [arXiv:1207.7214 [hep-ex]].

- [77] S. Chatrchyan et al. [CMS Collaboration], Phys. Lett. B 716, 30 (2012) [arXiv:1207.7235 [hep-ex]].
- [78] L. Basso, S. Moretti and G. M. Pruna, Phys. Rev. D 82, 055018 (2010) [arXiv:1004.3039 [hep-ph]].
- [79] F. Staub, Comput. Phys. Commun. 185 (2014) 1773 [arXiv:1309.7223 [hep-ph]].
- [80] F. Staub, Comput. Phys. Commun. 181 (2010) 1077 [arXiv:0909.2863 [hep-ph]].
- [81] F. Staub, arXiv:0806.0538 [hep-ph].
- [82] W. Porod and F. Staub, Comput. Phys. Commun. 183 (2012) 2458 [arXiv:1104.1573 [hep-ph]].
- [83] M. Drewes et al., JCAP 1701, no. 01, 025 (2017) [arXiv:1602.04816 [hep-ph]].
- [84] N. Bernal, M. Heikinheimo, T. Tenkanen, K. Tuominen and V. Vaskonen, Int. J. Mod. Phys. A 32, no. 27, 1730023 (2017) [arXiv:1706.07442 [hep-ph]].
- [85] A. Abada, G. Arcadi and M. Lucente, JCAP 1410, 001 (2014) [arXiv:1406.6556 [hep-ph]].
- [86] G. Arcadi and L. Covi, JCAP 1308, 005 (2013) [arXiv:1305.6587 [hep-ph]].
- [87] E. W. Kolb and M. S. Turner, Front. Phys. 69, 1 (1990).
- [88] G. Bélanger, F. Boudjema, A. Goudelis, A. Pukhov and B. Zaldivar, Comput. Phys. Commun. 231, 173 (2018) [arXiv:1801.03509 [hep-ph]].
- [89] J. Edsjo and P. Gondolo, Phys. Rev. D 56, 1879 (1997) [hep-ph/9704361].
- [90] S. Iso, N. Okada and Y. Orikasa, Phys. Rev. D 83, 093011 (2011) [arXiv:1011.4769 [hep-ph]].
- [91] G. Aad et al. [ATLAS and CMS Collaborations], JHEP 1608, 045 (2016) [arXiv:1606.02266 [hep-ex]].