arXiv:1904.00012v3 [astro-ph.SR] 21 May 2019

A massive white-dwarf merger product prior to collapse

Vasilii V. Gvaramadze^{1,2,3}, Götz Gräfener⁴, Norbert Langer^{4,5}, Olga V. Maryeva^{6,1}, Alexei Y. Kniazev^{7,8,1}, Alexander S. Moskvitin⁹ & Olga I. Spiridonova⁹

¹Sternberg Astronomical Institute, Lomonosov Moscow State University, Universitetskij Pr. 13, Moscow 119992, Russia

²Space Research Institute, Russian Academy of Sciences, Profsoyuznaya 84/32, 117997 Moscow, Russia

³Isaac Newton Institute of Chile, Moscow Branch, Universitetskij Pr. 13, Moscow 119992, Russia ⁴Argelander-Institut für Astronomie, Universität Bonn, Auf dem Hügel 71, 53121 Bonn, Germany ⁵Max-Planck-Institut für Radioastronomie, Auf dem Hügel 69, 53121 Bonn, Germany

⁶Astronomický ústav, Akademie věd České Republiky, Fričova 298, 251 65 Ondřejov, Czech Republic

⁷South African Astronomical Observatory, PO Box 9, 7935 Observatory, Cape Town, South Africa ⁸Southern African Large Telescope Foundation, PO Box 9, 7935 Observatory, Cape Town, South Africa

⁹Special Astrophysical Observatory of the Russian Academy of Sciences, Nizhnii Arkhyz, 369167, Russia

Gravitational wave emission can lead to the coalescence of close pairs of compact objects orbiting each other^{1,2}. For the case of neutron stars such mergers may yield masses above the Tolman-Oppenheimer-Volkoff limit, leading to the formation of black holes³. For the case of white dwarfs the merger product may exceed the Chandrasekhar limit, leading either to a thermonuclear explosion as Type Ia supernova^{4,5}, or to a collapse forming a neutron star^{6,7}. If a Type Ia supernova explosion is avoided, the merger of two massive white dwarfs is expected to form a hydrogen- and helium-free circumstellar nebula with a hot and luminous, rapidly rotating and highly magnetized central star for several 10,000 yr before its final collapse^{8,9}. Here we report the discovery of a hot star with an emission line dominated spectrum in the centre of a circular mid-infrared nebula. Both the star and the nebula appear to be free of hydrogen and helium. Our tailored stellar atmosphere and wind models indicate a stellar surface temperature of about 200,000 K, and a record outflow velocity of $16,000 \text{ km s}^{-1}$. This extreme velocity, together with the derived mass outflow rate, imply rapid stellar rotation and a strong magnetic field aiding the wind acceleration. The Gaia distance¹⁰ of the star leads to a luminosity of $10^{4.5}$ L_o, which matches models of the postmerger evolution of super-Chandrasekhar mass white dwarfs⁸. The high stellar temperature and the nebular size argue for a short remaining lifetime of the star, which will produce a bright optical and high-energy transient upon collapse¹¹. Our observations indicate that super-Chandrasekhar mass white dwarf mergers can indeed avoid a thermonuclear explosion as Type Ia supernova, and provide empirical evidence for magnetic field generation in stellar mergers.

During our search for mid-infrared circumstellar nebulae^{12,13}, we discovered a new ob-

ject in the constellation Cassiopeia (Fig. 1) using data of the *Wide-field Infrared Survey Explorer* $(WISE)^{14}$. At 22 μ m the nebula (named WS35; cf. ref.¹³) appears as a circular shell with ragged edges and angular radius of ≈ 75 arcsec. The higher contrast 22 μ m image of WS35 shows a diffuse halo with a radius of ≈ 110 arcsec surrounding the shell. For the distance to WS35 of $\approx 3 \text{ kpc}$ (see below), the linear radii of the shell and halo are, respectively, ≈ 1.1 and 1.6 pc. The shell is also visible in the *WISE* 12 μ m image, where it appears as a diffuse circular nebula of the same angular size as the 24 μ m shell. Surprisingly, despite of the moderate extinction towards WS35 (see below) the infrared nebula has no optical counterpart in the INT Photometric H α Survey of the Northern Galactic Plane (IPHAS)¹⁵ (see Fig. 1). We identified the central star of WS35 with an optical star ($V \approx 15.5$ mag; see Methods) located at right ascension 00 h 53 m 11.21 s and declination +67° 30' 02.1". Below, we use the same name for the nebula and its central star.

Optical follow-up spectroscopy of WS35 with the Russian 6-m telescope (see Methods) revealed an emission-line dominated spectrum of the central star, reminiscent of oxygen-rich Wolf-Rayet (WO-type) stars (Fig. 2). However, WS35's emission lines are stronger and broader than those of even the most extreme WO stars. Most notably, the O VI $\lambda\lambda$ 3811, 3834 emission doublet shows an equivalent width of EW(O VI) ≈ 2300 Å and a full width half measure of ≈ 300 Å. We note that no nebular lines are visible in the obtained long-slit spectrum.

We analysed the optical spectrum of WS35 using the Potsdam Wolf-Rayet (PoWR) code for expanding stellar atmospheres (cf. ref.¹⁶), tailored for WS35 (Methods). In Fig. 2, we compare our best-fitting model with the observed spectrum. The line spectrum is reproduced well, except of two missing emission lines at 4340 and 6068 Å which are likely due to line transitions of highly ionized neon (Ne VIII; cf. ref.¹⁷), which are not included in the present modelling. Our model fit yields a stellar temperature at the base of the wind of $200, 000^{+12,000}_{-22,000}$ K, and a chemical composition dominated by oxygen and carbon with mass fractions of 0.8 ± 0.1 and 0.2 ± 0.1 , respectively. Remarkably, the absence of the He II λ 4686 emission line implies an essentially helium-free composition, with a conservative upper limit on the helium surface mass fraction of < 0.1. From the width of the O VI $\lambda\lambda$ 3811, 3834 emission we derive a terminal wind velocity of $v_{\infty} = 16,000 \pm 1,000$ km s⁻¹. The strength of the emission lines is best reproduced with a mass-loss rate of $\dot{M} = (3.0 \pm 0.4) \times 10^{-6}$ M_{\odot} yr⁻¹ (where M_{\odot} is the solar mass) with a wind clumping factor of 10 (Methods).

Based on the distance of $3.07^{+0.34}_{-0.28}$ kpc derived from the *Gaia* data release 2 (ref. ¹⁰), our model reproduces the observed flux distribution from ultraviolet to infrared with a luminosity of $\log(L/L_{\odot}) = 4.51 \pm 0.14$ (where L_{\odot} is the solar luminosity) and with an interstellar extinction of E(B - V) = 0.8 mag (see Fig. 2 and Methods). This luminosity is five times lower than that of even the faintest massive WO-type Wolf-Rayet stars¹⁸ ($\log(L/L_{\odot}) > 5.2$), and at least three times higher than those of the known low-mass [WO]-type central stars of planetary nebulae¹⁹ ($\log(L/L_{\odot}) < 4.0$).

Very few hot stars free of hydrogen and helium are known in the Milky Way. Besides the rare DQ white dwarfs²⁰, these are two hot white dwarfs with unusually high masses ($0.7...1.0 M_{\odot}$) which have been suggested to have formed through the merger of two carbon-oxygen white dwarfs²¹.

Recent models for the evolution of super-Chandrasekhar mass carbon-oxygen white dwarf merger remnants by Schwab et al.⁸ match the properties of WS35 remarkably well. Not only does their fiducial model fit the Hertzsprung-Russell diagram position of WS35 (Fig. 3). They also predict an extended episode of extreme mass loss during and shortly after the merger event in an expanded cool supergiant stage which will form a slowly-expanding hydrogen- and helium-free circumstellar nebula with an expansion velocity of about 100 km s⁻¹. After the settling of the post-merger product in a hot and compact stage, its ultraviolet emission ionizes the surrounding nebula. Its current ~ 100 times faster wind sweeps the preceding slow material into a shell, which appears inside the density-bounded H II region, which forms the diffuse halo (see Fig. 1). The expected hydrogen- and helium-free composition of the nebula and the high temperature of its central star (leading to triple ionization of oxygen) suggest that no optical nebular lines form and that the observed mid-infrared emission from the nebula is dominated by the [O IV] 25.89 μ m and [Ne V] 14.32 and 24.32 μ m lines (cf. ref.²²). This naturally explains why the nebula WS35 does neither appear in the IPHAS image nor in our long-slit spectrum.

The merging white dwarf scenario also addresses the major puzzle about WS35, namely the extreme width of its emission lines. A velocity of 16,000 km s⁻¹ exceeds the stellar escape speed about 10 times, and is typical for supernovae but so far unheard of for radiation driven winds. Pure radiation driving is in fact excluded, since the wind's kinetic energy flux exceeds the total radiative luminosity of the star by a factor of two (Methods). The extreme velocity can, however, be explained in the framework of rotating magnetic wind models. Poe et al.²³ find that a rigidly co-rotating magnetic field can enhance the speed and mass outflow rate of radiation driven winds by more than a factor of three, at the cost of the star's rotational energy. We find that a co-rotation speed of 16,000 km s⁻¹ at the Alfvén point in WS35, where the inertia force starts to dominate over the magnetic field strength of ~ 10⁸ G. Since the whole post-merger evolution is expected to last ~ 20,000 yr (ref.⁸), it is plausible that the corresponding magnetic torques have not yet spun down WS35.

The generation of a strong magnetic field is indeed expected in stellar mergers²⁵. 3D magnetohydrodynamical models of white dwarf mergers find a magnetization of the merger product of 2×10^8 G (ref.⁹). This compares to the peak of the *B*-field distribution of magnetic white dwarfs of several 10^7 G (ref.²⁶). The observations that the mean mass of magnetic white dwarfs is significantly higher than that of non-magnetic ones, and that nearly none of the known magnetic white dwarfs have a companion star provide strong evidence for magnetic field generation by white dwarf merging²⁶.

Adopting the escape velocity from the expanded merger remnant of $\sim 100 \text{ km s}^{-1}$ (cf. ref.⁷) and given the angular radius of the nebula of 1.6 pc, we derive an expansion age of $\sim 16,000 \text{ yr}$ for WS35. Together with the high temperature of the central star, this indicates that WS35 is close to the endpoint of its post-merger evolution. Since WS35 is more luminous than the 1.49 M_{\odot} model of Schwab et al.⁸, it appears likely that its mass also exceeds the Chandrasekhar limit, with the exciting perspective that it will produce a low-mass neutron star in the near future, accompanied

by a high-energy transient and a fast evolving supernova¹¹. It is also likely that the inner shell of the circumstellar nebula will persist until the explosion and, given the expected low mass of supernova ejecta, will affect the appearance of the supernova remnant ~ 100 yr after explosion.

The merging of two stars in a binary system is not a rare event. About 10 per cent of the massive main sequence stars are thought to be merger products²⁷, as well as a similar fraction of the known white dwarfs²⁸. The very unusual wind of WS35 strongly supports the idea that stellar mergers can indeed produce highly magnetized stars, which would explain the magnetic stars of the upper main sequence²⁹ and the formation of the magnetic white dwarfs²⁶. Our results also enlighten the ongoing debate on whether a super-Chandrasekhar mass merger of two carbon-oxygen white dwarfs leads to a Type Ia supernova. Here, WS35 appears to provide a counter example, which will likely produce a neutrino-flash and a gamma-ray burst³⁰, followed by a very fast and subluminous Type Ic supernova¹¹.

Bibliography

- 1. Hulse, R. A. & Taylor, J. H. Discovery of a pulsar in a binary system. *Astrophys. J.* 195, L51–L53 (1975).
- 2. Abbott, B. P. *et al.* Observation of gravitational waves from a binary black hole merger. *Phys. Rev. Lett.* **116**, 061102 (2016).
- 3. Abbott, B. P. *et al.* Gravitational waves and gamma-rays from a binary neutron star merger: GW170817 and GRB 170817A. *Astrophys. J.* **848**, L13 (2017).
- 4. Iben, I. & Tutukov, A. V. Supernovae of type I as end products of the evolution of binaries with components of moderate initial mass (M not greater than about 9 solar masses). *Astron. Astrophys. Supp.* **54**, 335–372 (1984).
- 5. Pakmor, R., *et al.* Violent mergers of nearly equal-mass white dwarf as progenitors of subluminous Type Ia supernovae, *Astron. Astrophys.* **528**, A117 (2011).
- 6. Saio, H. & Nomoto, K. Off-center carbon ignition in rapidly rotating, accreting carbon-oxygen white dwarfs. *Astrophys. J.* **615**, 444–449 (2004).
- 7. Shen, K. J., Bildsten, L., Kasen, D. & Quataert, E. The long-term evolution of double white dwarf mergers. *Astrophys. J.* **748**, 35 (2012).
- 8. Schwab, J., Quataert, E. & Kasen, D. The evolution and fate of super-Chandrasekhar mass white dwarf merger remnants. *Mon. Not. R. Astron. Soc.* **463**, 3461–3475 (2016).
- 9. Ji, S. *et al.* The post-merger magnetized evolution of white dwarf binaries: The doubledegenerate channel of sub-Chandrasekhar Type Ia supernovae and the formation of magnetized white dwarfs. *Astrophys. J.* **773**, 136–149 (2013).

- 10. Bailer-Jones, C. A. L., Rybizki, J., Fouesneau, M., Mantelet, G. & Andrae, R. Estimating distances from parallaxes IV: Distances to 1.33 billion stars in Gaia Data Release 2. Preprint at https://arxiv.org/abs/1804.10121 (2018).
- 11. Dessart, L. *et al.* Multidimensional simulations of the accretion-induced collapse of white dwarfs to neutron stars. *Astrophys. J.* **644**, 1063–1084 (2006).
- 12. Gvaramadze, V. V., Kniazev, A. Y. & Fabrika, S. Revealing evolved massive stars with Spitzer. *Mon. Not. R. Astron. Soc.* **405**, 1047–1060 (2010).
- 13. Gvaramadze, V. V. *et al.* Discovery of two new Galactic candidate luminous blue variables with Wide-field Infrared Survey Explorer. *Mon. Not. R. Astron. Soc.* **421**, 3325–3337 (2012).
- 14. Wright, E. L. *et al.* The Wide-field Infrared Survey Explorer (WISE): mission description and initial on-orbit performance. *Astron. J.* **140**, 1868–1881 (2010).
- 15. González-Solares, E. A. *et al.* Initial data release from the INT Photometric H α Survey of the Northern Galactic Plane (IPHAS). *Mon. Not. R. Astron. Soc.* **388**, 89–104 (2008).
- 16. Hamann, W.-R. & Gräfener, G. Grids of model spectra for WN stars, ready for use. *Astron. Astrophys.* **427**, 697–704 (2004).
- 17. Werner, K., Rauch, T. & Kruk, J. W. Identification of Ne VIII lines in H-deficient (pre-) white dwarfs: a new tool to constrain the temperature of the hottest stars. *Astron. Astrophys.* **474**, 591–597 (2007).
- 18. Tramper, F. *et al.* Massive stars on the verge of exploding: the properties of oxygen sequence Wolf-Rayet stars. *Astron. Astrophys.* **581**, A110 (2015).
- 19. Gesicki, K. *et al.* Planetary nebulae with emission-line central stars. *Astron. Astrophys.* **451**, 925–935 (2006).
- 20. Dufour, P., Liebert, J., Fontaine, G. & Behara, N. White dwarf stars with carbon atmospheres. *Nature* **450**, 522–524 (2007).
- 21. Werner, K. & Rauch, T. Analysis of HST/COS spectra of the bare C-O stellar core H1504+65 and a high-velocity twin in the Galactic halo. *Astron. Astrophys.* **584**, A19 (2015).
- Flagey, N., Noriega-Crespo, A., Billot, N. & Carey, S. J. Spitzer/InfraRed spectrograph investigation of MIPSGAL 24 μm compact bubbles. *Astrophys. J.* 741, 4 (2011).
- 23. Poe, C. H., Friend, D. B. & Cassinelli, J. P. A rotating, magnetic, radiation-driven wind model for Wolf-Rayet stars. *Astrophys. J.* **337**, 888–902 (1989).
- 24. Petit, V. *et al.* A magnetic confinement versus rotation classification of massive-star magnetospheres. *Mon. Not. R. Astron. Soc.* **429**, 398–422 (2013).

- 25. Beloborodov, A. M. Magnetically powered outbursts from white dwarf mergers. *Mon. Not. R. Astron. Soc.* **428**, 169–176 (2014).
- 26. Wickramasinghe, D. T. & Ferrario, L. Magnetism in isolated and binary white dwarfs. *Publ. Astron. Soc. Pacific* **112**, 873–924 (2000).
- 27. De Mink, S. E., Sana, H., Langer, N., Izzard, R. G. & Schneider, F. R. N. The incidence of stellar mergers and mass gainers among massive stars. *Astrophys. J.* **782**, 7 (2014).
- 28. Maoz, D., Hallakoun, N. & Badenes, C. The separation distribution and merger rate of double white dwarfs: improved constraints. *Mon. Not. R. Astron. Soc.* **476**, 2584–2590 (2018).
- 29. Fossati, L. *et al.* Evidence of magnetic field decay in massive main-sequence stars. *Astron. Astrophys.* **592**, A84 (2016).
- 30. Dar, A., Kozlovsky, B. Z., Nussinov, S. & Ramaty, R. Gamma-ray bursts and cosmic rays from accretion-induced collapse. *Astrophys. J.* **388**, 164–170 (1992).

Acknowledgements V.V.G. acknowledges support from the Russian Science Foundation grant No. 14-12-01096. O.V.M. and A.Y.K. acknowledge support from the Russian Foundation for Basic Research grant 16-02-00148. G.G. acknowledges financial support from the Deutsche Forschunsgemeinschaft (DFG) under grant No. GR 1717/5-1. A.Y.K. also acknowledges support from the National Research Foundation (NRF) of South Africa.

Author Contributions V.V.G., G.G. and N.L. jointly analysed and interpreted observational data and wrote the manuscript. O.V.M. obtained and reduced the spectroscopic material. A.Y.K. provided ideas for interpretation of the nebula. A.S.M. and O.I.S. obtained optical photometry. All authors discussed the results and commented on the manuscript.

Author Information The authors declare no competing financial interests. Correspondence and requests for materials should be addressed to V.V.G. (vgvaram@mx.iki.rssi.ru).

Figure 1 WS35: a new mid-infrared nebula in Cassiopeia. Upper panels: *WISE* 22 μ m image of the nebula at two intensity scales, highlighting details of its structure. The position of the central star is indicated by a circle. Bottom panels, from left to right: *WISE* 12 μ m and IPHAS H α images of the nebula and its central star. At the distance of WS35 of \approx 3 kpc, 1 arcmin corresponds to \approx 0.86 pc. The coordinates are in units of RA (J2000) and Dec. (J2000) on the horizontal and vertical scales, respectively.

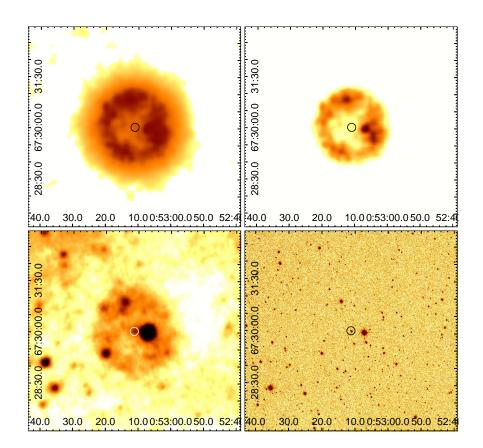


Figure 2 Spectral modelling of WS35. Upper panel: Observed flux distribution of WS35 in absolute units, including the calibrated spectrum (black line) and photometric measurements (blue rectangles), compared to the emergent flux of the model continuum (red line), in the optical also shown with lines. The model flux has been reddened and scaled to the distance according to the parameters given in Table 1. Bottom panel: Observed optical spectrum of WS35 (black line), compared with our best-fitting model (red line) with the parameters as given in Table 1. The lines fitted by the model are highlighted.

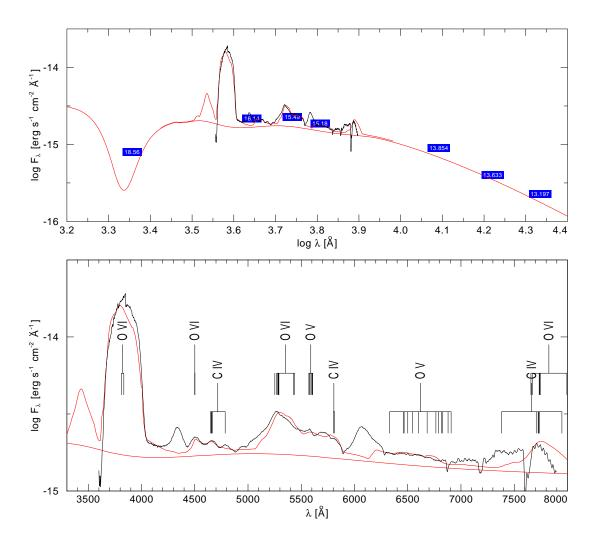
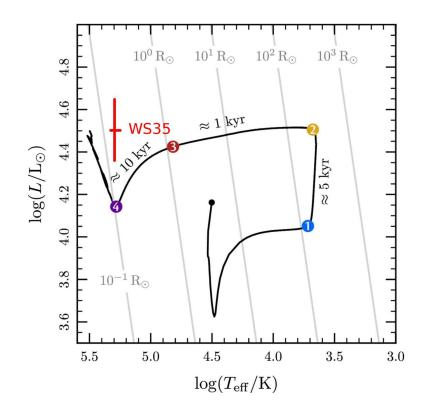


Figure 3 Hertzsprung-Russell diagram position of WS35. The cross marks the position, with error bars, of WS35. It is compared to the evolutionary track of the fiducial carbonoxygen white dwarf post-merger model of Schwab et al.⁸, which starts at the black dot, and where the model has spent about 100, 5,000, 6,000 and 16,000 yr after the merger at the coloured dots labelled 1, 2, 3 and 4, respectively.



Methods

Observations. WS35 was observed with the 6-m telescope of the Special Astrophysical Observatory of the Russian Academy of Science (SAO RAS) using the Spectral Camera with Optical Reducer for Photometric and Interferometric Observations (SCORPIO)³¹ on 2017 July 20. The spectrum was obtained in the long-slit mode with a slit width of 1 arcsec, using the grism VRHG550G. This spectral setup covered a wavelength range of $\approx 3600 - 7800$ Å with a spectral resolution of 12 Å (estimated using spectra of a He-Ar-Ne lamp). One exposure of 30 min was taken with a seeing of ≈ 1.5 arcsec. For flux calibration the spectrophotometric standard star BD+33°2642 (ref.³²) was observed. The spectrum was reduced using the SCORE package written by O. Maryeva and P. Abolmasov in the IDL language for SCORPIO long-slit data reduction³³. The package incorporates all the standard stages of long-slit data reduction process.

We searched for optical photometry of WS35 using the VizieR catalogue access tool³⁴ and found that the existing data are very different from each other. We therefore decided to obtain a contemporary photometry of WS35 and to search for possible variability of this star. WS35 was observed in the B, V and R_c filters using the CCD photometer of the 1-m Zeiss-1000 telescope of the SAO RAS. A total of nine measurements were carried out in the period from 2017 August 18 to 2018 April 30. We found that in all three filters the brightness of WS35 was fairly stable with mean magnitudes of $B = 16.14 \pm 0.02$, $V = 15.49 \pm 0.01$ and $R_c = 15.18 \pm 0.01$. We used these values for modelling the spectral energy distribution (SED) of WS35 (see next Section).

Spectral analysis. WS35 displays an extremely early WO-type emission-line spectrum, implying a very high temperature, and a carbon- and oxygen dominated surface composition. Based on the equivalent widths of the primary classification lines $O \vee \lambda \lambda 3811$, 3834 (with EW($O \vee I$) ≈ 2300 Å) and $O \vee \lambda 5590$ (with EW($O \vee I$) ≤ 120 Å), we derive a ratio of log(EW($O \vee I$)/EW($O \vee$)) ≥ 1.3 putting WS35 in the earliest WO sub-class WO1 (ref. ³⁵).

We performed a quantitative spectroscopic analysis of WS35 using non-LTE model atmospheres for Wolf-Rayet stars as described in refs^{36–38}. The models include the relevant ions of He, C, O, and the Fe-group. In particular, these are the first models for WO stars that include the important opacities of the Fe M-shell ions (Fe IX–XVI; cf. ref.³⁹) which are responsible for the Fe-opacity peak arising near temperatures of ~ 150,000 K⁴⁰. We extended the present models to include the continuum opacities of the high ionization stages C V and O VII, to prevent the models from becoming translucent in the X-ray range. We assumed a clumped wind structure and a β -type velocity law with a fixed acceleration parameter $\beta = 1$. Furthermore, we used line broadening with a fixed Doppler broadening velocity of $v_D = 250 \text{ km s}^{-1}$, and used a fixed abundance of Fe-group elements corresponding to a Galactic (relative) metal distribution³⁷.

The SED was fit using the extinction law of Cardelli et al.⁴¹ with the total-to-selective absorption ratio of $R_V = 3.1$. The observed SED was constructed from the flux calibrated spectrum and photometric data. Besides our own optical photometry, we used the U magnitude of 18.56 ± 0.05 from the Mikulski Archive for Space Telescopes (MAST)⁴² and the (J, H, K_s) magnitudes of

 $(13.85 \pm 0.03, 13.63 \pm 0.04, 13.20 \pm 0.04)$ from the Two-Micron All Sky Survey (2MASS) All-Sky Catalog of Point Sources^{43,44}. Because the ultraviolet to optical flux distribution is substantially affected by interstellar extinction, the derived luminosity of WS35 relies mainly on the continuum-fit in near-infrared range (cf. Fig. 2). To take the influence of infrared emission lines into account, we place the continuum slightly below the photometric fluxes. The uncertainty of ~ 0.1 dex in this fitting procedure is the main error source for the derived luminosity of WS35.

The wind velocity of $v_{\infty} = 16,000 \pm 1000 \text{ km s}^{-1}$ is predominantly determined from the width of the strong O VI λ 3811–34 line. This value is further backed up by the width of the O v λ 5590 line. In our models oxygen shows a pronounced onion-shell structure where O v is the leading ion in the outer layers, followed by O VI and O VII further inward. As a consequence O v λ 5590 shows a very broad, almost rectangular flat-top line profile, as it is expected for optically-thin emission from a hollow shell. While the blue part of this line profile is blended with O VI λ 5300, its red edge is clearly visible near 5900 Å, supporting the high value of v_{∞} derived in this work. If helium is included in our models, He II λ 4686 displays a similar, broad flat-top line profile, which is absent in the observed spectrum of WS35. According to our models this line profile would be clearly visible for He mass fractions $\gtrsim 0.1$.

The relative abundance of C and O was constrained by the relative strength of the C IV and O VI features in the line blend around 4700 Å. The mass-loss rate \dot{M} was constrained by the strength of the O V λ 5590 line, which reacts very sensitively to changes in the wind density. However, we note that there is a degeneracy between \dot{M} and the wind clumping-factor D with $\dot{M}\sqrt{D}$ =const, where D can only be determined very roughly from the strength of the electronscattering wings of strong emission lines (cf. ref.⁴⁵). For WS35 the red wing of the O VI λ 3811–34 emission implies a value of $D \gtrsim 10$. In our analysis, we adopt D = 10 which is a typical value found in studies of emission-line stars (e.g. refs^{18,46}). But, the uncertainties are large and may affect the derived mass-loss rate by up to a factor two. Finally, the stellar temperature T_* was constrained from the strength and profile shape of the O VI λ 3811–34 and O VI λ 5300 lines. Our model fit with $T_* = 200,000$ K reproduces both the strength and the profile shape well. For lower T_* the strength of the O VI λ 3811–34 line, change towards a flat-top profile instead of the observed triangular ones. The reason is that for hotter temperatures these lines are formed further outwards in the wind, at velocities close to v_{∞} .

Wind velocity of WS35. The extremely high wind velocity of WS35 ($v_{\infty} = 16,000 \text{ km s}^{-1}$) is very unusual for Wolf-Rayet type winds. Gräfener & Vink⁴⁷ found typical ratios of $v_{\infty}/v_{\text{esc}} \sim 1.3$, where v_{esc} is the escape velocity, for WC/WO stars. Such a fixed ratio is also supported by the theory of optically-thick radiatively-driven winds⁴⁸. For WS35 this would imply an escape velocity of 12,000 km s⁻¹ or slightly lower if we consider that the few WO stars in the sample of Gräfener & Vink⁴⁷ showed slightly higher ratios of $v_{\infty}/v_{\text{esc}}$.

If we adopt a mass of the order of $M_* = 1.5 \text{ M}_{\odot}$ for WS35 (see main text), this value would imply a stellar radius of $R_* = 2GM/v_{\text{esc}}^2 \gtrsim 0.004 \text{ R}_{\odot}$ which is a factor of 40 lower than the

value derived in our analysis ($\approx 0.15 \ R_{\odot}$). This discrepancy indicates that a different wind driving mechanism than for ordinary Wolf-Rayet stars may be in action, i.e. the wind of WS35 may not be driven by radiation pressure alone.

This conclusion is further supported by the high mechanical wind luminosity of WS35 $L_{\text{wind}} = \dot{M}(v_{\infty}^2/2 + M_*G/R_*) = 6 \times 10^4 \text{ L}_{\odot}$. This value is two times higher than the radiative luminosity L_* that we derived in our analysis, i.e. the wind energy exceeds the maximum limit of $L_{\text{wind}} = L_*$ that can be achieved by radiative driving. Even considering the uncertainties in \dot{M} due to wind clumping, this makes it very unlikely that the wind of WS35 is radiatively driven. In fact, the radiative acceleration computed within our wind models provides only 5 per cent of the work that is necessary to drive the wind, a value that is remarkably small compared to previous studies^{37,39} of the wind dynamics of WC stars where a consistency within 50 per cent was achieved. Therefore, a magnetically supported, rotating wind appears required to explain the high wind velocity observed for WS35.

Data availability. Data available upon request from the corresponding author.

Bibliography

- 31. Afanasiev, V. L. & Moiseev, A. V. The SCORPIO Universal Focal Reducer of the 6-m Telescope. *Astronomy Letters* **31**, 194–204 (2005).
- 32. Oke, J. B. Faint spectrophotometric standard stars. Astron. J. 99, 1621–1631 (1990).
- 33. Maryeva, O. & Abolmasov, P. ScoRe Package for Long-Slit Spectroscopic Data Reduction; available at http://www.sao.ru/hq/ssl/maryeva/score.html
- 34. http://webviz.u-strasbg.fr/viz-bin/VizieR
- 35. Crowther, P. A., De Marco, O. & Barlow, M. J. Quantitative classification of WC and WO stars. *Mon. Not. R. Astron. Soc.* **296**, 367–378 (1998).
- 36. Koesterke, L., Hamann, W.-R., & Gräfener, G. Expanding atmospheres in non-LTE:. Radiation transfer using short characteristics. *Astron. Astrophys.* **384**, 562–567 (2002).
- Gräfener, G., Koesterke, L. & Hamann, W.-R. Line-blanketed model atmospheres for WR stars. *Astron. Astrophys.* 387, 244–257 (2002).
- 38. Hamann, W.-R. & Gräfener, G. A temperature correction method for expanding atmospheres. *Astron. Astrophys.* **410**, 993–1000 (2003).
- 39. Gräfener, G. & Hamann, W.-R. Hydrodynamic model atmospheres for WR stars. Self-consistent modeling of a WC star wind. *Astron. Astrophys.* **432**, 633–645 (2005).
- 40. Iglesias, C. A. & Rogers, F. J. Updated Opal opacities. Astrophys. J. 464, 943–953 (1996).

- 41. Cardelli, J. A., Clayton, G. C., & Mathis, J. S. The determination of ultraviolet extinction from the optical and near-infrared. *Astrophys. J.* **329**, L33–L37 (1988).
- 42. https://archive.stsci.edu/
- 43. Cutri, R. M. *et al.* 2MASS All-Sky Catalog of Point Sources. (VizieR Online Data Catalog, number 2246, 2003); available at http://adsabs.harvard.edu/abs/2003yCat.2246....0C.
- 44. Skrutskie, M. F. *et al.* The Two Micron All Sky Survey (2MASS). *Astron. J.* **131**, 1163–1183 (2006).
- 45. Hamann, W.-R. & Koesterke, L. Spectrum formation in clumped stellar winds: consequences for the analyses of Wolf-Rayet spectra. *Astron. Astrophys.* **335**, 1003–1008 (1998).
- 46. Bestenlehner, J. M. *et al.* The VLT-FLAMES Tarantula Survey. XVII. Physical and wind properties of massive stars at the top of the main sequence. *Astron. Astrophys.* **570**, A38 (2014).
- 47. Gräfener, G. & Vink, J. S. Stellar mass-loss near the Eddington limit. Tracing the subphotospheric layers of classical Wolf-Rayet stars. *Astron. Astrophys.* **560**, A6 (2013).
- 48. Gräfener, G., Owocki, S. P., Grassitelli, L., & Langer, N. On the optically thick winds of Wolf-Rayet stars. *Astron. Astrophys.* **608**, A34 (2017).

$\log(L_*/\mathrm{L}_\odot)$	4.51 ± 0.14
T _* (K)	$200,000^{+12,000}_{-22,000}$
R_{*} (R_{\odot})	$0.151_{-0.013}^{+0.035}$
\dot{M} (${ m M}_{\odot}{ m yr}^{-1}$)	$(3.0 \pm 0.4) \times 10^{-6}$
D	10
v_∞ (${ m kms^{-1}}$)	$16,000 \pm 1,000$
$v_{ m D}$ (${ m kms^{-1}}$)	250
β	1.0
d (kpc)	$3.07^{+0.34}_{-0.28}$
E(B-V) (mag)	0.8
R_V	3.1
He (mass fraction)	< 0.1
C (mass fraction)	0.2 ± 0.1
O (mass fraction)	0.8 ± 0.1
Fe-group (mass fraction)	$1.6 imes 10^{-3}$

Table 1: Stellar parameters and surface abundances for WS35.