Rotationally-driven VHE emission from the Vela pulsar

Z. Osmanov¹ and F. M. Rieger^{2, 3}

School of Physics, Free University of Tbilisi, 0183, Tbilisi, Georgia; e-mail: z.osmanov@astro-ge.org

2 Zentrum für Astronomie (ZAH), Institut für Theoretische Astrophysik, Universität Heidelberg, Philosophenweg 12, 69120 Heidelberg; e-mail: f.rieger@uni-heidelberg.de

Max-Planck-Institut für Kernphysik, P.O. Box 103980, 69029 Heidelberg, Germany

1

ABSTRACT

Context. The recent detection of pulsed γ -ray emission from the Vela pulsar in the ~ 10 to 100 GeV range by H.E.S.S. promises an important potential to probe into the very high energy (VHE) radiation mechanisms of pulsars.

Aims. A combined analysis of H.E.S.S. and Fermi-LAT data suggests that the leading wing of the P2 peak shows a new, hard gammaray component (with photon index as hard as $\Gamma \sim 3.5$), setting in above 50 GeV and extending beyond 100 GeV. We study these findings in the context of rotationally-driven (centrifugal) particle acceleration.

Methods. We analyze achievable particle energies in the magnetosphere of the Vela pulsar, and calculate the resultant emission

Results. Inverse Compton up-scattering of thermal photons from the surface of the star is shown to lead a pulsed VHE contribution reaching into the TeV regime with spectral characteristics compatible with current findings. If confirmed by further observations this could be the second case where rotationally-driven processes turn out to be important to understand the VHE emission in young

Key words. pulsars: individual: Vela Pulsar - radiation mechanisms: non-thermal - gamma-rays: general - acceleration of particles

1. Introduction 0 for the most enigmatic high energy astrophysical objects is the Vela pulsar (PSR B0833-45). Located at a distance of $d_l \approx 300$ pc (Caraveo et al. 2001) the Vela pulsar is a young pulsar with a period of rotation of P = 89 ms, an estimated age of $t = P/(2P) \approx 1.1 \times 10^4$ yr (Reichley et al. 1970) and a spin-down lum of the of the V to GeV domain has been reported by a variety of instruments early on, from SAS-2 and COS B to CGRO, AGILE, *Fermi*-LAT (Thompson et al. 2017). Pulsed gamma-ray emission from the MeV to GeV domain has been reported by a variety of instruments early on, from SAS-2 and COS B to CGRO, AGILE, *Fermi*-LAT (Thompson et al. 2005; Align and et al. 2009). At high y-ray energies its light curve is found to exhibit two prominent peaks, P1 and P2, which are separated in phase by 0.43 and connected by a so-called P3 bridge. In particular, while *Fermi*-LAT initially detected high energy (HE; > 100 MeV) emission from the Vela pulsar up to 2005; Align energies and cos a point to the V to GeV (Abdo et al. 2010) and 50 GeV (Leung et al. 2014), respectively.

 ~ 10 GeV, further observations have increased this to 20 GeV (Abdo et al. 2010) and 50 GeV (Leung et al. 2014), respectively. At very high energies (VHE; > 100 GeV), on the other hand, the Vela pulsar has not been seen in early H.E.S.S. observations with an energy threshold of 170 GeV, imposing constraints on a possible inverse Compton (IC) contribution from outer gap models (Aharonian et al. 2007). New results based on H.E.S.S. II (CT5-only) observations in the sub-20 GeV to 100 GeV range have been recently reported (Abdalla et al. 2018), with pulsed γ -rays from the strong P2 peak (phase interval 0.5 – 0.6) detected at a significance level of 15σ . The results for P2 confirm the sub-exponential cutoff shape found at lower energies with Fermi-LAT and support the presence of emission above

100 GeV. Perhaps most intriguingly, there are converging indications for the emergence of a hard spectral component above 50 GeV in the leading wing of the second peak, LW2 (phase interval 0.45 - 0.5), which possibly extends beyond 100 GeV. A simple power law fit of the H.E.S.S. II data for LW2 with two different energy thresholds, CI and CII, yields comparable photon indices of $\Gamma = 3.72 \pm 0.51$ (CI) and $\Gamma = 3.48 \pm 0.21$ (CII), respectively (Abdalla et al. 2018). Here CI and CII refer to different analysis cuts optimized such as to yield a large effective area in the 10-20 GeV range, with the threshold for CI approaching 5-10 GeV depending on zenith angles, and the threshold being approximately two times higher for CII. If the inferred hardening is confirmed by further observations it would point to the presence of a second and new emission component.

Motivated by these indications we study the possible generation of high and very high energy gamma-rays in the context of magneto-centrifugal acceleration (e.g., Machabeli & Rogava 1994; Gangadhara 1996; Osmanov & Rieger 2009, 2017; Bogovalov 2014). As the magnetic field in the magnetospheres of pulsars is extremely high, charged particles will quickly transit to the ground Landau level and start sliding along the magnetic field lines. Since the field is co-rotating with the star, the particle dynamics is likely to be highly influenced by the effects of centrifugal acceleration. This particularly applies for particles approaching the light cylinder (LC) surface.

The possible relevance of this for the origin of the emission in the Crab pulsar has been studied early on by Gold (1969), suggesting that this could facilitate an efficient energy transfer from the rotator into the kinetic energy of plasma particles. Using an idealized model for centrifugal acceleration, Machabeli & Rogava (1994) later on showed that incorporation of (special) relativistic effects can lead to a radial deceleration of the particle motion, resembling features known from general relativity (Abramowicz & Prasanna 1990).

As a convenient analogy, centrifugal particle acceleration has since then been studied in a variety of contexts, e.g. for predicting the location to frequency mapping in pulsars (Gangadhara 1996; Thomas & Gangadhara 2007) or for investigating the origin of the gamma-ray emission from the rotating jet base in active galactic nuclei (AGN) (e.g., Gangadhara & Lesch 1997; Rieger & Mannheim 2000; Xu 2002; Osmanov et al. 2007; Ghisellini et al. 2009; Osmanov et al. 2014). In particular, applying magneto-centrifugal acceleration to Crab-like pulsars it was found that on approaching the LC area electrons could achieve Lorentz factor up to $\gamma \sim 10^7$ (Osmanov & Rieger 2009; Bogovalov 2014), suggesting that inverse Compton (IC) scattering in the Crab Pulsar's magnetosphere could generate detectable pulsed VHE emission in the TeV band. A subsequent evaluation of the spectral characteristics (Osmanov & Rieger 2017) turned out to be in a good agreement with the observational data.

The present paper focuses on an application to the Vela pulsar, assessing the potential of magneto-centrifugal acceleration to generate detectable VHE gamma-ray emission. As we show in Sec. 2 inverse Compton (IC) up-scattering of thermal soft photons can indeed facilitate the production of pulsed VHE emission at levels compatible with current experimental findings. This allows for interesting insights into pulsar physics.

2. Rotational-driven γ -ray emission

For simplicity we consider a single particle approach and assume that the magnetospheric electrons follow the co-rotating magnetic field lines. In particular, the Vela pulsar is characterized by P = 0.089 sec and $dP/dt \approx 1.25 \times 10^{-13}$ ss⁻¹. This leads to a strong magnetic induction close to the star's surface of $B_{\rm st} \approx 3.2 \times 10^{19} \sqrt{PP} \approx 3.4 \times 10^{12}$ Gauss. Therefore, plasma particles will follow the field lines, accelerating along them. For a single relativistic massive particle one can define the Lagrangian

$$L = -m \left(1 - \frac{v^2}{c^2} - \frac{\omega^2 r^2 \sin^2 \theta}{c^2} \right)^{1/2},$$
 (1)

where *m* is the rest mass of the particle, $v = \dot{r}$, *r* is the radial coordinate along the straight magnetic field line inclined by θ with respect to the rotation axis and $\omega = 2\pi/P$ is the angular velocity of rotation. Since *L* does not depend explicitly on time, the corresponding Hamiltonian, $H = \dot{r} \frac{\partial L}{\partial r} - L$, is a constant of motion, resulting in the following expression for the particle Lorentz factor (Osmanov & Rieger 2017)

$$\gamma(r) = \gamma_0 \frac{1 - r_0^2 / r_l^2}{1 - r^2 / r_l^2},$$
(2)

where by r_0 and γ_0 we denote respectively the initial radial coordinate and Lorentz factor, $r_l = R_{lc} / \sin \theta$ and $R_{lc} = c/\omega = 4.25 \times 10^8$ cm is the LC radius. As evident from Eq. (2), on approaching the LC area the Lorentz factor asymptotically increases, leading to a very efficient acceleration process. Close to the LC zone the corresponding acceleration time-scale, $t_{acc} = \gamma / \dot{\gamma}$, behaves as (Osmanov & Rieger 2017)

$$t_{\rm acc}(\gamma) \approx \frac{R_{lc}}{2c\sin\theta} \left(1 - \frac{r_0^2\sin^2\theta}{R_{lc}^2}\right)^{1/2} \left(\frac{\gamma_0}{\gamma}\right)^{1/2}.$$
 (3)

Article number, page 2 of 5

This time-scale is a continuously decreasing function of γ , and since the latter formally tends to infinity on the LC, t_{acc} tends to zero, indicating an extremely efficient process.

It is clear that acceleration cannot be a continuous process and must be terminated. As already mentioned, centrifugal acceleration is provided by the frozen-in condition of magnetospheric plasma particles. This condition will only last until the plasma energy density, $n_{\rm GI}(r)\gamma mc^2$, becomes comparable to the energy density in the magnetic field $B^2/8\pi$, where $n_{\rm GI}(r) = \omega \cdot \mathbf{B} M (2\pi ec)^{-1} = M n_{0,\rm GJ}$ is the Goldreich-Julian particle number density (Goldreich & Julian 1969), taking account of the multiplicity factor, $M = (1 - r^2/r_l^2)^{-1}$. Assuming a dipolar magnetic field structure, $B(r_l) \approx B_{\rm st} \times (r_s/r_l)^3$, with $r_s = 11.5$ km (e.g., Li et al. 2016), the co-rotation condition imposes a constraint on the maximum attainable electron Lorentz factor of

$$\gamma_{\rm cor} \approx 6.4 \times 10^6 \left(\frac{\gamma_0}{10^4}\right)^{1/2} \left(\frac{\sin^3 \theta}{\cos \theta}\right)^{1/2},\tag{4}$$

taking Lorentz factors $\gamma_0 \sim 10^4$ for the secondaries (Daugherty & Harding 1982) as reference value. Similar to the emission model proposed by Gold (1969) electrons close to the LC area co-rotate with almost R_{lc} , suggesting that curvature γ -ray emission might be of significance. The corresponding curvature photon energy $3hc\gamma^3/(4\pi R_{lc})$ is in the range

$$\epsilon_{\rm cur} \approx 8.7 \times \left(\frac{5 \times 10^6}{\gamma}\right)^3 \,{\rm MeV}\,.$$
 (5)

Hence curvature emission could in principle lead to a pulsed γ -ray contribution in the COMPTEL (1-10) MeV regime. It is clear that curvature emission also introduces some constraints on the maximum attainable energies. The cooling time-scale due to curvature emission, $t_{\rm cur} = \gamma mc^2/P_{\rm cur}$ where $P_{\rm cur} = 2e^2c\gamma^4/(3R_{lc}^2)$ is the single particle power (Ochelkov & Usov 1980), becomes

$$t_{\rm cur} \approx 0.25 \times \left(\frac{5 \times 10^6}{\gamma}\right)^3 {
m sec}$$
 (6)

Acceleration would thus formally be balanced by curvature cooling at

$$\gamma_{\rm cur} \approx 7.2 \times 10^7 \left(\frac{10^4}{\gamma_0}\right)^{1/5} \sin^{2/5} \theta \,, \tag{7}$$

assuming $r_0 \ll R_{lc}$. Hence the co-rotation limit (see Eq. (4)) is generally expected to impose the most stringent constraints, see also Fig. 1 for illustration.

The above analysis suggests that rotational-driven curvature emission could lead to a non-negligible γ -ray contribution at ~ (1-10) MeV energies, that could help alleviating tensions in e.g. outer-gap SED modelling of the Vela pulsar (e.g., Takata et al. 2004). One can roughly estimate the possible curvature MeV contribution from $L_{cur} \approx 2 n_{0,GJ} M \Delta V P_{cur}$ (see also eqs. [10] and [11]), yielding $L_{cur} \sim 10^{31} (B/6 \times 10^4 \text{G}) (\gamma/4 \times 10^6)^4 \xi^2 \chi \cos \alpha$ erg/s. In the COMPTEL regime the flux is of the order of $F_{com} \sim 10^{-10} \text{erg s}^{-1} \text{ cm}^{-2}$ (Bennett et al. 1993), translating into an isotropic-equivalent luminosity $L_i \approx 4\pi d_l^2 F_{com} \approx 10^{33}$ erg s⁻¹. If one assumes that focusing in this energy band is of the same order as in TeV regime, 0.25sr (see the estimates below), the inferred luminosity $L \sim L_i (0.25/4\pi) \sim 10^{31} \text{ erg s}^{-1}$ would be very close to L_{cur} derived above.

On the other hand, as shown below, rotational-driven IC scattering of thermal soft photons from the surface of the neutron star can lead to a VHE contribution in the $\sim (0.1 - 1)$

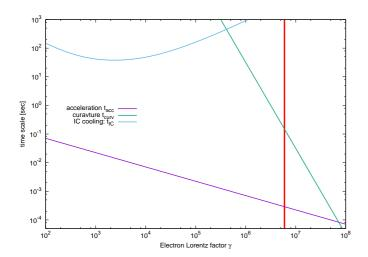


Fig. 1. Characteristic time-scales for the Vela pulsar as a function of particle Lorentz factor: centrifugal acceleration time-scale (pink), curvature cooling time-scale (green) and IC cooling time-scale (blue). The red vertical line represents the upper limit imposed by γ_{cor} . Acceleration here is essentially limited by γ_{cor} . The set of parameters employed is $\gamma_0 = 10^4$, $\gamma_{cor} = 6 \times 10^6$ and $\sin \theta \sim 1$.

TeV regime. This is different to typical outer gap models, that would predict a rising IC contribution peaking at ~ 10 TeV (e.g., Aharonian & Bogovalov 2003; Takata et al. 2006).

The surface temperature of the Vela pulsar is below the standard cooling curve and probably in the range $T \approx (6-8) \times 10^5$ K (Page et al. 1996; Mori et al. 2004; Weisskopf et al. 2011). We take $T = 7 \times 10^5$ K as reference value in the following. The thermal photons thus have characteristic peak energies of the order of $\epsilon_{ph} \approx 2.8kT \sim 0.2$ keV, where k is the Boltzmann constant. If these photons encounter centrifugally-accelerated electrons the former will inevitably gain energy. Since the ratio $\gamma \epsilon_{ph}/(mc^2)$ exceeds unity for electron Lorentz factors exceeding $\gamma \approx 2.3 \times 10^3$, IC up-scattering to the VHE regime essentially occurs in the Klein-Nishina (KN) regime where the corresponding single particle IC power can be suitably approximated by (e.g., Blumenthal & Gould 1970)

$$P_{\rm IC,KN} \simeq \frac{\sigma_T \left(mckT\right)^2}{16\hbar^3} \left(\ln \frac{4\gamma kT}{mc^2} - 1.981 \right) \left(\frac{r_s}{r_l}\right)^2 \,, \tag{8}$$

with σ_T the Thomson cross section and \hbar the Planck constant. We use the general expression for the electron loss rate derived in Aharonian & Atoyan (1981) to evaluate the corresponding IC cooling time-scale $t_{\rm IC} = \gamma mc^2/P_{\rm IC}$. The result is shown in Fig. 1 together with the time-scales for curvature losses $t_{\rm curv}$ and particle acceleration $t_{\rm acc}$, respectively. As evident from this figure IC scattering does not impose any constraints on the maximum attainable energies of electrons, the latter essentially being determined by the co-rotation limit.

Despite the negligible role of IC in limiting maximum attainable energies, up-scattering of thermal photons could lead to detectable γ -ray emission in the VHE energy regime (cf. also Bogovalov & Kotov 1992). Scattered (KN) photon energies,

$$\epsilon_{\gamma} \sim \gamma mc^2 \sim 100 \times \left(\frac{\gamma}{2 \times 10^5}\right) \text{GeV},$$
(9)

may in principle extend into the TeV regime (for $\gamma \leq \gamma_{cor}$), though expected TeV flux levels could be too low to allow for a significant detection. The latest H.E.S.S. observations of the Vela pulsar in fact provide indications for γ -ray emission above 100

GeV (Abdalla et al. 2018). For an order of magnitude estimate of the intrinsic rotational-driven IC-VHE (100 GeV) luminosity we take into account that the process of efficient acceleration and radiation production occurs in a thin shell close to the LC (Osmanov & Rieger 2009) whose characteristic width is given by

$$d \approx \left| \frac{\gamma}{d\gamma/dr} \right| \approx R_{lc} \frac{\gamma_0}{2\gamma} \,. \tag{10}$$

Multiplying the corresponding particle number with the single IC power $P_{IC,KN}$, Eq. (8), one obtains

$$L_{\rm IC}^{\rm VHE} \approx 2 n_{0,\rm GJ} M \Delta V P_{\rm IC,\rm KN} \sim 2 \times 10^{29} \left(\frac{B}{6 \times 10^4 \,\rm G}\right) \xi^2 \chi \,\cos\alpha \,\sin^2\alpha \,\rm erg/s\,,$$
(11)

using $M \sim \gamma_{\rm cor}/\gamma_0$ and $\gamma_{\rm cor}/\gamma = 30$, and denoting by $\Delta V \approx \chi (\delta l)^2 d$ the corresponding volume; $\chi \lesssim 1$ is a dimensionless factor depending on the topology of magnetic field lines, $\delta l \sim R_{lc}\theta$ is the azimuthal length scale involved in this process, and $\theta \sim \Omega P (\xi/10) = 2\pi (\xi/10)$ is the corresponding angle, where $(\xi/10)P$ is an approximate value for the pulse duration $(\xi \le 10)$. Obviously, $L_{\rm LC}^{\rm VHE} \ll$ the spin-down luminosity \dot{E} .

A rough estimate for the corresponding power in electrons, \dot{E}_e , can be obtained from $\dot{E}_e = \dot{N}_{\rm IC} \gamma_{\rm IC} m_e c^2$. Here, $\dot{N}_{\rm IC}$ is the total rate of IC emitting electrons, $\dot{N}_{\rm IC} \propto \dot{N}_0/\gamma_{\rm IC}^{1/2}$ (cf. eq. [12]), and $\dot{N}_0 = n_{0,\rm GJ} M dA \dot{r}$ where $dA \simeq \chi R_{lc}^2 (2\pi/10)^2 \xi^2$ using the notation above. Assuming $M \simeq \gamma_{\rm cor}/\gamma_0$ one finds $\dot{E}_e \sim 10^{32}$ erg/s, again much below the spin-down luminosity $\dot{E} \simeq 10^{37}$ erg/sec of the Vela pulsar. In principle, polar cap heating by secondary particles flowing back to the neutron star could lead to some excess thermal emission and thereby modify the IC emission. As shown by Harding & Muslimov (2001), however, this effects is expected to be negligible for Vela-type pulsars.

The recent H.E.S.S. analysis suggests isotropic-equivalent VHE (100 GeV) flux levels of the order of $L_i \sim 10^{31}$ erg/s. This would indicate that the VHE emission of the Vela pulsar is collimated with corresponding emission cones confined to solid angle areas of $\Delta\Omega \simeq 4\pi (L_{\rm IC}^{\rm VHE}/L_i) \stackrel{<}{\sim} 0.25$ sr.

The indications for the emergence of a hard spectral component above 50 GeV in LW2 are particularly interesting, alluding to the possibility that VHE emission well beyond 100 GeV may be present in the Vela pulsar. To investigate the spectral characteristics of rotationally-driven VHE in more detail, we follow the description developed in Rieger & Aharonian (2008). Accordingly, assuming electrons to be injected at a constant rate, Q, into the region of centrifugal acceleration, the differential particle density distribution along the magnetic field lines can be written as

$$n_e(\gamma) \simeq \frac{Q t_{acc}}{\gamma} H(\gamma - \gamma_0) \propto \gamma^{-3/2},$$
(12)

where the behaviour $t_{acc} \simeq \gamma^{-1/2}$ (see Eq. (3)) has been used. The (effective) differential number of electrons, $N_e(\gamma) = \frac{dN_e}{d\gamma}$, then becomes (Osmanov & Rieger 2017)

$$N_e(\gamma) = n_e(\gamma) \Delta V \propto n_e(\gamma) d \propto \gamma^{-5/2},$$
(13)

taking into account that higher energy particles are accumulated in a narrower region close to the LC, with width scaling as $d \propto 1/\gamma$, Eq. (10). IC up-scattering of thermal soft photons in the KN regime then produces a photon spectrum (Blumenthal & Gould 1970)

$$\frac{dN_{\gamma}}{d\epsilon_{\gamma}dt} \propto \epsilon_{\gamma}^{-3.5} \left(\ln \frac{\epsilon_{\gamma}kT}{m^2c^4} - 1.4 \right) \sim \epsilon_{\gamma}^{-3.5}$$
(14)

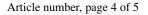
with VHE photon index compatible with the ones inferred for LW2, i.e. $\Gamma = 3.72 \pm 0.51$ (CI) and $\Gamma = 3.48 \pm 0.21$ (CII).

Figure 2 shows the γ -ray spectral energy distribution (SED) for the Vela pulsar along with a characteristic model calculation of the expected IC γ -ray contribution using NAIMA (Zabalza 2015). The calculations assume (quasi-isotropic) upscattering of thermal photons ($T = 7 \times 10^5$ K) close to LC by an exponential cut-off power-law electron distribution, $n(\gamma) \propto \gamma^{-2.5} \exp(-[\gamma/\gamma_c]^2)$, with $\gamma_c = 6 \times 10^6$ and $\gamma_0 \simeq 10^4$. The Fermi-LAT data for P2 and LW2 are illustrated by their best-fit (exponential cutoff power law model) representations (green and red curve, respectively), as detailed in Abdalla et al. (2018).

Similar as in other LC models (e.g., Cheng et al. 1986; Bogovalov & Kotov 1992) we assume that particles leaving the acceleration zone no longer make a significant contribution to the pulsed VHE emission. This could be related to electrons quickly cooling out of the VHE window due to increased synchro-curvature losses in bent fields, along with a reduced focusing of the resultant emission. In particular, particle escaping from the acceleration zone and experiencing non-zero pitch angles (e.g., due to excitation of instabilities close to LC, Machabeli & Osmanov 2010) would immediately cool down on characteristic length scales $l \sim ct_{cool} \propto \frac{1}{\gamma \sin^2 \theta} << R_{lc} \gamma_0 / \gamma_{cor}$ for a wide range of angles. In the present model one can roughly estimate the possible synchrotron contribution below a few GeV via $L_{syn}(\gamma) \sim NP_{syn} \sim 2 N [\gamma^2 \sigma_T c (B^2/8\pi) \sin^2 \theta]$, where $N \sim \dot{N}_{IC} t_{cool}$, yielding $L_{syn} \sim 10^{32}$ erg/sec. On the other hand, for a more detailed spectral modelling, quasi-linear diffusion and the maintenance of pitch angles would have to be incorporated (Machabeli & Osmanov 2010), which however is beyond the scope of the current paper.

As can be seen in Figure 2 , rotationally-driven IC γ -ray emission may reach into the TeV regime, but become apparent below ~ 100 GeV only for LW2. These results motivate detailed VHE studies with higher sensitivity, as will become possible with CTA South (Burtovoi et al. 2017), in order to better characterize the γ -ray emission above ~ 100 GeV. If confirmed by further observations, this would highlight the relevance of incorporating rotational-driven effects for our understanding of the γ -ray emission in young pulsars. Taking account of the angular dependency in Eq. (4) suggests that rotationallydriven IC emission could well yield VHE emission up to several TeV. When compared to the Crab pulsar, where r otationallydriven curvature emission can lead to a detectable GeV contribution (Osmanov & Rieger 2017), supporting a smoother GeV-VHE connection, as indeed observed (Ansoldi et al. 2016), rotationally-driven curvature emission in the Vela pulsar peaks at MeV energies only (eq. [5]); rotationally-driven IC VHE component in the Vela pulsar thus appears as a separate, second and new component.

We note that rotational acceleration in principle predicts a decrease in individual pulse width with increasing energy. Neglecting local changes in the field topology, the observed pulse duration is roughly proportional to γ_{ϕ}^{-3} (Rybicki & Lightman 2007), where $\gamma_{\phi} = (1 - v_{\phi}^2/c^2)^{-1/2}$ is the azimuthal Lorentz factor. Taking into account Eq. (2) we approximately have $\gamma_{\phi} \simeq (\gamma/\gamma_0)^{1/2}$. Hence, for VHE emission with $\gamma \sim 10^6$ and $\gamma_0 \sim 10^4$



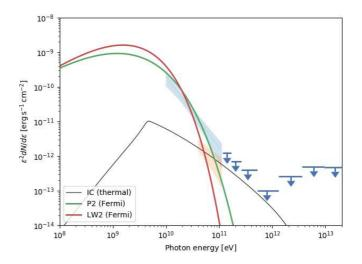


Fig. 2. SED representation with best fits to the phase-resolved spectra based on ~ 8 year of *Fermi*-LAT data (green and red lines) (Abdalla et al. 2018), along with a characteristic model calculation for the rotational-driven thermal IC contribution at VHE energies (black curve). Blue-shaded area represents results from power-law fits of recent H.E.S.S. II data in the range 10-110 GeV for P2 (Abdalla et al. 2018). Orange-shaded area indicates range of H.E.S.S. II power-law indices inferred for LW2 (CII cuts). Blue upper limits denote early H.E.S.S. I constraints above 170 GeV (Aharonian et al. 2007). In this case rotationally-driven IC γ -ray emission below 100 GeV may become detectable for LW2 but not P2.

for example, the characteristic observed pulse width could be as small as ~ 10^{-3} . This seems interesting when compared with the inferred Gaussian width of ~ 0.002 for the additional γ -ray (phasogram) component in the range (10-80) GeV around P2 (Abdalla et al. 2018).

3. Conclusion

The generation of VHE γ -rays in fast pulsars is still an open issue (e.g., Bednarek 2012; Mochol & Pétri 2015; Hirotani 2015; Osmanov & Rieger 2017; Harding et al. 2018). The latest H.E.S.S. observations of the Vela pulsar in the sub-20 GeV to 100 GeV regime have now revealed pulsed γ -rays from its P2 peak at high significance, and together with an updated analysis of Fermi-LAT data suggest the emergence of a second and new, hard VHE component above 50 GeV in the leading wing (LW2) of P2 (Abdalla et al. 2018).

Motivated by this, we have analysed the potential role of centrifugal acceleration in generation of pulsed VHE emission in the magnetosphere of the Vela pulsar. Our results show that inverse Compton up-scattering of thermal photons by rotationally accelerated electrons close to the light cylinder could lead to a hard (yet falling) power-law like VHE contribution that reaches into the TeV regime and in the case of LW2 could become apparent above ~ 50 GeV. Future observations with increased sensitivity will be important to better probe its spectral characteristics and to eventually allow a clear identification. Along with the Crab pulsar (Osmanov & Rieger 2017), this could be the second case where rotational-driven γ -ray emission could turn out to be important to fully understand the VHE emission in young pulsars.

Acknowledgments

Useful comments by the referee are gratefully acknowledged. We also thank S. Bogovalov and D. Khangulyan for discussions. The research of ZO was supported by a German DAAD scholarship within the program Research Stays for University Academics and Scientists, 2018 and was partially supported by Shota Rustaveli National Science Foundation Grant NFR17-587. ZO also acknowledges hospitality of the MPIK and the group of F. Aharonian during his visit in 2018. FRM acknowledges financial support by a DFG Heisenberg Fellowship under RI 1187/6-1.

References

- Abdalla, H. et al., 2018, A&A, 620, A66 (arXiv:1807.01302)
- Abdo, A.A. et al., 2010, ApJ, 713, 154
- Abdo, A.A. et al., 2009, ApJ, 696, 1084
- Abramowicz, M. A. & Prasanna, A. R., 1990, MNRAS, 245, 729
- Aharonian, F. A., & Atoyan, A. M. 1981, Ap&SS, 79, 321
- Aharonian, F. A., & Bogovalov, S. V. 2003, New A, 8, 85 Aharonian, F. et al., 2007, A&A, 466, 543
- Ansoldi, S. et al. (MAGIC Collaboration), 2016, A&A, 585, 133
- Bednarek, W. 2012, MNRAS, 424, 2079
- Bennett, K. et al., 1993, A&AS, 97, 317 Bhat, P.N. et al., 1980, A&A, 81, 3
- Blumenthal, G.R. & Gould, R.J., 1970, Rev. Mod. Phys., 42, 237 Bogovalov, S. V. 2014, MNRAS, 443, 2197

- Bogovalov, S. V., & Kotov, I. D. 1992, MNRAS, 257, 537 Burtovoi, A., Saito, T. Y., Zampieri, L., & Hassan, T. 2017, MNRAS, 471, 431
- Caraveo, P. A., De Luca, A., Mignani, R. P., & Bignami, G. F. 2001, ApJ, 561,
- 930
- Cheng, K. S., Ho, C., & Ruderman, M. 1986, ApJ, 300, 522
- Daugherty, J.K.,& Harding, A.K., 1982, ApJ, 252, 337 Gangadhara, R.T., 1996, A&A, 314, 853
- Ghisellini, G., Tavecchio, F., Bodo, G, & Celotti, A. 2009, MNRAS, 393, L16
- Gold, T., 1969, Nature, 221, 25 Gangadhara, R.T., 1996, A&A, 314, 853
- Gangadhara, R.T., & Lesch, H. 1997, A&A, 323, L45 Goldreich, P. & Julian, W.H., 1969, ApJ, 157, 869
- Harding, A. K., Kalapotharakos, C., Barnard, M., & Venter, C. 2018, ApJ, 869, L18
- Harding A.K. & Muslimov A.G. 2001, ApJ, 556, 987 Hirotani, K. 2015, ApJ, 798, L40 Kanbach, G. et al., 1994, A&A, 289, 855

- Kanbach, G. et al., 1980, A&A, 90, 163
- Leung, G.C.K. et al., 2014, ApJL, 797, 13 Li, A., Dong, J. M., Wang, J. B., & Xu, R. X. 2016, ApJS, 223, 16 Machabeli, G.Z. & Rogava, A.D., 1994, Phys. Rev. A, 50, 98
- Machabeli, G., & Osmanov, Z. 2010, ApJ, 709, 547
- Manchester, R. N., Hobbs, G. B., Teoh, A., & Hobbs, M. 2005, AJ, 129, 1993
- Mignani, R. P., Paladino, R., Rudak, B., et al. 2017, ApJ, 851, L10
- Mori, K., Hailey, C. J., Paerels, F., & Zane, S. 2004, Advances in Space Research, 33, 503
- Mochol, I., & Pétri, J. 2015, MNRAS, 449, L51
- Ochelkov Yu. P., Usov V.V. 1980, Ap&SS 69, 439
- Osmanov, Z. & Rieger, F.M., 2017, MNRAS, 464, 1347
- Osmanov, Z. & Rieger, F.M., 2009, A&A, 502, 15
- Osmanov, Z., Rogava, A. S. & Bodo, G., 2007, A&A, 470, 395
- Osmanov, Z., Mahajan, S., Machabeli, G., & Chkheidze, N. 2014, MNRAS, 445, 4155
- Page, D., Shibanov, Y. A., & Zavlin, V. E. 1996, Roentgenstrahlung from the Universe, 173
- Pellizzoni, A. et al., 2009, ApJ, 691, 1618
- Reichley, P. E., Downs, G. S., & Morris, G. A. 1970, ApJ, 159 Rieger, F.M., & Aharonian, F., 2008, A&A, 479, L5
- Rieger, F.M., & Mannheim, K., 2000, A&A, 353, 473
- Rybicki, G.B. & Lightman, A.P., Radiative Processes in Astrophysics, Wiley 2007
- Takata, J., Shibata, S., & Hirotani, K. 2004, MNRAS, 348, 241 Takata, J., Shibata, S., Hirotani, K., & Chang, H.-K. 2006, MNRAS, 366, 1310
- Thomas, R.M.C., & Gangadhara, R.T., 2007, A&A, 467, 911
- Thompson, D.J. et al., 1977, ApJL, 214, 17
- Thompson, D.J. et al., 1975, ApJL, 200, 79
- Weisskopf, M.C. et al., 2011, ApJ, 743, 139
- Xu, Y.D., 2002, A&A, 381, 357
- Zabalza, V. 2015, 34th International Cosmic Ray Conference (ICRC2015), 34, 922