A Bootstrap Test for the Existence of Moments for GARCH Processes

Alexander Heinemann[†]

March 12, 2024

Abstract

This paper studies the joint inference on conditional volatility parameters and the innovation moments by means of bootstrap to test for the existence of moments for GARCH(p,q) processes. We propose a residual bootstrap to mimic the joint distribution of the quasi-maximum likelihood estimators and the empirical moments of the residuals and also prove its validity. A bootstrap-based test for the existence of moments is proposed, which provides asymptotically correctly-sized tests without losing its consistency property. It is simple to implement and extends to other GARCH-type settings. A simulation study demonstrates the test's size and power properties in finite samples and an empirical application illustrates the testing approach.

Keywords: Hypothesis Testing; GARCH; Residual bootstrap **JEL codes:** C12; C14; C22; C58

[†]Department of Quantitative Economics, Maastricht University, Tongersestraat 53, 6211 LM Maastricht, Netherlands. E-mail address: a.heinemann@maastrichtuniversity.nl

1 Introduction

The existence of moments is key to statistical inference in financial time series. While researchers generally assume that returns are strictly stationary, there is a large dispute to which extend their corresponding moments are finite. In particular many econometricians question the existence of fourth-order moments of returns, whereas some even challenge the existence of second-order moments. In the absence of moments many statistical tools become unreliable such as the ordinary least squares (OLS) estimator, whose asymptotic distribution requires the existence of fourth-order moments. Frequently, returns are modeled as a product of a conditional volatility process and an sequence of innovations. In such case the existence of moments reduces to an inferential problem depending on the parameters of the conditional volatility model and on characteristics of the innovation process. Ling (1999) and Ling and McAleer (2002a) provide the necessary and sufficient condition for the existence of even-order moments in the well-known GARCH model. Similar results for other GARCH-type models are obtained by He and Teräsvirta (1999), Ling and McAleer (2002b) and Francq and Zakoïan (2011, Chapter 10). Recently, Francq and Zakoïan (2018) study the existence of moments for GARCH(1,1) processes and derive the asymptotic distribution of the Wald statistic. Observing that the finite sample behavior is not always in par with the asymptotic results, they propose a bootstrap procedure, whose validity they prove for testing second-order stationarity. Unfortunately, neither for higher-order moments nor for higher-order GARCH models results are available. In particular the latter is a non-standard testing problem as the teststatistic is typically based on the spectral radius. In contrast, bootstrap methods are well-studied in conjunction with GARCH-type models (Hall and Yao, 2003; Hidalgo and Zaffaroni, 2007; Corradi and Iglesias, 2008; Shimizu, 2010; Cavaliere et al., 2018; Beutner et al., 2018; Heinemann and Telg, 2018) and are also proven to be suitable in non-standard testing problems (Cavaliere et al., 2018). Therefore this paper studies the joint inference on conditional volatility parameters and the innovation moments by means of bootstrap. In particular, we prove the validity of the fixed design-residual bootstrap for a general class of volatility models and propose a bootstrap-based test for the existence of moments in the GARCH(p,q) model. The testing procedure is simple to implement, provides asymptotically correctly-sized tests (without losing the consistency property) and can easily be extended to other GARCH-type settings.

The remainder of the paper is organized as follows. Section 2 describes the model. The joint asymptotic distribution of the quasi-maximum likelihood (QML) estimators of the volatility parameters and the empirical moments of the residuals is derived in Section 3. In Section 4 we propose a fixed-design residual bootstrap method and prove its validity under mild assumptions. A bootstrap-based test for the existence of moments in the GARCH(p,q) model is developed in Section 5 and extended to other GARCH-type models. A simulation study is conducted in Section 6 and an empirical application illustrates the bootstrap-based testing approach. Section 7 concludes. Proofs and auxiliary results are collected in the Appendix.

2 Model

We consider conditional volatility models of the form

$$\epsilon_t = \sigma_t \eta_t \tag{2.1}$$

with $t \in \mathbb{Z}$, where ϵ_t denotes the log-return, $\{\sigma_t\}$ is a volatility process and $\{\eta_t\}$ is a sequence of independent and identically distributed (i.i.d.) variables. The volatility

is assumed to be a measurable function of past observations

$$\sigma_t = \sigma_t(\theta_0) = \sigma(\epsilon_{t-1}, \epsilon_{t-2}, \dots; \theta_0), \qquad (2.2)$$

with $\sigma : \mathbb{R}^{\infty} \times \Theta \to (0, \infty)$ and θ_0 denotes the true parameter vector belonging to the parameter space $\Theta \subset \mathbb{R}^r$, $r \in \mathbb{N}$. Various commonly used volatility models satisfy (2.1)-(2.2) such as GARCH(p,q); for further examples see Francq and Zakoïan (2015, Table 1). Frequently we are not only interested in the parameter vector θ_0 , but also in characteristics of the innovation distribution. The following example illustrates.

Example 1. Suppose $\{\epsilon_t\}$ follows a GARCH(1, 1) process given by (2.1) and $\sigma_t^2 = \omega_0 + \alpha_0 \epsilon_{t-1}^2 + \beta_0 \sigma_{t-1}^2$, where $\theta_0 = (\omega_0, \alpha_0, \beta_0)' \in (0, \infty) \times [0, \infty) \times [0, 1)$. Writing $\mu_k = \mathbb{E}[\eta_t^k]$ for $k \in \mathbb{N}$, the necessary and sufficient condition for the existence of the fourth moment $\mathbb{E}[\epsilon_t^4]$ is

$$\beta_0^2 + 2\alpha_0\beta_0\mu_2 + \alpha_0^2\mu_4 < 1.$$
(2.3)

Francq and Zakoïan (2018) propose a Wald statistic based on QML to test for (2.3).

We collect the moment characteristics of the innovation distribution in a vector $\mu = \mathbb{E}[h(\eta_t)]$, where we confine ourselves here to the even moments, i.e.

$$h(x) = (x^2, \dots, x^{2m})'$$
(2.4)

for some $m \in \mathbb{N}$. Generally, μ is unknown and needs to estimated just like θ_0 .

3 Estimation

For the estimation of the parameters θ_0 and μ we use a two-step procedure, which is also employed by Francq and Zakoïan (2018). First, the vector of the conditional volatility parameters θ_0 is estimated by QML. Since the conditional volatility $\sigma_t(\theta) = \sigma(\epsilon_{t-1}, \ldots, \epsilon_1, \epsilon_0, \epsilon_{-1}, \ldots; \theta)$ can generally not be determined completely given a sample $\epsilon_1, \ldots, \epsilon_n$, we replace the unknown presample observations by arbitrary values, say $\tilde{\epsilon}_t$, $t \leq 0$, yielding $\tilde{\sigma}_t(\theta) = \sigma(\epsilon_{t-1}, \ldots, \epsilon_1, \tilde{\epsilon}_0, \tilde{\epsilon}_{-1}, \ldots; \theta)$. Then the QML estimator of θ_0 is defined as a measurable solution $\hat{\theta}_n$ of

$$\hat{\theta}_n = \arg\max_{\theta\in\Theta} \frac{1}{n} \sum_{t=1}^n \tilde{\ell}_t(\theta) \qquad \text{with} \qquad \tilde{\ell}_t(\theta) = -\frac{1}{2} \left(\frac{\epsilon_t}{\tilde{\sigma}_t(\theta)}\right)^2 - \log\tilde{\sigma}_t(\theta). \tag{3.1}$$

In the second step, the first-step residuals are obtained, i.e. $\hat{\eta}_t = \epsilon_t / \tilde{\sigma}_t(\hat{\theta}_n)$, and the moments estimated:

$$\hat{\mu}_n = \frac{1}{n} \sum_{t=1}^n h(\hat{\eta}_t).$$
(3.2)

We first list several assumptions essential to the following analysis. Whereas in this paper we mainly focus on GARCH(p,q) processes, the assumptions below are stated in a form that can readily applied to other GARCH-type processes (see Remark 3).

Assumption 1. (Compactness) Θ is a compact subset of \mathbb{R}^r .

Assumption 2. (Stationarity & Ergodicity) $\{\epsilon_t\}$ is a strictly stationary and ergodic solution of (2.1) with (2.2).

Assumption 3. (Volatility process) For any real sequence $\{x_i\}$, the function $\theta \to \sigma(x_1, x_2, \ldots; \theta)$ is continuous. Almost surely, $\sigma_t(\theta) > \underline{\omega}$ for any $\theta \in \Theta$ and some $\underline{\omega} > 0$ and $\mathbb{E}[\sigma_t^s(\theta_0)] < \infty$ for some s > 0. Moreover, for any $\theta \in \Theta$, we assume

 $\sigma_t(\theta_0)/\sigma_t(\theta) = 1$ almost surely (a.s.) if and only if $\theta = \theta_0$.

Assumption 4. (Initial conditions) There exists a constant $\rho \in (0, 1)$ and a random variable C_1 measurable with respect to \mathcal{F}_0 and $\mathbb{E}[C_1^s] < \infty$ for some s > 0 such that

- (i) $\sup_{\theta \in \Theta} |\sigma_t(\theta) \tilde{\sigma}_t(\theta)| \le C_1 \rho^t;$
- (ii) $\theta \to \sigma(x_1, x_2, \ldots; \theta)$ has continuous second-order derivatives satisfying

$$\sup_{\theta \in \Theta} \left| \left| \frac{\partial \sigma_t(\theta)}{\partial \theta} - \frac{\partial \tilde{\sigma}_t(\theta)}{\partial \theta} \right| \right| \le C_1 \rho^t, \qquad \sup_{\theta \in \Theta} \left| \left| \frac{\partial^2 \sigma_t(\theta)}{\partial \theta \partial \theta'} - \frac{\partial^2 \tilde{\sigma}_t(\theta)}{\partial \theta \partial \theta'} \right| \right| \le C_1 \rho^t,$$

where $|| \cdot ||$ denotes the Euclidean norm.

Assumption 5. (Innovation process) The innovations $\{\eta_t\}$ satisfy

(i) $\eta_t \stackrel{iid}{\sim} F$ with F being continuous, $\mu_2 = 1$, $\mu_4 < \infty$ and η_t is independent of $\{\epsilon_u : u < t\};$

(ii)
$$\mathbb{E}[||h(\eta_t)||^2] < \infty.$$

Assumption 6. (Interior) θ_0 belongs to the interior of Θ denoted by $\mathring{\Theta}$.

Assumption 7. (Non-degeneracy) There does not exist a non-zero $\lambda \in \mathbb{R}^r$ such that $\lambda' \frac{\partial \sigma_t(\theta_0)}{\partial \theta} = 0$ almost surely.

Assumption 8. (Moments) There exists a neighborhood $\mathscr{V}(\theta_0)$ of θ_0 such that the following variables have finite expectation:

(i)
$$\sup_{\theta \in \mathscr{V}(\theta_0)} \left| \frac{\sigma_t(\theta_0)}{\sigma_t(\theta)} \right|^a, \qquad (ii) \sup_{\theta \in \mathscr{V}(\theta_0)} \left| \left| \frac{1}{\sigma_t(\theta)} \frac{\partial \sigma_t(\theta)}{\partial \theta} \right| \right|^b, \qquad (iii) \sup_{\theta \in \mathscr{V}(\theta_0)} \left| \left| \frac{1}{\sigma_t(\theta)} \frac{\partial^2 \sigma_t(\theta)}{\partial \theta \partial \theta'} \right| \right|^c$$

for some a, b, c (to be specified).

Assumption 9. (Scaling Stability) There exists a function g such that for any $\theta \in \Theta$, for any $\lambda > 0$, and any real sequence $\{x_i\}$

$$\lambda \sigma(x_1, x_2, \ldots; \theta) = \sigma(x_1, x_2, \ldots; \theta_{\lambda}),$$

where $\theta_{\lambda} = g(\theta, \lambda)$ and g is differentiable in λ .

The assumptions are fairly standard in the literature; for a discussion we refer to Francq and Zakoïan (2015) and Beutner et al. (2018). To lighten notation, we henceforth write $D_t(\theta) = \frac{1}{\sigma_t(\theta)} \frac{\partial \sigma_t(\theta)}{\partial \theta}$ and drop the argument when evaluated at the true parameter, i.e. $D_t = D_t(\theta_0)$. In addition, we define d = deg(h), the highest polynomial degree of the function h, which reduces to 2m using (2.4). The next result provides the joint asymptotic distribution of $\hat{\theta}_n$ and $\hat{\mu}_n$. A similar result for a GARCH(p,q) model can be found in Francq and Zakoïan (2018).

Theorem 1. (Asymptotic distribution) Suppose Assumptions 1–9 hold with $a = \max\{4, 2d\}, b = 4$ and c = 2. Then, we have

$$\begin{pmatrix} \sqrt{n}(\hat{\theta}_n - \theta_0) \\ \sqrt{n}(\hat{\mu}_n - \mu) \end{pmatrix} \stackrel{d}{\to} N(0, \Sigma) \qquad with \qquad \Sigma = \begin{pmatrix} \frac{\mu_4 - 1}{4} J^{-1} & -J^{-1}\Omega\nu' \\ -\nu\Omega'J^{-1} & \Xi \end{pmatrix}, \quad (3.3)$$

where $\Omega = \mathbb{E}[D_t], J = \mathbb{E}[D_t D'_t], \nu = \mathbb{E}\left[\eta_t \frac{\partial h(\eta_t)}{\partial x}\right], \Xi = \frac{\mu_4 - 1}{4}\nu\nu' + \frac{1}{2}(\xi\nu' + \nu\xi') + \Upsilon,$ $\Upsilon = \mathbb{V}ar[h(\eta_t)] and \xi = \mathbb{C}ov[h(\eta_t), \eta_t^2].$

The asymptotic distribution in Theorem 1 can be used to perform inference on parameters after having obtained a consistent estimator for Σ . A powerful alternative to perform statistical inference provide bootstrap methods.

4 Bootstrap

We employ a fixed-design residual bootstrap scheme as in Cavaliere et al. (2018) and Beutner et al. (2018) to approximate the distribution of the estimators in (3.1)–(3.2). We indicate the bootstrap quantities by a superscript * and use the usual bootstrap notation: " $\stackrel{p^*}{\rightarrow}$ ", " $\stackrel{d^*}{\rightarrow}$ ", " $O_{p^*}(1)$ ", " $o_{p^*}(1)$ ", \mathbb{P}^* and \mathbb{E}^* (cf. Chang and Park, 2003).

Algorithm 1. (Fixed-design residual bootstrap)

- 1. For t = 1, ..., n, generate $\eta_t^* \stackrel{iid}{\sim} \hat{\mathbb{F}}_n$ and the bootstrap observation $\epsilon_t^* = \tilde{\sigma}_t(\hat{\theta}_n)\eta_t^*$.
- 2. Calculate the bootstrap estimator

$$\hat{\theta}_n^* = \arg\max_{\theta\in\Theta} \frac{1}{n} \sum_{t=1}^n \ell_t^*(\theta) \quad \text{with} \quad \ell_t^*(\theta) = -\frac{1}{2} \left(\frac{\epsilon_t^*}{\tilde{\sigma}_t(\theta)}\right)^2 - \log\tilde{\sigma}_t(\theta).$$
(4.1)

3. For t = 1, ..., n compute the bootstrap residual $\hat{\eta}_t^* = \epsilon_t^* / \tilde{\sigma}_t(\hat{\theta}_n^*)$ and obtain

$$\hat{\mu}_n^* := \frac{1}{n} \sum_{t=1}^n h(\hat{\eta}_t^*).$$
(4.2)

The asymptotic validity of the bootstrap procedure is stated in the following theorem.

Theorem 2. (Boostrap consistency) If Assumptions 1–9 hold with a = -12, max $\{2d, 12\}$, b = 12 and c = 6, then

$$\begin{pmatrix} \sqrt{n}(\hat{\theta}_n^* - \hat{\theta}_n) \\ \sqrt{n}(\hat{\mu}_n^* - \hat{\mu}_n) \end{pmatrix} \xrightarrow{d^*} N(0, \Sigma), \tag{4.3}$$

in probability.

Remark 1. The estimator $\hat{\theta}_n$ in the first step of Algorithm 1 can be replaced by any consistent estimator of θ_0 , say $\check{\theta}_n$. A close inspection of the proof of Theorem 2

reveals that the bootstrap's consistency follows after an appropriate standardization, i.e. replace $\hat{\theta}_n$ by $\check{\theta}_n$ in (4.3).

In the subsequent section we employ Theorem 2 and Remark 1 to derive a bootstrapbased test for the existence of moments in the GARCH model.

5 Bootstrap Test for the Existence of Moments

We consider a GARCH(p,q) model, in which the recursive form of (2.2) is given by

$$\sigma_t^2 = \omega_0 + \sum_{i=1}^q \alpha_{0i} \epsilon_{t-i}^2 + \sum_{j=1}^p \beta_{0j} \sigma_{t-j}^2, \qquad (5.1)$$

where $\theta_0 = (\omega_0, \alpha_{01}, \dots, \alpha_{0q}, \beta_{01}, \dots, \beta_{0p})' \in \mathbb{R}_{>0} \times \mathbb{R}_{\geq 0}^{p+q}$. We are interested in testing whether for this GARCH process the moment $\mathbb{E}[\epsilon_t^{2m}]$ exists. Ling (1999) and Ling and McAleer (2002a) provide the necessary and sufficient condition for the existence of even moments of model (2.1) and (5.1). For any matrix A we write $||A||_S$ to denote its spectral norm, i.e. $||A||_S = \sqrt{\lambda_{\max}(A'A)}$, and set $A^{\otimes m} = A \otimes A \otimes \cdots \otimes A$ (mfactors), where \otimes is the Kronecker product. Then the moment $\mathbb{E}[\epsilon_t^{2m}]$ of the GARCH process is finite if and only if $T = ||\mathbb{E}[A_t^{\otimes m}]||_S < 1$, where $A_t = A(\theta_0, \eta_t)$ and

$$A(\theta, \eta) = \begin{pmatrix} \alpha_1 \eta^2 & \dots & \alpha_q \eta^2 & \beta_1 \eta^2 & \dots & \beta_p \eta^2 \\ I_{(q-1)\times(q-1)} & O_{(q-1)\times 1} & & O_{(q-1)\times p} \\ \hline \alpha_1 & \dots & \alpha_q & \beta_1 & \dots & \beta_p \\ O_{(p-1)\times q} & & & I_{(p-1)\times(p-1)} & O_{(p-1)\times 1} \end{pmatrix}.$$
 (5.2)

We are interested in testing the null hypothesis H_0 : T < 1 against the alternative hypothesis H_1 : $T \ge 1$. As usual in hypothesis testing where the null hypothesis is

characterized by an open set, the test is in fact constructed for the closure of H_0 , i.e.

$$\bar{H}_0: T \le 1$$
 against $\bar{H}_1: T > 1.$ (5.3)

Before proceeding with the test statistic, note that T can be expressed in terms of θ_0 and μ . To illustrate this fact, we review the GARCH(1,1) model from Example 1.

Example 1. (*continued*) We observe that the left-hand side of (2.3) corresponds to T for m = 2. Further, for p = q = 1 we find that A_t reduces to $A_t = (\eta_t^2, 1)'(\alpha_{01}, \beta_{01})$, such that for general m we have $\mathbb{E}[A_t^{\otimes m}] = \mathbb{E}[(\eta_t^2, 1)'^{\otimes m}](\alpha_{01}, \beta_{01})^{\otimes m}$. The latter possesses a single non-zero eigenvalue (c.f. Francq and Zakoïan, 2011, p. 45) given by

$$\left|\left|\mathbb{E}[A_t^{\otimes m}]\right|\right|_S = \sum_{k=0}^m \binom{m}{k} \alpha_{01}^k \beta_{01}^{m-k} \mu_{2k}.$$
(5.4)

To appreciate why T is a function of θ_0 and μ also in higher order GARCH models, we state the following proposition.

Proposition 1. For all $m \in \mathbb{N}$, we have $A(\theta, \eta)^{\otimes m} = \sum_{k=0}^{m} B_{k,m}(\theta) \eta^{2k}$ with $A(\theta, \eta)$ given in (5.2) and $\{B_{k,m}(\theta) : k = 0, 1, ..., m\}$ is a sequence of matrices, where each matrix has dimension $(p+q)^m \times (p+q)^m$ and depends on θ .

Employing Proposition 1, one finds $\mathbb{E}[A_t^{\otimes m}] = \sum_{k=0}^m B_{k,m}(\theta_0)\mu_{2k}$ with $\mu_0 = 1$ and hence there exists a function $\tau : \Theta \times \mathbb{R}^{\dim(\mu)} \to \mathbb{R}_+$ such that

$$T = \tau(\theta_0, \mu) = \left| \left| \mathbb{E}[A(\theta_0, \eta_t)^{\otimes m}] \right| \right|_S.$$
(5.5)

With regard to Section 3, a natural test statistic is given by

$$\hat{T}_n = \tau(\hat{\theta}_n, \hat{\mu}_n) = \left\| \left| \frac{1}{n} \sum_{t=1}^n A(\hat{\theta}_n, \hat{\eta}_t)^{\otimes m} \right| \right|_S.$$
(5.6)

For p = q = 1 one can rely on asymptotic theory to find critical values that control the size of the test.

Corollary 1. Suppose a GARCH(1,1) process $\{\epsilon_t\}$ with parameter θ_0 and i.i.d. sequence $\{\eta_t\}$, which satisfies the assumptions of Theorem 1. Then

$$\sqrt{n}(\hat{T}_n - T) \xrightarrow{d} N(0, \varsigma^2), \tag{5.7}$$

where $\zeta^2 = \frac{\partial \tau(\theta_0,\mu)}{\partial(\theta',\bar{\mu}')} \Sigma \frac{\partial \tau(\theta_0,\mu)}{\partial(\theta',\bar{\mu}')'}$.

The previous corollary is a direct consequence of Theorem 1 and the delta-method. Hence, testing \bar{H}_0 : $T \leq 1$ in the GARCH(1,1) at the asymptotic level $\alpha \in (0, 1)$ could be defined by the rejection region $\{\sqrt{n}(\hat{T}_n - 1) > \hat{\varsigma}_n \Phi^{-1}(1 - \alpha)\}$, where $\hat{\varsigma}_n$ is a consistent estimate for ς and Φ denotes the standard normal cumulative distribution function. However, as shown in Francq and Zakoïan (2018), the finite sample distribution of \hat{T}_n is not always in par with the asymptotic results. Moreover, for higher order GARCH models, this asymptotic approach is practically infeasible due to the complicated form of function τ (recall that τ is a composite function involving the spectral norm). Instead we propose to mimic the finite sample distribution of the test statistic by means of a bootstrap procedure similar to Section 4. To construct such bootstrap scheme we re-estimate the parameter θ to impose the null hypothesis \bar{H}_0 for the "bootstrap world". We denote the constrained estimator by $\hat{\theta}_n^c$, which satisfies

$$\hat{\theta}_n^c = \arg\max_{\theta\in\Theta_n^c} \frac{1}{n} \sum_{t=1}^n \tilde{\ell}_t(\theta) \quad \text{with} \quad \Theta_n^c = \left\{ \theta\in\Theta : \tau(\theta, \hat{\mu}_n) \le 1 \right\}.$$
(5.8)

This estimator is strongly consistent for θ_0 when $\tau(\theta_0, \mu) \leq 1$; for details we refer to Lemma 2 in the Appendix. Note that, by construction, the corresponding constrained test statistic

$$\hat{T}_n^c = \tau(\hat{\theta}_n^c, \hat{\mu}_n) = \left\| \left| \frac{1}{n} \sum_{t=1}^n A(\hat{\theta}_n^c, \hat{\eta}_t)^{\otimes m} \right| \right|_S$$
(5.9)

satisfies $\hat{T}_n^c \leq 1$. Based on the constrained estimator $\hat{\theta}_n^c$ we propose a fixed-design residual bootstrap algorithm to mimic the distribution of the test statistic \hat{T}_n .

Algorithm 2. (Fixed-design residual bootstrap)

- 1. For t = 1, ..., n, generate $\eta_t^* \stackrel{iid}{\sim} \hat{\mathbb{F}}_n$ and the bootstrap observation $\epsilon_t^* = \tilde{\sigma}_t(\hat{\theta}_n^c)\eta_t^*$.
- 2. Calculate the bootstrap estimator

$$\hat{\theta}_n^{\star} = \arg\max_{\theta\in\Theta} \frac{1}{n} \sum_{t=1}^n \ell_t^{\star}(\theta) \quad \text{with} \quad \ell_t^{\star}(\theta) = -\frac{1}{2} \left(\frac{\epsilon_t^{\star}}{\tilde{\sigma}_t(\theta)}\right)^2 - \log\tilde{\sigma}_t(\theta).$$
(5.10)

3. For t = 1, ..., n compute the bootstrap residual $\hat{\eta}_t^{\star} = \epsilon_t^{\star} / \tilde{\sigma}_t(\hat{\theta}_n^{\star})$ and obtain the bootstrap test statistic

$$\hat{T}_n^{\star} = \tau(\hat{\theta}_n^{\star}, \hat{\mu}_n^{\star}) = \left\| \left| \frac{1}{n} \sum_{t=1}^n \left(A(\hat{\theta}_n^{\star}, \hat{\eta}_t^{\star}) \right)^{\otimes m} \right| \right\|_S$$
(5.11)

with $\hat{\mu}_n^{\star} = \frac{1}{n} \sum_{t=1}^n h(\hat{\eta}_t^{\star}).$

Since the bootstrap quantities are generated under the constrained estimator, a superscript \star is employed to distinguish them from the ones in Algorithm 1. The corresponding bootstrap notation is given by: $\overset{p^{\star}}{\rightarrow}$, $\overset{d^{\star}}{\rightarrow}$, $\overset{o}{\rightarrow}$, $O_{p^{\star}}(1)^{\circ}$, $\overset{o}{p_{\star}}(1)^{\circ}$, \mathbb{P}^{\star} and \mathbb{E}^{\star} . The bootstrap procedure described in Algorithm 2 is valid in the following sense.

Corollary 2. Suppose the assumptions of Theorem 2 hold true. Under the null

hypothesis \bar{H}_0 : $T \leq 1$ we have

$$\sup_{x} \left| \mathbb{P}^{\star} \left[\sqrt{n} (\hat{T}_{n}^{\star} - \hat{T}_{n}^{c}) \leq x \right] - \mathbb{P} \left[\sqrt{n} (\hat{T}_{n} - T) \leq x \right] \right| \stackrel{p}{\to} 0.$$
(5.12)

Under the alternative \bar{H}_1 : T > 1 we have $\sqrt{n}(\hat{T}_n^{\star} - \hat{T}_n^c) = O_{p^{\star}}(1)$ in probability.

The previous corollary legitimatizes the following bootstrap test to assess whether $\mathbb{E}[\epsilon_t^{2m}]$ is finite in the GARCH(p,q) model. We acquire a set of B bootstrap replicates, i.e. $\hat{T}_n^{\star(b)}$ for $b = 1, \ldots, B$, by repeating Algorithm 2 and compute

$$\hat{p}_{n,B}^{\star} = \frac{1}{B} \sum_{b=1}^{B} \mathbb{1} \{ \hat{T}_n - 1 \le \hat{T}_n^{\star(b)} - \hat{T}_n^c \},$$
(5.13)

which proxies the p-value of the null hypothesis \bar{H}_0 : $T \leq 1$. Thus, one rejects the null hypothesis when (5.13) is below the nominal level of the test (e.g. 5% or 10%). To appreciate why the bootstrap test is consistent, we note that under the alternative \bar{H}_1 : T > 1 we have $\sqrt{n}(\hat{T}_n^{\star} - \hat{T}_n^c) = O_{p^{\star}}(1)$ whereas

$$\sqrt{n}(\hat{T}_n - 1) = \underbrace{\sqrt{n}(\hat{T}_n - T)}_{=O_p(1)} + \underbrace{\sqrt{n}(T - 1)}_{\to \infty}$$
(5.14)

diverges in probability.

Remark 2. In case one is interested in the null hypothesis $\tilde{H}_0 : T \ge 1$ against the alternative hypothesis $\tilde{H}_1 : T < 1$, the outlined bootstrap testing procedure can be readily adapted: replace " \le " in equations (5.8) and (5.13) by " \ge ".

Remark 3. The bootstrap-based test for the existence of moments can be readily adapted to other GARCH-type processes such as the threshold GARCH (T-GARCH) of Zakoïan (1994), the asymmetric power GARCH (AP-GARCH) of Ding et al. (1993) or the GARCH extension of Glosten et al. (1993) (GJR-GARCH). In fact,




Table 1: Examples of GARCH-type models for which the proposed bootstrap-based test can be applied.

it only requires replacing the model-specific function $A(\theta, \eta)$ in (5.2); see Table 1 for details on the functional forms of the aforementioned GARCH-type models. The theoretical results presented for the GARCH carry over after a small adjustment of the moment function h(x): e.g. in the T-GARCH case the corresponding function is given by $h(x) = (x^+, \ldots, (x^+)^m, x^-, \ldots, (x^-)^m)'$, where $x^+ = \max(x, 0)$ and $x^- = \max(-x, 0).^1$

6 Numerical Illustration

6.1 Monte Carlo Experiment

A simulation study is conducted to gain further insights into the practical implications of the bootstrap-based test of Section 5. In particular we focus on the GARCH(1,2) model, which is motivated by the subsequent empirical application (see Section 6.2). The innovations are generated from a standard normal distribution, i.e. $\eta_t \stackrel{iid}{\sim} N(0, 1)$, such that $(\mu_4, \mu_6, \mu_8, \mu_{10}) = (3, 15, 105, 945)$. Further, the GARCH parameters are set to $\omega_0 = 0.08$, $\alpha_{01} = 0.05$ and $\alpha_{02} = 0.10$ while $\beta_{01} \approx 0.80$ is chosen such that T in (5.5) is equal to unity when m = 3. In other words, m = 3 corresponds to the boundary case of the null hypothesis in which $\mathbb{E}[\epsilon_t^{2m}]$ is just evaluated infinite. We consider three estimation sample sizes, $n \in \{1,000; 5,000; 10,000\}$, whereas the number of bootstrap replicates is fixed and equal to B = 1,999. For each model version we simulate S = 2,000 independent Monte Carlo trajectories and investigate the proposed bootstrap test at two nominal levels: 5% and 10%.

Figure 1 displays the density of the distribution of $\sqrt{n}(\hat{T}_n - 1)$ and the bootstrap distribution of $\sqrt{n}(\hat{T}_n^{\star} - \hat{T}_n^c)$ for varying m and sample size n = 5,000. For m = 1 and

¹Although h(x) is not differentiable at x = 0 in the T-GARCH case, it is worth mentioning that ν in Theorem 1 is well defined as h is differentiable almost everywhere.

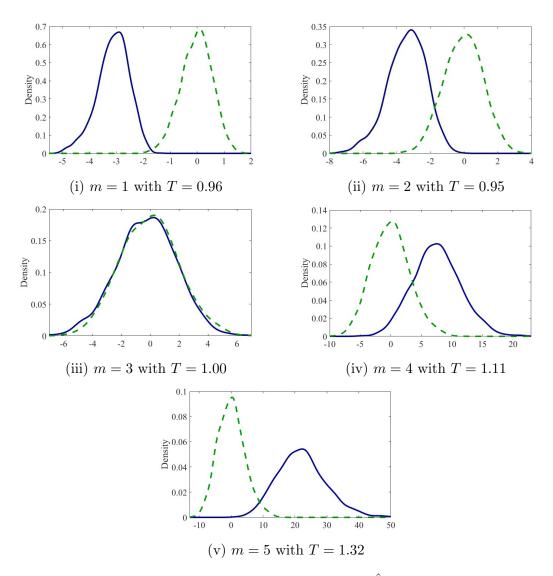


Figure 1: Density estimates for the distribution of $\sqrt{n}(\hat{T}_n - 1)$ (solid blue line) based on S = 2,000 simulations and the bootstrap distribution of $\sqrt{n}(\hat{T}_n^{\star} - \hat{T}_n^c)$ (dashed green line) based on B = 1,999. The data generating process is a GARCH(1,2) with Gaussian innovations and sample size n = 5,000.

m = 2 one observes that the two densities have a similar shape. The key difference is that the bootstrap distribution is centered around zero, whereas the distribution of $\sqrt{n}(\hat{T}_n - 1)$ is shifted to the left (as expected) with center $\sqrt{n}(T - 1)$, i.e. -3.00for m = 1 and -3.22 for m = 2. For the case m = 3, which corresponds to the boundary of the null hypothesis, Figure 1(iii) shows that the bootstrap distribution of $\sqrt{n}(\hat{T}_n^{\star} - \hat{T}_n^c)$ mimics well the finite sample distribution of $\sqrt{n}(\hat{T}_n - 1)$. For m = 4and m = 5, the null hypothesis is violated and the bootstrap and the non-bootstrap distribution exhibit distinct behavior as visualized in Figures 1(d) and 1(e). Whereas the bootstrap distribution remains centered around the origin, the distribution of $\sqrt{n}(\hat{T}_n - 1)$ is more disperse and starts to diverge with center $\sqrt{n}(T - 1)$, i.e. 7.83 for m = 4 and 22.40 for m = 5.

Table 2 reports the simulated rejection rates (in %). For m = 1, 2 the null hypothesis of $\mathbb{E}[\epsilon_t^{2m}] < \infty$ is (almost) never rejected by the bootstrap test at the considered nominal values across sample sizes. For m = 3, the relative rejection frequencies are below the corresponding nominal values, yet approach them with increasing sample size. This result suggests that the bootstrap test is rather conservative. For m = 4the the relative rejection frequency considerably increase (especially in larger samples) indicating that the null hypothesis is violated. For m = 5 the results are more pronounced and the relative rejection rates are considerably higher reaching 100% when the sample size is n = 10,000.

Sample	Nominal	m = 1	m = 2	m = 3	m = 4	m = 5
size	level	T = 0.96	T = 0.95	T = 1.00	T = 1.11	T = 1.32
1,000	5%	0.00	0.00	2.70	18.75	43.20
	10%	0.00	0.05	6.40	29.35	58.05
5,000	5%	0.00	0.00	3.10	66.80	97.95
	10%	0.00	0.00	6.50	79.25	99.00
10,000	5%	0.00	0.00	4.15	91.15	99.95
	10%	0.00	0.00	8.70	95.75	100.00

Table 2: The table reports the relative rejection frequency (in %) of the null hypothesis $\mathbb{E}[\epsilon_t^{2m}] < \infty$ for different sample sizes (*n*) and for different nominal levels. The bootstrap test is based on B = 1,999 bootstrap replications and the rejection frequencies are computed using S = 2,000 simulations. The data generating process is a GARCH(1,2) with Gaussian innovations.

6.2 Empirical Application

Next, we study the German stock market index DAX for the period January 2, 1990 until January 20, 2009. The information on the index price is retrieved from Yahoo Finance and daily (log-) returns (expressed in %) are determined yielding n = 4,807observations. Figure 2(i) displays the resulting series of returns. For this financial

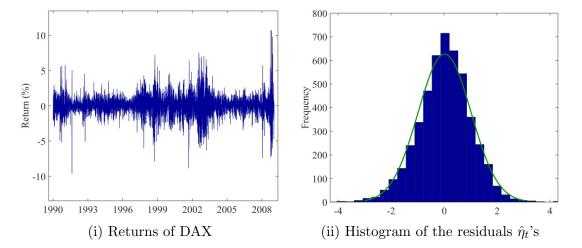


Figure 2: The returns of the German stock market index DAX are plotted in (i) for the period January 2, 1990 – January 20, 2009. The histogram of the residuals is plotted in (ii) after fitting a GARCH(1, 2) model. A scaled normal density is superimposed.

series Francq and Zakoïan (2011, p. 206) strongly reject the null hypothesis of a GARCH(1,1) in favor for a GARCH(1,2) model. Estimating the latter, we present the corresponding point estimates in Table 3, where the reported standard errors are obtained by means of bootstrap. Indeed we find a substantial point estimate for $\alpha_{0,2}$.

	$\hat{\omega}_n$	$\hat{\alpha}_{n,1}$	$\hat{\alpha}_{n,2}$	$\hat{\beta}_{1,n}$	$\hat{\mu}_{n,4}$	$\hat{\mu}_{n,6}$
point estimate	0.0489	0.0181	0.0979	0.8589	7.9938	629.9851
std. error	0.0131	0.0213	0.0293	0.0244	3.0543	421.4228

Table 3: GARCH(1, 2) estimates and the estimates of the innovations' fourth and sixth moments. The standard errors are obtained by applying the fixed-design residual bootstrap with B = 9,999 bootstrap replications.

Moreover, as documented in various studies we observe large volatility persistence in

the data. The estimates of the fourth and sixth moments indicate that the innovation distribution is considerably more heavy-tailed than the standard normal distribution whose corresponding moments are 3 and 15, respectively. Although this can be hardly seen from the histogram of the residuals in Figure 2(ii), where a scaled normal distribution is superimposed, we find that a (normalized) Student-t distribution with 9 degrees of freedom provides an improved fit. Next, we test to what extend the financial time series at hand has finite moments. In particular we focus on the second, fourth and sixth moment corresponding to m = 1, 2, 3, respectively. Table 4 presents the test-statistic and the corresponding p-value associated with the null hypothesis $\mathbb{E}[\epsilon_t^{2m}] < \infty$. For m = 1, we find a test statistic smaller than unity and henceforth

	m = 1	m = 2	m = 3
\hat{T}_n	0.9773	1.0309	1.5788
$\hat{p}_{n,B}^{\star}$	0.9927	0.1785	0.0239

Table 4: Test-statistic and the corresponding p-value associated with the null hypothesis $\mathbb{E}[\epsilon_t^{2m}] < \infty$. The p-value is based on B = 9,999 bootstrap replications.

the corresponding p-value is large. For m = 2, the test statistic is slightly larger than unity, however there is not enough evidence to reject the null hypothesis that the fourth moment exists. In contrast, for m = 3, the test statistic is substantial larger and the corresponding p-value indicates that it is unlikely that the sixth moment is finite. Summing up: while the series seems to admit moments of second-order, there is strong evidence against the existence of sixth-order moments. With regard to the fourth-order moment, the test is inconclusive.

7 Concluding Remarks

This paper studies the joint inference on conditional volatility parameters and the innovation moments by means of bootstrap to test for the existence of moments for GARCH processes. For a general class of volatility models we derive the joint asymptotic distribution of the QML estimators and the empirical moments of the residuals. Further, we propose a fixed-design residual bootstrap to mimic the estimators' finite sample distribution. The validity of the bootstrap method is proven under mild assumptions and a bootstrap-based test for the existence of moments in the GARCH(p,q) model is proposed. This testing problem is non-standard as the test-statistic involves the spectral radius. Still the testing procedure is simple to implement and provides asymptotically correctly-sized tests without losing its consistency property. A simulation study demonstrates the test's size and power properties in finite samples. An empirical application illustrates the bootstrap-based testing approach, which can easily be extended to other GARCH-type settings.

A Auxiliary Results and Proofs

Proof of Theorem 1. We define $\hat{\mu}_{n,k} = \frac{1}{n} \sum_{t=1}^{n} \hat{\eta}_t^k$ for $k \in \{2, \dots, 2m\}$ and expand

$$\sqrt{n}(\hat{\mu}_{n,k}-\mu_k) = \underbrace{\frac{1}{\sqrt{n}}\sum_{t=1}^n \epsilon_t^k \left(\frac{1}{\tilde{\sigma}_t^k(\hat{\theta}_n)} - \frac{1}{\sigma_t^k(\hat{\theta}_n)}\right)}_I + \underbrace{\frac{1}{\sqrt{n}}\sum_{t=1}^n \left(\frac{\epsilon_t^k}{\sigma_t^k(\hat{\theta}_n)} - \mu_k\right)}_{II}.$$

Using the inequality $|(x+y)^k - x^k| \leq k 2^{k-1} |y| (|x|^{k-1} + |y|^{k-1})$ for $x, y \in \mathbb{R}$ and Assumptions 3 and 4(i) leads to

$$\begin{split} \sup_{\theta \in \Theta} \left| \frac{1}{\tilde{\sigma}_t^k(\theta)} - \frac{1}{\sigma_t^k(\theta)} \right| &= \sup_{\theta \in \Theta} \frac{|\tilde{\sigma}_t^k(\theta) - \sigma_t^k(\theta)|}{\tilde{\sigma}_t^k(\theta)\sigma_t^k(\theta)} \\ &\leq k 2^{k-1} \sup_{\theta \in \Theta} \frac{\left| \tilde{\sigma}_t(\theta) - \sigma_t(\theta) \right| \left(\sigma_t^{k-1}(\theta) + \left| \tilde{\sigma}_t(\theta) - \sigma_t(\theta) \right|^{k-1} \right)}{\tilde{\sigma}_t^k(\theta)\sigma_t^k(\theta)} \\ &\leq k 2^{k-1} \left(\frac{C_1 \rho^t}{\underline{\omega}^{k+1}} + \frac{C_1^k \rho^{tk}}{\underline{\omega}^{2k}} \right) \leq k 2^{k-1} \left(\frac{C_1}{\underline{\omega}^{k+1}} + \frac{C_1^k}{\underline{\omega}^{2k}} \right) \rho^t \end{split}$$

such that

$$|I| \le k2^{k-1} \left(\frac{C_1}{\underline{\omega}^{k+1}} + \frac{C_1^k}{\underline{\omega}^{2k}}\right) \frac{1}{\sqrt{n}} \sum_{t=1}^n \rho^t |\epsilon_t|^k.$$

For each $\varepsilon > 0$, Markov's inequality and the c_r -inequality entail

$$\mathbb{P}\left[\frac{1}{\sqrt{n}}\sum_{t=1}^{n}\rho^{t}|\epsilon_{t}|^{k} > \varepsilon\right] \leq \frac{1}{(\sqrt{n}\varepsilon)^{s/k}}\mathbb{E}\left[\left(\sum_{t=1}^{n}\rho^{t}|\epsilon_{t}|^{k}\right)^{s/k}\right]$$
$$\leq \frac{1}{(\sqrt{n}\varepsilon)^{s/k}}\sum_{t=1}^{n}\rho^{st/k}\mathbb{E}\left[|\epsilon_{t}|^{s}\right] \leq \frac{1}{(\sqrt{n}\varepsilon)^{s/k}}\frac{\mathbb{E}\left[|\epsilon_{t}|^{s}\right]}{\varepsilon^{s/k}(1-\rho^{s/k})} \to 0$$

since $\rho \in (0, 1)$ and $\mathbb{E}[|\epsilon_t|^s] = \mathbb{E}[\sigma_t^s]\mathbb{E}[|\eta_t|^s] < \infty$ for some $s \in (0, 1]$ by Assumptions 3 and 5(i). Hence, we have $|I| \xrightarrow{p} 0$. Regarding II, a Taylor expansion yields

$$II = \frac{1}{\sqrt{n}} \sum_{t=1}^{n} \left(\eta_{t}^{k} - \mu_{k} \right) - \frac{1}{n} \sum_{t=1}^{n} k \eta_{t}^{k} D_{t}' \sqrt{n} \left(\hat{\theta}_{n} - \theta_{0} \right) + \frac{1}{2} \sqrt{n} \left(\hat{\theta}_{n} - \theta_{0} \right)' \frac{1}{n} \sum_{t=1}^{n} \frac{\sigma_{t}^{k}(\theta_{0})}{\sigma_{t}^{k}(\bar{\theta}_{n})} \left(k(k+1) D_{t}(\bar{\theta}_{n}) D_{t}'(\bar{\theta}_{n}) - k H_{t}(\bar{\theta}_{n}) \right) \eta_{t}^{k} \left(\hat{\theta}_{n} - \theta_{0} \right),$$

where $H_t(\theta) = \frac{1}{\sigma_t(\theta)} \frac{\partial^2 \sigma_t(\theta)}{\partial \theta \partial \theta'}$ and $\bar{\theta}_n$ lies between $\hat{\theta}_n$ and θ_0 . The last term vanishes in probability since $\sqrt{n}(\hat{\theta}_n - \theta_0) = O_p(1)$ France and Zakoïan (2015, Theorem 2) and

$$\begin{split} & \left| \left| \frac{1}{n} \sum_{t=1}^{n} \frac{\sigma_{t}^{k}(\theta_{0})}{\sigma_{t}^{k}(\bar{\theta}_{n})} \left(k(k+1)D_{t}(\bar{\theta}_{n})D_{t}'(\bar{\theta}_{n}) - kH_{t}(\bar{\theta}_{n}) \right) \eta_{t}^{k} \right| \right| \\ & \stackrel{a.s.}{\leq} \frac{1}{n} \sum_{t=1}^{n} \sup_{\theta \in \mathcal{V}(\theta_{0})} \frac{\sigma_{t}^{k}(\theta_{0})}{\sigma_{t}^{k}(\theta)} \left(k(k+1)||D_{t}(\theta)||^{2} + k||H_{t}(\theta)|| \right) |\eta_{t}|^{k} \\ & \stackrel{a.s.}{\to} \mathbb{E} \left[\sup_{\theta \in \mathcal{V}(\theta_{0})} \frac{\sigma_{t}^{k}(\theta_{0})}{\sigma_{t}^{k}(\theta)} \left(k(k+1)||D_{t}(\theta)||^{2} + k||H_{t}(\theta)|| \right) |\eta_{t}|^{k} \right] \\ & \leq \mathbb{E} \left[S_{t}^{2k} \right] \left(k(k+1)\mathbb{E} \left[U_{t}^{4} \right] + k\mathbb{E} \left[V_{t}^{2} \right] \right) \mathbb{E} \left[|\eta_{t}|^{k} \right] < \infty \end{split}$$

with $S_t = \sup_{\theta \in \mathscr{V}(\theta_0)} \frac{\sigma_t(\theta_0)}{\sigma_t(\theta)}$, $U_t = \sup_{\theta \in \mathscr{V}(\theta_0)} ||D_t(\theta)||$ and $V_t = \sup_{\theta \in \mathscr{V}(\theta_0)} ||H_t(\theta)||$, where we used the uniform ergodic theorem (c.f. Francq and Zakoïan, 2011, Theorem A.2 and p. 181). Further, the ergodic theorem implies $\frac{1}{n} \sum_{t=1}^n k \eta_t^k D_t \xrightarrow{a.s.} k \mu_k \Omega$. Combining results, we have

$$\sqrt{n}(\hat{\mu}_n - \mu) = \frac{1}{\sqrt{n}} \sum_{t=1}^n \left(h(\eta_t) - \mu \right) - \nu \Omega' \sqrt{n} \left(\hat{\theta}_n - \theta_0 \right) + o_p(1).$$

Inserting the expansion for $\sqrt{n}(\hat{\theta}_n - \theta_0)$ given in Francq and Zakoïan (2015), i.e.

$$\sqrt{n}(\hat{\theta}_n - \theta_0) = \frac{1}{2}J^{-1}\frac{1}{\sqrt{n}}\sum_{t=1}^n D_t(\eta_t^2 - 1) + o_p(1),$$

we establish

$$\begin{pmatrix} \sqrt{n}(\hat{\theta}_n - \theta_0) \\ \sqrt{n}(\hat{\mu}_n - \mu) \end{pmatrix} = \begin{pmatrix} \frac{1}{2}J^{-1} & O_{m \times m} \\ -\frac{1}{2}\nu\Omega'J^{-1} & I_{m \times m} \end{pmatrix} \begin{pmatrix} \frac{1}{\sqrt{n}}\sum_{t=1}^n D_t(\eta_t^2 - 1) \\ \frac{1}{\sqrt{n}}\sum_{t=1}^n \left(h(\eta_t) - \mu\right) \end{pmatrix} + o_p(1).$$

The Wold-Cràmer device and the central limit theorem for martingale differences (c.f. Francq and Zakoïan, 2011, Corollary A.1) implies

$$\frac{1}{\sqrt{n}} \sum_{t=1}^{n} \begin{pmatrix} D_t(\eta_t^2 - 1) \\ h(\eta_t) - \mu \end{pmatrix} \stackrel{d}{\to} N(0, \Psi) \quad \text{with} \quad \Psi = \begin{pmatrix} (\kappa - 1)J & \Omega\xi' \\ \xi\Omega' & \Upsilon. \end{pmatrix}$$

The result follows noting that

$$\begin{pmatrix} \frac{1}{2}J^{-1} & O_{m \times m} \\ -\frac{1}{2}\nu\Omega'J^{-1} & I_{m \times m} \end{pmatrix} \Psi \begin{pmatrix} \frac{1}{2}J^{-1} & O_{m \times m} \\ -\frac{1}{2}\nu\Omega'J^{-1} & I_{m \times m} \end{pmatrix}' = \begin{pmatrix} \frac{\mu_4 - 1}{4}J^{-1} & -J^{-1}\Omega\nu' \\ -\nu\Omega'J^{-1} & \Xi \end{pmatrix},$$

which completes the proof.

Lemma 1. Under Assumptions 1-4, 5(i), 5(ii), 6, 8 and 9 with $a = -1, \max\{4, 2d\}$, b = 4 and c = 2, we have

$$\frac{1}{\sqrt{n}} \sum_{t=1}^{n} \begin{pmatrix} \hat{D}_t (\eta_t^{*2} - 1) \\ h(\eta_t^*) - \hat{\mu}_n \end{pmatrix} \xrightarrow{d^*} N(0, \Psi) \quad with \quad \Psi = \begin{pmatrix} (\kappa - 1)J & \Omega\xi' \\ \xi\Omega' & \Upsilon \end{pmatrix}$$

almost surely.

Proof. Beutner et al. (2018, proof of Lemma 7) shows that $\frac{1}{\sqrt{n}} \sum_{t=1}^{n} \hat{D}_t (\mathbb{E}^*[\eta_t^{*2}] - 1) = 0$ for sufficiently large n almost surely since $\hat{\theta}_n \xrightarrow{a.s.} \theta_0 \in \mathring{\Theta}$ and $\mathbb{E}^*[\eta_t^{*2}] = 1$ whenever $\hat{\theta}_n \in \mathring{\Theta}$ under Assumption 9. It remains to show that for each $\lambda = (\lambda'_1, \lambda_2)' \in \mathbb{R}^{r+dim(\mu)}$ with $||\lambda|| \neq 0$

$$\sum_{t=1}^{n} \underbrace{\frac{1}{\sqrt{n}} \lambda' \begin{pmatrix} \hat{D}_t \left(\eta_t^{*2} - \mathbb{E}^* [\eta_t^{*2}] \right) \\ h(\eta_t^*) - \hat{\mu}_n \end{pmatrix}}_{Z_{n,t}^*} \xrightarrow{d^*} N\left(0, \lambda' \Psi \lambda \right)$$

almost surely by the Cramér-Wold device. By construction, we have $\mathbb{E}^*[Z_{n,t}^*] = 0$. Further, we have that $s_n^2 = \sum_{t=1}^n \mathbb{V}ar^*[Z_{n,t}^*]$ is equal to

$$\lambda' \begin{pmatrix} \mathbb{V}\mathrm{ar}^*[\eta_t^{*2}] \hat{J}_n & \hat{\Omega}_n \mathbb{C}\mathrm{ov}^*[\eta_t^{*2}, h(\eta_t^*)]' \\ \mathbb{C}\mathrm{ov}^*[\eta_t^{*2}, h(\eta_t^*)] \hat{\Omega}'_n & \mathbb{V}\mathrm{ar}^*[h(\eta_t^*)] \end{pmatrix} \lambda.$$
(A.1)

Beutner et al. (2018, Lemma 2) gives $\hat{J}_n \stackrel{a.s.}{\to} J$ and $\hat{\Omega}_n \stackrel{a.s.}{\to} \Omega$. Further, Beutner et al. (2018, Lemma 5) yields $\mathbb{E}^*[\eta_t^{*k}] \stackrel{a.s.}{\to} \mathbb{E}[\eta_t^k]$ for $k = 1, \ldots, d$ implying $\mathbb{C}ov^*[\eta_t^{*2}, h(\eta_t^*)] \stackrel{a.s.}{\to} \mathbb{C}ov[\eta_t^2, h(\eta_t)] = \xi$ and $\mathbb{V}ar^*[h(\eta_t^*)] \stackrel{a.s.}{\to} \mathbb{V}ar[h(\eta_t)] = \Upsilon$. Thus, we get $s_n^2 \stackrel{a.s.}{\to} \lambda' \Psi \lambda$. Next, we verify Lindeberg condition. For any $\varepsilon > 0$

$$\sum_{t=1}^{n} \mathbb{E}^{*} \left[Z_{n,t}^{*2} \mathbb{1}_{\{|Z_{n,t}^{*}| \ge s_{n}\varepsilon\}} \right] \le \underbrace{\sum_{t=1}^{n} \mathbb{E}^{*} \left[Z_{n,t}^{*2} \mathbb{1}_{\{|\eta_{t}^{*}| > C\}} \right]}_{I} + \underbrace{\sum_{t=1}^{n} \mathbb{E}^{*} \left[Z_{n,t}^{*2} \mathbb{1}_{\{|Z_{n,t}^{*}| \ge s_{n}\varepsilon\}} \mathbb{1}_{\{|\eta_{t}^{*}| \le C\}} \right]}_{II}$$

holds, where C > 0. Employing the elementary inequality $\left(\sum_{i=1}^{N} x_i\right)^2 \leq N \sum_{i=1}^{N} x_i^2$ for all $x_1, \ldots, x_N \in \mathbb{R}$ and $N \in \mathbb{N}$ we find that

$$Z_{n,t}^{*2} \leq \frac{4}{n} \Big(\big(\lambda_1' \hat{D}_t \big)^2 \big(\eta_t^{*4} + \mathbb{E}^* [\eta_t^{*2}]^2 \big) + ||\lambda_2||^2 \big(||h(\eta_t^*)||^2 + ||\hat{\mu}_n||^2 \big) \Big).$$

Thus, we obtain

$$\begin{split} I &\leq \frac{4}{n} \sum_{t=1}^{n} \mathbb{E}^{*} \left[\left(\left(\lambda_{1}^{\prime} \hat{D}_{t} \right)^{2} \left(\eta_{t}^{*4} + \mathbb{E}^{*} [\eta_{t}^{*2}]^{2} \right) + ||\lambda_{2}||^{2} \left(||h(\eta_{t}^{*})||^{2} + ||\hat{\mu}_{n}||^{2} \right) \right) \mathbb{1}_{\{|\eta_{t}^{*}| > C\}} \right] \\ &= 8 \left(\lambda_{1}^{\prime} \hat{J}_{n} \lambda_{1} \mathbb{E}^{*} \left[\eta_{t}^{*4} \mathbb{1}_{\{|\eta_{t}^{*}| > C\}} \right] + ||\lambda_{2}||^{2} \mathbb{E}^{*} \left[||h(\eta_{t}^{*})||^{2} \mathbb{1}_{\{|\eta_{t}^{*}| > C\}} \right] \right. \\ &+ \left(\lambda_{1}^{\prime} \hat{J}_{n} \lambda_{1} \mathbb{E}^{*} [\eta_{t}^{*2}]^{2} + \lambda_{2}^{2} ||\hat{\mu}_{n}||^{2} \right) \mathbb{E}^{*} \left[\mathbb{1}_{\{|\eta_{t}^{*}| > C\}} \right] \right) \\ &\stackrel{a.s.}{\to} 8 \left(\lambda_{1}^{\prime} J \lambda_{1} \mathbb{E} \left[\eta_{t}^{4} \mathbb{1}_{\{|\eta_{t}| > C\}} \right] + ||\lambda_{2}||^{2} \mathbb{E} \left[||h(\eta_{t})||^{2} \mathbb{1}_{\{|\eta_{t}| > C\}} \right] \\ &+ \left(\lambda_{1}^{\prime} J \lambda_{1} \mathbb{E} [\eta_{t}^{2}]^{2} + \lambda_{2}^{2} ||\hat{\mu}_{n}||^{2} \right) \mathbb{E} \left[\mathbb{1}_{\{|\eta_{t}| > C\}} \right] \right) \end{split}$$

and choosing C sufficiently large yields $I \xrightarrow{a.s.} 0$. Given a value of C, we have

$$\begin{split} II &\leq \frac{4}{n} \sum_{t=1}^{n} \mathbb{E}^{*} \left[\left(\left(\lambda_{1}' \hat{D}_{t} \right)^{2} \left(\eta_{t}^{*4} + \mathbb{E}^{*} [\eta_{t}^{*2}]^{2} \right) + ||\lambda_{2}||^{2} \left(||h(\eta_{t}^{*})||^{2} + ||\hat{\mu}_{n}||^{2} \right) \right) \\ &\qquad \times \mathbb{1}_{\{||\lambda_{1}||(\eta_{t}^{*2} + \mathbb{E}^{*} [\eta_{t}^{*2}]) \max_{t} ||\hat{D}_{t}|| + ||\lambda_{2}||(||h(\eta_{t}^{*})|| + ||\hat{\mu}_{n}||) \geq \sqrt{n} s_{n} \varepsilon \} \mathbb{1}_{\{|\eta_{t}^{*}| \leq C\}} \right] \\ &\leq \frac{4}{n} \sum_{t=1}^{n} \left(\left(\lambda_{1}' \hat{D}_{t} \right)^{2} \left(C^{4} + \mathbb{E}^{*} [\eta_{t}^{*2}]^{2} \right) + \lambda_{2}^{2} \left(||h(C)||^{2} + ||\hat{\mu}_{n}||^{2} \right) \right) \\ &\qquad \times \mathbb{1}_{\{||\lambda_{1}||(C^{2} + \mathbb{E}^{*} [\eta_{t}^{*2}]) \max_{t} ||\hat{D}_{t}|| + ||\lambda_{2}||(||h(C)|| + ||\hat{\mu}_{n}||) \geq \sqrt{n} s_{n} \varepsilon \} \\ &\leq 4 \left(\lambda_{1}' \hat{J}_{n} \lambda_{1} \left(C^{4} + \mathbb{E}^{*} [\eta_{t}^{*2}]^{2} \right) + \lambda_{2}^{2} \left(||h(C)||^{2} + ||\hat{\mu}_{n}||^{2} \right) \right) \\ &\qquad \times \mathbb{1}_{\{||\lambda_{1}||(C^{2} + \mathbb{E}^{*} [\eta_{t}^{*2}]) \max_{t} ||\hat{D}_{t}|| + |\lambda_{2}|(||h(C)|| + ||\hat{\mu}_{n}||) \geq \sqrt{n} s_{n} \varepsilon \} \\ &\stackrel{a.s.}{\rightarrow} 4 \left(\lambda_{1}' J \lambda_{1} \left(C^{4} + \mathbb{E} [\eta_{t}^{2}]^{2} \right) + \lambda_{2}^{2} \left(||h(C)||^{2} + ||\hat{\mu}_{n}||^{2} \right) \right) \times 0 = 0 \end{split}$$

as $\max_t ||\hat{D}_t||/\sqrt{n} \xrightarrow{a.s.} 0$. Combining results, gives $\frac{1}{s_n^2} \sum_{t=1}^n \mathbb{E}^* \left[Z_{n,t}^{*2} \mathbb{1}_{\{|Z_{n,t}^*| \ge s_n \epsilon\}} \right] \xrightarrow{a.s.} 0$. The Central Limit Theorem for triangular arrays (c.f. Billingsley, 1986, Theorem 27.3) implies that $\sum_{t=1}^n Z_{n,t}^*$ converges in conditional distribution to $N(0, \lambda' \Psi \lambda)$ almost surely, which completes the proof.

Proof of Theorem 2. We define $\hat{\mu}_{n,k}^* = \frac{1}{n} \sum_{t=1}^n \hat{\eta}_t^{*k}$ for $k \in \{2, \ldots, 2m\}$; a Taylor expansion yields

$$\begin{split} &\sqrt{n} \left(\hat{\mu}_{n,k}^* - \hat{\mu}_{n,k} \right) = \frac{1}{\sqrt{n}} \sum_{t=1}^n \left(\frac{\tilde{\sigma}_t^k(\hat{\theta}_n)}{\tilde{\sigma}_t^k(\hat{\theta}_n^*)} \eta_t^{*k} - \mu_k \right) \\ &= \frac{1}{\sqrt{n}} \sum_{t=1}^n \left(\eta_t^{*k} - \hat{\mu}_{n,k} \right) - \underbrace{\frac{1}{n} \sum_{t=1}^n k \eta_t^{*k} \hat{D}'_t}_I \sqrt{n} \left(\hat{\theta}_n^* - \hat{\theta}_n \right) \\ &+ \underbrace{\frac{1}{2} \sqrt{n} \left(\hat{\theta}_n^* - \hat{\theta}_n \right)'}_I \underbrace{\frac{1}{n\sqrt{n}} \sum_{t=1}^n \frac{\sigma_t^k(\hat{\theta}_n)}{\sigma_t^k(\check{\theta}_n)} \left(k(k+1) \tilde{D}_t(\check{\theta}_n) \tilde{D}'_t(\check{\theta}_n) - k \tilde{H}_t(\check{\theta}_n) \right) \eta_t^{*k}}_{II} \sqrt{n} \left(\hat{\theta}_n^* - \hat{\theta}_n \right) \\ &= \underbrace{\frac{1}{n\sqrt{n}} \sum_{t=1}^n \frac{\sigma_t^k(\hat{\theta}_n)}{\sigma_t^k(\check{\theta}_n)} \left(k(k+1) \tilde{D}_t(\check{\theta}_n) - k \tilde{H}_t(\check{\theta}_n) \right) \eta_t^{*k}}_{II} \sqrt{n} \left(\hat{\theta}_n^* - \hat{\theta}_n \right)}_{II} \end{split}$$

with $\check{\theta}_n$ between $\hat{\theta}_n^*$ and $\hat{\theta}_n$. We find $I \xrightarrow{p^*} k \mu_k \Omega'$ almost surely since

$$\mathbb{E}^*[I] = k \mathbb{E}^* \left[\eta_t^{*k} \right] \frac{1}{n} \sum_{t=1}^n \hat{D}'_t \stackrel{a.s.}{\to} k \mu_k \Omega'$$
$$\mathbb{V}\mathrm{ar}^*[I] = \frac{k^2}{n} \mathbb{V}\mathrm{ar}^* \left[\eta_t^{*k} \right] \frac{1}{n} \sum_{t=1}^n \hat{D}_t \hat{D}'_t \stackrel{a.s.}{\to} 0 \mathbb{V}\mathrm{ar} \left[\eta_t^k \right] J = O_{r \times r},$$

where the convergence follows from Beutner et al. (2018, Lemma 2). Consider the second term; since $\hat{\theta}_n \xrightarrow{a.s.} \theta_0$ (Theorem 1) and $\hat{\theta}_n^* \xrightarrow{p^*} \theta_0$ almost surely (Beutner et al., 2018, Lemma 5), we have $\mathbb{P}^*[\check{\theta}_n \notin \mathscr{V}(\theta_0)] \xrightarrow{a.s.} 0$. Thus, for every $\varepsilon > 0$ we obtain

$$\begin{split} \mathbb{P}^{*}[||II|| \geq \varepsilon] \\ \leq \mathbb{P}^{*}\left[\left|\left|\frac{1}{n\sqrt{n}}\sum_{t=1}^{n}\frac{\sigma_{t}^{k}(\hat{\theta}_{n})}{\sigma_{t}^{k}(\check{\theta}_{n})}\left(k(k+1)\tilde{D}_{t}(\check{\theta}_{n})\tilde{D}_{t}'(\check{\theta}_{n})-k\tilde{H}_{t}(\check{\theta}_{n})\right)\eta_{t}^{*k}\right|\right| \geq \varepsilon \cap \check{\theta}_{n} \in \mathscr{V}(\theta_{0})\right] \\ &+ \mathbb{P}^{*}\left[\check{\theta}_{n} \notin \mathscr{V}(\theta_{0})\right] \\ \leq \mathbb{P}^{*}\left[\frac{1}{n\sqrt{n}}\sum_{t=1}^{n}\sup_{\theta\in\mathscr{V}(\theta_{0})}\frac{\tilde{\sigma}_{t}(\hat{\theta}_{n})}{\tilde{\sigma}_{t}(\theta)}k\left((k+1)\sup_{\theta\in\mathscr{V}(\theta_{0})}\left|\left|\tilde{D}_{t}(\theta)\right|\right|^{2}+\sup_{\theta\in\mathscr{V}(\theta_{0})}\left|\left|\tilde{H}_{t}(\theta)\right|\right|\right)\left|\eta_{t}^{*}\right|^{k} \geq \varepsilon\right] + o(1) \\ \leq \frac{1}{\varepsilon}\mathbb{E}^{*}\left[\frac{1}{n\sqrt{n}}\sum_{t=1}^{n}\sup_{\theta\in\mathscr{V}(\theta_{0})}\frac{\tilde{\sigma}_{t}(\hat{\theta}_{n})}{\tilde{\sigma}_{t}(\theta)}k\left((k+1)\sup_{\theta\in\mathscr{V}(\theta_{0})}\left|\left|\tilde{D}_{t}(\theta)\right|\right|^{2}+\sup_{\theta\in\mathscr{V}(\theta_{0})}\left|\left|\tilde{H}_{t}(\theta)\right|\right|\right)\left|\eta_{t}^{*}\right|^{k}\right] + o(1) \\ = \frac{1}{\varepsilon}\mathbb{E}^{*}\left[\left|\eta_{t}^{*}\right|^{k}\right]\frac{1}{n\sqrt{n}}\sum_{t=1}^{n}\sup_{\theta\in\mathscr{V}(\theta_{0})}\frac{\tilde{\sigma}_{t}(\hat{\theta}_{n})}{\tilde{\sigma}_{t}(\theta)}k\left((k+1)\sup_{\theta\in\mathscr{V}(\theta_{0})}\left|\left|\tilde{D}_{t}(\theta)\right|\right|^{2}+\sup_{\theta\in\mathscr{V}(\theta_{0})}\left|\left|\tilde{H}_{t}(\theta)\right|\right|\right) + o(1) \end{split}$$

almost surely, where the third inequality follows from Markov's inequality. Analogously to (Beutner et al., 2018, Equation A.71) one can show that

$$\frac{1}{n}\sum_{t=1}^{n}\sup_{\theta\in\mathscr{V}(\theta_{0})}\frac{\tilde{\sigma}_{t}(\bar{\theta}_{n})}{\tilde{\sigma}_{t}(\theta)}k\bigg((k+1)\sup_{\theta\in\mathscr{V}(\theta_{0})}\big|\big|\tilde{D}_{t}(\theta)\big|\big|^{2}+\sup_{\theta\in\mathscr{V}(\theta_{0})}\big|\big|\tilde{H}_{t}(\theta)\big|\big|\bigg)$$
(A.2)

is stochastically bounded. Together with $\mathbb{E}^* \left[|\eta_t^*|^k \right] \leq \mathbb{E}^* \left[\eta_t^{*2k} \right]^{\frac{1}{2}} \xrightarrow{a.s.} \mathbb{E} \left[\eta_t^{2k} \right]^{\frac{1}{2}} < \infty$ we

establish $||II|| \xrightarrow{p^*} 0$ in probability. Combining results, we have

$$\sqrt{n} (\hat{\mu}_n^* - \hat{\mu}_n) = \frac{1}{\sqrt{n}} \sum_{t=1}^n (h(\eta_t^*) - \hat{\mu}_n) - \nu \Omega' \sqrt{n} (\hat{\theta}_n - \theta_0) + o_{p^*}(1)$$

in probability. Together with the expansion of Beutner et al. (2018, Equation 4.4):

$$\sqrt{n}(\hat{\theta}_n^* - \hat{\theta}_n) = \frac{1}{2}J^{-1}\frac{1}{\sqrt{n}}\sum_{t=1}^n \hat{D}_t(\eta_t^2 - 1) + o_{p^*}(1)$$

almost surely, we establish

$$\begin{pmatrix} \sqrt{n}(\hat{\theta}_{n}^{*} - \hat{\theta}_{n}) \\ \sqrt{n}(\hat{\mu}_{n}^{*} - \hat{\mu}_{n}) \end{pmatrix} = \begin{pmatrix} \frac{1}{2}J^{-1} & O_{m \times m} \\ -\frac{1}{2}\nu\Omega'J^{-1} & I_{m \times m} \end{pmatrix} \begin{pmatrix} \frac{1}{\sqrt{n}}\sum_{t=1}^{n}\hat{D}_{t}(\eta_{t}^{*2} - 1) \\ \frac{1}{\sqrt{n}}\sum_{t=1}^{n}\left(h(\eta_{t}^{*}) - \hat{\mu}_{n}\right) \end{pmatrix} + o_{p^{*}}(1)$$

in probability. Employing Lemma 1 completes the proof.

Proof of Proposition 1. The claim is proven by induction. For m = 1 we can decompose $A(\theta, \eta) = B_{0,1}(\theta) + B_{1,1}(\theta)\eta^2$, where $B_{0,1}(\theta)$ and $B_{1,1}(\theta)$ are matrices of dimension $(p+q) \times (p+q)$. Presuming $A(\theta, \eta)^{\otimes m} = \sum_{k=0}^{m} B_{k,m}(\theta)\eta^{2k}$ holds true, we obtain

$$A(\theta,\eta)^{\otimes(m+1)} = A(\theta,\eta)^{\otimes m} \otimes A(\theta,\eta) = \left(\sum_{k=0}^{m} B_{k,m}(\theta)\eta^{2k}\right) \otimes \left(B_{0,1}(\theta) + B_{1,1}(\theta)\eta^{2}\right)$$
$$= \underbrace{\left(B_{0,m}(\theta) \otimes B_{0,1}(\theta)\right)}_{=B_{0,m+1}(\theta)} + \sum_{k=0}^{m-1} \underbrace{\left(\left(B_{k+1,m}(\theta) \otimes B_{0,1}(\theta)\right) + \left(B_{k,m}(\theta) \otimes B_{1,1}(\theta)\right)\right)}_{=B_{k+1,m+1}(\theta)} \eta^{2(k+1)}$$
$$+ \underbrace{\left(B_{m,m}(\theta) \otimes B_{1,1}(\theta)\right)}_{=B_{m+1,m+1}(\theta)} \eta^{2(m+1)},$$

which completes the induction step and verifies the lemma's claim. \Box

Lemma 2. Suppose Assumptions 1–3, 4(i), 5(i), 8(i) hold with a = d. If, in addition

 $\tau(\theta_0,\mu) \leq 1$ and $||\mu|| < \infty$ hold, then the estimator in (5.8) is strongly consistent, i.e. $\hat{\theta}_n^c \xrightarrow{a.s.} \theta_0$.

Proof. Set $\hat{\theta}_n(z) = \arg \max_{\theta \in \Theta_z} \frac{1}{n} \sum_{t=1}^n \tilde{\ell}_t(\theta)$ with $\Theta_z = \left\{ \theta \in \Theta : \tau(\theta, z) \leq 1 \right\}$ and define $\theta_0(z) = \arg \max_{\theta \in \Theta_z} \mathbb{E}[\ell_t(\theta)]$. Given z, Θ_z is a compact set and it follows by Francq and Zakoïan (2015, Theorem 1) that $\hat{\theta}_n(z) \xrightarrow{a.s.} \theta_0(z)$. Because $\hat{\mu}_n \xrightarrow{a.s.} \mu$ (Beutner et al., 2018, Lemma 2), τ is continuous in both arguments and $\Theta = \Theta_\mu$ as $\tau(\theta_0, \mu) = 1$, it follows that $\hat{\theta}_n^c = \hat{\theta}_n(\hat{\mu}_n) \xrightarrow{a.s.} \theta_0$.

Proof of Corollary 2. We define $M = M(\theta_0, \mu) = C(\theta_0, \mu)'C(\theta_0, \mu)$ with $C(\theta_0, \mu) =$ $\sum_{k=0}^{m} B_{k,m}(\theta_0) \mu_{2k}$ and similarly set $\hat{M}_n = M(\hat{\theta}_n, \hat{\mu}_n), \ \hat{M}_n^c = M(\hat{\theta}_n^c, \hat{\mu}_n)$ and $\hat{M}_n^{\star} = M(\hat{\theta}_n^c, \hat{\mu}_n)$ $M(\hat{\theta}_n^{\star}, \hat{\mu}_n^{\star})$. It is plain to see that all entries of $B_{0,1}(\cdot)$ and $B_{1,1}(\cdot)$ are differentiable at $\theta \in \mathring{\Theta}$, which carries over to $B_{k,m}(\cdot)$ for $k = 0, 1, \ldots, m$ by the recursive structure. It follows that all entries of $C(\cdot, \cdot)$ and thus $M(\cdot, \cdot)$ are differentiable in both arguments. Therefore the gradient of $vech(M(\cdot, \cdot))$ exists. Evaluating the gradient at $(\theta'_0, \mu')'$, it is evident that all entries are non-negative and some are strictly positive since some entries are (sums and products of) polynomials of α_{0_i} , $i = 1, \ldots, q$, β_{0_j} , $j = 1, \ldots, p$ and μ_{2k} , $k = 1, \ldots, m$, which satisfy $\alpha_{0_i} > 0$ and $\beta_{0_j} > 0$ (see Assumption 6). The delta-method in conjunction with Theorem 1 implies that $\sqrt{n}(vech(\hat{M}_n) - vech(M))$ converges in distribution to a Gaussian vector and hence $\sqrt{n}(\hat{M}_n - M) \xrightarrow{d} G$, where G is a symmetric matrix with Gaussian entries. Holding "the key to Kato", we follow Watson (1983, Appendix B) leading to $\sqrt{n}(\hat{T}_n^2 - T^2) \xrightarrow{d} \frac{tr\{GP_{\max}\}}{tr\{P_{\max}\}}$, where P_{\max} is the projector associated with the largest eigenvalue of M (see also Kato, 1966). Note that the limiting random variable has a normal distribution. Applying the delta method once more, we obtain $\sqrt{n}(\hat{T}_n - T) \xrightarrow{d} \frac{1}{2T} \frac{tr\{GP_{\max}\}}{tr\{P_{\max}\}}$.

Consider the bootstrap and suppose that $\bar{H}_0: T \leq 1$ holds true. Repeating the previous argument in the bootstrap case while noting that $\lambda_{\max}(\hat{M}_n^c) = \hat{T}_n^{c\,2} \xrightarrow{a.s.} T^2$ and

that the associated projector $\hat{P}_{n,\max}^c$ satisfies $\hat{P}_{n,\max}^c \xrightarrow{a.s.} P_{\max}$ as $\hat{M}_n^c = M(\hat{\theta}_n^c, \hat{\mu}_n) \xrightarrow{a.s.} M(\theta_0, \mu_0) = M$ (see Watson, 1983), we establish $\sqrt{n}(\hat{T}_n^\star - \hat{T}_n^c) \xrightarrow{d^\star} \frac{1}{2T} \frac{tr\{GP_{\max}\}}{tr\{P_{\max}\}}$ in probability. Applying Pólya's lemma (cf. Roussas, 1997, p. 206) validates (5.12).

We only highlight the changes when deriving the limiting distribution of the bootstrap quantity under the alternative \bar{H}_1 . When $T = \tau(\theta_0, \mu) > 1$, then $\hat{\theta}_n^c$ converges to a pseudo-true value, say θ^c , such that \hat{M}_n^c converges to $M^c = M(\theta^c, \mu)$. In that case $\sqrt{n}(\hat{M}_n^{\star} - \hat{M}_n^c) \xrightarrow{d^{\star}} G^c$ in probability, where G^c is again a symmetric matrix with Gaussian entries. Furthermore, $\lambda_{\max}(\hat{M}_n^c) = \hat{T}_n^{c\,2}$ converges to $T^c = \tau(\theta^c, \mu)$ whereas $\hat{P}_{n,\max}^c$ approaches P_{\max}^c , the projector associated with the largest eigenvalue of M^c . It follows that $\sqrt{n}(\hat{T}_n^{\star} - \hat{T}_n^c) \xrightarrow{d^{\star}} \frac{1}{2T^c} \frac{tr\{G^c P_{\max}^c\}}{tr\{P_{\max}^c\}}$ in probability, which establishes $\sqrt{n}(\hat{T}_n^{\star} - \hat{T}_n^c) = O_{p^{\star}}(1)$ in probability. \Box

Acknowledgements

The paper was drafted during the author's research visit at CREST, Paris. The author thanks Jean-Michel Zakoïan, Christian Francq, Cees Diks, Eric Beutner, Stephan Smeekes, Sean Telg and Hanno Reuvers for useful comments and suggestions. This research was financially supported by the Netherlands Organisation for Scientific Research (NWO).

References

- Beutner, E., A. Heinemann, and S. Smeekes (2018). A residual bootstrap for conditional value-at-risk. *Preprint arXiv:1808.09125*.
- Billingsley, P. (1986). *Probability and Measure* (2nd ed.). New York: John Wiley & Sons.
- Cavaliere, G., H.B. Nielsen, R.S. Pedersen, and A. Rahbek (2018). Bootstrap inference on the boundary of the parameter space with application to conditional volatility models. Technical report, University of Copenhagen.

- Cavaliere, G., R.S. Pedersen, and A. Rahbek (2018). The fixed volatility bootstrap for a class of ARCH(q) models. *Journal of Time Series Analysis 39*, 920–941.
- Chang, Y. and J.Y. Park (2003). A sieve bootstrap for the test of a unit root. *Journal* of Time Series Analysis 24 (4), 379–400.
- Corradi, V. and E.M. Iglesias (2008). Bootstrap refinements for QML estimators of the GARCH(1,1) parameters. *Journal of Econometrics* 144(2), 500–510.
- Ding, Z., C.W. Granger, and R.F. Engle (1993). A long memory property of stock market returns and a new model. *Journal of Empirical Finance* 1(1), 83–106.
- Francq, C. and J.M. Zakoïan (2011). GARCH Models: Structure, Statistical Inference and Financial Applications. Chichester: John Wiley & Sons.
- Francq, C. and J.M. Zakoïan (2015). Risk-parameter estimation in volatility models. Journal of Econometrics 184(1), 158–173.
- Francq, C. and J.M. Zakoïan (2018). Testing the existence of moments for GARCH processes.
- Glosten, L.R., R. Jagannathan, and D.E. Runkle (1993). On the relation between the expected value and the volatility of the nominal excess return on stocks. *The Journal of Finance* 48(5), 1779–1801.
- Hall, P. and Q. Yao (2003). Inference in ARCH and GARCH models with heavy-tailed errors. *Econometrica* 71(1), 285–317.
- He, C. and T. Teräsvirta (1999). Properties of moments of a family of GARCH processes. *Journal of Econometrics* 92(1), 173–192.
- Heinemann, A. and S. Telg (2018). A residual bootstrap for conditional expected shortfall. *Preprint arXiv:1811.11557*.
- Hidalgo, J. and P. Zaffaroni (2007). A goodness-of-fit test for $ARCH(\infty)$ models. Journal of Econometrics 141(2), 835–875.
- Kato, T. (1966). Perturbation Theory for Linear Operators. Berlin: Springer.
- Ling, S. (1999). On the probabilistic properties of a double threshold ARMA conditional heteroskedastic model. *Journal of Applied Probability* 36(3), 688–705.
- Ling, S. and M. McAleer (2002a). Necessary and sufficient moment conditions for the GARCH(r, s) and asymmetric power GARCH(r, s) models. *Econometric The*ory 18(3), 722–729.
- Ling, S. and M. McAleer (2002b). Stationarity and the existence of moments of a family of GARCH processes. *Journal of Econometrics* 106(1), 109–117.

- Roussas, G.G. (1997). A Course in Mathematical Statistics (2nd ed.). San Diego: Academic Press.
- Shimizu, K. (2010). *Bootstrapping Stationary ARMA–GARCH models*. Wiesbaden: Vieweg+Teubner.
- Watson, G.S. (1983). Statistics on Spheres. New-York: Wiley.
- Zakoïan, J.M. (1994). Threshold heteroskedastic models. Journal of Economic Dynamics and Control 18(5), 931–955.