Observation of two collapsed phases in CaRbFe₄As₄

Ryan L. Stillwell,¹ Xiangfeng Wang,² Limin Wang,² Daniel J. Campbell,² Johnpierre Paglione,^{2,3} Samuel T. Weir, ¹ Yogesh K. Vohra,⁴ Jason R. Jeffries ¹

¹Lawrence Livermore National Laboratory, Livermore, California 94550, USA

²Center for Nanophysics and Advanced Materials, Department of Physics, University of Maryland, College Park,
Maryland, 20742, USA

³Canadian Institute for Advanced Research, Toronto, Ontario M5G 1Z8, Canada ⁴Department of Physics, University of Alabama at Birmingham, Birmingham, Alabama 35294, USA

Abstract

We report the observation of the pressure-induced, fully-collapsed tetragonal phase of CaRbFe₄As₄ for P~ 22 GPa via high-pressure x-ray diffraction and magnetotransport measurements. The x-ray measurements, along with resistivity measurements, show that there is an initial half-collapsed tetragonal phase for 6 < P < 22 GPa, in which superconductivity is continuously suppressed from T_c = 35K at P= 3.1 GPa to T_c <2K for P ≥17.2 GPa, as well as signs of the fully-collapsed tetragonal phase near P=22 GPa. Density functional calculations suggest that both of these transitions are driven by increased As-As bonding, first across the Ca layer, and then at the second transition, across the Rb layer. Although electrical resistivity measurements in the fully-collapsed tetragonal phase do not show superconductivity, there is a change in the slope of both the Hall coefficient and the

longitudinal resistance near 22 GPa, suggesting a strong correlation between the electronic and lattice degrees of freedom in this new iron-based superconductor.

I. Introduction

It has been just over a decade since the discovery of iron-based superconductors opened up a new avenue of investigation into the interplay of superconductivity and magnetism. [1-3] The progress of these materials moved quickly by application of pressure and doping to maximize T_c , but then hit a ceiling and rested near 55K.[4-6] Some of the foundational insights into these materials have come from the $AeFe_2As_2$ (122) class (where Ae=Ca, Sr, Ba), which evince a wide range of phases such as antiferromagnetism, ferromagnetism, spin-density waves and unconventional superconductivity through chemical doping and the applications of uniaxial and hydrostatic pressure.[7-17]

Recently, a new structural type of FeSCs having the formula AeAFe₄As₄ was discovered, opening up a new chapter of research in these "1144" FeSCs [18-28]. Similarly to the 122s, these materials form in the ThCr₂Si₂ crystal structure with layers of Fe₂As₂ tetrahedral nets, separated by alternating layers of alkaline (A) or alkaline-earth Ae metal ions, and similarly to the 122s (with the exception of (Sr,Ba)Fe₂As₂[8, 29, 30]), superconductivity is observed at ambient pressure, though in nearly all of the 1144 compounds the critical temperature is significantly increased to ~35K without chemical doping or the application of high pressure [18, 19, 31, 32].

Many of the 122s also showed a correlation between a change in magnetism and/or superconductivity with a structural phase transition into a collapsed tetragonal phase with the application of pressure[10, 33-35]. A systematic study of

the AFe₂As₂ series showed that the critical pressure for the cT phase transition was proportional to the cation radius[36] and, in turn, the As-As spacing[10, 37-39].

In this paper we report our study of CaRbFe₄As₄ (CaRb1144) via high-pressure x-ray diffraction and high-pressure electronic transport measurements up to 35 GPa, to investigate the effects of bond length on structural phase stability, electronic correlations and magnetic fluctuations. We find that there is a half-collapsed tetragonal (hcT) phase transition near 6 GPa and a fully-collapsed tetragonal (fcT) transition near 22 GPa. In both of these collapses we see the expansion along the aaxis and contraction along the c-axis, though both theory and experiment show a small change in c compared to the expansion of the a-axis. Similar to predictions and other experimental results on CaK1144, there is a concomitant suppression of T_c with increasing pressure at the hcT transition[20, 21]. This most likely signals the destruction of bulk superconductivity at 5 GPa, similar to the findings of Kaluarachchi et al.[20] and the predictions of Borisov et al..[22] Filamentary superconductivity is then suppressed completely near the fcT transition. Our magnetotransport measurements show a discontinuous decrease in resistivity at both the hcT and fcT transitions, with the Hall coefficient showing a change in the dominant carrier type near the hcT transition. We confirm our experimental results with density-functional theory (DFT) calculations which predict the changes in the a and *c* axes as a function of pressure and also show that the Fermi surface is dramatically modified as CaRb1144 is driven through the hcT and fcT transitions.

II. Experimental Details

Single crystals of CaRb1144 were prepared in excess FeAs flux. Elemental Ca and Rb were combined with prereacted FeAs in an alumina crucible in a 0.8:1.2:10 ratio, with another crucible placed on top to ensure the volatile material did not escape. The two crucibles were then sealed in a capped stainless steel tube in a glove box of inert nitrogen atmosphere and placed in a furnace. The growth was heated to 650 C in one hour, held at that temperature for three hours, heated to 1180 C over two

hours and held there for five, cooled over two hours to 1030 C then more slowly (30 hours) to 900 C, at which point the furnace was turned off and cooled naturally to room temperature. Crystals were then extracted out of the flux at room temperature, allowing for the possible inclusion of 122 phases that are known to form at lower temperatures[40]. The stoichiometry of the resulting crystals was verified using energy dispersive spectroscopy and found that the Fe deficiency relative to As was less than 5%.

Angle-dispersive x-ray diffraction measurements under pressure were performed using beamline 16 BM-D (HPCAT) of the Advanced Photon Source at Argonne National Laboratory. A gas-membrane-driven diamond anvil cell (DAC) with 300µm diamond culets was used to generate pressures up to 30 GPa. The sample was powdered and loaded into the 130-µm diameter sample chamber that was drilled out of a rhenium gasket preindented to 40 μm, along with a Cu powder (3-6μm, Alfa Aesar) as the pressure calibrant and neon, precompressed to 40,000 psi, as the pressure-transmitting medium. The sample was illuminated with a 0.4246 Å (29.2 keV) monochromatic x-ray beam and angular dispersive diffraction patterns were collected with a Mar345 image plate using an exposure time of 240 s. The two dimensional diffraction images were integrated using Fit2D[41], and pressure- dependent lattice parameters were extracted by indexing the positions of the Bragg reflections using the EXPGUI/GSAS package[42, 43]. To determine the pressure, we used the equation of state of the copper, with fitting parameters for the bulk modulus B_0 =133 GPa and its pressure derivative B_0 '=5.01 from Dewaele et al.[44]

Ambient pressure resistivity measurements were performed in a Quantum Design Physical Property Measurement System (PPMS) in zero magnetic field from 300K to 2K, using the standard four-probe configuration of the AC Resistivity option. For electrical transport studies under pressure we used an eight-probe designer DAC [45, 46] with 280µm diameter culets, steatite as a pressure-

transmitting medium and ruby as the pressure calibrant. [47, 48] A MP35N metal gasket was preindented to an initial thickness of 40 μ m, and a 130 μ m hole was drilled in the center of the indentation for the sample chamber using an electric discharge machine. A small crystal of CaRbFe₄As₄ with dimensions of 70 μ m x 70 μ m on a side and 15- μ m thick was placed onto the designer anvil to ensure electrical contact with the tungsten leads exposed on the face of the designer diamond culet. Pressure was measured at room temperature on two separate ruby spheres within the sample chamber in order to estimate pressure distribution across the chamber. Based on previous studies using this type of DAC the error in the pressure at low temperatures was estimated to be 5%[46]. All of the error bars for pressure are based on this correction. Temperature was measured using a calibrated Cernox thermometer affixed to the outside of the DAC. Electrical transport measurements were made as a function of temperature and magnetic field using the AC Transport option in the Quantum Design PPMS.

In order to theoretically investigate the pressure-dependent electronic and structural properties of CaRbFe₄As₄, we employed the same model as in Ref. [20], in which the twisted long-range magnetic order was considered to preserve the tetragonal symmetry of the system, given that the paramagnetic fluctuation played an important role in the structural features of iron pnictides[22]. As shown in Fig. S1 of the supplement[49], the Fe moments are lying in the plane and twisted around the c-axis with the spin either along the a-axis or b-axis, while those from the nearest layer are in the opposite direction. Then the lattice parameters and internal atomic positions were fully relaxed using the Vienna *ab initio* Simulation Package (VASP) [50-52], with the projector-augmented wave basis[53, 54] in the generalized-gradient approximation[55]. The gamma-centered *k* mesh was taken to be 10x10x10. For selected pressure, the non-spin polarized electronic structures were calculated for the optimized lattice parameters and As position using the WIEN2K[56] implementation of the full potential linearized augmented plane wave method within the PBE generalized gradient approximation.

III. Results and Discussion

A. High-Pressure X-ray Diffraction

Our high-pressure x-ray diffraction measurements up to 40 GPa show the hcT phase transition starting near 5 GPa, as well as indications of a second, theoretically predicted phase transition into the fcT phase near 22 GPa (see figure 1)[20, 22]. At the hcT phase transition there is a broad expansion of the *a*-axis lattice parameter, starting at 5 GPa and increasing until 7.3 GPa, where the lattice begins contracting with pressure again. Based on our data, there is not a distinct contraction of the caxis at the hcT transition, as has been seen in CaK1144 and predicted by theory, though there is a more rapid decrease in the c-axis lattice parameter with pressure over the same range that we see the a-axis expansion, which may be correlated with the hcT [20, 22]. This expansion of the a-axis is also commensurate with the disappearance of superconductivity that we see in our electrical transport measurements. At the fcT phase transition we again see an expansion of the a-axis, though this time it is much more broad (\sim 5 GPa wide) than at the hcT transition. Additionally, we see a slight contraction along the *c*-axis, but it doesn't occur until 24.7 GPa, nearly in the middle of the a-axis expansion region. There is rough agreement between our data and theoretical models at both transitions, though the experimental data shows the expansion of the *a*-axis at the fcT transition much more clearly (see Figs. 1a,b). Comparing to the predicted fcT phase transition in CaKFe₄As₄ versus CaRbFe₄As₄, there was a predicted fcT transition for the K compound at \sim 12 GPa, versus the Rb compound transition at \sim 26 GPa[20, 22]. This increase in the fcT transition may be explained by the larger atomic radius of Rb over that of K (2.48Å vs 2.27Å, respectively) since the transition is driven by the As-As bonding across the Rb/K layer. Indeed, our theoretical calculations of the As-As spacing across the Ca and Rb atoms, shown in figure 2, predict the first collapse across the Ca atom near 6 GPa, but the second collapse across the Rb atom is much less distinct, though there is a decrease near 24 GPa that may correspond with the

collapse (see also Fig. S2). The As-As bonding is also evidenced in the electronic structure by the overlapping of the As- $4p_z$ electron density as shown in Fig. S4 of Ref.[20]. This has similar correlations with the room temperature resistivities of the compounds investigated by Iyo et al. [18], although the superconducting transition temperatures are not proportional to atomic radius, which may indicate that the cT transition pressures are influenced by electronic correlation effects as well.

B. High-Pressure Electrical Transport Measurements

1. Pressure Effects

The $AeAFe_4As_4$ (Ae=Alkali earth and A=Alkali elements) compounds form as alternating A and Ae layers stacked across Fe₂As₂ nets (Fig. 2, inset)[18]. Ambient pressure electrical transport measurements of CaRbFe₄As₄ (Fig. 3.) show the superconducting transition temperatures near 35K, which is consistent with all of the AeAFe₄As₄ compounds. Pressure tuning of the lattice spacing is of particular interest in these compounds since the *A* and *Ae* ions should interact differently based on the different spacing between the Fe₂As₂ layers driven by cation size [18]. High-pressure electrical transport, both longitudinal and transverse, was performed using our eight-probe designer diamond anvil cell to investigate the superconducting state of CaRbFe₄As₄ as a function of pressure (see Fig. S3 for measurement configuration). Resistance as a function of temperature from 300K to 2K shows the superconducting phase onset temperature (T_c) at 35K at 3.1 GPa (Fig. 4a), the same as ambient T_c in CaKFe₄As₄ and several of the other 1144[19, 22]. The resistance of CaRbFe₄As₄ drops as a function of increasing pressure, yet with different rates for different pressure regions. The room-temperature resistance decreases linearly as a function of pressure for $P \le 6.2$ GPa, then at a decreased rate for 7.6 GPa≤P≤ 20.7 GPa, and finally, is nearly pressure independent for P≥ 22.4 GPa (Fig. 4a and Fig. 5a). These three regions correspond roughly with the phase transitions we observe for the half-collapsed tetragonal (hcT) phase near 6 GPa and the fully-collapsed tetragonal (fcT) phase above 22 GPa, and also aligns well with the measured hcT phase transition reported for CaK1144 by Kaulaurachi et al.[20].

To compare the effects of pressure on the resistivity in these different regions we have plotted the resistivity as a function of pressure at various temperatures above the superconducting transition in figure 4b. The resistivity as a function of pressure clearly shows the hcT and fcT transitions as sharp decreases in resistivity at 6 and 22 GPa, respectively. Though this is born out in Figs. 4 a and b, a decrease in resistivity before the transition is the opposite to previous literature, where there was an increase in the resistivity as they approached the transition[20, 57]. Though we do not have clear understanding of why this is the case, it could, as reference [57] concluded, be due to a difference in pressure homogeneity. The inset of figure 4a shows the superconducting transition for P=3.1-7.6 GPa in a temperature range closer to T_c in which the traces have been offset vertically in order to show the suppression of T_c with pressure. There is also a change in dT_c/dP seen near the same pressures as the resistance transitions (Fig. 5). This can be seen in the T_c versus pressure plot in figure 5c as the slope turns over near 6 GPa, and then by P = 17.2 GPa T_c is suppressed below 2K (error bars for T_c in Fig. 5c are based on the variation due to fitting). The change in dT_c/dP near 6 GPa also correlates well with the structural collapse seen in our x-ray diffraction measurements, and the suppression of T_c is close to the second collapse measured near 22 GPa. Interestingly, we do not see a "V-shaped" phase diagram, as was seen in the A122 (A= K, Rb, and Cs) compounds, suggesting that the pairing symmetry may be preserved in CaRb1144[58]. Instead, it seems more reminiscent of the abrupt disappearance of superconductivity seen in Ca(Fe_{1-x}Co_x)₂As₂ at the transition into the fcT phase [33, 59].

2. Magnetic Field Effects

We also investigated the effects of high magnetic fields on the transport properties of CaRbFe₄As₄. A study of the suppression of T_c with increasing magnetic field was seen at all of the pressures for which the superconducting state was measured. T_c decreases at a rate of $dT_c/dH = -0.3$ K/T at P = 3.1 GPa, and follows a similar rate of suppression for all of the pressures studied (Fig. 4c.). As was also seen in Fig. 3, there is a small amount of broadening in the superconducting transition with

applied field (see figure S4), which could be due to magnetic fluctuations or vortex effects. If we compare the suppression of T_c as a function of pressure for CaRbFe₄As₄ and CaKFe₄As₄, we can see that the pair-breaking mechanism has similar field dependences, since both are linearly suppressed in fields up to 15 T, although this may be trending towards a more non-linear dependence at 12.8 and 15.2 GPa (Fig. 4c)[19]. Hall effect measurements were performed in magnetic fields up to 10 T for pressures up to 32.6 GPa (Fig. 4d). The dominant carrier type changes between 4.7 and 7.6 GPa at 50K, as seen in Figure 4d, followed by an increasing Hall resistance up to 17.2 GPa, at which point the resistance begins to decrease with increasing pressure. These changes in carrier type and pressure dependence correspond with the changes that are observed in the longitudinal resistance as well (Fig. 4a). The various pressure dependencies are plotted together in figure 5, to show that many of the phenomena seen in this material take place roughly at the phase boundaries where we see the structural phase transitions (hcT and fcT, marked as blue dashed lines in Fig. 5).

C. Density Functional Calculations

Calculations were performed at several pressures within the experimental range to investigate the changes to the electronic structure and possible structural transitions. Figure 1a,b demonstrates the agreement of theory and experiment on what pressure the hcT structural collapse occurs, though theory does not capture the fcT transition to the degree we measure experimentally. Both theory and experiment show the hcT transition in the expansion of the a-axis near 6 GPa, though the theoretical calculations predict a larger increase than is seen in the experimental data (Figs. 1a,b). Whereas for the fcT transition, theory predicts only a minor expansion, but the experimental data shows the expansion of the a-axis and is significantly larger than that predicted by the theoretical calculations and also begins near 22 GPa, whereas the theoretical calculations only show a very minor expansion of the a-axis, and not until closer to 26 GPa. The contraction of the c-axis is much smaller compared to the expansion of the a-axis, seen as a broad collapse at

the hcT, and is barely noticeable at the fcT, though theory and experiment show good agreement both on the pressure at which the collapses occur, as well as the amount of contraction along the *c*-axis. Changes in the pressure-dependent electronic structure (Fig. S6) are illustrated more clearly in the predicted Fermi surfaces (Fig. 6) and show significant changes progressing through the hcT and fcT phases. The change in the hole pockets at the Γ point (**k**= (0,0)) show the most dramatic change with pressure (Fig. 6a,b), though there is a clear modification to the electron pockets at **M**. Interestingly, when the system goes through the hcT phase transition at P= 6 GPa only the largest of the hole pockets changes significantly. Only when the system goes through the fcT transition is there a major change to the smaller hole pockets (see Figs. 6c,d), which suggests that the nesting is actually between one of the smaller hole pockets at Γ and the larger electron pockets at the **M** point ($\mathbf{k} = (\pm \pi, \pm \pi)$). This theoretically predicted change in the bandstructure is confirmed by our Hall measurements which show a reversal of the Hall coefficient as a function of pressure near P= 20 GPa (Figs. 4d and 5b). In many of the 122 systems the nesting of these pockets is believed to have a strong influence on the superconducting state of the material.[60-62] Indeed, Mou et al., based on ARPES measurements and density functional theory, have proposed that the degree of nesting of the hole and electron pockets in CaKFe₄As₄ determines the maximum value of the superconducting gap[32]. They also found that the nesting in CaKFe₄As₄ was between the midsize hole pocket, β , at Γ and the electron pocket, δ , at M. These pockets are similarly sized to the midsized hole pockets at the Γ point in CaRbFe₄As₄, lending further evidence that the nesting in CaRbFe₄As₄ is between those pockets and not with the larger hole pocket with the greater pressure dependence. Given that our electronic structure calculations show a similar Fermi surface to Mou et al., and their agreement with our experimental findings, there is

compelling evidence that Fermi surface nesting in the 1144 systems may be a key correlation between superconductivity and the structural collapses[63].

D. Conclusion

In summary, we have performed high-pressure x-ray diffraction and magnetotransport measurements on CaRbFe₄As₄ and observed phase transitions that are consistent with the predicted half- and fully-collapsed tetragonal phases. Our x-ray diffraction measurements show the hcT phase transition near 6 GPa with the broad expansion along the a-axis, in good agreement with theoretical predictions, though we see a minimal contraction along the c-axis, which was not the case with theory. The fcT transition near 22 GPa is evidenced by another broad expansion of the a-axis, but with an accompanying collapse in the c-axis that is much smaller, as seen in the high-pressure x-ray diffraction data, but was not predicted by our theoretical calculations. This transition agrees much better with the predictions of Borisov et al., though they predict a higher transition pressure than we measured. Magnetotransport measurements show the superconducting phase onset temperature (T_c) at 35K at 3.1 GPa. Magnetic-field suppression of T_c shows a rate of $dT_c/dH=-0.3 \text{ K/T}$, similar to other 1144s, until it is undetectable for P> 17 GPa. Changes in the room-temperature resistance and Hall effect suggest that there are three pressure regimes, P< 6 GPa, 6<P< 20 GPa, P> 20 GPa, with distinct electronic behavior, which correspond well with the tetragonal, half-collapsed tetragonal and fully-collapsed tetragonal phases seen via our x-ray diffraction measurements. Taken together with our density functional calculations, and other experimental and theoretical studies of the 1144 high-pressure phases, we have made the first observation of the fully-collapsed tetragonal phase in a AeAFe₄As₄ compound, adding to the growing understanding of this new class of iron-based superconductors.

This work was performed under LDRD (Tracking Code 14-ERD-041) and under the auspices of the US Department of Energy by Lawrence Livermore National Laboratory (LLNL) under Contract No. DE-AC52- 07NA27344. Portions of this work were performed at HPCAT (Sector 16), Advanced Photon Source (APS), Argonne

National Laboratory. HPCAT operations are supported by DOE-NNSA's Office of Experimental Sciences. The Advanced Photon Source is a U.S. Department of Energy (DOE) Office of Science User Facility operated for the DOE Office of Science by Argonne National Laboratory under Contract No. DE-AC02-06CH11357

Beamtime was provided by the Carnegie DOE-Alliance Center (CDAC). YKV acknowledges support from DOE-NNSA Grant No. DE-NA0002928. This material is based upon work supported by the U.S. Department of Energy, Office of Science, Office of Workforce Development for Teachers and Scientists, Office of Science Graduate Student Research (SCGSR) program. The SCGSR program is administered by the Oak Ridge Institute for Science and Education for the DOE under contract number DE-SC0014664. Research at the University of Maryland was supported by the Air Force Office of Scientific Research (Award No. FA9550-14-1-0332) and the Gordon and Betty Moore Foundation's EPiQS Initiative through Grant No. GBMF4419.

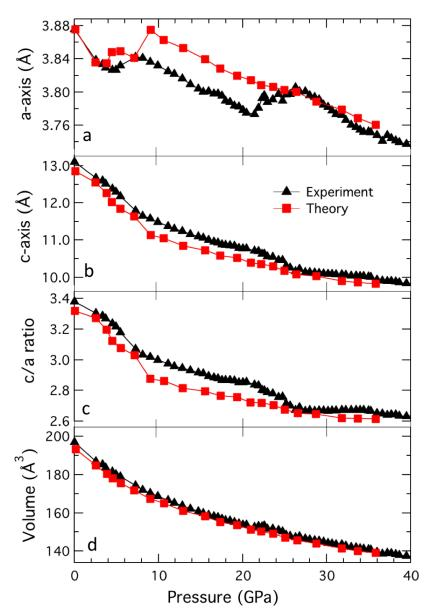


Figure 1 Pressure dependence of lattice parameters from x-ray diffraction measurements and theoretical calculations. (a) Experimental and theoretical data showing the a-axis lattice expansion near 6 GPa at the half collapse, and the full collapse near 22 GPa. (b) The c-axis lattice parameter shows a much smaller effect, but still at the same pressures that the a-axis changes occur with a much better agreement between experiment and theory. (c) Plot of the c/a ratio highlighting the dominance of the a-axis collapse near 6 GPa. The full collapse near 22 GPa is a much smaller and uniform between the a- and c-axis.

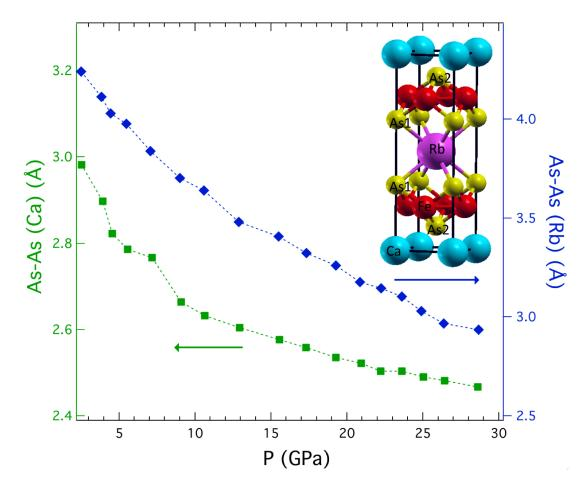


Figure 2 Theoretical calculations of the spacing between arsenic layers as a function of pressure across the calcium layer (green, left axis) and across the rubidium layer (blue, right axis). Inset shows the unit cell of CaRbFe₄As₄ where As1 and As2 illustrate the "As-As" distances across the calcium and rubidium atoms.

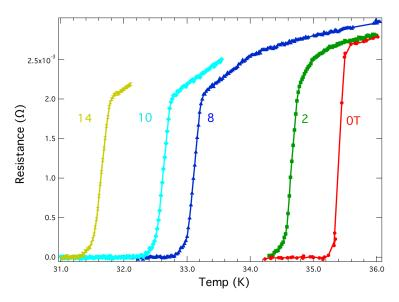


Figure 3 Ambient-pressure resistance versus temperature showing the suppression of T_c as a function of magnetic field up to 14T.

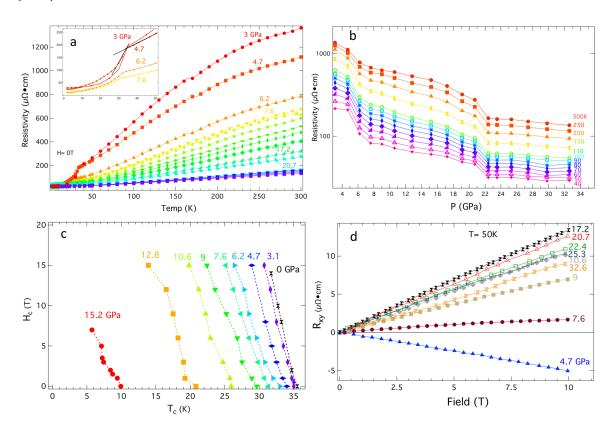


Figure 4 Effects of pressure, temperature and magnetic fields on $CaRbFe_4As_4$. (a) Longitudinal resistivity (R_{xx}) from 300K to 2K as a function of increasing pressure. Jumps in room-temperature resistivity roughly correspond to the half- and fully-collapsed tetragonal phase transitions. (b) Resistance as a function of pressure at selected

temperatures above the superconducting transition. The hcT and fcT transitions can be seen clearly as the resistance drops near P_c . (c) Pressure dependence of the critical field (H_c) up to 15.1 GPa (d)Transverse resistance (R_{xy}) measurements of the Hall effect at 50K showing a change in dominant carrier type near 6.2 GPa (P=6.2 GPa is at T=2K, but included to show trend) and a change in pressure dependence near 17.2 GPa.

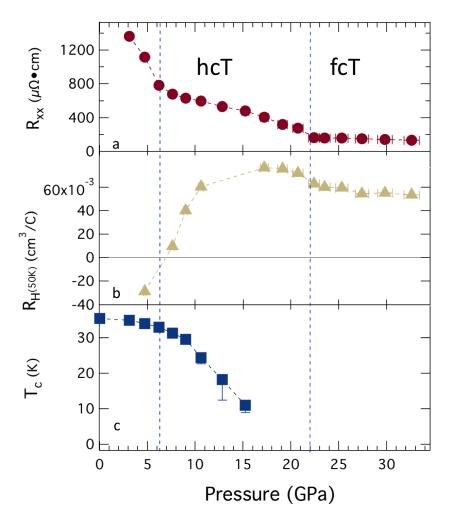


Figure 5 Half-collapsed (hcT) ($P\sim6GPa$) and fully-collapsed (fcT) ($P\sim22GPa$) phase transitions shown in (a) R_{xx} (300K) (b) R_H and (c) T_c all as a function of pressure. The blue dashed lines indicate where the hcT and fcT transitions are seen in our x-ray diffraction measurements. There is very good agreement between the two measurement techniques, especially considering the small differences could be explained by the use of two different pressure transmitting media. Error bars are described in the text; where not visible, error bars are smaller than the symbols.

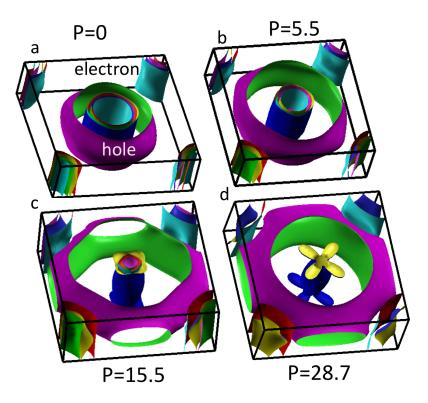


Figure 6 Fermi surface changes in $CaRbFe_4As_4$ as it progresses through the half-and full-collapse. Major reconstruction of the hole pockets seems to be the driving factor based on correlation effects.

- [1] Y. Kamihara, H. Hiramatsu, M. Hirano, R. Kawamura, H. Yanagi, T. Kamiya, H. Hosono, Iron-Based Layered Superconductor: LaOFeP, Journal of the American Chemical Society, 128 (2006) 10012-10013.
- [2] H. Takahashi, K. Igawa, K. Arii, Y. Kamihara, M. Hirano, H. Hosono, Superconductivity at 43 K in an iron-based layered compound LaO1-xFxFeAs, Nature, 453 (2008) 376-378.
- [3] K. Ishida, Y. Nakai, H. Hosono, To What Extent Iron-Pnictide New Superconductors Have Been Clarified: A Progress Report, Journal of the Physical Society of Japan, 78 (2009) 062001.
- [4] X.H. Chen, T. Wu, G. Wu, R.H. Liu, H. Chen, D.F. Fang, Superconductivity at 43 K in SmFeAsO1-xFx, Nature, 453 (2008) 761.
- [5] H.J. Grafe, D. Paar, G. Lang, N.J. Curro, G. Behr, J. Werner, J. Hamann-Borrero, C. Hess, N. Leps, R. Klingeler, B. Büchner, 75As NMR Studies of Superconducting LaFeAs00.9F0.1, Physical Review Letters, 101 (2008) 047003.
- [6] Z.-A. Ren, W. Lu, J. Yang, W. Yi, X.-L. Shen, C. Zheng, G.-C. Che, X.-L. Dong, L.-L. Sun, F. Zhou, Z.-X. Zhao, Superconductivity at 55 K in Iron-Based F-Doped Layered Quaternary Compound SmO(1-x)F(x)FeAs, Chinese Physics Letters, 25 (2008) 2215. [7] M. Rotter, M. Tegel, D. Johrendt, Superconductivity at 38 K in the Iron Arsenide Ba1-xKxFe2As2, Physical Review Letters, 101 (2008) 107006.

- [8] P.C. Canfield, S.L. Bud'ko, FeAs-Based Superconductivity: A Case Study of the Effects of Transition Metal Doping on BaFe2As2, Annual Review of Condensed Matter Physics, 1 (2010) 27-50.
- [9] J. Paglione, R.L. Greene, High-temperature superconductivity in iron-based materials, Nature Physics, 6 (2010) 645.
- [10] J.R. Jeffries, N.P. Butch, K. Kirshenbaum, S.R. Saha, G. Samudrala, S.T. Weir, Y.K. Vohra, J. Paglione, Suppression of magnetism and development of superconductivity within the collapsed tetragonal phase of Ca0.67Sr0.33Fe2As2 under pressure, Physical Review B, 85 (2012) 184501.
- [11] D. Graf, R. Stillwell, T.P. Murphy, J.H. Park, E.C. Palm, P. Schlottmann, R.D. McDonald, J.G. Analytis, I.R. Fisher, S.W. Tozer, Pressure dependence of the BaFe2As2 Fermi surface within the spin density wave state, Physical Review B, 85 (2012) 8.
- [12] J.-H. Chu, J.G. Analytis, K. De Greve, P.L. McMahon, Z. Islam, Y. Yamamoto, I.R. Fisher, In-Plane Resistivity Anisotropy in an Underdoped Iron Arsenide Superconductor, Science, 329 (2010) 824.
- [13] A.S. Sefat, R. Jin, M.A. McGuire, B.C. Sales, D.J. Singh, D. Mandrus, Superconductivity at 22 K in Co-Doped BaFe2As2 Crystals, Physical Review Letters, 101 (2008) 117004.
- [14] M.S. Torikachvili, S.L. Bud'ko, N. Ni, P.C. Canfield, Pressure Induced
 Superconductivity in CaFe2As2, Physical Review Letters, 101 (2008) 057006.
 [15] T. Terashima, N. Kurita, M. Tomita, K. Kihou, C.-H. Lee, Y. Tomioka, T. Ito, A. Iyo,
 H. Eisaki, T. Liang, M. Nakajima, S. Ishida, S.-i. Uchida, H. Harima, S. Uji, Complete
 Fermi Surface in BaFe2As2 Observed via Shubnikov--de Haas Oscillation
 Measurements on Detwinned Single Crystals, Physical Review Letters, 107 (2011)
 176402.
- [16] W.J. Duncan, O.P. Welzel, C. Harrison, X.F. Wang, X.H. Chen, F.M. Grosche, P.G. Niklowitz, High pressure study of BaFe 2 As 2 —the role of hydrostaticity and uniaxial stress, Journal of Physics: Condensed Matter, 22 (2010) 052201. [17] M. Abdel-Hafiez, S. Aswartham, S. Wurmehl, V. Grinenko, C. Hess, S.L. Drechsler, S. Johnston, A.U.B. Wolter, B. Büchner, H. Rosner, L. Boeri, Specific heat and upper critical fields in KFe\${}_{2}\$As\${}_{2}\$ single crystals, Physical Review B, 85 (2012) 134533.
- [18] A. Iyo, K. Kawashima, T. Kinjo, T. Nishio, S. Ishida, H. Fujihisa, Y. Gotoh, K. Kihou, H. Eisaki, Y. Yoshida, New-Structure-Type Fe-Based Superconductors: CaAFe4As4 (A = K, Rb, Cs) and SrAFe4As4 (A = Rb, Cs), Journal of the American Chemical Society, 138 (2016) 3410-3415.
- [19] W.R. Meier, T. Kong, U.S. Kaluarachchi, V. Taufour, N.H. Jo, G. Drachuck, A.E. Böhmer, S.M. Saunders, A. Sapkota, A. Kreyssig, M.A. Tanatar, R. Prozorov, A.I. Goldman, F.F. Balakirev, A. Gurevich, S.L. Bud'ko, P.C. Canfield, Anisotropic thermodynamic and transport properties of single-crystalline CaKFe4As4, Physical Review B, 94 (2016) 064501.
- [20] U.S. Kaluarachchi, V. Taufour, A. Sapkota, V. Borisov, T. Kong, W.R. Meier, K. Kothapalli, B.G. Ueland, A. Kreyssig, R. Valentí, R.J. McQueeney, A.I. Goldman, S.L. Bud'ko, P.C. Canfield, Pressure-induced half-collapsed-tetragonal phase in CaKFe4As4, Physical Review B, 96 (2017) 140501.

- [21] D.E. Jackson, D. VanGennep, W. Bi, D. Zhang, P. Materne, Y. Liu, G.-H. Cao, S.T. Weir, Y.K. Vohra, J.J. Hamlin, Superconducting and magnetic phase diagram of RbEuFe4As4 and CsEuFe4As4 at high pressure, Physical Review B, 98 (2018) 014518.
- [22] V. Borisov, P.C. Canfield, R. Valentí, Trends in pressure-induced layer-selective half-collapsed tetragonal phases in the iron-based superconductor family AeAFe4As4, Physical Review B, 98 (2018) 064104.
- [23] M.H. Christensen, P.P. Orth, B.M. Andersen, R.M. Fernandes, Magnetic phase diagram of the iron pnictides in the presence of spin-orbit coupling: Frustration between C-2 and C(4) magnetic phases, Physical Review B, 98 (2018).
- [24] A. Fente, W.R. Meier, T. Kong, V.G. Kogan, S.L. Bud'ko, P.C. Canfield, I. Guillamon, H. Suderow, Influence of multiband sign-changing superconductivity on vortex cores and vortex pinning in stoichiometric high-T-c CaKFe4As4, Physical Review B, 97 (2018).
- [25] A. Kreyssig, J.M. Wilde, A.E. Bohmer, W. Tian, W.R. Meier, B. Li, B.G. Ueland, M.Y. Xu, S.L. Bud'ko, P.C. Canfield, R.J. McQueeney, A.I. Goldman, Antiferromagnetic order in CaK(Fe1-xNix)4As4 and its interplay with superconductivity, Physical Review B, 97 (2018).
- [26] S. Teknowijoyo, K. Cho, M. Konczykowski, E.I. Timmons, M.A. Tanatar, W.R. Meier, M. Xu, S.L. Bud'ko, P.C. Canfield, R. Prozorov, Robust s(+/-) pairing in CaK(Fe1-xNix)(4)As-4 (x=0 and 0.05) from the response to electron irradiation, Physical Review B, 97 (2018).
- [27] L. Xiang, W.R. Meier, M.Y. Xu, U.S. Kaluarachchi, S.L. Bud'ko, P.C. Canfield, Pressure-temperature phase diagrams of CaK(Fe1-xNix)4As4 superconductors, Physical Review B, 97 (2018).
- [28] T. Xie, Y. Wei, D.L. Gong, T. Fennell, U. Stuhr, R. Kajimoto, K. Ikeuchi, S.L. Li, J.P. Hu, H.Q. Luo, Odd and Even Modes of Neutron Spin Resonance in the Bilayer Iron-Based Superconductor CaKFe4As4, Physical Review Letters, 120 (2018).
- [29] L.A. Patricia, Y.T.C. Ko, G. Jack, M.P. Chiara, M.C. Jacqueline, G.L. Gilbert, E.S. Suchitra, Superconductivity up to 29 K in SrFe 2 As 2 and BaFe 2 As 2 at high pressures, Journal of Physics: Condensed Matter, 21 (2009) 012208.
- [30] J.Q. Yan, A. Kreyssig, S. Nandi, N. Ni, S.L. Bud'ko, A. Kracher, R.J. McQueeney, R.W. McCallum, T.A. Lograsso, A.I. Goldman, P.C. Canfield, Structural transition and anisotropic properties of single-crystalline SrFe2As2, Physical Review B, 78 (2008) 024516.
- [31] K. Kawashima, T. Kinjo, T. Nishio, S. Ishida, H. Fujihisa, Y. Gotoh, K. Kihou, H. Eisaki, Y. Yoshida, A. Iyo, Superconductivity in Fe-Based Compound EuAFe4As4 (A = Rb and Cs), Journal of the Physical Society of Japan, 85 (2016) 5.
- [32] D. Mou, T. Kong, W.R. Meier, F. Lochner, L.-L. Wang, Q. Lin, Y. Wu, S.L. Bud'ko, I. Eremin, D.D. Johnson, P.C. Canfield, A. Kaminski, Enhancement of the Superconducting Gap by Nesting in CaKFe4As4: A New High Temperature Superconductor, Physical Review Letters, 117 (2016) 277001.
- [33] E. Gati, S. Köhler, D. Guterding, B. Wolf, S. Knöner, S. Ran, S.L. Bud'ko, P.C. Canfield, M. Lang, Hydrostatic-pressure tuning of magnetic, nonmagnetic, and superconducting states in annealed Ca(Fe(1-x)Co(x))2As2, Physical Review B, 86 (2012) 220511.

- [34] W.O. Uhoya, J.M. Montgomery, G.K. Samudrala, G.M. Tsoi, Y.K. Vohra, S.T. Weir, A.S. Sefat, High-pressure structural phase transitions in chromium-doped BaFe 2 As 2, Journal of Physics: Conference Series, 377 (2012) 012016.
- [35] B. Matthew, U. Walter, T. Georgiy, K.V. Yogesh, S.S. Athena, C.S. Brian, Formation of collapsed tetragonal phase in EuCo2As 2 under high pressure, Journal of Physics: Condensed Matter, 22 (2010) 425701.
- [36] Z. Yu, L. Wang, L. Wang, H. Liu, J. Zhao, C. Li, S. Sinogeikin, W. Wu, J. Luo, N. Wang, K. Yang, Y. Zhao, H.-k. Mao, Conventional empirical law reverses in the phase transitions of 122-type iron-based superconductors, Scientific Reports, 4 (2014) 7172.
- [37] S.R. Saha, N.P. Butch, T. Drye, J. Magill, S. Ziemak, K. Kirshenbaum, P.Y. Zavalij, J.W. Lynn, J. Paglione, Structural collapse and superconductivity in rare-earth-doped CaFe2As2, Physical Review B, 85 (2012) 024525.
- [38] R. Yang, C. Le, L. Zhang, B. Xu, W. Zhang, K. Nadeem, H. Xiao, J. Hu, X. Qiu, Formation of As-As bond and its effect on absence of superconductivity in the collapsed tetragonal phase of Ca(0.86)Pr(0.14)Fe2As2: An optical spectroscopy study, Physical Review B, 91 (2015) 224507.
- [39] E. Stavrou, X.-J. Chen, A.R. Oganov, A.F. Wang, Y.J. Yan, X.G. Luo, X.H. Chen, A.F. Goncharov, Formation of As-As Interlayer Bonding in the collapsed tetragonal phase of NaFe(2)As(2) under pressure, Scientific Reports, 5 (2015) 9868.
- [40] W.R. Meier, T. Kong, S.L. Bud'ko, P.C. Canfield, Optimization of the crystal growth of the superconductor CaKFe4As4from solution in the FeAs-CaFe2As2-KFe2As2 system, Physical Review Materials, 1 (2017) 013401.
- [41] A.P. Hammersley, S.O. Svensson, M. Hanfland, A.N. Fitch, D. Hausermann, Two-dimensional detector software: From real detector to idealised image or two-theta scan, High Pressure Research, 14 (1996) 235-248.
- [42] A.C. Larson, R.B. Von Dreele, Los Alamos National Laboratory Report LAUR 86-748, DOI (1994).
- [43] B. Toby, EXPGUI, a graphical user interface for GSAS, Journal of Applied Crystallography, 34 (2001) 210-213.
- [44] A. Dewaele, P. Loubeyre, M. Mezouar, Refinement of the equation of state of tantalum, Physical Review B, 69 (2004) 092106.
- [45] S.T. Weir, J. Akella, C. Aracne-Ruddle, Y.K. Vohra, S.A. Catledge, Epitaxial diamond encapsulation of metal microprobes for high pressure experiments, Applied Physics Letters, 77 (2000) 3400-3402.
- [46] D. Jackson, J. Jeffries, W. Qiu, J. Griffith, S. McCall, C. Aracne, M. Fluss, M. Maple, S. Weir, Y. Vohra, Structure-dependent ferromagnetism in Au4V studied under high pressure., Physical Review B, 74 (2006) 174401.
- [47] G.J. Piermarini, S. Block, J.D. Barnett, R.A. Forman, Calibration of pressure-dependence of R1 ruby fluorescence line to 195 kbar., J. Appl. Phys., 46 (1975) 2774-2780.
- [48] W.L. Vos, J.A. Schouten, On the temperature correction to the ruby pressure scale, Journal of Applied Physics, 69 (1991) 6744-6746.
- [49] See Supplemental Material at (URL to be inserted by publisher) for further experimental and computational details.
- [50] G. Kresse, J. Hafner, Ab initio, Physical Review B, 47 (1993) 558-561.

- [51] G. Kresse, J. Furthmüller, Efficient iterative schemes for ab initio total-energy calculations using a plane-wave basis set, Physical Review B, 54 (1996) 11169-11186.
- [52] G. Kresse, J. Furthmüller, Efficiency of ab-initio total energy calculations for metals and semiconductors using a plane-wave basis set, Computational Materials Science, 6 (1996) 15-50.
- [53] P.E. Blöchl, Projector augmented-wave method, Physical Review B, 50 (1994) 17953-17979.
- [54] G. Kresse, D. Joubert, From ultrasoft pseudopotentials to the projector augmented-wave method, Physical Review B, 59 (1999) 1758-1775.
- [55] J.P. Perdew, K. Burke, M. Ernzerhof, Generalized Gradient Approximation Made Simple, Physical Review Letters, 77 (1996) 3865-3868.
- [56] K. Schwarz, P. Blaha, G.K.H. Madsen, Electronic structure calculations of solids using the WIEN2k package for material sciences, Comput. Phys. Commun., 147 (2002) 71-76.
- [57] B. Wang, K. Matsubayashi, J. Cheng, T. Terashima, K. Kihou, S. Ishida, C.-H. Lee, A. Iyo, H. Eisaki, Y. Uwatoko, Absence of superconductivity in the collapsed tetragonal phase of \$\mathrm{KF}{\mathrm{e}}_{2}\mathrm{A}{\mathrm{s}}_{2}\$ under hydrostatic pressure, Physical Review B, 94 (2016) 020502.
- [58] F.F. Tafti, A. Ouellet, A. Juneau-Fecteau, S. Faucher, M. Lapointe-Major, N. Doiron-Leyraud, A.F. Wang, X.G. Luo, X.H. Chen, L. Taillefer, Universal V-shaped temperature-pressure phase diagram in the iron-based superconductors KFe2As2, RbFe2As2, and CsFe2As2, Physical Review B, 91 (2015) 054511.
- [59] S. Ran, S.L. Bud'ko, W.E. Straszheim, J. Soh, M.G. Kim, A. Kreyssig, A.I. Goldman, P.C. Canfield, Control of magnetic, nonmagnetic, and superconducting states in annealed Ca(Fe(1-x)Co(x))2As2, Physical Review B, 85 (2012) 224528.
- [60] D.J. Singh, Electronic structure and doping in BaFe2As2 and LiFeAs: Density functional calculations, Physical Review B, 78 (2008) 094511.
- [61] Y. Nakajima, R. Wang, T. Metz, X. Wang, L. Wang, H. Cynn, S.T. Weir, J.R. Jeffries, J. Paglione, High-temperature superconductivity stabilized by electron-hole interband coupling in collapsed tetragonal phase of KFe2As2 under high pressure, Physical Review B, 91 (2015) 060508.
- [62] I.I. Mazin, D.J. Singh, M.D. Johannes, M.H. Du, Unconventional Superconductivity with a Sign Reversal in the Order Parameter of LaFeAsO(1-x)F(x), Physical Review Letters, 101 (2008) 057003.
- [63] D.V. Suetin, I.R. Shein, Electronic Properties and Fermi Surface for New Layered High-Temperature Superconductors CaAFe4As4 (A = K, Rb, and Cs): FLAPW-GGA Calculations, Journal of Superconductivity and Novel Magnetism, 31 (2018) 1683-1692.