Investigating the accuracy of the diffusion coefficient estimation based on the rotating ring-disk electrode transient measurements in the cases of kinetic-limited regime and disk surface passivation.

Artem V. Sergeev^{1*}, Alexander V. Chertovich^{2,1}

¹ Physics Department, Lomonosov Moscow State University, Moscow, 119991 Russia

² Semenov Institute of Chemical Physics, Moscow, 119991 Russia

* Corresponding author. Physics Department, Lomonosov Moscow State University, Leninskie Gory, Moscow, 119991 Russia. Tel.: +7 495 939 4013. E-mail address: sergeev@polly.phys.msu.ru

Abstract

The chronoamperometric measurements performed with rotating ring-disc electrode become a one of the standard techniques for the diffusion coefficient determination. However, the theoretical estimation of the transit time on which the technique is based is not strictly connected to the apparent time interval measured in the experiments. Therefore, we employed numerical simulation of RRDE in order to predict possible error of the diffusion coefficient estimation in respect to the disc electrode conditions. According to the results the obtained estimation can vary up to two times depending on the disk electrode potential. On the other hand, even an intense disk passivation process leading to the peak-like shape of the ring current transient does not affect significantly the apparent transit time and the diffusion coefficient estimation. Additionally, it was showed, that the presence of a linear segment in the disk current transient indicates that the time it took to cover most of the disk electrode with the passivation film is close to the RRDE characteristic time.

Keywords

RRDE, diffusion coefficient, passivation, numerical simulation

Introduction

A rotating ring-disk electrode (RRDE) originally was invented by Frumkin and Nekrasov¹ almost half a century ago. The addition of the ring electrode made it possible to detect the reaction product generated at the disk as it moved outward the electrode axis by the convection flow with controlled speed. Such design proved to be effective to analyze even short-living species. The RRDE become a tools widely used for a wide range of research problems such as electrochemical water splitting^{2–4}, oxidation of organic molecules^{5,6}, plating^{7,8} and stripping^{9,10} of metals and alloys, reduction of oxygen^{11–14} and sulfur¹⁵. Although voltamperometric experiments might be more common, chronoamperometric data obtained with RRDE were often used, particularly, to estimate the diffusion coefficient^{16,17} of the disc reaction product.

The technique of diffusion coefficient determination with the help of RRDE is based on the theoretical estimate of the transit time¹⁸ (that is needed for the disk reaction product to reach the ring) $T_{trans} = (\lg r_2/r_1)^{2/3} (\nu/D)^{1/3} / \omega$, where *D* is diffusion coefficient, ν kinematic viscosity, ω is electrode rotation

speed, r_1 and r_2 are disc and internal ring radii respectively. In practice the transit time is determined by extrapolation of the ring current transient linear region¹⁹. However, the shape and slope of the ring current transient depends on the disk current amplitude in the first moments of the experiment. Thus in case of kinetic or mixed regime the apparent transit time determined in such a way may depend on the disk electrode potential. The error produced by the uncertainty of the disk electrode initial condition is yet to be established.

The original derivation of the transit time expression also does not imply any surface changes in time (e.g. passivation process). Although the disk passivation process can alter the ring transient shape significantly up to the point at which it degrade into a peak²⁰ that should affect the apparent transit time. That is an actual problem for the Li-air battery research. At the Li-air cathode two electrochemical reactions proceed simultaneously: oxygen reduction reaction $(O_2 + e^- + \text{Li}^+ \rightarrow \text{Li}O_2)^{21-24}$ and secondary lithium superoxide reduction to lithium peroxide ($\text{Li}O_2 + e^- + \text{Li}^+ \rightarrow \text{Li}_2O_2 \downarrow$)²⁵⁻²⁷. The first reduction produces the flux of soluble LiO₂ that can be detected by electrooxidation at the ring. The latter leads to passivating Li₂O₂ film growth.

In this work we employed numerical simulation to investigate passible variation of the diffusion coefficient estimation based on the disk-to-ring transit time measured with the help of RRDE in respect to disk electrode potential (i.e. diffusion-limited, mixed and kinetic regimes). Furthermore, we performed analogous study in the case of disk electrode passivation. The results obtained provide error estimation and help to choose the experiment conditions in order to increase the accuracy of the diffusion coefficient measurements done with RRDE.

Computational details

Originally the RRDE numerical models were developed by Prater and Bard²⁸. The information on the recent progress in this area can be found e.g. in ²⁹. In this work a 2-D mathematical model of RRDE system was developed and applied. The model implements a numerical solution of differential equations describing diffusion and convection phenomena in the framework of the finite differences method. The system of convection-diffusion equations³⁰ relies on the approximate analytical solution for the flow velocities derived by Karman³¹ and Cochran³². The spatial grid step along the radial coordinate (in the plane of the electrode surface) was chosen to be 25 µm. In all the simulations we used 100 grid points along the normal axis (perpendicular to the surface), which covered distance equal to 1.6 of the diffusion layer thickness δ_0 ($\delta_0 = 1.61 D^{1/3} v^{1/6} \omega^{-1/2}$). Thus the normal direction grid step depended on the diffusion coefficient of the disk reaction product, the solution kinematic viscosity and the electrode rotation speed. The time step was also related the characteristic time of the system $\tau = 0.51^{-2/3} (v/D)^{1/3} \omega^{-1}$, so there were 1000 steps per τ .

The basic version of the model was modified in order to simulate kinetic and mixed regimes according to equation $1/I_{disk} = 1/I_{kin} + 1/I_{diff}$, where I_{kin} is the kinetic current under certain disk potential and surface reagent concentration equal to the bulk concentration, I_{diff} is diffusion-limited current according to Levich equation. In order to investigate the effect of passivation on the apparent values of transit time the island growth mechanism was implemented in the RRDE model. The passivation model implies covering the surface by the insolating film of certain thickness (i.e. finite capacity Q_{max} in terms

of charge consumed). Therefore, the film growth diminishes the fraction of active surface: $d\frac{A}{A_{max}} = -\frac{\beta I_{disk}}{Q_{max}}dt$, where β is the fraction of disc current consumed by passivation process, A_{max} – initial total active disk electrode surface.

A simple redox system i.e. ferrocyanide/ferricyanide was used as a reference case for choosing the simulation parameters. Particularly 5 mM $[Fe(CN)_6]^{3+}/[Fe(CN)_6]^{4+}$ in 1M aqueous solution of KCl. The ferrocyanide(ferricyanide) diffusion coefficient was set to $D = 0.67(0.72) \text{ cm}^2/\text{s}$, kinematic viscosity $v = 0.009 \text{ cm}^2/\text{s}$). The electrode dimensions were: disk $d_1 = 4 \text{ mm}$, ring inner diameter $d_2 = 5 \text{ mm}$, ring outer diameter $d_2 = 7 \text{ mm}$. The error of the calculated collection efficiency turned out to be about 1% in comparison to the theoretical expression³³.

Results and Discussion

The simulation study was started from the investigation of how the disk electrode regime (diffusionlimited, mixed or kinetic) affects the measured transit time and diffusion coefficient estimation. That was done by varying the ratio of kinetic and diffusion currents I_{kin}/I_{diff} that represents the variation of the disc electrode potential. The simulated disk currents are presented in Figure 1. The pure diffusionlimited regime takes place at I_{kin}/I_{diff} equal to positive infinity (+Inf), though it can be seen that in practice any value $I_{kin}/I_{diff} > 10$ yield the same disk current curve. The characteristic feature of the diffusion-limited regime is a current spike at the start of the experiment (simulation) that decays to steady state value within 0.2 s according (which we refer as the RRDE characteristic time). That is in a good agreement with other theoretical predictions and numerous experimental data. At $I_{kin}/I_{diff} =$ 1/3 the disc current is almost constant that manifests kinetic regime. The regime that set in at values $1/3 < I_{kin}/I_{diff} < 10$ should be considered as mixed. It should be noted, that the steady state current value becomes smaller for the lower kinetic current values. However, RRDE is a linear system, thus scaling of the disc current can not affect the shape of the ring current, but only results in the same linear scaling.

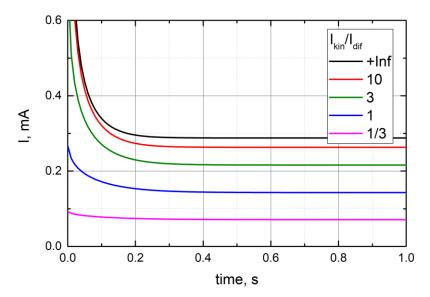


Figure 1. Disk currents simulated for the different values of the kinetic to diffusion current ration in the range from infinity (diffusion-limited regime). The electrode rotation speed is 800 rpm.

The ring currents obtained in the same series of simulation are presented in Figure 2 along with the lines fitted to the linear regions of the ring current transients. The transients obtained at the higher kinetic current values are steeper due to emission of extra amount of product at the disk just after switching the potential on. The apparent transit time turned out to be substantially different as well as the calculated diffusion coefficient values which are given in Table 1. The diffusion coefficient value estimated under diffusion-limited condition is $1.3*10^{-5}$ cm²/s, that almost 2 times higher than the true value $6.7*10^{-6}$ cm²/s used in the simulation (the error upon increasing the fitting range to 60% of full amplitude is no more than +5%). On the other hand, the kinetic regime simulation ($I_{kin}/I_{diff} = 1/3$) yielded the diffusion coefficient estimation of 7.4*10⁻⁶ cm²/s which is in a good agreement with the true value. According to this results the kinetic regime at the disk (i.e. low overpotential) seems to be more preferable.

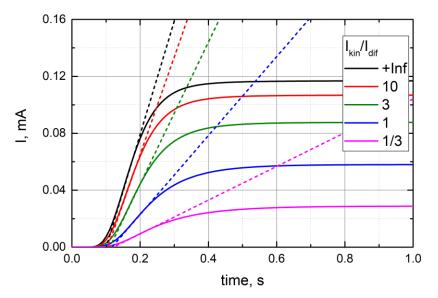


Figure 2. Ring currents simulated for the different values of the kinetic to diffusion current ration in the range from infinity (diffusion-limited regime). Dashed lines are the extrapolations of the transient linear regions used to determine the transit times. The electrode rotation speed is 800 rpm.

In order to investigate the effect of passivation on the apparent values of transit time the island growth mechanism was implemented in the RRDE model. The simulations were carried out for a set of passivation current fraction values β in the range from 0 to 10%. The full capacity of the passivating film Q_{max} was set to be equal to the diffusion limiting current multiplied by 0.02s (which is about the RRDE characteristic time needed to reach the steady state regime at the disk. The initial I_{kin}/I_{diff} ratio was set to 3 (mixed regime at the disk), though the effective value of this parameter has been decreasing in the course of the simulation due to surface passivating that manifested in disk current fading (as seen in Figure 3). Passivation current fraction $\beta > 5\%$ resulted in full passivation in time comparable to the RRDE characteristic time and peak-shaped ring currents (see Figure 4). Furthermore, stronger passivation leads to smaller peak current values. Nevertheless, the apparent transit times turned out almost the same. The diffusion coefficient calculated basing on transit time in case of severe passivation ($\beta = 10\%$)

is only 10% higher than the value obtained without passivation effect (β = 0). All the calculated diffusion coefficient values can be found in Table 1.

Table 1. Diffusion coefficient values calculated based on the transit times obtained by varying different simulation parameters.

Parameter	Value				
I _{kin} /I _{dif}	+Inf	10	3	1	1/3
D, cm ² /s*10 ⁻⁴	1.30	1.14	0.96	0.82	0.74
passivation fraction β	0	0.5%	2%	5%	10%
D, cm ² /s*10 ⁻⁴	0.96	0.96	0.97	1.00	1.05
rotation speed, rpm	200	400	800	1200	1800
D, cm ² /s*10 ⁻⁴	1.17	1.07	1.00	0.96	0.93

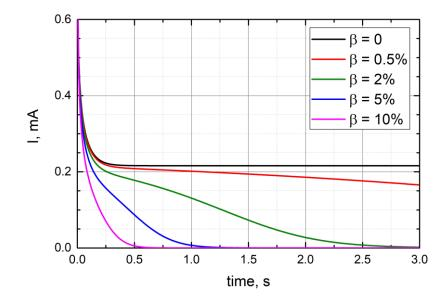


Figure 3. Disk currents simulated for different values of the passivation current fraction. The electrode rotation speed is 800 rpm.

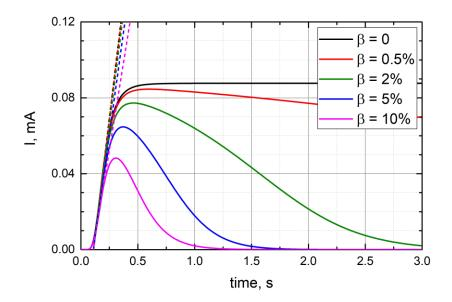


Figure 4. Ring currents simulated for different values of the passivation current fraction. Dashed lines are the extrapolations of the transient linear regions used to determine the transit times. The electrode rotation speed is 800 rpm.

Under high overpotential (high kinetic current) the disk current is limited by diffusion, so that partial surface passivation should not affect it until most of the surface is covered by insulating film. Therefore, we investigated cases of different passivating film capacity values, as it determines the time needed to fill the disk surface. The simulations were carried out for passivating film Q_{max} values equal to the diffusion limiting current (I_{dif} = 2.8 mA) multiplied by 5, 20 and 80 ms. The passivation current fraction β set to 5%; the initial I_{kin}/I_{diff} ratio was set to 3. The simulated disk currents are presented in Figure 5, while the evolution of disk surface active (unpassivated) is presented in Figure 6.

In case of $Q_{max} = I_{dif}$ *5 ms disk current fades slowly for the first 2 seconds, while the active area decreases linearly to the 20 %. After that the kinetic regime sets in and imposes linear dependency of the disk current on the active area. Therefore, both disk current and surface area fades according to exponential law $\frac{A}{A_{max}} \sim \exp\left(-\frac{\beta I_{kin}}{Q_{max}}dt\right)$, where I_{kin} is the kinetic current value under clean surface condition. Nevertheless, the time needed to cover most of the surface with passivating byproduct is an order of time larger that the RRDE characteristic time. Thus the two processes (setting of the diffusion quasi-steady state and surface passivation) can be easily decoupled.

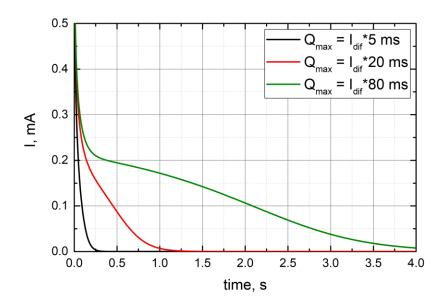


Figure 5. Disk currents simulated for different values of the passivation film capacity. The electrode rotation speed is 800 rpm.

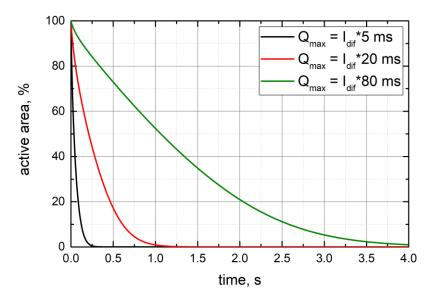


Figure 6. Electrode active surface area simulated for different values of the passivation film capacity. The electrode rotation speed is 800 rpm.

In case of $Q_{max} = I_{dif}*20$ ms 80% of surface area deactivates within 0.5 seconds which is comparable to the RRDE characteristic time. That results in a specific shape of the disc current, particularly a prominent linear region. Finally, at $Q_{max} = I_{dif}*5$ ms the complete passivation is achieved faster that the disk current could reach the diffusion-limited value. The disk current linear region disappears in this case. Thus the disk current shape alone can indicate the speed of the passivation process.

Finally, we checked the effect of the electrode rotation speed variation on the diffusion coefficient estimation in the presence of surface passivation. The simulations were done for a range of rotation speeds from 200 to 1800 rpm. The passivation current fraction β set to 5%; the passivating film capacity Q_{max} was set to I_{dif} *20 ms. The initial kinetic current was fixed to be I_{kin} ratio was set to 3 times higher

that the diffusion limit at 800 rpm rotation speed.. The resulted ring currents are presented in Figure 7 along with the lines extrapolating the transients linear regions used to determine the transit time.

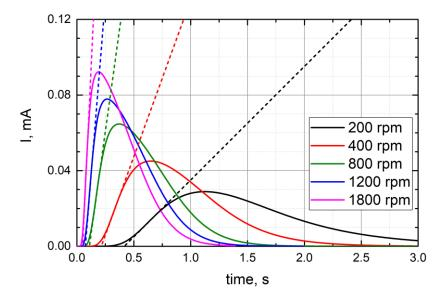


Figure 7. Ring currents simulated for different values of electrode rotation speed. Dashed lines are the extrapolations of the transient linear regions used to determine the transit times.

The variation of the calculated diffusion coefficient in respect to electrode rotation speed was only about 10% (see Table 1). The estimation done for higher rotation speed is close to the true value, because for the fixed kinetic current (i.e. fixed electrode potential) the I_{kin}/I_{diff} is smaller, thus the system is closer to the kinetic regime that established to be preferable. Though the diffusion coefficient estimation deference is not significant in the whole range of the rotation speeds.

Conclusions

With the help of the numerical model of RRDE it was established that the diffusion coefficient estimation based on the apparent transit time obtained by extrapolation of the ring current transient linear region may be overestimated by up to two times if high overpotential is applied to the disk electrode (diffusion-limited regime is imposed). On the other hand, in case of kinetic-limited regime at the disk the estimation is only 10% higher that the true value. Basing on the simulation of the disk surface passivation phenomenon it was concluded, that even severe passivation that leads to a peak-like ring current shape does not affect significantly the diffusion coefficient estimation based on the transit time. Finally, it was found out, that the presence of a linear segment in the disk current transient indicates that the passivation of most of the desk electrode surface takes time comparable to the RRDE characteristic time needed to reach the steady-state disk current in the absence of passivation.

Acknowledgements

The work was financially supported by the Centre for Electrochemical Energy of Skolkovo Institute of Science and Technology.

References

- 1. Frumkin, A. N. & Nekrasov, L. N. On ring disk electrode. Dokl. Akad. Nauk SSSR 126, (1959).
- 2. Concepcion, J. J., Binstead, R. A., Alibabaei, L. & Meyer, T. J. Application of the rotating ring-discelectrode technique to water oxidation by surface-bound molecular catalysts. *Inorg. Chem.* **52**, 10744–10746 (2013).
- 3. Poux, T., Bonnefont, A., Kéranguéven, G., Tsirlina, G. A. & Savinova, E. R. Electrocatalytic Oxygen Reduction Reaction on Perovskite Oxides: Series versus Direct Pathway. *ChemPhysChem* **15**, 2108–2120 (2014).
- 4. Mefford, J. T. *et al.* Water electrolysis on La1–xSrxCoO3–δ perovskite electrocatalysts. *Nat. Commun.* **7**, 11053 (2016).
- 5. Endo, K., Katayama, Y. & Miura, T. A rotating disk electrode study on the ammonia oxidation. *Electrochim. Acta* **50**, 2181–2185 (2005).
- 6. Zhang, J. & Oloman, C. W. Electro-oxidation of carbonate in aqueous solution on a platinum rotating ring disk electrode. *J. Appl. Electrochem.* **35**, 945–953 (2005).
- 7. Horkans, J. Determination of Partial Currents for CuNi and CuCo Electrodeposition Using Rotating Ring-Disk Electrodes. *J. Electrochem. Soc.* **138**, 411 (1991).
- 8. Zhu, Q. & Hussey, C. L. Galvanostatic Pulse Plating of Bulk Cu-Al Alloys on Nickel Electrodes from Room-Temperature Chloroaluminate Molten Salts Containing Benzene. *J. Electrochem. Soc.* **149**, C268 (2002).
- 9. Pickering, H. W. & Wagner, C. Electrolytic Dissolution of Binary Alloys Containing a Noble Metal. *J. Electrochem. Soc.* **114**, 698 (1967).
- 10. Cadle, S. H. & Bruckenstein, S. Ring-disk electrode study of the anodic behavior of gold in 0.2m Sulfuric acid. *Anal. Chem.* **46**, 16–20 (1974).
- 11. Coliman, J. P. *et al.* Electrode Catalysis of the Four-Electron Reduction of Oxygen to Water by Dicobalt Face-to-Face Porphyrins. *J. Am. Chem. Soc.* **102**, 6027–6036 (1980).
- 12. Markovic, N. Kinetics of Oxygen Reduction on Pt(hkl) Electrodes: Implications for the Crystallite Size Effect with Supported Pt Electrocatalysts. *J. Electrochem. Soc.* **144**, 1591 (1997).
- 13. Paulus, U. A., Schmidt, T. J., Gasteiger, H. A. & Behm, R. J. Oxygen reduction on a high-surface area Pt/Vulcan carbon catalyst: A thin-film rotating ring-disk electrode study. *J. Electroanal. Chem.* **495**, 134–145 (2001).
- 14. Amin, H. M. A., Molls, C., Bawol, P. P. & Baltruschat, H. The impact of solvent properties on the performance of oxygen reduction and evolution in mixed tetraglyme-dimethyl sulfoxide electrolytes for Li-O2batteries: Mechanism and stability. *Electrochim. Acta* **245**, 967–980 (2017).
- 15. Lu, Y. C., He, Q. & Gasteiger, H. A. Probing the lithium-sulfur redox reactions: A rotating-ring disk electrode study. *J. Phys. Chem. C* **118**, 5733–5741 (2014).
- 16. Herranz, J., Garsuch, A. & Gasteiger, H. A. Using Rotating Ring Disc Electrode Voltammetry to

Quantify the Superoxide Radical Stability of Aprotic Li–Air Battery Electrolytes. *J. Phys. Chem. C* **116**, 19084–19094 (2012).

- Gittleson, F. S., Jones, R. E., Ward, D. K. & Foster, M. E. Oxygen solubility and transport in Li–air battery electrolytes: establishing criteria and strategies for electrolyte design. *Energy Environ. Sci.* 10, 1167–1179 (2017).
- Bruckenstein, S. & Feldman, G. A. Radial transport times at rotating ring-disk electrodes. Limitations on the detection of electrode intermediates undergoing homogeneous chemical reacti. *J. Electroanal. Chem.* 9, 395–399 (1965).
- 19. F. Gan, D. T. C. Determination of diffusivity and solubility of oxygen in phosporic acid using a transit time on a rotating ring disc electrode. *J. Appl. Electrochem* **23**, 452–455 (1993).
- 20. Torres, W., Mozhzhukhina, N., Tesio, A. Y. & Calvo, E. J. A Rotating Ring Disk Electrode Study of the Oxygen Reduction Reaction in Lithium Containing Dimethyl Sulfoxide Electrolyte: Role of Superoxide. *J. Electrochem. Soc.* **161**, A2204–A2209 (2014).
- 21. Laoire, C. O., Mukerjee, S., Abraham, K. M., Plichta, E. J. & Hendrickson, M. A. Influence of Nonaqueous Solvents on the Electrochemistry of Oxygen in the Rechargeable Lithium–Air Battery. *J. Phys. Chem. C* **114**, 9178–9186 (2010).
- 22. Trahan, M. J., Mukerjee, S., Plichta, E. J., Hendrickson, M. a & Abraham, K. M. Studies of Li-Air Cells Utilizing Dimethyl Sulfoxide-Based Electrolyte. *J. Electrochem. Soc.* **160**, A259–A267 (2013).
- 23. Sawyer, D. T. & Gibian, M. J. The chemistry of superoxide ion. *Tetrahedron* **35**, 1471–1481 (1979).
- 24. Belova, A. I., Kwabi, D. G., Yashina, L. V., Shao-Horn, Y. & Itkis, D. M. On the Mechanism of Oxygen Reduction in Aprotic Li-Air Batteries: The Role of Carbon Electrode Surface Structure. *J. Phys. Chem. C* acs.jpcc.6b12221 (2017). doi:10.1021/acs.jpcc.6b12221
- 25. McCloskey, B. D., Scheffler, R., Speidel, A., Girishkumar, G. & Luntz, A. C. On the mechanism of nonaqueous Li-O2 electrochemistry on C and its kinetic overpotentials: Some implications for Liair batteries. *J. Phys. Chem. C* **116**, 23897–23905 (2012).
- 26. Viswanathan, V. *et al.* Electrical conductivity in Li2O2 and its role in determining capacity limitations in non-aqueous Li-O2 batteries. *J. Chem. Phys.* **135**, 214704 (2011).
- 27. Johnson, L. *et al.* The role of LiO2 solubility in O2 reduction in aprotic solvents and its consequences for Li-O2 batteries. *Nat. Chem.* **6**, 1091–9 (2014).
- 28. Prater, K. B. & Bard, A. J. Rotating Ring-Disk Electrodes I. Fundamentals of the Digital Simulation Approach. Disk and Ring Transients and Collection Efficiencies. *J. Electrochem. Soc.* **117**, 207 (1970).
- 29. Real-Ramirez, C. A. & Gonzalez-Trejo, J. I. in *Computational Simulations and Applications* (ed. Zhu, J.) 409–426 (In Tech, 2011).
- 30. Bard, A. J. & Faulkner, L. R. *ELECTROCHEMICAL METHODS Fundamentals and Applications*. (John Wiley & Sons, 2001).
- 31. Kármán, T. V. Über laminare und turbulente Reibung. *ZAMM J. Appl. Math. Mech. / Zeitschrift für Angew. Math. und Mech.* **1**, 233–252 (1921).

- 32. Cochran, W. G. The flow due to a rotating disc. *Math. Proc. Cambridge Philos. Soc.* **30**, 365–375 (1934).
- 33. Albery, W. J. & Bruckenstein, S. Ring-disc electrodes. Part 2.—Theoretical and experimental collection effciencies. *Trans. Faraday Soc.* **62**, 1920–1931 (1966).