Unification, Proton Decay and Topological Defects in non-SUSY GUTs with Thresholds

Joydeep Chakrabortty,^a Stephen F. King,^b Rinku Maji^a

^aDepartment of Physics, Indian Institute of Technology, Kanpur-208016, India

^bSchool of Physics and Astronomy, University of Southampton, SO17 1BJ Southampton, United Kingdom

E-mail: joydeep@iitk.ac.in, S.F.King@soton.ac.uk, mrinku@iitk.ac.in

ABSTRACT: We calculate the proton lifetime and discuss topological defects in a wide class of non-supersymmetric (non-SUSY) SO(10) and E(6) Grand Unified Theories (GUTs), broken via left-right subgroups with one or two intermediate scales (a total of 9 different scenarios with and without D-parity), including the important effect of threshold corrections. By performing a goodness of fit test for unification using the two-loop renormalisation group evolution equations (RGEs), we find that the inclusion of threshold corrections significantly affects the proton lifetime, allowing several scenarios, which would otherwise be excluded, to survive. Indeed we find that the threshold corrections are a saviour for many non-SUSY GUTs. For each scenario we analyse the homotopy of the vacuum manifold to estimate the possible emergence of topological defects.

Contents

1	Introduction 2							
2	Preliminaries	3						
	2.1 RGEs of gauge couplings	3						
	2.2 Matching conditions and Threshold corrections	3						
	2.3 Topological defects associated with spontaneous symmetry breaking	5						
3	Computation of the proton lifetime	5						
	3.1 Dimension-6 Proton decay operators	6						
	3.2 $$ Computation of the anomalous dimensions and RG of dimension-6 operators $$	7						
	3.3 Decay width and lifetime computation for different proton decay channels	7						
4 Patterns of GUT breaking: RGEs, Matching and Topological defects								
5	Results	18						
	5.1 Test for Unification with and without threshold corrections	18						
	5.2 One intermediate scale and the proton lifetime: present status	18						
	5.3 Two intermediate scales and the proton lifetime	20						
6	Summary and Conclusion	25						
\mathbf{A}	Algorithm to calculate the one loop anomalous dimensions	26						
в	Threshold corrections (Λ_i 's) for one intermediate step breaking scenario	28						
\mathbf{C}	Threshold corrections (Λ_i 's) for two intermediate step breaking scenario	3 9						
D	Normalisation of the representations	48						
\mathbf{E}	E GUT normalisation of the abelian charges 48							

1 Introduction

Grand Unified Theories (GUTs) are theoretical frameworks which aim to unify the fundamental forces described by strong, weak, and electromagnetic interactions correspond to the Standard Model (SM) of particle physics described by $SU(3)_C \otimes SU(2)_L \otimes U(1)_Y \equiv \mathcal{G}_{3_C 2_L 1_Y}$ gauge theory. These unified theories are associated with a simple unified gauge group \mathcal{G}_U and a single gauge coupling g_U at some high energy scale M_U . However in minimal SU(5), without supersymmetry (SUSY), gauge coupling unification is not readily achievable. Nevertheless, non-SUSY GUTs such as SO(10) or E(6) with one or two intermediate scales remain viable in principle. However, aside from the requirement of coupling unification at M_U , the main prediction of most GUTs is that of proton decay. But proton decay is yet to be observed [1–4], and the proton decay lifetime ($\tau_p \geq 1.6 \times 10^{34}$) only serves to put a stringent constraint on the unification scale $M_X \geq 10^{16}$ GeV, which threatens to exclude many of the non-SUSY GUTs. However, a detailed study of proton decay in such theories, including the effect of threshold corrections, is required in order to address this question, and to make reliable predictions for the next generation of proton decay experiments such as Hyperkamiokande [5] and DUNE [6].

In this paper, we estimate the proton lifetime in a wide class of non-supersymmetric GUTs, broken via left-right subgroups with one or two intermediate scales For the one intermediate scale breaking, we suppose that the GUT groups break into their maximal subgroups of the form $SU(N)_L \otimes SU(N)_R \otimes \mathcal{G}$, see [7]. This restricts our choice of GUT groups to be SO(10), E(6), with certain breaking patterns. Due to the $SU(N)_L \otimes SU(N)_R$ structure, we encounter two possibilities – D-parity conserved and broken [8-12]. We consider a total of 9 different scenarios with and without D-parity. For each such breaking pattern, we compute the beta-functions up to two-loop level and find the unification solutions in terms of unification and intermediate scales. By performing a goodness of fit test for unification using the two-loop renormalisation group evolution equations (RGEs), we find that the inclusion of threshold corrections significantly affects the proton lifetime, allowing several scenarios, which would otherwise be excluded, to survive. For each scenario, we also analyse the homotopy of the vacuum manifold to estimate the possible emergence of topological defects. We then go on to consider a general analysis of the two intermediate scale cases. To understand the status of the one intermediate scale case, we have recalled our earlier work [7] and computed the same for those breaking chain as well. This gives us a clear notion to understand the present status of one and two intermediate GUT scenarios. The various breaking patterns we assume are achieved through the suitable choice of the scalar representations and the orientations of their vacuum expectation values (VEVs) [13–27]. Also, the different breaking patterns lead to different phenomenological models at low energy, as discussed in [14, 24, 25, 28-31] for SO(10) and [17, 20, 21, 32-43] for E(6). The neutrino and charged fermion mass and mixing generation in the context of unified theories are discussed in [24, 44-61]. In [62-76] different cosmological aspects and dark matter scenarios are discussed. An important result of the present paper, using the goodness of fit test for unification with two-loop renormalisation group evolution equations (RGEs), is the extent to which the inclusion of threshold corrections significantly affects the

proton lifetime, allowing several scenarios, which would otherwise be excluded, to survive.

The layout of the remainder of the paper is as follows. Section 2 is a preliminary section in which we discuss the important aspects of the unified scenarios which are used repeatedly in our analysis, e.g., (i) renormalisation group evolutions of the gauge couplings, (ii) matching conditions, and threshold corrections, and (iii) emergence of topological defects – at different stages of symmetry breaking. In section 3, we focus on the computation of proton decay lifetime, including a detailed discussion of the following topics: (i) dimension-6 proton decay operators, (ii) anomalous dimension matrix to perform the RG of the related Wilson coefficients, and (iii) prediction of proton decay lifetime. In section 4, we analyse the breaking of GUT symmetry groups (in our case SO(10), and E(6)) to the Standard Model gauge group via two intermediate scales. We have considered only those breaking chains where the first intermediate group is of the form of $SU(N)_L \otimes SU(N)_R \otimes \mathcal{G}$. We also analyse the topological structure of the vacuum manifold for each such scenario, and note the emergence of topological defects in the subsequent process of symmetry breaking. In section 5, we present our results using a goodness of fit test in order to find unification solutions which are compatible with low energy data. We compute the proton decay lifetime predicted for each two intermediate breaking chain along with the unification solutions in the presence and absence of threshold corrections. We also discuss the impact of threshold corrections in detail. Section 6 summarises and concludes the paper. In a series of Appendices, we provide all the details related to the threshold corrections and group theoretic informations used in this paper.

2 Preliminaries

2.1 RGEs of gauge couplings

The renormalisation group evolutions (RGEs) of the gauge couplings can be written in terms of the group-theoretic invariants as suggested in [77–83]. The gauge coupling β -functions for a product group, like $\mathcal{G}_i \otimes \mathcal{G}_j \otimes \mathcal{G}_k$.. upto two-loop can be recast as :

$$\mu \frac{dg_i}{d\mu} = \frac{g_i^3}{(4\pi)^2} \left[\frac{4\kappa}{3} T(F_i) D(F_j) + \frac{1}{3} T(S_i) D(S_j) - \frac{11}{3} C_2(G_i) \right] + \frac{1}{(4\pi)^4} g_i^5 \\ \times \left[\left(\frac{10}{3} C_2(G_i) + 2C_2(F_i) \right) T(F_i) D(F_j) + \left(\frac{2}{3} C_2(G_i) + 4C_2(S_i) \right) T(S_i) D(S_j) \right. \\ \left. - \frac{34}{3} (C_2(G_i))^2 \right] + \frac{1}{(4\pi)^4} g_i^3 g_j^2 \left[2C_2(F_j) T(F_i) D(F_j) + 4C_2(S_j) T(S_i) D(S_j) \right], \quad (2.1)$$

following the conventions of [79] where F_i , and S_i are the representations under group \mathcal{G}_i for the scalar and fermion fields respectively. Here, T(R), D(R), and $C_2(R)$ the normalisation of generators, dimensionality of representation and the quadratic Casimir for the representation R.

2.2 Matching conditions and Threshold corrections

In the process of symmetry breaking we encounter different possibilities: (i) a single group is broken to a product group, (ii) a product group is broken to a single group, (iii) a product group is broken to a product group. Now for every such scenario, we need to encapsulate the redistributions of the gauge couplings correspond to the broken and unbroken gauge groups. This has been done through the suitable choice of matching conditions which depends on the pattern of symmetry breaking [84–88]. At this point one needs to recall that there exist some heavy modes at different scales, and they need not to be always degenerate. So their presence may affect the matching conditions as well in the form of threshold corrections. In the absence of these threshold corrections, the detailed matching conditions for different scenarios are discussed in [7]. These conditions get modified in the presence of threshold corrections [62, 89–97].

In this section, we have estimated the impact of different heavy degrees of freedom on the unification in the form of threshold corrections. Till now we have assumed that all the superheavy particles that do not contribute to the renormalization group evolution of the gauge couplings are degenerate with the symmetry breaking.

At any symmetry breaking scale, μ , the gauge couplings $(1/\alpha_d)$ of the daughter gauge group (\mathcal{G}_d) are given by the suitable linear combinations of the gauge couplings $(1/\alpha_p)$ of the parent one (\mathcal{G}_p) along with the threshold corrections after integrating out the superheavy fields. The gauge coupling matching condition reads as

$$\frac{1}{\alpha_d(\mu)} - \frac{C_2(\mathcal{G}_d)}{12\pi} = \left(\frac{1}{\alpha_p(\mu)} - \frac{C_2(\mathcal{G}_p)}{12\pi}\right) - \frac{\Lambda_d(\mu)}{12\pi},$$
(2.2)

where,

$$\Lambda_d(\mu) = -21 \operatorname{Tr}(t_{dV}^2 \ln \frac{M_V}{\mu}) + 2 \eta \operatorname{Tr}(t_{dS}^2 \ln \frac{M_S}{\mu}) + 8 \kappa \operatorname{Tr}(t_{dF}^2 \ln \frac{M_F}{\mu}), \qquad (2.3)$$

is the measure of one-loop threshold correction [84, 85, 88, 96]. Here, t_{dV} , t_{dS} and t_{dF} are the generators for the representations under \mathcal{G}_d of the superheavy vector, scalar and fermion fields respectively, M_V , M_S and M_F are their respective masses. In Eqn. 2.3, $\eta = \frac{1}{2}(1)$ for the real(complex) scalar fields and, $\kappa = \frac{1}{2}(1)$ for Weyl(Dirac) fermions. Here, all the scalars are the physical scalars.

To analyse the impact of the threshold correction we have adopted a conservative approach where all the superheavy gauge bosons $(M_{X,Y})$ are degenerate with the symmetry breaking scale (μ) . The scalars (S) and fermions (F) are assumed to be nondegenerate and the mass ratio $M_i/M_{X,Y}$ $(i \equiv S, F)$ w.r.t. those gauge bosons are varied within [1/2:2], and [1/10:10]. We have first computed the total threshold corrections at the unification scale M_X and intermediate scale(s) M_I in terms of Λ_d . This can be expressed as a linear combination of $\ln \frac{M_j}{\mu}$, see Eqn. 2.3, with positive and negative coefficients. To maximize the unification scale M_X or intermediate scale(s) M_I , we need to assign the maximum(minimum) value to the terms containing coefficients with +ve(-ve) sign. We have designed our methodology to capture the impact of the threshold correction based on the following scenarios :

I. All the superheavy degrees of freedom have the same mass as the breaking scale. In this case we only have the contribution from the gauge bosons which is incorporated within the matching condition with the C_2 (quadratic Casimir) of Eqn. 2.2.

II. All the superheavy multiplets have different masses within the given range of mass. We can maximize the threshold corrections at M_X , $M_{I,II}$ scales adopting the methodology stated earlier. In this paper, we have noted the maximum possible value of the partial proton decay lifetime τ_p varying the ratio (R) within following ranges: [1/10:10] and [1/2:2].

Then using the solutions of two-loop RGEs and goodness of fit test, we have computed the proton decay lifetime for all the breaking patterns considered in this analysis.

2.3 Topological defects associated with spontaneous symmetry breaking

In a spontaneously broken gauge theories within the unified framework it is important to analyse the topological structure of the vacuum manifold [98–104]. In these cases, one can certainly predict the emergence of topological defects just by studying the homotopy of the vacuum manifold. In a mathematical framework this can be stated as: say a group \mathcal{G} is broken spontaneously to another group \mathcal{H} , then the vacuum manifold is identified as $\mathcal{M} = \mathcal{G}/\mathcal{H}$. Now one needs to check whether $\prod_k[\mathcal{M}] \neq \mathcal{I}$, i.e., non-trivial or not. If this is non-trivial then there will be some topological defects determined by the index k, e.g., domain walls (k = 0), cosmic strings (k = 1), monopoles (k = 2), and textures (k = 3). Even this allows to understand which of them are stable ones. The topological defects that we are interested in are domain walls, cosmic strings, monopoles [105–108] as textures are very unstable and decays immediately.

For product group we can use the following identities: (i) $\Pi_k(\mathcal{G}_i \otimes \mathcal{G}_j) = \Pi_k(\mathcal{G}_i) \otimes \Pi_k(\mathcal{G}_j)$, and (ii) $\Pi_k(\mathcal{G}/(\mathcal{G}_i \otimes \mathcal{G}_j)) = \Pi_{k-1}(\mathcal{G}_i \otimes \mathcal{G}_j)$ while $\Pi_k(\mathcal{G}) = \Pi_{k-1}(\mathcal{G}) = \mathcal{I}, \Pi_0(\mathbb{Z}_N) = \mathbb{Z}_N$.

Lie	zeroth Homotopy	Fundamental	2nd homotopy	3rd homotopy
Group	(Π_0)	group (Π_1)	group (Π_2)	group (Π_3)
U(1)	I	Z	I	I
SU(2)	\mathcal{I}	\mathcal{I}	\mathcal{I}	\mathbb{Z}
SU(3)	I	I	I	\mathbb{Z}
SU(4)	\mathcal{I}	\mathcal{I}	I	Z
Spin(10)	I	I	I	\mathbb{Z}
E(6)	I	\mathcal{I}	I	Z

 Table 1: Homotopy classification of Lie Groups.

3 Computation of the proton lifetime

Proton decay is the smoking gun signal to confirm the existence of grand unification. In the non-supersymmetric GUT scenario, the proton can decay dominantly through the exchange of lepto-quark gauge bosons which induce lepton and baryon number violation simultaneously. These lepto-quark gauge bosons gain mass through the spontaneous symmetry breaking of the GUT symmetry; thus their mass is determined by the unification scale (M_X) . Again these exotic gauge bosons need to be very heavy to be consistent with non-observation of the proton decay so far. This justifies why the GUT scale is very close to the Planck scale. At low energy ($< M_X$), the proton decay diagrams can be featured in terms of effective dimension-6 operators after integrating out the gauge bosons.

Our plan of calculations is following: First we will construct the dimension-6 proton decay operators using the Standard Model fermions along with their respective Wilson coefficients. Then we will perform RG running of the effective operators till the unification scale using the relevant anomalous dimensions. Here, we have discussed and provided the detail structure of these anomalous dimensions for different breaking patterns.

3.1 Dimension-6 Proton decay operators

The lepto-quark heavy gauge bosons that mediate the proton decay, transform under the SM gauge group $(SU(2)_L \otimes U(1)_Y \otimes SU(3)_C)$ as: (X,Y) = (2,5/6,3) and (X',Y') = (2,-1/6,3) respectively [109, 110]. In this work we have considered the limits for $p \to e^+\pi^0$, as this channel provides the stringent constraint $\tau_p \geq 1.6 \times 10^{34}$ yrs.

The effective Lagrangian that emerges after integrating out the heavy lepto-quark gauge bosons, contains the (B - L) conserving dimension-six proton decay operators, are given as [111–116]:

$$\mathcal{O}_{I}^{d=6} = \Omega_{1}^{2} \epsilon^{ijk} \epsilon^{ab} \overline{u_{i\alpha}^{C}} \gamma^{\mu} Q_{ja\alpha} \overline{e_{\beta}^{C}} \gamma_{\mu} Q_{kb\beta} , \quad \mathcal{O}_{II}^{d=6} = \Omega_{1}^{2} \epsilon^{ijk} \epsilon^{ab} \overline{u_{i\alpha}^{C}} \gamma^{\mu} Q_{ja\alpha} \overline{d_{k\beta}^{C}} \gamma_{\mu} L_{b\beta} , \quad (3.1)$$

$$\mathcal{O}_{III}^{d=6} = \Omega_2^2 \epsilon^{ijk} \epsilon^{ab} \overline{d_{i\alpha}^C} \gamma^{\mu} Q_{jb\alpha} \overline{u_{k\beta}^C} \gamma_{\mu} L_{a\beta} , \quad \mathcal{O}_{IV}^{d=6} = \Omega_2^2 \epsilon^{ijk} \epsilon^{ab} \overline{d_{i\alpha}^C} \gamma^{\mu} Q_{jb\alpha} \overline{\nu_{\beta}^C} \gamma_{\mu} Q_{ka\beta} . \tag{3.2}$$

These operators are written in flavour basis. Here, $\Omega_{1,2}$ are the Wilson coefficients associated with these dimension-6 operators. In the next section their structures and necessary running using anomalous dimension matrices are discussed in detail.

The SM fermions are: $Q = \begin{pmatrix} u \\ d \end{pmatrix}$ and $L = \begin{pmatrix} \nu \\ e \end{pmatrix}$, where i, j, k are the $SU(3)_C$; a, b are the $SU(2)_L$; and α, β are the generation indices for light quarks.

In the physical basis, the relevant effective terms in the Lagrangian leading to $p \to e^+ \pi^0$ decay are expressed as [117]:

$$\mathcal{O}_{L}^{d=6}\left(e^{C},d\right) = \mathcal{WC}_{1} \epsilon^{ijk} \overline{u_{i}^{C}} \gamma^{\mu} u_{j} \overline{e^{C}} \gamma_{\mu} d_{k} ,$$

$$\mathcal{O}_{R}^{d=6}\left(e,d^{C}\right) = \mathcal{WC}_{2} \epsilon^{ijk} \overline{u_{i}^{C}} \gamma^{\mu} u_{j} \overline{d_{k}^{C}} \gamma_{\mu} e , \qquad (3.3)$$

with their respective the Wilson coefficients $(\mathcal{WC}_{1,2})$:

$$\mathcal{WC}_1 = \Omega_1^2 \left[1 + |V_{ud}|^2 \right] ,$$

$$\mathcal{WC}_2 = \Omega_1^2 + \Omega_2^2 |V_{ud}|^2 , \qquad (3.4)$$

where, $|V_{ud}| = 0.9742$ is the CKM matrix element [118]. In our analysis, we have assumed other mixing matrices to be identity.

3.2 Computation of the anomalous dimensions and RG of dimension-6 operators

The running of the dimension-6 proton decay operators is considered into two steps: (i) RG evolution from mass scale of proton ($m_p \sim 1 \text{ GeV}$) to M_Z which is taken care of by the long distant enhancement factor A_L [119], and (ii) RG evolution of the same operator from M_Z to unification scale M_X through the intermediate scales, if any. The impact of second level running is captured in short range renormalisation factors A_S which can be written in the presence of multiple intermediate scales as [120–125]:

$$A_S = \prod_{j=1}^{M_Z \le M_J \le M_X} \prod_{i} \left[\frac{\alpha_i \left(M_{j+1} \right)}{\alpha_i \left(M_j \right)} \right]^{\frac{\gamma_i}{b_i}}, \qquad (3.5)$$

where, $\alpha_i = g_i^2/4\pi$, γ_i 's are the anomalous dimensions, and b_i 's are the β -coefficients at different stages of the renormalisation group evolutions from the scale M_j to the next scale M_{j+1} . We have computed γ_i for different symmetry breaking patterns and they are all summarised in Table 2. The one-loop β coefficients (b_i) are given explicitly in the next section for every breaking chain.

Gauge group	Anomalous dimensions				
Gauge group	$\mathcal{O}_{L}^{d=6}\left(e^{C},d ight)$	$\mathcal{O}_{R}^{d=6}\left(e,d^{C} ight)$			
$\mathcal{G}_{2_L 1_Y 3_C}$	$\left\{\frac{9}{4}, \frac{23}{20}, 2\right\}$	$\left\{\frac{9}{4}, \frac{11}{20}, 2\right\}$			
$\mathcal{G}_{2_L 2_R 3_C 1_{B-L}}$	$\{\frac{9}{4}, \frac{9}{4}, 2, \frac{1}{4}\}$	$\{\frac{9}{4}, \frac{9}{4}, 2, \frac{1}{4}\}$			
$\mathcal{G}_{2_L 2_R 4_C}$	$\{\frac{9}{4}, \frac{9}{4}, \frac{15}{4}\}$	$\{\frac{9}{4}, \frac{9}{4}, \frac{15}{4}\}$			
$\mathcal{G}_{2_L 1_{R'} 4_C}$	$\{\frac{9}{4}, \frac{3}{4}, \frac{15}{4}\}$	$\{\frac{9}{4}, \frac{3}{4}, \frac{15}{4}\}$			
$\mathcal{G}_{3_L 3_R 3_C}$	$\{2, 4, 2\}$	$\{4, 2, 2\}$			
$\begin{array}{c}\mathcal{G}_{2_L 2_R 4_C 1_X}\\ \text{(flipped)}\end{array}$	$\{\frac{9}{4}, 0, \frac{15}{8}, \frac{7}{8}\}$	$\{\frac{9}{4}, 0, \frac{15}{4}, \frac{1}{2}\}$			

 Table 2: Relevant anomalous dimensions for the considered breaking chains.

3.3 Decay width and lifetime computation for different proton decay channels

Proton is expected to decay into mesons which are pseudo scalar mesons and leptons as follows: $p \to M + \bar{l}$, where M can be π^o , π^+ , K^0 , K^+ , η and l can be $e, \mu, \nu_{e,\mu,\tau}$ [126]. The current experimental bounds on the partial proton decay lifetime suggested by the Super-Kamiokande Collaboration are $\tau(p \to \pi^0 e^+) > 1.6 \times 10^{34}$ years [1], $\tau(p \to \pi^+ \bar{\nu}) > 3.9 \times 10^{32}$ years [2] and $\tau(p \to K^+ \bar{\nu}) > 5.9 \times 10^{33}$ years [3].

The partial decay width for such decay process can be written as:

$$\Gamma(p \to M + \bar{l}) = \frac{m_p}{32\pi} \left[1 - \left(\frac{m_M}{m_p}\right)^2 \right]^2 A_L^2 \left| \sum_n A_{Sn} \mathcal{WC}_n \mathcal{F}_0^n(p \to M) \right|^2.$$
(3.6)

Here, m_p , and m_M are the mass of the proton and Mesons respectively. \mathcal{WC}_n are the Wilson coefficients of the operators that give rise to that particular decay channel of the proton $(p \to M + \bar{l})$, A_{Sn} 's are the short-range enhancement factors computed in the form of Eqn. 3.5, and $\mathcal{F}_0^n = \langle M | \epsilon^{ijk} (q_i^{\mathrm{T}} C P_n q'_j) P_L q''_k | p \rangle \equiv \langle M | (qq')_n q''_L | p \rangle$ are the form factors determined by chiral perturbation theory (passively)[127–129] and(or) directly using the lattice QCD results [130–132]. Here, q, q' and q'' are the light quark (u, d, s) which are integral part of the dimension-6 proton decay operators. Here, C is the charge conjugation operator, and P_n (n = L, R) is the chiral projection operator.

Now once every thing is taken care of, the lifetime or inverse of partial decay width computation for the "golden" channel $p \to e^+ \pi^0$ as [117]:

$$\tau_{p} = \left[\frac{m_{p}}{32\pi} \left(1 - \frac{m_{\pi^{0}}^{2}}{m_{p}^{2}}\right)^{2} A_{L}^{2} \frac{g_{U}^{4}}{4M_{X}^{4}} (1 + |V_{ud}|^{2})^{2} \times \left(A_{SR}^{2}|\langle\pi^{0}|(ud)_{R}u_{L}|p\rangle|^{2} + A_{SL}^{2}|\langle\pi^{0}|(ud)_{L}u_{L}|p\rangle|^{2}\right)\right]^{-1},$$
(3.7)

where, A_{SL} and A_{SR} are the short-range enhancement factors associated with the lefthanded $\mathcal{O}_L^{d=6}(e^C, d)$ and right-handed $\mathcal{O}_R^{d=6}(d^C, e)$ operators respectively, see Table 2. In our calculation we have used the following values of the matrix elements [132]:

$$\langle \pi^0 | (ud)_R u_L | p \rangle = -0.131, \quad \langle \pi^0 | (ud)_L u_L | p \rangle = 0.134.$$

4 Patterns of GUT breaking: RGEs, Matching and Topological defects

In this section, we discuss the spontaneous breaking of SO(10) and E(6) GUT groups to the SM through two intermediate scales. As mentioned in the earlier section, we have chosen the first intermediate group starting from GUT is of the form $SU(N)_L \otimes SU(N)_R$. The list of such breaking patterns are encapsulated in Figs. 1, and 2. For each such breaking we have computed the β -coefficients for the gauge coupling running up to two-loop level. We have also discussed the emergence of possible topological defects at different stages of symmetry breaking. In these figures, we have also mentioned the suitable choices of the scalar representations in detail. To evaluate the RGEs we need to incorporate suitable matching conditions at each symmetry breaking scale. The matching conditions when all the heavy degrees of freedom are degenerate with the breaking scales are given below for each scenario. This is equivalent to the case of no threshold correction. To include the effects of threshold correction we need to modify these conditions are specific to the breaking chain, and are given in the appendix.

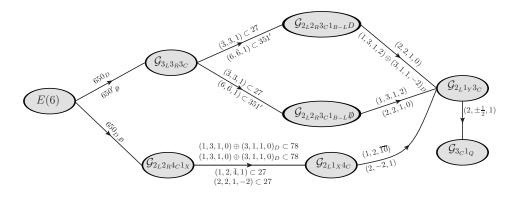


Figure 1: Two intermediate step breaking of E(6) to the Standard Model.

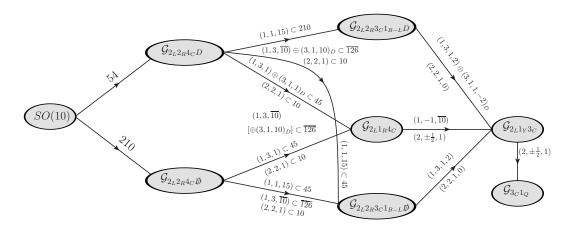


Figure 2: Two intermediate step breaking of SO(10) to the Standard Model.

 $\mathbf{I.} \ \mathbf{E(6)} \xrightarrow{\mathbf{M_{X}}} \mathcal{G}_{\mathbf{3_L}\mathbf{3_R}\mathbf{3_C}\mathbf{D}} \xrightarrow{\mathbf{M_{I}}} \mathcal{G}_{\mathbf{2_L}\mathbf{2_R}\mathbf{3_C}\mathbf{1_{LR}}\mathbf{D}} \xrightarrow{\mathbf{M_{II}}} \mathrm{SM}$

IA. β coefficients

$$\begin{split} M_{II} \text{ to } M_{I} \ : \ b_{2L} &= -\frac{7}{3}, \ b_{2R} = -\frac{7}{3}, \ b_{3C} = -7, \ b_{1LR} = 7; \quad b_{ij} = \begin{pmatrix} \frac{80}{3} & 3 & 12 & \frac{27}{2} \\ 3 & \frac{80}{3} & 12 & \frac{27}{2} \\ \frac{9}{2} & \frac{9}{2} & -26 & \frac{1}{2} \\ \frac{81}{2} & \frac{81}{2} & 4 & \frac{115}{2} \end{pmatrix} \\ M_{I} \text{ to } M_{X} \ : \ b_{3L} &= \frac{1}{2}, \ b_{3R} = \frac{1}{2}, \ b_{3C} = -5; \quad b_{ij} = \begin{pmatrix} 253 & 220 & 12 \\ 220 & 253 & 12 \\ 12 & 12 & 12 \end{pmatrix}. \end{split}$$

IB. Matching conditions

At M_I scale $SU(3)_{L,R}$ is broken to $SU(2)_{L,R} \otimes U(1)_{L,R}$, and at the same scale $U(1)_L \otimes U(1)_R$ is broken to $U(1)_{LR}$. Thus the matching conditions read as:

$$\frac{1}{\alpha_{2L}(M_I)} - \frac{1}{6\pi} = \frac{1}{\alpha_{3L}(M_I)} - \frac{1}{4\pi},$$

$$\frac{1}{\alpha_{2R}(M_I)} - \frac{1}{6\pi} = \frac{1}{\alpha_{3R}(M_I)} - \frac{1}{4\pi},$$

$$\frac{1}{\alpha_{1LR}(M_I)} = \frac{1}{2} \left(\frac{1}{\alpha_{3L}(M_I)} - \frac{1}{4\pi} \right) + \frac{1}{2} \left(\frac{1}{\alpha_{3R}(M_I)} - \frac{1}{4\pi} \right),$$
(4.1)

as $\alpha_{3L}(M_I) = \alpha_{1L}(M_I)$, and $\alpha_{3R}(M_I) = \alpha_{1R}(M_I)$. We would like to mention that $\alpha_{3L}(M_I) = \alpha_{3R}(M_I)$ which is ensured by the unbroken D-parity.

At M_{II} scale $SU(2)_R \otimes U(1)_{LR}$ is broken to $U(1)_Y$, and the matching condition reads as:

$$\frac{1}{\alpha_{1Y}(M_{II})} = \frac{3}{5} \left(\frac{1}{\alpha_{2R}(M_{II})} - \frac{1}{6\pi} \right) + \frac{2}{5} \left(\frac{1}{\alpha_{1LR}(M_{II})} \right).$$
(4.2)

Here, $\alpha_{2L}(M_{II}) = \alpha_{2R}(M_{II})$ as a signature of conserved D-parity.

IC. Topological defects

- $E(6) \xrightarrow{M_X} \mathcal{G}_{3_L 3_R 3_C D}$: Here, the non-trivial homotopy structure of the vacuum manifold is given by $\Pi_1(E(6)/\mathcal{G}_{3_L 3_R 3_C D}) = \Pi_0(\mathcal{G}_{3_L 3_R 3_C D}) = \Pi_0(D) = \mathbb{Z}_2$. Thus \mathbb{Z}_2 strings are formed during this symmetry breaking. It is important to note that $\Pi_1(E(6)/\mathcal{G}_{2_L 2_R 3_C 1_{LR} D}) = \mathbb{Z}_2$, which implies that the strings are stable up to M_{II} .
- $\mathcal{G}_{3_L 3_R 3_C} \xrightarrow{M_I} \mathcal{G}_{2_L 2_R 3_C 1_{LR}D}$: At this stage, stable cosmic strings are formed as we have $\Pi_2(\mathcal{G}_{3_L 3_R 3_C}/\mathcal{G}_{2_L 2_R 3_C 1_{LR}D}) = \Pi_1(\mathcal{G}_{2_L 2_R 3_C 1_{LR}D}) = \mathbb{Z}$. The charge of these strings changes from LR to Y in the process of subsequent breaking to the SM.
- $\mathcal{G}_{2_L 2_R 3_C 1_{B-L} D} \xrightarrow{M_{II}}$ SM: Here, *D*-parity is spontaneously broken leading to the formation of domain walls bounded by strings. No stable monopole and topological cosmic string are formed at this stage, though embedded strings will be generated.

II. E(6)
$$\xrightarrow{M_{X}} \mathcal{G}_{\mathbf{3}_{L}\mathbf{3}_{R}\mathbf{3}_{C}} \xrightarrow{M_{I}} \mathcal{G}_{\mathbf{2}_{L}\mathbf{2}_{R}\mathbf{3}_{C}\mathbf{1}_{LR}} \not \xrightarrow{M_{II}} SM$$

IIA. β coefficients

$$M_{II} \text{ to } M_{I} : b_{2L} = -3, \ b_{2R} = -\frac{7}{3}, \ b_{3C} = -7, \ b_{1LR} = \frac{11}{2}; \ b_{ij} = \begin{pmatrix} 8 & 3 & 12 & \frac{3}{2} \\ 3 & \frac{80}{3} & 12 & \frac{27}{2} \\ \frac{9}{2} & \frac{9}{2} & -26 & \frac{1}{2} \\ \frac{9}{2} & \frac{81}{2} & 4 & \frac{61}{2} \end{pmatrix}$$
$$M_{I} \text{ to } M_{X} : b_{3L} = \frac{1}{2}, \ b_{3R} = \frac{1}{2}, \ b_{3C} = -5; \ b_{ij} = \begin{pmatrix} 253 & 220 & 12 \\ 220 & 253 & 12 \\ 12 & 12 & 12 \end{pmatrix}.$$

IIB. Matching conditions

In this case, the breaking chain is very similar to the earlier one. Therefore, the matching conditions at M_I and M_{II} scales are same as in Eqns. 4.1, and 4.2 respectively. The only little departure occurs at the M_I scale since the D-parity is not conserved here. Thus we have $\alpha_{2L}(M_{II}) \neq \alpha_{2R}(M_{II})$ unlike the previous case.

IIB. Topological Defects

The formation of topological defects for this breaking scenario is very similar to the earlier case.

- $E(6) \xrightarrow{M_X} \mathcal{G}_{3_L 3_R 3_C}$: As $\pi_k(E(6)/\mathcal{G}_{3_L 3_R 3_C}) = \mathcal{I}$ for k = 0, 1, 2; no topological defect is created during this symmetry breaking.

 $\textbf{III. } \mathbf{E(6)} \xrightarrow{\mathbf{M_X}} \mathcal{G}_{\mathbf{2_L}\mathbf{2_R}\mathbf{4_C}\mathbf{1_X}\mathbf{D}} \xrightarrow{\mathbf{M_I}} \mathcal{G}_{\mathbf{2_L}\mathbf{1_X}\mathbf{4_C}} \xrightarrow{\mathbf{M_{II}}} \textbf{SM}$

In this case we have considered the flipped-SO(10) scenario.

IIIA. β coefficients

$$M_{II} \text{ to } M_{I} : b_{2L} = -\frac{13}{6}, \ b_{1X} = \frac{31}{6}, \ b_{4C} = -\frac{19}{2}; \ b_{ij} = \begin{pmatrix} \frac{217}{12} & \frac{4}{3} & \frac{45}{2} \\ 4 & \frac{35}{8} & \frac{175}{8} \\ \frac{9}{2} & \frac{35}{24} & -\frac{355}{8} \end{pmatrix}.$$
$$M_{I} \text{ to } M_{X} : b_{2L} = \frac{1}{3}, \ b_{2R} = \frac{1}{3}, \ b_{4C} = -8, \ b_{1X} = \frac{58}{9}; \ b_{ij} = \begin{pmatrix} \frac{359}{6} & \frac{15}{2} & \frac{75}{2} & \frac{5}{2} \\ \frac{15}{2} & \frac{359}{6} & \frac{75}{2} & \frac{5}{2} \\ \frac{15}{2} & \frac{15}{2} & \frac{75}{2} & \frac{5}{2} \\ \frac{15}{2} & \frac{15}{2} & \frac{75}{2} & \frac{5}{2} \\ \frac{15}{2} & \frac{15}{2} & \frac{15}{2} & \frac{75}{2} & \frac{5}{2} \\ \frac{15}{2} & \frac{15}{2} & \frac{55}{2} & \frac{91}{18} \end{pmatrix}.$$

IIIB. Matching conditions

At M_I , the $SU(2)_R$ group completely breaks. Also, the conservation of the D-parity gives $\alpha_{2L}(M_I) = \alpha_{2R}(M_I)$. At the scale M_{II} , $SU(4)_C$ is broken to $SU(3)_C \otimes U(1)_{B-L}$, and at the same scale $U(1)_{B-L} \otimes U(1)_X$ is spontaneously broken to $U(1)_Y$. Therefore the matching condition is given by,

$$\frac{1}{\alpha_{1Y}(M_{II})} = \frac{1}{10} \left(\frac{1}{\alpha_{4C}(M_{II})} - \frac{1}{3\pi} \right) + \frac{9}{10} \left(\frac{1}{\alpha_{1X}(M_{II})} \right).$$
(4.3)

IIIC. Topological Defects

• $E(6) \xrightarrow{M_X} \mathcal{G}_{2_L 2_R 4_C 1_X D}$: We can think of this breaking in terms of an underlying breaking pattern as E(6) is spontaneously broken to $\frac{Spin(4)\otimes Spin(6)}{\mathbb{Z}_2} \otimes U(1)_X \otimes D$, where $Spin(4) \cong SU(2)_L \otimes SU(2)_R$ and $Spin(6) \cong SU(4)$.

We find that $\Pi_2(E(6)/\mathcal{G}_{2_L 2_R 4_C 1_X D}) = \Pi_1(Spin(4) \otimes Spin(6)/\mathbb{Z}_2) \otimes \Pi_1(U(1)_X) = \Pi_0(\mathbb{Z}_2) \otimes \mathbb{Z} = \mathbb{Z}_2 \otimes \mathbb{Z}$. These imply the formation of topologically unstable \mathbb{Z}_2 -monopoles and stable monopoles whose charge changes from X to Y in latter stage. Further, $\Pi_1(E(6)/\mathcal{G}_{2_L 2_R 4_C 1_X D}) = \Pi_0(\mathcal{G}_{2_L 2_R 4_C 1_X D}) = \mathbb{Z}_2$, thus unstable \mathbb{Z}_2 cosmic string is also formed.

- $\mathcal{G}_{2_L 2_R 4_C 1_X D} \xrightarrow{M_I} \mathcal{G}_{2_L 1_X 4_C}$: At this stage domain walls bounded by the cosmic strings are generated.
- $\mathcal{G}_{2_L 1_X 4_C} \xrightarrow{M_{II}}$ SM: Here, the embedded strings are created.

 $\mathbf{IV.} \ \mathbf{E(6)} \xrightarrow{\mathbf{M_X}} \mathcal{G}_{\mathbf{2_L}\mathbf{2_R}\mathbf{4_C}\mathbf{1_X}} \not \xrightarrow{\mathbf{M_I}} \mathcal{G}_{\mathbf{2_L}\mathbf{1_X}\mathbf{4_C}} \xrightarrow{\mathbf{M_{II}}} \mathrm{SM}$

IVA. β coefficients

$$M_{II} \text{ to } M_{I} : b_{2L} = -\frac{13}{6}, \ b_{1X} = \frac{31}{6}, \ b_{4C} = -\frac{19}{2}; \ b_{ij} = \begin{pmatrix} \frac{217}{12} & \frac{4}{3} & \frac{45}{2} \\ 4 & \frac{35}{8} & \frac{175}{8} \\ \frac{9}{2} & \frac{35}{24} & -\frac{355}{8} \end{pmatrix}.$$
$$M_{I} \text{ to } M_{X} : b_{2L} = -1, \ b_{2R} = \frac{1}{3}, \ b_{4C} = -\frac{25}{3}, \ b_{1X} = \frac{19}{3}; \ b_{ij} = \begin{pmatrix} \frac{65}{2} & \frac{15}{2} & \frac{45}{2} & \frac{13}{6} \\ \frac{15}{2} & \frac{359}{6} & \frac{75}{2} & \frac{5}{2} \\ \frac{9}{2} & \frac{15}{2} & -\frac{41}{3} & \frac{5}{3} \\ \frac{13}{2} & \frac{15}{2} & 25 & 5 \end{pmatrix}.$$

IVB. Matching conditions

Here, the broken D-parity implies $\alpha_{2L}(M_I) \neq \alpha_{2R}(M_I)$. The $SU(2)_{2R}$ gauge group is completely broken at the scale M_I . The matching conditions at M_{II} are the same as the Eqn. 4.3.

IVC. Topological Defects

This breaking pattern is very similar to the earlier one apart from the absence of D-parity. Thus the generation of topological defects are very similar.

- $E(6) \xrightarrow{M_X} \mathcal{G}_{2_L 2_R 4_C 1_X} \mathbb{P}$: Here, unstable \mathbb{Z}_2 -monopoles are created, and stable monopoles with charge X are generated which changes to Y in the next stage of phase transition.
- $\mathcal{G}_{2_L 2_R 4_C 1_X} \not \longrightarrow \mathcal{G}_{2_L 1_X 4_C}$: No topological defect is formed during this phase transition since all the relevant homotopy groups are trivial for this vacuum manifold.
- $\mathcal{G}_{2_L 1_X 4_C} \xrightarrow{M_I}$ SM: At this stage, only embedded strings are formed.

$$\mathbf{V. \ SO(10)} \xrightarrow{\mathbf{M_X}} \mathcal{G}_{\mathbf{2_L}\mathbf{2_R}\mathbf{4_C}\mathbf{D}} \xrightarrow{\mathbf{M_I}} \mathcal{G}_{\mathbf{2_L}\mathbf{2_R}\mathbf{3_C}\mathbf{1_{B-L}}\mathbf{D}} \xrightarrow{\mathbf{M_{II}}} \mathrm{SM}$$

VA. β coefficients

$$M_{II} \text{ to } M_{I} : b_{2L} = -\frac{7}{3}, \ b_{2R} = -\frac{7}{3}, \ b_{3C} = -7, \ b_{1(B-L)} = 7; \ b_{ij} = \begin{pmatrix} \frac{80}{3} & 3 & 12 & \frac{27}{2} \\ 3 & \frac{80}{3} & 12 & \frac{27}{2} \\ \frac{9}{2} & \frac{9}{2} & -26 & \frac{1}{2} \\ \frac{81}{2} & \frac{81}{2} & 4 & \frac{115}{2} \end{pmatrix}.$$
$$M_{I} \text{ to } M_{X} : b_{2L} = \frac{11}{3}, \ b_{2R} = \frac{11}{3}, \ b_{4C} = -4; \ b_{ij} = \begin{pmatrix} \frac{584}{3} & 3 & \frac{765}{2} \\ 3 & \frac{584}{3} & \frac{765}{2} \\ \frac{153}{2} & \frac{153}{2} & \frac{661}{2} \end{pmatrix}.$$

VB. Matching conditions

At M_I scale, $SU(4)_C$ is spontaneously broken to $SU(3)_C \otimes U(1)_{B-L}$, and the matching conditions are given as,

$$\frac{1}{\alpha_{1(B-L)}(M_I)} = \frac{1}{\alpha_{4C}(M_I)} - \frac{1}{3\pi},$$

$$\frac{1}{\alpha_{3C}(M_I)} - \frac{1}{4\pi} = \frac{1}{\alpha_{4C}(M_I)} - \frac{1}{3\pi}.$$
 (4.4)

The matching condition at the scale M_{II} is dictated by,

$$\frac{1}{\alpha_{1Y}(M_{II})} = \frac{3}{5} \left(\frac{1}{\alpha_{2R}(M_{II})} - \frac{1}{6\pi} \right) + \frac{2}{5} \left(\frac{1}{\alpha_{1(B-L)}(M_{II})} \right).$$
(4.5)

D-parity remains conserved up to M_{II} giving $\alpha_{2L}(M_{II}) = \alpha_{2R}(M_{II})$.

VC. Topological Defects

Here, the GUT group is Spin(10), which is also the simply connected universal covering of SO(10). Spin(10) contains the maximal subgroup $\frac{Spin(4)\otimes Spin(6)}{\mathbb{Z}_2} \otimes D$, where $Spin(4) \cong SU(2) \otimes SU(2)$ and $Spin(6) \cong SU(4)$.

- $SO(10) \xrightarrow{M_X} \mathcal{G}_{2_L 2_R 4_C D}$: Here, $\Pi_2 \left(SO(10) / \mathcal{G}_{2_L 2_R 4_C D} \right) = \Pi_1 \left(\frac{Spin(4) \otimes Spin(6)}{\mathbb{Z}_2} \otimes D \right) = \Pi_0(\mathbb{Z}_2) = \mathbb{Z}_2$ [98, 105]. These imply that \mathbb{Z}_2 -monopoles are but they are unstable. Again $\Pi_0(\mathcal{G}_{2_L 2_R 4_C D}) = \Pi_0(D) = \mathbb{Z}_2$. Thus \mathbb{Z}_2 -strings are formed at the scale M_X which are stable till the next phase transition takes place at M_I scale where D-parity is spontaneously broken.
- $\mathcal{G}_{2_L 2_R 4_C D} \xrightarrow{M_I} \mathcal{G}_{2_L 2_R 3_C 1_{B-L} D}$: At this stage only non-trivial homotopy of the vacuum manifold is $\Pi_2(\mathcal{G}_{2_L 2_R 4_C D}/\mathcal{G}_{2_L 2_R 3_C 1_{B-L} D}) = \Pi_1(U(1)_{B-L}) = \mathbb{Z}$. Thus topologically stable monopoles are formed as we further have $\Pi_1(U(1)_Y) = \mathbb{Z}$. Their topological charge change from (B-L) to Y due to latter stage of symmetry breaking.

• $\mathcal{G}_{2_L 2_R 3_C 1_{B-L} D} \xrightarrow{M_{II}}$ SM: As the *D*-parity is spontaneously broken, and string-bounded domain walls are formed. There will be no topological cosmic string, but embedded strings are formed.

VIA. β coefficients

$$M_{II} \text{ to } M_{I} : b_{2L} = -3, \ b_{2R} = -\frac{7}{3}, \ b_{3C} = -7, \ b_{1(B-L)} = \frac{11}{2}; \ b_{ij} = \begin{pmatrix} 8 & 3 & 12 & \frac{3}{2} \\ 3 & \frac{80}{3} & 12 & \frac{27}{2} \\ \frac{9}{2} & \frac{9}{2} & -26 & \frac{1}{2} \\ \frac{9}{2} & \frac{81}{2} & 4 & \frac{61}{2} \end{pmatrix}.$$
$$M_{I} \text{ to } M_{X} : b_{2L} = \frac{11}{3}, \ b_{2R} = \frac{11}{3}, \ b_{4C} = -4; \ b_{ij} = \begin{pmatrix} \frac{584}{3} & 3 & \frac{765}{2} \\ 3 & \frac{584}{2} & \frac{765}{2} \\ \frac{153}{2} & \frac{153}{2} & \frac{661}{2} \end{pmatrix}.$$

VIB. Matching conditions

The matching conditions at the scales M_I and M_{II} are given by the Eqns. 4.4 and 4.5 respectively. Here D-parity is broken at M_I . Therefore, $\alpha_{2L}(M_I) = \alpha_{2R}(M_I)$, whereas, $\alpha_{2L}(M_{II}) \neq \alpha_{2R}(M_{II})$

VIC. Topological Defects

This breaking pattern is very similar to the earlier one apart from the breaking of D-parity at the first intermediate scale. Thus the formation of topological defects is very similar.

- $SO(10) \xrightarrow{M_X} \mathcal{G}_{2_L 2_R 4_C D}$: At this stage only \mathbb{Z}_2 -monopoles, and \mathbb{Z}_2 -strings are generated. Though both of them are topologically unstable.
- $\mathcal{G}_{2_L 2_R 3_C 1_{B-L}} \not p \xrightarrow{M_{II}}$ SM: At this stage only embedded cosmic strings are formed.

 $\textbf{VII. SO(10)} \xrightarrow{M_{\textbf{X}}} \mathcal{G}_{\textbf{2}_{\textbf{L}}\textbf{2}_{\textbf{R}}\textbf{4}_{\textbf{C}}\textbf{D}} \xrightarrow{M_{\textbf{I}}} \mathcal{G}_{\textbf{2}_{\textbf{L}}\textbf{1}_{\textbf{R}}\textbf{4}_{\textbf{C}}} \xrightarrow{M_{\textbf{II}}} \text{SM}$

VIIA. β coefficients

$$M_{II} \text{ to } M_{I} : b_{2L} = -3, \ b_{1R} = \frac{23}{3}, \ b_{4C} = -\frac{29}{3}; \ b_{ij} = \begin{pmatrix} 8 & 1 & \frac{45}{2} \\ 3 & 44 & \frac{405}{2} \\ \frac{9}{2} & \frac{27}{2} & -\frac{101}{6} \end{pmatrix}.$$
$$M_{I} \text{ to } M_{X} : b_{2L} = 4, \ b_{2R} = 4, \ b_{4C} = -\frac{14}{3}; \ b_{ij} = \begin{pmatrix} 204 & 3 & \frac{765}{2} \\ 3 & 204 & \frac{765}{2} \\ \frac{153}{2} & \frac{153}{2} & \frac{153}{2} & \frac{1759}{6} \end{pmatrix}.$$

VIIB. Matching conditions

The $SU(2)_R$ gauge group is spontaneously broken to $U(1)_R$ at the scale M_I with the matching condition :

$$\frac{1}{\alpha_{1R}(M_I)} = \frac{1}{\alpha_{2R}(M_I)} - \frac{1}{6\pi}.$$
(4.6)

Also, we have $\alpha_{2L}(M_I) = \alpha_{2R}(M_I)$ as a result of D-parity conservation. At M_{II} , $SU(4)_C$ is broken to $SU(3)_C \otimes U(1)_{B-L}$, and at the same scale, $U(1)_{B-L} \otimes U(1)_R$ is spontaneously broken to $U(1)_Y$. Thus the matching condition at M_{II} is stated as

$$\frac{1}{\alpha_{1Y}(M_{II})} = \frac{3}{5} \left(\frac{1}{\alpha_{1R}(M_{II})} \right) + \frac{2}{5} \left(\frac{1}{\alpha_{4C}(M_{II})} - \frac{1}{3\pi} \right).$$
(4.7)

VIIC. Topological Defects

The first stage of this breaking chain is exactly same as the earlier and thus true for the formation of topological defects as well.

- $SO(10) \xrightarrow{M_X} \mathcal{G}_{2_L 2_R 4_C D}$: Here, only topologically unstable \mathbb{Z}_2 -monopoles and \mathbb{Z}_2 -strings are formed.
- $\mathcal{G}_{2_L 2_R 4_C D} \xrightarrow{M_I} \mathcal{G}_{2_L 1_R 4_C}$: At this stage, the walls bounded by strings, and stable monopoles are formed. The topological charge of the monopoles changes from R to Y at the subsequent stage of symmetry breaking.
- $\mathcal{G}_{2_L 1_R 4_C} \xrightarrow{M_{II}}$ SM: Only embedded strings are formed.

$$\mathbf{VIII.} \ \mathbf{SO(10)} \xrightarrow{\mathbf{M}_{\mathbf{X}}} \mathcal{G}_{\mathbf{2_L}\mathbf{2_R}\mathbf{4_C}} \not \!\!\!\! \stackrel{\mathbf{M}_{\mathbf{I}}}{\longrightarrow} \mathcal{G}_{\mathbf{2_L}\mathbf{2_R}\mathbf{3_C}\mathbf{1_{B-L}}} \not \!\!\! \stackrel{\mathbf{M}_{\mathbf{II}}}{\longrightarrow} \mathbf{SM}$$

VIIIA. β coefficients

$$M_{II} \text{ to } M_{I} : b_{2L} = -3, \ b_{2R} = -\frac{7}{3}, \ b_{3C} = -7, \ b_{1(B-L)} = \frac{11}{2}; \ b_{ij} = \begin{pmatrix} 8 & 3 & 12 & \frac{3}{2} \\ 3 & \frac{80}{3} & 12 & \frac{27}{2} \\ \frac{9}{2} & \frac{9}{2} & -26 & \frac{1}{2} \\ \frac{9}{2} & \frac{81}{2} & 4 & \frac{61}{2} \end{pmatrix}.$$
$$M_{I} \text{ to } M_{X} : b_{2L} = -3, \ b_{2R} = \frac{11}{3}, \ b_{4C} = -7; \ b_{ij} = \begin{pmatrix} 8 & 3 & \frac{45}{2} \\ 3 & \frac{584}{3} & \frac{765}{2} \\ \frac{9}{2} & \frac{153}{2} & \frac{289}{2} \end{pmatrix}.$$

VIIIB. Matching conditions

Again the matching conditions are given by the Eqns. 4.4 and 4.5. D-parity is broken at the scale M_X . Thus, $\alpha_{2L}(M_{II}) \neq \alpha_{2R}(M_{II})$.

VIIIC. Topological Defects

Here, the D-parity is broken at the GUT scale itself. Thus there will not be any domain wall due to the spontaneous breaking of D-parity in the latter stage, unlike the previous cases.

- $\mathcal{G}_{2_L 2_R 4_C} \not p \xrightarrow{M_I} \mathcal{G}_{2_L 2_R 3_C 1_{B-L}}$: At this stage, the topologically stable monopoles are formed whose topological charge changes from (B-L) to Y in the subsequent phase transition.
- $\mathcal{G}_{2_L 2_R 3_C 1_{B-L}} \not p \xrightarrow{M_{II}}$ SM: Here, only embedded cosmic strings are formed.

 $\mathbf{IX. SO(10)} \xrightarrow{\mathbf{M_X}} \mathcal{G}_{\mathbf{2_L 2_R 4_C}} \not \xrightarrow{\mathbf{M_I}} \mathcal{G}_{\mathbf{2_L 1_R 4_C}} \xrightarrow{\mathbf{M_{II}}} \mathrm{SM}$

IXA. β coefficients

Here are the β -coefficients :

$$M_{II} \text{ to } M_{I} : b_{2L} = -3, \ b_{1R} = \frac{23}{3}, \ b_{4C} = -\frac{29}{3}; \ b_{ij} = \begin{pmatrix} 8 & 1 & \frac{45}{2} \\ 3 & 44 & \frac{405}{2} \\ \frac{9}{2} & \frac{27}{2} & \frac{-101}{6} \end{pmatrix}.$$
$$M_{I} \text{ to } M_{X} : b_{2L} = -3, \ b_{2R} = 4, \ b_{4C} = -\frac{23}{3}; \ b_{ij} = \begin{pmatrix} 8 & 3 & \frac{45}{2} \\ 3 & 204 & \frac{765}{2} \\ \frac{9}{2} & \frac{153}{2} & \frac{643}{6} \end{pmatrix}.$$

IXB. Matching conditions

And, the matching conditions are same as the Eqns. 4.6 and 4.7. Here, D-parity is broken at the scale M_X resulting $\alpha_{2L}(M_I) \neq \alpha_{2R}(M_I)$.

IXC. Topological Defects

- $\mathcal{G}_{2_L 1_R 4_C} \xrightarrow{M_{II}}$ SM: Here, only embedded cosmic strings are generated.

Table 3: Here, we have summarised the possible emergence of the topological defects at the different stages of symmetry breaking starting from unified groups to the SM one.

$CUT \rightarrow C \rightarrow C \rightarrow CM$	Тор	ological defects		
$\mathrm{GUT} \to \mathcal{G}_\mathrm{I} \to \mathcal{G}_\mathrm{II} \to \mathrm{SM}$	$\mathrm{GUT}\to\mathcal{G}_{\mathrm{I}}$	$\mathcal{G}_I ightarrow \mathcal{G}_{II}$	$\mathcal{G}_{II} \to \mathrm{SM}$	
$E(6) \to \mathcal{G}_{3_L 3_R 3_C D} \to \\ \mathcal{G}_{2_L 2_R 3_C 1_{LR} D} \to \mathrm{SM}$	Unstable \mathbb{Z}_2 -strings	Stable monopoles	Domain walls + embedded strings	
$ \begin{array}{c} E(6) \rightarrow \mathcal{G}_{3_L 3_R 3_C} \rightarrow \\ \mathcal{G}_{2_L 2_R 3_C 1_{LR}} \not p \rightarrow \mathrm{SM} \end{array} $	No defects	Stable monopoles	Embedded strings	
$E(6) \to \mathcal{G}_{2_L 2_R 4_C 1_X D} \to \\ \mathcal{G}_{2_L 1_X 4_C} \to \mathrm{SM}$	\pm stable monopoles \pm Domain walls		Embedded strings	
$ \begin{array}{c} E(6) \to \mathcal{G}_{2_L 2_R 4_C 1_X \not\!$	Stable monopoles $+$ unstable \mathbb{Z}_2 -monopoles	No defects	Embedded strings	
$SO(10) \to \mathcal{G}_{2_L 2_R 4_C D} \to \mathcal{G}_{2_L 2_R 3_C 1_{B-L} D} \to SM$	\mathbb{Z}_2 -strings (stable upto M_{II}) + unstable \mathbb{Z}_2 -monopoles	Stable monopoles	Domain walls + embedded strings	
$SO(10) \to \mathcal{G}_{2_L 2_R 4_C D} \to \mathcal{G}_{2_L 2_R 3_C 1_{B-L} \not\!\!\!D} \to SM$	Unstable \mathbb{Z}_2 -strings + unstable \mathbb{Z}_2 -monopoles	Domain walls + stable monopoles	Embedded strings	
$ \begin{array}{c} SO(10) \rightarrow \mathcal{G}_{2_L 2_R 4_C} \not \!$	Unstable \mathbb{Z}_2 -monopoles	Stable monopoles	Embedded strings	
$SO(10) \to \mathcal{G}_{2_L 2_R 4_C D} \to \mathcal{G}_{2_L 1_R 4_C} \to SM$	Unstable \mathbb{Z}_2 -strings + unstable \mathbb{Z}_2 -monopoles	Domain walls + stable monopoles	Embedded strings	
$SO(10) \to \mathcal{G}_{2_L 2_R 4_C} \not \to \to \mathcal{G}_{2_L 1_R 4_C} \to \mathrm{SM}$	Unstable \mathbb{Z}_2 -monopoles	Stable monopoles	Embedded strings	

5 Results

5.1 Test for Unification with and without threshold corrections

Our aim of this analysis is to find out the unification solutions in terms of unified coupling (g_U) , intermediate scale(s) $(M_{I/II})$, and unification scale (M_X) and the solution space is compatible with the low energy data, given in Table 4. To do so we have constructed a χ^2 -function as:

$$\chi^2 = \sum_{i=1}^3 \frac{\left(g_i^2 - g_{i,exp}^2\right)^2}{\sigma^2(g_{i,exp}^2)},\tag{5.1}$$

and we minimize this function to find the solution. Here, g_i 's denote the SM gauge couplings at the electroweak scale M_Z and can be recast in terms of the unification solutions using the renormalization group equations. The $g_{i,exp}$'s are their experimental values at M_Z scale with uncertainties $\sigma(g_{i,exp})$ which can be derived from the low energy parameters tabulated in Table 4.

Z-boson mass, M_Z	$91.1876(21) { m ~GeV}$
Strong coupling constant, α_S	0.1185(6)
Fermi coupling constant, G_F	$1.1663787(6) \times 10^{-5} \text{ GeV}^{-2}$
Weinberg angle, $\sin^2 \theta_W$	0.23126(5)

Table 4: The low energy parameters at the electroweak scale. Unification solutions are compatible with these values.

In presence of one intermediate scale, we have noted solutions in terms of intermediate scale (M_I) , unification scale (M_X) and proton decay lifetime (τ_p) , see Table 5, using twoloop RGEs and minimising the χ^2 function. In case of two intermediate scales, similar solution space is found. But, here, due to the presence of an extra intermediate scale, the D.O.F. increases and that allows a range of solutions, unlike the one intermediate case. Here, we have considered three different choices to incorporate the threshold corrections: (i) no threshold correction (R = 1), (ii) short range variation $(R \in [1/2 : 2])$, and (iii) long range variation $(R \in [1/10 : 10])$.

5.2 One intermediate scale and the proton lifetime: present status

In this section, we have considered all possible one step breaking chain, as in Ref. [7] from SO(10) and E(6) having a left-right symmetric gauge group $(SU(N)_L \otimes SU(N)_R)$ at the intermediate stage.

We have computed the proton decay lifetime for different scenarios: (i) no threshold correction (R=1), (ii) non-zero threshold correction featured through the variation of R in two different ranges. Performing two-loop RGEs, we have found out unification solutions for all one step breaking chain. We have explained how the inclusion of threshold correction affects the unification solutions. The question that we want to address is whether the

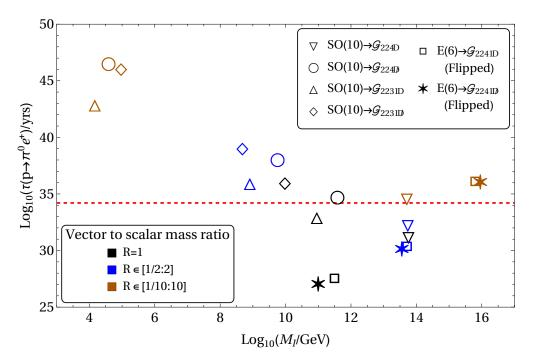


Figure 3: GUT prediction for proton lifetime in presence of one intermediate scale.

threshold corrections could be the saviour for this kind of theory which are ruled by proton decay lifetime constraints?

To answer this query, we need to understand the the Fig. 3. In this plot the red dotted line signifies the experimentally allowed minimum value of proton decay lifetime. Any solution below that is ruled out. The solutions correspond to R = 1, i.e., no threshold corrections are all ruled out apart from the breaking chains $SO(10) \rightarrow \mathcal{G}_{224}$ and $SO(10) \rightarrow \mathcal{G}_{2231}$. Then we have varied R within [1/2:2] and [1/10:10] to estimate the impact of threshold correction. It is evident from Fig. 3, that inclusion of these corrections certainly push the proton decay lifetime prediction for each model to the higher values. Thus to save these models from this constraint, these corrections may play crucial and important role. It is interesting to note that these corrections also affect the intermediate scales, they are even brought down to much low scale in some cases. The amount of threshold corrections depends on the range of R.

We have summarised the unification solutions for each breaking chain in terms of intermediate scale M_I , unification scale M_X , and computed the proton decay lifetime for three different choices of R in Table 5. We have noted the models that pass the proton decay lifetime constraint ($\tau_p \geq 1.6 \times 10^{34}$ yrs), and their predictions are mentioned in boldface. This clearly shows the impact and importance of the threshold corrections.

Breaking chain	Observables	R	$=\frac{M_i}{M_X}, i=S,$,F
Dreaking chain	Observables	1	[1/2:2]	[1/10:10]
	$\log_{10}(M_I/{\rm GeV})$	11.6	9.8	4.6
$SO(10) \to \mathcal{G}_{2_L 2_R 4_C} \not\!$	$\log_{10}(M_X/{\rm GeV})$	15.7	16.6	18.7
	$ au_p ext{ (yrs)}$	$5.5 imes10^{34}$	$1.1 imes10^{38}$	$3.4 imes10^{46}$
	$\log_{10}(M_I/{\rm GeV})$	13.8	13.7	13.7
$SO(10) \to \mathcal{G}_{2_L 2_R 4_C D} \to SM$	$\log_{10}(M_X/{\rm GeV})$	14.8	15.1	15.7
	$\tau_p \; (\mathrm{yrs})$	1.6×10^{31}	1.7×10^{32}	$4.0 imes10^{34}$
	$\log_{10}(M_I/{\rm GeV})$	10.0	8.7	5.0
$SO(10) \to \mathcal{G}_{2_L 2_R 3_C 1_{B-L} \not\!$	$\log_{10}(M_X/\text{GeV})$	16.0	16.8	18.6
	$ au_p ext{ (yrs)}$	$1.0 imes10^{36}$	$1.1 imes10^{39}$	$1.2 imes10^{46}$
	$\log_{10}(M_I/{\rm GeV})$	11.0	8.9	4.2
$SO(10) \rightarrow \mathcal{G}_{2_L 2_R 3_C 1_{B-L} D} \rightarrow SM$	$\log_{10}(M_X/{\rm GeV})$	15.3	16.0	17.8
	$ au_p ext{ (yrs)}$	9.4×10^{32}	$9.4 imes10^{35}$	$8.1 imes10^{42}$
	$\log_{10}(M_I/{\rm GeV})$	11.0	13.6	15.9
$E(6) \to \mathcal{G}_{2_L 2_R 4_C 1_X \not\!$	$\log_{10}(M_X/{\rm GeV})$	13.7	14.5	16.0
	$\tau_p \; (\mathrm{yrs})$	9.4×10^{26}	1.3×10^{30}	$1.0 imes10^{36}$
	$\log_{10}(M_I/{\rm GeV})$	11.5	13.7	15.8
$E(6) \to \mathcal{G}_{2_L 2_R 4_C 1_X D} \to SM$	$\log_{10}(M_X/{\rm GeV})$	13.9	14.6	16.0
	$ au_p ext{ (yrs)}$	2.8×10^{27}	$1.9 imes 10^{30}$	$9.7 imes10^{35}$

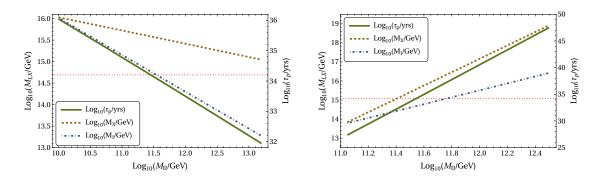
Table 5: $\log_{10}(M_X/\text{GeV})$ and $\log_{10}(M_I/\text{GeV})$, and proton decay lifetime τ_p (in yrs) are computed for the different one step GUT breaking scenarios. Here, R=1 implies the absence of threshold correction. The non-zero threshold corrections are incorporated for two different choices: R varied between [1/2:2], and [1/10:10]. The proton decay predictions which satisfy $\tau_p \geq 1.6 \times 10^{34}$ yrs constraint are boldfaced.

5.3 Two intermediate scales and the proton lifetime

In this section, we have performed a similar analysis, as the earlier section, but for two intermediate symmetry groups. As proton decay lifetime is one of the deciding factors to rule in or out GUT models, we have discussed, first, the models which are compatible with this constraint.

Here, we have shown the unification solutions in terms of two intermediate scales (M_I, M_{II}) , unification scale (M_X) and computed the proton decay lifetime (τ_p) . It is evident from the plots that for each breaking chain the part of the solutions are satisfying the τ_p -constraint and thus are allowed till date. But some solutions are already ruled out. Compared to the one intermediate scale, here we have more freedom due to the presence of one more intermediate symmetry group. Thus we have found a range of scales for the intermediate symmetries consistent with the unification picture, unlike the one intermediate case. In the context of SO(10), the related analysis can be found in [88, 96].

In this section in each plot, unification (M_X) , and the first (M_I) intermediate scales



(a) $E(6) \rightarrow \mathcal{G}_{3_L 3_R 3_C} \rightarrow \mathcal{G}_{2_L 2_R 3_C 1_{B-L}} \not D \rightarrow SM$

(b) $E(6) \rightarrow \mathcal{G}_{2_L 2_R 4_C 1_X D} \rightarrow \mathcal{G}_{2_L 1_X 4_C} \rightarrow SM$

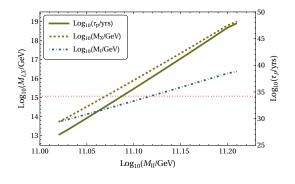


Figure 4: Proton lifetime with unification solutions for two intermediate step breaking of E(6) to the SM. The horizontal dotted red line corresponds to the proton lifetime constraint from Super-Kamiokande collaboration, below which solutions are ruled out.

starting from the unification side are depicted by the brown-dashed and blue-dot-dashed lines (see the Y_1 -axis labelling) as a function of second intermediate scale (M_{II}) (see Xaxis). The proton decay lifetime (τ_p) for each model is shown by the green-solid line (see the Y_2 -axis labelling). The horizontal red-dotted line represent the experimental limit on proton lifetime, i.e., $\tau_p \geq 1.6 \times 10^{34}$ years.

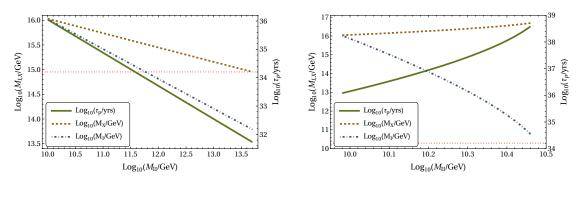


Figure 5: Proton lifetime prediction in case of two intermediate step breaking of SO(10). The horizontal dotted red line corresponds to the lower limit bound of the proton lifetime from Super-Kamiokande collaboration.

 $10^{11.1} \,\text{GeV} < M_{II} < 10^{11.2} \,\text{GeV}$ respectively.

In Fig. 5, we have discussed the unification and proton decay for three different breaking chains: (a) $SO(10) \rightarrow \mathcal{G}_{2_L 2_R 4_C D} \rightarrow \mathcal{G}_{2_L 2_R 3_C 1_{B-L} \not{D}} \rightarrow SM$, and (b) $SO(10) \rightarrow \mathcal{G}_{2_L 2_R 4_C \not{D}} \rightarrow \mathcal{G}_{2_L 2_R 3_C 1_{B-L} \not{D}} \rightarrow SM$. Here, we have set R = 1, i.e., no threshold correction has been incorporated. We have noted that for breaking chain shown in Fig. 5(a), and 5(b) the unification solutions compatible with $\tau_p > 1.6 \times 10^{34}$ years are for $10^{10.0} \text{ GeV} < M_{II} < 10^{11.6} \text{ GeV}$, and $10^{10.0} \text{ GeV} < M_{II} < 10^{10.5} \text{ GeV}$ respectively.

This implies that even in the absence of threshold corrections we have unification solutions for these models compatible with the limit on τ_p . Thus we have not discussed the impact of threshold correction within these frameworks.

Now we have shifted our focus to other two intermediate breaking patterns where all most all of the unification solutions are ruled out but he proton decay lifetime constraint. Our aim is to check whether the incorporation of threshold corrections can have enough contribution to the unification program to revive some of the ruled out models. More precisely whether we can find a range of unification solutions compatible with the limit on τ_p .

In Fig. 6, we have considered the breaking chain: $E(6) \rightarrow \mathcal{G}_{3_L 3_R 3_C D} \rightarrow \mathcal{G}_{2_L 2_R 3_C 1_{B-L} D} \rightarrow$ SM. The plot in Fig. 6(a) shows the solution space for R = 1, i.e., in absence of threshold correction, and it is quite clear that all the solution space is below the τ_p limit and thus ruled out. Now in Fig. 6(b) we have noted the solution space when the minimal threshold correction (as R is varied in range of [1/2:2]) is incorporated. This clearly shows that now we have τ_p compatible unification solution for $10^{8.6} \text{ GeV} < M_{II} < 10^{13.2} \text{ GeV}$.

In Fig. 7, the following breaking chain: $SO(10) \rightarrow \mathcal{G}_{2_L 2_R 4_C D} \rightarrow \mathcal{G}_{2_L 2_R 3_C 1_{B-L} D} \rightarrow SM$ is considered. The plot in Fig. 7(a) shows the solution space for R = 1, i.e., in absence of threshold correction, and it is quite clear that all the solution space is below the τ_p limit

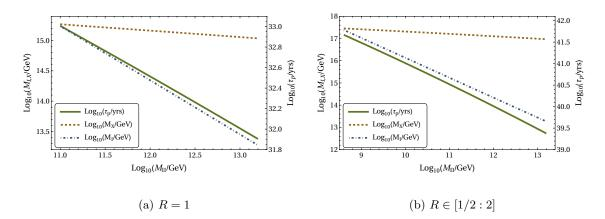


Figure 6: Proton lifetime prediction in case following breaking chain: $E(6) \rightarrow \mathcal{G}_{3_L 3_R 3_C D} \rightarrow \mathcal{G}_{2_L 2_R 3_C 1_{B-L} D} \rightarrow SM$. The proton lifetime constraint ($\geq 1.6 \times 10^{34}$ yrs) rules out the entire range of unification solutions in the absence of threshold correction (R = 1). But once the threshold correction is incorporated and R is being varied between [1/2 : 2], a range of unification solutions are found.

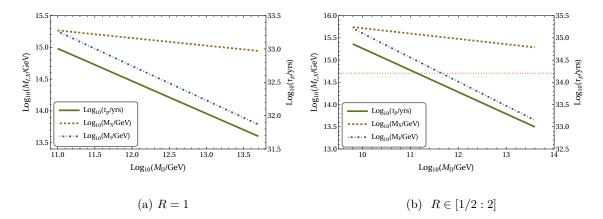


Figure 7: Proton lifetime prediction in case following breaking chain: $SO(10) \rightarrow \mathcal{G}_{2_L 2_R 4_C D} \rightarrow \mathcal{G}_{2_L 2_R 3_C 1_{B-L} D} \rightarrow SM$. The proton lifetime constraint ($\geq 1.6 \times 10^{34}$ yrs) rules out the entire range of unification solutions in the absence of threshold correction (R = 1). But once the threshold correction is incorporated and R is being varied between [1/2:2], we have noted an improvement in the unification solution. This correction allows a partial range of unification solutions and revive this breaking pattern.

and thus ruled out. Now in Fig. 7(b) we have noted the solution space when the maximal threshold correction (as R is varied in range of [1/2:2]) is incorporated. This clearly shows that now we have τ_p compatible unification solution for $10^{9.8} \text{ GeV} < M_{II} < 10^{11.1} \text{ GeV}$.

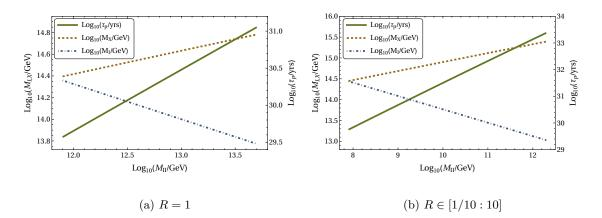


Figure 8: Proton lifetime prediction in case following breaking chain: $SO(10) \rightarrow \mathcal{G}_{2_L 2_R 4_C D} \rightarrow \mathcal{G}_{2_L 1_R 4_C} \rightarrow SM$. The proton lifetime constraint ($\geq 1.6 \times 10^{34}$ yrs) rules out the entire range of unification solutions in the absence of threshold correction (R = 1). Here, unlike the earlier cases where the threshold corrections are the saviour for the ruled out scenarios, fail to serve the similar purpose. Even after the incorporation of threshold correction solutions are disallowed by the proton decay constraint.

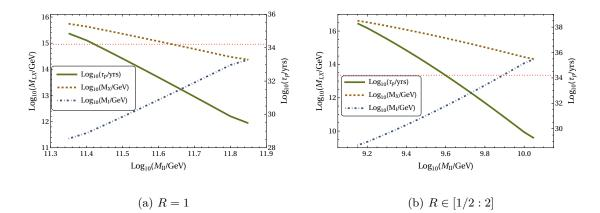


Figure 9: Proton lifetime prediction in case following breaking chain: $SO(10) \rightarrow \mathcal{G}_{2_L 2_R 4_C} \not \rightarrow \mathcal{G}_{2_L 1_R 4_C} \rightarrow SM$. The proton lifetime constraint ($\geq 1.6 \times 10^{34}$ yrs) allows a very small range of unification solutions in the absence of threshold correction (R = 1). But once the threshold correction is incorporated and R is being varied between [1/2:2], we have noted an improvement in the unification solution. It is clearly evident that the threshold correction allow more proton lifetime compatible unification solutions.

In Fig. 8, we have considered the breaking chain: $SO(10) \rightarrow \mathcal{G}_{2_L 2_R 4_C D} \rightarrow \mathcal{G}_{2_L 1_R 4_C} \rightarrow$ SM. The plot in Fig. 8(a) shows the solution space for R = 1, i.e., in absence of threshold correction, and it is quite clear that all the solution space is below the τ_p limit and thus ruled out. Now in Fig. 8(b) we have noted the unlike the other cases even after inclusion of maximal threshold correction (as R is varied in a range of [1/10:10]) solution space is improved but still ruled out. Thus this model cannot be saved by this amount of threshold correction.

In Fig. 9, we have considered the breaking chain: $SO(10) \rightarrow \mathcal{G}_{2_L 2_R 4_C} \not \rightarrow \mathcal{G}_{2_L 1_R 4_C} \rightarrow SM$. The plot in Fig. 9(a) shows the solution space for R = 1, i.e., in absence of threshold correction, and it is quite clear that most of the solution space is below the τ_p limit and thus ruled out. Only allowed regime is $10^{11.35} \text{ GeV} < M_{II} < 10^{11.42} \text{ GeV}$. Now in Fig. 9(b) we have noted the solution space when the minimal threshold correction (as R is varied in range of [1/2:2]) is incorporated. This clearly shows that now we have τ_p compatible unification solution for $10^{9.2} \text{ GeV} < M_{II} < 10^{9.6} \text{ GeV}$.

6 Summary and Conclusion

In this paper, we have analysed the unification scenario for non-supersymmetric SO(10)and E(6) GUT groups which are broken spontaneously to the Standard Model through one and two intermediate symmetries. We have focussed on those breaking chain where the GUT groups are broken in the form of $SU(N)_L \otimes SU(N)_R \otimes \mathcal{G}$, where \mathcal{G} is a single or product group. For each two-step breaking chain we have catalogued all possible topological defects which can emerge during the process of spontaneous symmetry breaking at different scales.

We have computed the two-loop beta coefficients for two intermediate scale scenarios, and performed a goodness of fit test to find out the unification solutions in terms of the unification (M_X) , intermediate (M_I, M_{II}) scales and also unified coupling. For each such case, we have estimated the proton decay lifetime by constructing the dimension-6 proton decay operators and considering their running. We have also computed the anomalous dimension matrix for each such case to perform RGEs of the proton decay operators. In the absence of any threshold correction, we have noted that the unification solutions in the case of non-supersymmetric GUTs in presence of one (see Ref. [7]), and two intermediate scales are mostly incompatible with the bound from proton decay lifetime. However, by including threshold corrections, we have found that many of these models can be revived. In particular, for the models which are incompatible with bound on τ_p , we have estimated the minimal requirement of threshold correction such that these models can be revived, in terms of the ratio (R) of the heavy scalar and fermion fields to the superheavy gauge bosons, assumed degenerate with the symmetry breaking scale. Choosing two different sets of $R \in [1/2:2]$, and [1/10:10], we have noticed that most of the scenarios can be made safe from the proton lifetime bound apart from $SO(10) \to \mathcal{G}_{2_L 2_R 4_C D} \to \mathcal{G}_{2_L 1_R 4_C} \to SM$. Here, the improved solution space is still not compatible with the τ_p constraint.

In conclusion, although most of the non-supersymmetric GUT scenarios with one, and two intermediate scales are not compatible with the proton decay lifetime in absence of threshold correction, many of these cases become viable once threshold corrections are correctly taken into account in a consistent way. We conclude that threshold corrections are a saviour for many non-SUSY GUTs.

Acknowledgements

J.C., and R.M. are supported by the Department of Science and Technology, Government of India, under the Grant IFA12-PH-34 (INSPIRE Faculty Award); and the Science and Engineering Research Board, Government of India, under the agreement SERB/PHY/2016348 (Early Career Research Award). R.M. acknowledges the useful discussions with Triparno Bandyopadhyay, Sunando Kumar Patra, and Tripurari Srivastava. S.F.K. acknowledges the STFC Consolidated Grant ST/L000296/1 and the European Union's Horizon 2020 Research and Innovation programme under Marie Skłodowska-Curie grant agreements Elusives ITN No. 674896 and InvisiblesPlus RISE No. 690575.

APPENDIX

A Algorithm to calculate the one loop anomalous dimensions

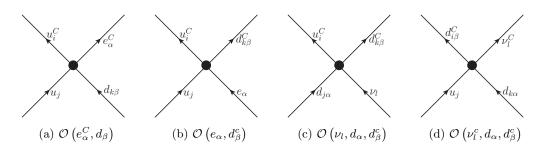


Figure 10: Proton decay operators at tree level

The dimension-6 effective operators that induce proton decay are listed in Fig. 10. These effective operators are accompanied by the relevant Wilson coefficients at low scale. But to compute the prediction for proton decay for an unified scenario we need to incorporate the renormalisation group evolutions of these Wilson coefficients. This can be done by considering quantum corrections of these operators (vertex corrections and the self-energy corrections) leading to computation of anomalous dimension matrix (γ_{ij} in Eqn. 3.5) for these set of operators. To simplify the computation without loosing out any generalisation we have set external momenta and masses to be zero. The necessary vertex corrections are given in Fig. 12. There are two different types of vertices occur here, see Fig. 11.

The self-energy correction is captured in $C_2(R)$ when the fields are in *R*-dimensional representation of SU(N). The vertex correction is encapsulated in a combined factor due to: [(Dirac algebra) \otimes (color algebra)].

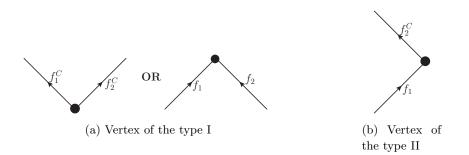


Figure 11: Two types of vertices appearing in the operators.

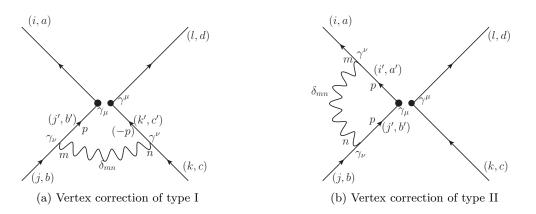


Figure 12: Generic vertex corrections to the operators. The two indices within the parentheses indicate the representation index and the Dirac index respectively of each fermion. m and n are the group indices.

The Dirac algebra factor is independent of the gauge symmetry. To compute this factor for the type-I vertex (see Fig. 12a) we can write

$$d_{I}(\bar{f}_{1L}^{c}\gamma_{\mu}f_{2L})(\bar{f}_{4L}^{c}\gamma^{\mu}f_{3L}) = (\bar{f}_{1L}^{c}\gamma_{\mu}\not\!\!\!/\gamma_{\nu}f_{2L})\frac{1}{p^{2}}(\bar{f}_{4L}^{c}\gamma^{\mu}(-\not\!\!\!/p)\gamma^{\nu}f_{3L})$$
$$= (-4)(\bar{f}_{1L}^{c}\gamma_{\mu}f_{2L})(\bar{f}_{4L}^{c}\gamma^{\mu}f_{3L}) .$$
(A.1)

Thus the Dirac algebra factor for the type-I vertex is $d_I = -4$. Similarly, in the case of type-II vertex, we have $d_{II} = 1$.

Now we will concentrate in the color factor computation part. For a given gauge group SU(N), we have noted the color factors are $\left(-\frac{N+1}{2N}\right)$, and $\left(\frac{N+1}{2N}\right)$ for the type-I, and type-II vertices.

For example in presence of SU(N) gauge theory, with n_I and n_{II} number of vertex of type-I, and type-II where n_f fermions receive the self-energy corrections due to the the gauge bosons, the anomalous dimension is given as

$$\gamma_{N} = n_{I} \times \underbrace{(-4)}_{\text{Dirac algebra factor}} \times \underbrace{\left(-\frac{N+1}{2N}\right)}_{\text{color algebra factor}} + n_{II} \times \underbrace{(1)}_{\text{Dirac algebra factor}} \times \underbrace{\left(\frac{N+1}{2N}\right)}_{\text{color algebra factor}} - \frac{n_{f}}{2} \left(\frac{N^{2}-1}{2N}\right). \quad (A.2)$$

We must mention that one needs to modify the algorithm for the gauge symmetry $\mathcal{G}_{3_L 3_R 3_C}$, and the flipped $\mathcal{G}_{2_L 2_R 4_C 1_X}$. Specifically for these type of scenarios, we need to first construct the parent operators, and then calculate the color factors. Thus we prefer to provide their structures for these two cases explicitly below.

The fermion representations under the gauge group $\mathcal{G}_{3_L 3_R 3_C}$ transform as: $(\bar{3}, 3, 1) \equiv L_{\alpha_R}^{\alpha_L}, (3, 1, 3) \equiv Q_{\alpha_L \alpha_C}$ and, $(1, \bar{3}, \bar{3}) \equiv Q_C^{\alpha_R \alpha_C}$. The parent operators leading to the proton decay $(p \to e^+ \pi^0)$ are given in flavour basis as:

$$\mathcal{O}_{L}^{d=6}(e^{C},d) \subset \epsilon^{\alpha_{L}\beta_{L}\gamma_{L}} \delta^{\alpha_{R}}_{\beta_{R}} \epsilon^{\alpha_{C}\beta_{C}\gamma_{C}} \left(\overline{Q_{C}}_{\alpha_{R}\alpha_{C}} \gamma^{\mu} Q_{\alpha_{L}\beta_{C}} \right) \left(\overline{L}^{\beta_{R}}_{\beta_{L}} \gamma_{\mu} Q_{\gamma_{L}\gamma_{C}} \right),$$

$$\mathcal{O}_{R}^{d=6}(e,d^{C}) \subset \delta^{\alpha_{L}}_{\beta_{L}} \epsilon^{\alpha_{R}\beta_{R}\gamma_{R}} \epsilon^{\alpha_{C}\beta_{C}\gamma_{C}} \left(\overline{Q_{C}}_{\alpha_{R}\alpha_{C}} \gamma^{\mu} Q_{\alpha_{L}\beta_{C}} \right) \left(\overline{Q_{C}}_{\beta_{R}\gamma_{C}} \gamma^{\mu} L^{\beta_{L}}_{\gamma_{R}} \right).$$
(A.3)

While for the flipped scenario $\mathcal{G}_{2_L 2_R 4_C 1_X}$, the similar relevant parent operators for $p \to e^+ \pi^0$ decay in flavour basis are given as:

$$\mathcal{O}_{L}^{d=6}(e^{C},d) \subset \epsilon^{abcd} \epsilon^{ij} \left(\bar{U}_{ab} \gamma^{\mu} Q_{ic} \right) \left(\bar{E} \gamma_{\mu} Q_{jd} \right),$$

$$\mathcal{O}_{R}^{d=6}(e,d^{C}) \subset \epsilon^{abcd} \epsilon^{ij} \epsilon^{\alpha\beta} \left(\bar{U}_{ab} \gamma^{\mu} Q_{ic} \right) \left(\overline{DN}_{\alpha d} \gamma_{\mu} L_{j\beta} \right).$$
(A.4)

Here, $\{i, j\}$, $\{\alpha, \beta\}$, and $\{a, b, c, d\}$ denote the $SU(2)_L$, $SU(2)_R$, and $SU(4)_C$ indices respectively. The representations of fermion multiplet under this flipped gauge group are given as: $(1, 1, 1, 4) \equiv E$, $(2, 2, 1, -2) \equiv L_{i\alpha}$, $(1, 1, 6, -2) \equiv U_{ab}$, $(2, 1, 4, 1) \equiv Q_{ia}$, and $(1, 2, \overline{4}, 1) \equiv DN^a_{\alpha}$.

B Threshold corrections $(\Lambda_i$'s) for one intermediate step breaking scenario

In this section, we have enlisted the threshold corrections (Λ 's) that arise when the heavy scalars and fermions are integrated out. These particles have nondegenerate masses different from the symmetry breaking scales. These corrections modify the matching conditions, see Eqns. 2.2, and 2.3. We have assumed that all heavy gauge bosons have same masses degenerate with the breaking scale. The computation requires the information regarding the index and normalizations of representations which are provided in Tables D.1, and E.1.

		-	
	SO(10)	$\mathcal{G}_{2_L 2_R 4_C D}$	$\mathcal{G}_{2_L 1_Y 3_C}$
Scalars	10	$({f 2},{f 2},{f 1})$	$({f 2},\pm {f 1\over 2},{f 1})$
		(1, 1, 6)	
	$\overline{126}$	$(1,3,\overline{10})$	(1, 2, 1)
			$(1, \frac{4}{3}, \overline{3})$
			$(1, \frac{2}{3}, \overline{6})$
			$(1, 1, 1)_{GB}$
			$(1, \frac{1}{3}, \overline{3})$
			$(1, -\frac{1}{3}, \overline{6})$
			$(1, 0, 1)_{GB}$
			$(1,-\frac{2}{3},\overline{3})_{GB}$
			$(1, -\frac{4}{3}, \overline{6})$
		$({\bf 3},{\bf 1},{\bf 10})_{{f D}}$	(3, -1, 1)
			$(3, -\frac{1}{3}, 3)$
			$(3, \frac{1}{3}, 6)$
		(2, 2, 15)	
		(1, 1, 6)	
	54	(1, 1, 1)	
		$(2, 2, 6)_{GB}$	
		(3,3,1)	
		(1, 1, 20')	

Table B.1: $SO(10) \to \mathcal{G}_{2_L 2_R 4_C D} \to SM$. The bold multiplets contribute to the RGE and others are the heavy degrees of freedom which are integrated out.

$\mathbf{SO(10)} \rightarrow \mathcal{G}_{\mathbf{2_L2_R4_CD}} \rightarrow \mathbf{SM}$

The threshold corrections arise after integrating out the heavy scalar fields are tabulated in the Table B.1.

Threshold corrections at M_X

$$\begin{split} \Lambda_{2L}(M_X) &= 6 \log \frac{M_S\left(3,3,1\right)}{M_X} + 30 \log \frac{M_S\left(2,2,15\right)}{M_X},\\ \Lambda_{2R}(M_X) &= 6 \log \frac{M_S\left(3,3,1\right)}{M_X} + 30 \log \frac{M_S\left(2,2,15\right)}{M_X},\\ \Lambda_{4C}(M_X) &= \log \frac{M_S\left(1,1,6\right)}{M_X} + 8 \log \frac{M_S\left(1,1,20'\right)}{M_X} + 32 \log \frac{M_S\left(2,2,15\right)}{M_X} + 2 \log \frac{M_S\left(1,1,6\right)}{M_X}. \end{split}$$
(B.1)

Threshold corrections at M_I

$$\begin{split} \Lambda_{2L}(M_I) &= 4 \log \frac{M_S\left(3, -1, 1\right)}{M_I} + 12 \log \frac{M_S\left(3, \frac{-1}{3}, 3\right)}{M_I} + 24 \log \frac{M_S\left(3, \frac{1}{3}, 6\right)}{M_I}, \\ \Lambda_{1Y}(M_I) &= \frac{3}{5} \left(8 \log \frac{M_S\left(1, 2, 1\right)}{M_I} + \frac{32}{3} \log \frac{M_S\left(1, \frac{4}{3}, \overline{3}\right)}{M_I} + \frac{16}{3} \log \frac{M_S\left(1, \frac{2}{3}, \overline{6}\right)}{M_I} + \frac{2}{3} \log \frac{M_S\left(1, \frac{1}{3}, \overline{3}\right)}{M_I} \right) \\ &+ \frac{4}{3} \log \frac{M_S\left(1, \frac{-1}{3}, \overline{6}\right)}{M_I} + \frac{64}{3} \log \frac{M_S\left(1, \frac{-4}{3}, \overline{6}\right)}{M_I} + 6 \log \frac{M_S\left(3, -1, 1\right)}{M_I} + 2 \log \frac{M_S\left(3, \frac{-1}{3}, 3\right)}{M_I} \right) \\ &+ 4 \log \frac{M_S\left(3, \frac{1}{3}, 6\right)}{M_I} \right), \\ \Lambda_{3C}(M_I) &= \log \frac{M_S\left(1, \frac{4}{3}, \overline{3}\right)}{M_I} + 5 \log \frac{M_S\left(1, \frac{2}{3}, \overline{6}\right)}{M_I} + \log \frac{M_S\left(1, \frac{1}{3}, \overline{3}\right)}{M_I} + 5 \log \frac{M_S\left(1, \frac{-1}{3}, \overline{6}\right)}{M_I} \right) \\ &+ 5 \log \frac{M_S\left(1, \frac{-4}{3}, \overline{6}\right)}{M_I} + 3 \log \frac{M_S\left(3, \frac{-1}{3}, 3\right)}{M_I} + 15 \log \frac{M_S\left(3, \frac{1}{3}, 6\right)}{M_I}. \end{split}$$
(B.2)

The threshold corrections arise after integrating out the heavy scalar fields are tabulated in the Table B.2.

Threshold corrections at M_X

$$\begin{split} \Lambda_{2L}(M_X) &= 30 \log \frac{M_S\left(3,1,15\right)}{M_X} + 30 \log \frac{M_S\left(2,2,15\right)}{M_X} + 20 \log \frac{M_S\left(2,2,10\right)}{M_X} + 40 \log \frac{M_S\left(3,10,1\right)}{M_X},\\ \Lambda_{2R}(M_X) &= 30 \log \frac{M_S\left(1,3,15\right)}{M_X} + 30 \log \frac{M_S\left(2,2,15\right)}{M_X} + 20 \log \frac{M_S\left(2,2,10\right)}{M_X},\\ \Lambda_{4C}(M_X) &= \log \frac{M_S\left(1,1,6\right)}{M_X} + 4 \log \frac{M_S\left(1,1,15\right)}{M_X} + 12 \log \frac{M_S\left(3,1,15\right)}{M_X} + 12 \log \frac{M_S\left(1,3,15\right)}{M_X} + 12 \log \frac{M_S\left(3,1,0,1\right)}{M_X},\\ &+ 32 \log \frac{M_S\left(2,2,15\right)}{M_X} + 2 \log \frac{M_S\left(1,1,6\right)}{M_X} + 24 \log \frac{M_S\left(2,2,10\right)}{M_X} + 18 \log \frac{M_S\left(3,10,1\right)}{M_X}. \end{split}$$
(B.3)

Threshold corrections at M_I

$$\begin{split} \Lambda_{2L}(M_I) &= 0, \\ \Lambda_{1Y}(M_I) &= \frac{3}{5} \left(8 \log \frac{M_S\left(1,2,1\right)}{M_I} + \frac{32}{3} \log \frac{M_S\left(1,\frac{4}{3},\overline{3}\right)}{M_I} + \frac{16}{3} \log \frac{M_S\left(1,\frac{2}{3},\overline{6}\right)}{M_I} + \frac{2}{3} \log \frac{M_S\left(1,\frac{1}{3},\overline{3}\right)}{M_I} \right) \\ &+ \frac{4}{3} \log \frac{M_S\left(1,\frac{-1}{3},\overline{6}\right)}{M_I} + \frac{64}{3} \log \frac{M_S\left(1,\frac{-4}{3},\overline{6}\right)}{M_I} \right), \\ \Lambda_{3C}(M_I) &= \log \frac{M_S\left(1,\frac{4}{3},\overline{3}\right)}{M_I} + 5 \log \frac{M_S\left(1,\frac{2}{3},\overline{6}\right)}{M_I} + \log \frac{M_S\left(1,\frac{1}{3},\overline{3}\right)}{M_I} + 5 \log \frac{M_S\left(1,\frac{-4}{3},\overline{6}\right)}{M_I} \\ &+ 5 \log \frac{M_S\left(1,\frac{-4}{3},\overline{6}\right)}{M_I}. \end{split}$$
(B.4)

	SO(10)	$\mathcal{G}_{2_L 2_R 4_C} \mathbb{D}$	$\mathcal{G}_{2_L 1_Y 3_C}$
Scalars	10	(2, 2, 1)	$(2,\pm \mathbf{rac{1}{2}},1)$
		(1, 1, 6)	_
	$\overline{126}$	$(1,3,\overline{10})$	(1, 2, 1)
			$(1, \frac{4}{3}, \overline{3})$
			$(1, \frac{2}{3}, \overline{6})$
			$(1,1,1)_{GB}$
			$(1, \frac{1}{3}, \overline{3})$
			$(1, -\frac{1}{3}, \overline{6})$
			$(1,0,1)_{GB}$
			$(1,-\frac{2}{3},\overline{3})_{GB}$
			$(1, -\frac{4}{3}, \overline{6})$
		(3, 1, 10)	
		(2, 2, 15)	
		(1, 1, 6)	
	210	(1, 1, 1)	
		(1, 1, 15)	
		(3, 1, 15)	
		(1, 3, 15)	
		$(2, 2, 6)_{GB}$	
		(2, 2, 10)	
		$(2,2,\overline{10})$	

Table B.2: $SO(10) \to \mathcal{G}_{2_L 2_R 4_C} \not \to SM$. The bold multiplets contribute to the RGE and others are the heavy degrees of freedom which are integrated out.

$\mathbf{SO(10)} \rightarrow \mathcal{G}_{\mathbf{2_L2_R3_C1_{B-L}D}} \rightarrow \mathbf{SM}$

The threshold corrections arise after integrating out the heavy scalar fields are tabulated in the Table B.3.

Threshold corrections at M_X

$$\begin{split} \Lambda_{2L}(M_X) &= 2\log\frac{M_S\left(3,1,1,0\right)}{M_X} + 16\log\frac{M_S\left(3,1,8,0\right)}{M_X} + 12\log\frac{M_S\left(3,1,3,\frac{-2}{3}\right)}{M_X} \\ &+ 24\log\frac{M_S\left(3,1,6,\frac{2}{3}\right)}{M_X} + 2\log\frac{M_S\left(2,2,1,0\right)}{M_X} + 6\log\frac{M_S\left(2,2,3,\frac{4}{3}\right)}{M_X} \\ &+ 6\log\frac{M_S\left(2,2,3,\frac{4}{3}\right)}{M_X} + 16\log\frac{M_S\left(2,2,8,0\right)}{M_X} + 12\log\frac{M_S\left(3,1,3,\frac{4}{3}\right)}{M_X} \\ &+ 2\log\frac{M_S\left(2,2,1,2\right)}{M_X} + 6\log\frac{M_S\left(2,2,3,\frac{-2}{3}\right)}{M_X} + 12\log\frac{M_S\left(2,2,6,\frac{2}{3}\right)}{M_X}, \\ \Lambda_{2R}(M_X) &= 2\log\frac{M_S\left(1,3,1,0\right)}{M_X} + 16\log\frac{M_S\left(1,3,8,0\right)}{M_X} + 12\log\frac{M_S\left(1,3,\overline{3},\frac{2}{3}\right)}{M_X} \end{split}$$

$$\begin{aligned} &+ 24 \log \frac{M_S\left(1,3,\overline{6},\frac{-2}{3}\right)}{M_X} + 2 \log \frac{M_S\left(2,2,1,0\right)}{M_X} + 6 \log \frac{M_S\left(2,2,3,\frac{4}{3}\right)}{M_X} \\ &+ 6 \log \frac{M_S\left(2,2,3,\frac{4}{3}\right)}{M_X} + 16 \log \frac{M_S\left(2,2,8,0\right)}{M_X} + 12 \log \frac{M_S\left(1,3,3,\frac{4}{3}\right)}{M_X} \\ &+ 2 \log \frac{M_S\left(2,2,1,2\right)}{M_X} + 6 \log \frac{M_S\left(2,2,3,\frac{-2}{3}\right)}{M_X} + 12 \log \frac{M_S\left(2,2,6,\frac{2}{3}\right)}{M_X} \\ &+ 2 \log \frac{M_S\left(1,1,8,0\right)}{M_X} + 9 \log \frac{M_S\left(3,1,8,0\right)}{M_X} + 9 \log \frac{M_S\left(1,3,8,0\right)}{M_X} \\ &+ \log \frac{M_S\left(1,1,3,\frac{-2}{3}\right)}{M_X} + 3 \log \frac{M_S\left(1,3,\frac{2}{3}\right)}{M_X} + 15 \log \frac{M_S\left(1,3,\frac{6}{3},\frac{-2}{3}\right)}{M_X} \\ &+ 3 \log \frac{M_S\left(3,1,3,\frac{-2}{3}\right)}{M_X} + 15 \log \frac{M_S\left(3,1,6,\frac{2}{3}\right)}{M_X} + 4 \log \frac{M_S\left(2,2,3,\frac{4}{3}\right)}{M_X} \\ &+ 4 \log \frac{M_S\left(2,2,3,\frac{4}{3}\right)}{M_X} + 24 \log \frac{M_S\left(2,2,8,0\right)}{M_X} + \log \frac{M_S\left(1,1,\overline{3},\frac{2}{3}\right)}{M_X} \\ &+ 4 \log \frac{M_S\left(2,2,3,\frac{4}{3}\right)}{M_X} + 2 \log \frac{M_S\left(3,1,3,\frac{4}{3}\right)}{M_X} + 3 \log \frac{M_S\left(1,3,3,\frac{4}{3}\right)}{M_X} \\ &+ 4 \log \frac{M_S\left(1,1,\overline{3},\frac{2}{3}\right)}{M_X} + 2 \log \frac{M_S\left(2,2,6,\frac{2}{3}\right)}{M_X} \\ &+ 4 \log \frac{M_S\left(1,1,\overline{3},\frac{2}{3}\right)}{M_X} + 2 \log \frac{M_S\left(3,1,6,\frac{2}{3}\right)}{M_X} + 16 \log \frac{M_S\left(1,3,\frac{6}{3},\frac{-2}{3}\right)}{M_X} \\ &+ 4 \log \frac{M_S\left(2,2,3,\frac{-2}{3}\right)}{M_X} + 2 \log \frac{M_S\left(1,3,\frac{2}{3},\frac{2}{3}\right)}{M_X} + 16 \log \frac{M_S\left(1,3,\frac{6}{3},\frac{2}{3}\right)}{M_X} \\ &+ 3 \log \frac{M_S\left(3,1,3,\frac{4}{3}\right)}{M_X} + 2 \log \frac{M_S\left(1,3,\frac{2}{3},\frac{2}{3}\right)}{M_X} + 16 \log \frac{M_S\left(1,3,\frac{6}{3},\frac{2}{3}\right)}{M_X} \\ &+ 3 \log \frac{M_S\left(2,2,3,\frac{-2}{3}\right)}{M_X} + 16 \log \frac{M_S\left(1,3,\frac{2}{3},\frac{2}{3}\right)}{M_X} + 3 2 \log \frac{M_S\left(1,1,\frac{3}{3},\frac{2}{3}\right)}{M_X} \\ &+ 3 2 \log \frac{M_S\left(2,2,3,\frac{-2}{3}\right)}{M_X} + 3 2 \log \frac{M_S\left(1,3,\frac{4}{3}\right)}{M_X} + 3 2 \log \frac{M_S\left(1,1,3,\frac{2}{3}\right)}{M_X} \\ &+ 3 2 \log \frac{M_S\left(3,1,3,\frac{4}{3}\right)}{M_X} + 3 2 \log \frac{M_S\left(1,3,\frac{4}{3}\right)}{M_X} + 3 2 \log \frac{M_S\left(2,2,3,\frac{4}{3}\right)}{M_X} \\ &+ 3 2 \log \frac{M_S\left(2,2,3,\frac{-2}{3}\right)}{M_X} + 6 \frac{4}{3} \log \frac{M_S\left(2,2,6,\frac{2}{3}\right)}{M_X} \\ \end{pmatrix}.$$
(B.5)

Threshold corrections at M_{I}

$$\begin{split} \Lambda_{2L}(M_I) &= 4 \log \frac{M_S\left(3, -1, 1\right)}{M_I}, \\ \Lambda_{1Y}(M_I) &= \frac{3}{5} \left(8 \log \frac{M_S\left(1, 2, 1\right)}{M_I} + 6 \log \frac{M_S\left(3, -1, 1\right)}{M_I} \right), \\ \Lambda_{3C}(M_I) &= 0. \end{split} \tag{B.6}$$

[~ ~ (+ ~)		
	SO(10)	$\mathcal{G}_{2_L 2_R 3_C 1_{B-L} D}$	$\mathcal{G}_{2_L 1_Y 3_C}$
Scalars	10	(2, 2, 1, 0)	$(2,\pm \mathbf{rac{1}{2}},1)$
		$(1,1,3,-\frac{2}{3})$	
		$(1,1,\overline{3},\frac{2}{3})$	
	$\overline{126}$	(1, 3, 1, 2)	(1, 2, 1)
			$(1, 1, 1)_{GB}$
			$(1, 0, 1)_{GB}$
		$(3, 1, 1, -2)_{\mathbf{D}}$	(3, -1, 1)
		$(1,3,\overline{3},\frac{2}{3})$	
		$(1,3,\overline{6},-\frac{2}{3})$	
		$(3,1,3,-\frac{2}{3})$	
		$(3,1,6,\frac{2}{3})$	
		(3, 1, 0, 3) (2, 2, 1, 0)	
		(2, 2, 1, 0) $(2, 2, 3, \frac{4}{3})$	
		$(2, 2, \overline{3}, -\frac{4}{3})$	
		(2, 2, 8, 0)	
		$(1, 1, 3, -\frac{2}{3})$	
		$(1,1,\overline{3},\frac{2}{3})$	
	210	(1, 1, 1, 0)	
		(1, 1, 8, 0)	
		$(1,1,3,\frac{4}{3})_{GB}$	
		$(1,1,\overline{3},-\frac{4}{3})_{GB}$	
		(1, 3, 1, 0)	
		$(1,3,3,\frac{4}{3})$	
		$(1,3,\overline{3},-\frac{4}{3})$	
		(1, 3, 8, 0)	
		(3, 1, 1, 0)	
		$(3, 1, 3, \frac{4}{3})$	
		$(3, 1, \overline{3}, -\frac{4}{3})$	
		(3, 1, 8, 0)	
		$(2,2,3,-\frac{2}{3})_{GB}$	
		$(2,2,\overline{3},\frac{2}{3})_{GB}$	
		(2,2,1,2)	
		$(2, 2, 3, -\frac{2}{3})$	
		$(2, 2, 6, \frac{2}{3})$	
		$(2, 2, 0, \frac{1}{3})$ (2, 2, 1, -2)	
		(2, 2, 1, -2) $(2, 2, \overline{3}, \frac{2}{2})$	
		$(2,2,\overline{6},-\tfrac{2}{3})$	

Table B.3: $SO(10) \rightarrow \mathcal{G}_{2_L 2_R 3_C 1_{B-L} D} \rightarrow SM$. The bold multiplets contribute to the RGE and others are the heavy degrees of freedom which are integrated out.

 $\mathbf{SO}(\mathbf{10}) \rightarrow \mathcal{G}_{\mathbf{2_L2_R3_C1_{B-L}}} \not \to \mathbf{SM}$

The threshold	$\operatorname{corrections}$	arise	after	integrating	out	the	heavy	scalar	fields	are	tabulated	in	the
Table B.4.													

	SO(10)	$\mathcal{G}_{2_L 2_R 3_C 1_{B-L}} \not\!$	$\mathcal{G}_{2_L 1_Y 3_C}$
Scalars	10	(2, 2, 1, 0)	$(2,\pm \frac{1}{2},1)$
		$(1,1,3,-\frac{2}{3})$	_
		$(1,1,\overline{3},\frac{2}{3})$	
	$\overline{126}$	$({f 1},{f 3},{f 1},{f 2})$	(1, 2, 1)
			$(1, 1, 1)_{GB}$
			$(1, 0, 1)_{GB}$
		(3, 1, 1, -2)	
		$(1,3,\overline{3},\frac{2}{3})$	
		$(1, 3, \overline{6}, -\frac{2}{3})$	
		$(3, 1, 3, -\frac{2}{3})$	
		$(3, 1, 6, \frac{2}{3})$	
		(2, 2, 1, 0)	
		$(2, 2, 3, \frac{4}{3})$	
		$(2,2,\overline{3},-\tfrac{4}{3})$	
		(2, 2, 8, 0)	
		$(1, 1, 3, -\frac{2}{3})$	
		$(1,1,\overline{3},\frac{2}{3})$	
	45	(1, 1, 1, 0)	
		(1, 1, 8, 0)	
		$(1, 1, 3, \frac{4}{3})_{GB}$	
		$(1,1,\overline{3},-\frac{4}{3})_{GB}$	
		(1, 3, 1, 0)	
		(3, 1, 1, 0)	
		$(2, 2, 3, -\frac{2}{3})$	
		$(2,2,\overline{3},\frac{2}{3})$	

Table B.4: $SO(10) \rightarrow \mathcal{G}_{2_L 2_R 3_C 1_{B-L}} \not \to SM$. The bold multiplets contribute to the RGE and others are the heavy degrees of freedom which are integrated out.

Threshold corrections at M_X

$$\begin{split} \Lambda_{2L}(M_X) &= 2\log\frac{M_S\left(3,1,1,0\right)}{M_X} + 4\log\frac{M_S\left(3,1,1,-2\right)}{M_X} + 12\log\frac{M_S\left(3,1,3,\frac{-2}{3}\right)}{M_X} \\ &+ 24\log\frac{M_S\left(3,1,6,\frac{2}{3}\right)}{M_X} + 2\log\frac{M_S\left(2,2,1,0\right)}{M_X} + 6\log\frac{M_S\left(2,2,3,\frac{4}{3}\right)}{M_X} \\ &+ 6\log\frac{M_S\left(2,2,3,\frac{4}{3}\right)}{M_X} + 16\log\frac{M_S\left(2,2,8,0\right)}{M_X}, \end{split}$$

$$\begin{split} \Lambda_{2R}(M_X) &= 2\log\frac{M_S\left(1,3,1,0\right)}{M_X} + 12\log\frac{M_S\left(1,3,\overline{3},\frac{2}{3}\right)}{M_X} + 24\log\frac{M_S\left(1,3,\overline{6},\frac{-2}{3}\right)}{M_X} \\ &+ 2\log\frac{M_S\left(2,2,1,0\right)}{M_X} + 6\log\frac{M_S\left(2,2,3,\frac{4}{3}\right)}{M_X} + 6\log\frac{M_S\left(2,2,3,\frac{4}{3}\right)}{M_X} \\ &+ 16\log\frac{M_S\left(2,2,8,0\right)}{M_X} \\ &+ 16\log\frac{M_S\left(1,1,8,0\right)}{M_X} + \log\frac{M_S\left(1,1,3,\frac{-2}{3}\right)}{M_X} + 3\log\frac{M_S\left(1,3,\overline{3},\frac{2}{3}\right)}{M_X} \\ &+ 15\log\frac{M_S\left(1,3,\overline{6},\frac{-2}{3}\right)}{M_X} + 3\log\frac{M_S\left(3,1,3,\frac{-2}{3}\right)}{M_X} + 15\log\frac{M_S\left(3,1,6,\frac{2}{3}\right)}{M_X} \\ &+ 4\log\frac{M_S\left(2,2,3,\frac{4}{3}\right)}{M_X} + 4\log\frac{M_S\left(2,2,3,\frac{4}{3}\right)}{M_X} + 24\log\frac{M_S\left(2,2,8,0\right)}{M_X} \\ &+ \log\frac{M_S\left(1,1,\overline{3},\frac{2}{3}\right)}{M_X} + \log\frac{M_S\left(1,1,\overline{3},\frac{2}{3}\right)}{M_X} \\ &+ 24\log\frac{M_S\left(1,1,\overline{3},\frac{2}{3}\right)}{M_X} + \log\frac{M_S\left(1,1,\overline{3},\frac{2}{3}\right)}{M_X} \\ &+ 24\log\frac{M_S\left(3,1,1,-2\right)}{M_X} + 8\log\frac{M_S\left(3,1,3,\frac{-2}{3}\right)}{M_X} + 16\log\frac{M_S\left(3,1,6,\frac{2}{3}\right)}{M_X} \\ &+ \frac{128}{3}\log\frac{M_S\left(2,2,3,\frac{4}{3}\right)}{M_X} + \frac{128}{3}\log\frac{M_S\left(2,2,3,\frac{4}{3}\right)}{M_X} \\ &+ \frac{8}{3}\log\frac{M_S\left(1,1,\overline{3},\frac{2}{3}\right)}{M_X} \\ \end{pmatrix}. \end{split}$$
(B.7)

Threshold corrections at M_I

$$\Lambda_{2L}(M_I) = 0,$$

$$\Lambda_{1Y}(M_I) = \frac{24}{5} \log \frac{M_S(1, 2, 1)}{M_I},$$

$$\Lambda_{3C}(M_I) = 0.$$
(B.8)

 ${f E}(6) o {\cal G}_{{f 2}_L {f 2}_R {f 4}_C {f 1}_X D} o {f S} {f M}$. Threshold corrections at M

Threshold corrections at M_X

$$\begin{split} \Lambda_{2L}(M_X) &= 2\log\frac{M_S\left(3,1,1,0\right)}{M_X} + 6\log\frac{M_S\left(2,2,6,0\right)}{M_X} + 6\log\frac{M_S\left(3,3,1,0\right)}{M_X} \\ &+ 30\log\frac{M_S\left(3,1,15,0\right)}{M_X} + 6\log\frac{M_S\left(2,2,6,0\right)}{M_X} + 4\log\frac{M_S\left(2,1,4,1\right)}{M_X} \\ &+ \log\frac{M_S\left(2,2,1,-2\right)}{M_X} + \log\frac{M_S\left(2,2,1,6\right)}{M_X} + 4\log\frac{M_S\left(2,1,4,-3\right)}{M_X} \\ &+ 12\log\frac{M_S\left(2,3,4,-3\right)}{M_X} + 32\log\frac{M_S\left(3,2,\overline{4},-3\right)}{M_X} + 20\log\frac{M_S\left(2,1,20,-3\right)}{M_X} \\ &+ 20\log\frac{M_S\left(2,2,10,0\right)}{M_X}, \end{split}$$

$\mathbf{T}(\mathbf{a})$	0	0
E(6)	$\mathcal{G}_{2L2R4C1XD}$	$\mathcal{G}_{2_L 1_Y 3_C}$
27	$({f 1},{f 1},{f 1},{f 4})$	$({f 1},{f 1},{f 1})$
	$({f 2},{f 2},{f 1},-{f 2})$	$(2, -rac{1}{2}, 1)$
	$({f 1},{f 1},{f 6},-{f 2})$	$(1,-\mathbf{ar{2}_{3}},\mathbf{\overline{3}})$
		$(1, -\frac{1}{3}, 3)$
	$({f 2},{f 1},{f 4},{f 1})$	$(2, \frac{1}{6}, 3)$
		$(2, \frac{1}{2}, 1)$
	$(1,2,\overline{4},1)$	$({f 1},{f 0},{f 1})$
		$(1, \mathbf{rac{1}{3}}, \mathbf{\overline{3}})$
27	(2, 2, 1, -2)	$(2,-\mathbf{rac{1}{2}},1)$
	(1, 1, 6, -2)	
	(1, 1, 1, 4)	
	(2, 1, 4, 1)	
	$(1,2,\overline{4},1)$	
27	$(1,2,\overline{4},1)$	(1, 0, 1)
		$(1,\frac{1}{3},\overline{3})_{GB}$
	$({f 2},{f 1},{f 4},{f 1})_{f D}$	$(2, \frac{1}{6}, 3)$
		$(2, \frac{1}{2}, 1)$
	(2, 2, 1, -2)	
	(1, 1, 6, -2)	
	(1, 1, 1, 4)	
	27	$\begin{array}{c cccc} 27 & (1, 1, 1, 4) \\ (2, 2, 1, -2) \\ (1, 1, 6, -2) \\ & (2, 1, 4, 1) \\ & (1, 2, \overline{4}, 1) \\ \hline 27 & (2, 2, 1, -2) \\ & (1, 1, 6, -2) \\ & (1, 1, 6, -2) \\ & (1, 1, 4, 1) \\ & (2, 1, 4, 1) \\ & (1, 2, \overline{4}, 1) \\ \hline 27 & (1, 2, \overline{4}, 1) \\ & (2, 1, 4, 1) \\ & (2, 1, 4, 1) \\ & (2, 2, 1, -2) \\ & (1, 1, 6, -2) \\ & (1, 1, 6, -2) \end{array}$

The threshold corrections arise after integrating out the heavy scalar fields are tabulated in the Table B.5.

 Table B.5:
 (To be continued)

$$\begin{split} \Lambda_{2R}(M_X) &= 6 \log \frac{M_S\left(1,3,1,0\right)}{M_X} + 6 \log \frac{M_S\left(2,2,6,0\right)}{M_X} + 6 \log \frac{M_S\left(3,3,1,0\right)}{M_X} \\ &+ 30 \log \frac{M_S\left(1,3,15,0\right)}{M_X} + 6 \log \frac{M_S\left(2,2,6,0\right)}{M_X} + 4 \log \frac{M_S\left(1,2,\overline{4},1\right)}{M_X} \\ &+ \log \frac{M_S\left(2,2,1,-2\right)}{M_X} + \log \frac{M_S\left(2,2,1,6\right)}{M_X} + 4 \log \frac{M_S\left(1,2,\overline{4},-3\right)}{M_X} \\ &+ 32 \log \frac{M_S\left(2,3,4,-3\right)}{M_X} + 12 \log \frac{M_S\left(3,2,\overline{4},-3\right)}{M_X} + 20 \log \frac{M_S\left(1,2,\overline{20},-3\right)}{M_X} \\ &+ 20 \log \frac{M_S\left(2,2,10,0\right)}{M_X} , \\ \Lambda_{4C}(M_X) &= 4 \log \frac{M_S\left(1,1,15,0\right)}{M_X} + 4 \log \frac{M_S\left(2,2,6,0\right)}{M_X} + 8 \log \frac{M_S\left(1,1,20',0\right)}{M_X} \\ &+ 12 \log \frac{M_S\left(3,1,15,0\right)}{M_X} + 12 \log \frac{M_S\left(1,3,15,0\right)}{M_X} + 4 \log \frac{M_S\left(2,2,6,0\right)}{M_X} \\ &+ 2 \log \frac{M_S\left(1,1,6,-2\right)}{M_X} + 2 \log \frac{M_S\left(2,1,4,1\right)}{M_X} + 2 \log \frac{M_S\left(1,2,\overline{4},1\right)}{M_X} \end{split}$$

	E(6)	$\mathcal{G}_{2_L 2_R 4_C 1_X D}$	$\mathcal{G}_{2_L 1_Y 3_C}$
Scalars	650	(1, 1, 1, 0)	
		(2, 2, 1, 6)	
		(1, 1, 6, 6)	
		$(2, 1, 4, -3)_{GB}$	
		$(1,2,\overline{4},-3)_{GB}$	
		(1, 3, 1, 0)	
		(3, 1, 1, 0)	
		(1, 1, 15, 0)	
		(2, 2, 6, 0)	
		$(1, 1, 1, 0)_D$	
		(3, 3, 1, 0)	
		(1, 1, 20', 0)	
		$(2, 2, 6, 0)_{GB}$	
		(2, 1, 4, -3)	
		$(1,2,\overline{4},-3)$	
		(2, 3, 4, -3)	
		$(3,2,\overline{4},-3)$	
		(2, 1, 20, -3)	
		$(1,2,\overline{20},-3)$	
		$(1,1,1,0)_{D}$	
		(1, 1, 15, 0)	
		(3, 1, 15, 0)	
		(1, 3, 15, 0)	
		(2, 2, 6, 0)	
		(2, 2, 10, 0)	
		$(2,2,\overline{10},0)$	

Table B.5: $E(6) \to \mathcal{G}_{2_L 2_R 4_C 1_X D} \to SM$. The bold multiplets contribute to the RGE and others are the heavy degrees of freedom which are integrated out.

$$\begin{split} &+2\log\frac{M_S\left(1,1,6,-2\right)}{M_X}+2\log\frac{M_S\left(1,1,6,6\right)}{M_X}+2\log\frac{M_S\left(2,1,4,-3\right)}{M_X}\\ &+2\log\frac{M_S\left(1,2,\overline{4},-3\right)}{M_X}+6\log\frac{M_S\left(2,3,4,-3\right)}{M_X}+6\log\frac{M_S\left(3,2,\overline{4},-3\right)}{M_X}\\ &+26\log\frac{M_S\left(2,1,20,-3\right)}{M_X}+26\log\frac{M_S\left(1,2,\overline{20},-3\right)}{M_X}+24\log\frac{M_S\left(2,2,10,0\right)}{M_X},\\ &\Lambda_{1X}(M_X)=\frac{1}{24}\left(48\log\frac{M_S\left(1,1,6,-2\right)}{M_X}+32\log\frac{M_S\left(1,1,1,4\right)}{M_X}+16\log\frac{M_S\left(2,1,4,1\right)}{M_X}\\ &+16\log\frac{M_S\left(1,2,\overline{4},1\right)}{M_X}+48\log\frac{M_S\left(1,1,6,-2\right)}{M_X}+32\log\frac{M_S\left(1,1,1,4\right)}{M_X}\\ &+32\log\frac{M_S\left(2,2,1,-2\right)}{M_X}+288\log\frac{M_S\left(2,2,1,6\right)}{M_X}+432\log\frac{M_S\left(1,1,6,6\right)}{M_X}\end{split}$$

$$+48 \log \frac{M_S(2,1,4,-3)}{M_X} + 48 \log \frac{M_S(1,2,\overline{4},-3)}{M_X} + 432 \log \frac{M_S(2,3,4,-3)}{M_X} + 432 \log \frac{M_S(3,2,\overline{4},-3)}{M_X} + 720 \log \frac{M_S(2,1,20,-3)}{M_X} + 720 \log \frac{M_S(1,2,\overline{20},-3)}{M_X} \right).$$
(B.9)

$$\Lambda_{2L}(M_I) = \log \frac{M_S\left(2, \frac{1}{2}, 1\right)}{M_I} + 3\log \frac{M_S\left(2, \frac{1}{6}, 3\right)}{M_I} + 4\log \frac{M_F\left(2, \frac{1}{2}, 1\right)}{M_I},$$

$$\Lambda_{1Y}(M_I) = \frac{3}{5} \left(\log \frac{M_S\left(2, \frac{1}{2}, 1\right)}{M_I} + \frac{1}{3}\log \frac{M_S\left(2, \frac{1}{6}, 3\right)}{M_I} + \frac{8}{3}\log \frac{M_F\left(1, \frac{-1}{3}, 3\right)}{M_I} + 4\log \frac{M_F\left(2, \frac{1}{2}, 1\right)}{M_I}\right),$$

$$\Lambda_{3C}(M_I) = 2\log \frac{M_S\left(2, \frac{1}{6}, 3\right)}{M_I} + 4\log \frac{M_F\left(1, \frac{-1}{3}, 3\right)}{M_I}.$$
(B.10)

$$\begin{split} \Lambda_{2L}(M_X) &= 2\log\frac{M_S\left(3,1,1,0\right)}{M_X} + 6\log\frac{M_S\left(2,2,6,0\right)}{M_X} + 6\log\frac{M_S\left(3,3,1,0\right)}{M_X} \\ &+ 6\log\frac{M_S\left(2,2,6,0\right)}{M_X} + 30\log\frac{M_S\left(3,1,15,0\right)}{M_X} + 4\log\frac{M_S\left(2,1,4,1\right)}{M_X} \\ &+ 4\log\frac{M_S\left(2,1,4,1\right)}{M_X} + \log\frac{M_S\left(2,2,1,-2\right)}{M_X} + \log\frac{M_S\left(2,2,1,6\right)}{M_X} \\ &+ 4\log\frac{M_S\left(2,1,4,-3\right)}{M_X} + 12\log\frac{M_S\left(2,3,4,-3\right)}{M_X} + 32\log\frac{M_S\left(3,2,\overline{4},-3\right)}{M_X} \\ &+ 20\log\frac{M_S\left(2,1,20,-3\right)}{M_X} + 20\log\frac{M_S\left(2,2,6,0\right)}{M_X} + 6\log\frac{M_S\left(3,3,1,0\right)}{M_X} \\ &+ 6\log\frac{M_S\left(2,2,6,0\right)}{M_X} + 6\log\frac{M_S\left(1,3,15,0\right)}{M_X} + 4\log\frac{M_S\left(1,2,\overline{4},1\right)}{M_X} \\ &+ 6\log\frac{M_S\left(2,2,1,-2\right)}{M_X} + \log\frac{M_S\left(2,2,1,6\right)}{M_X} + 4\log\frac{M_S\left(1,2,\overline{4},-3\right)}{M_X} \\ &+ \log\frac{M_S\left(2,3,4,-3\right)}{M_X} + 12\log\frac{M_S\left(3,2,\overline{4},-3\right)}{M_X} + 20\log\frac{M_S\left(2,2,10,0\right)}{M_X} \\ &+ 20\log\frac{M_S\left(2,2,1,-2\right)}{M_X} + \log\frac{M_S\left(2,2,1,6\right)}{M_X} + 4\log\frac{M_S\left(1,2,\overline{4},-3\right)}{M_X} \\ &+ 20\log\frac{M_S\left(2,2,1,-2\right)}{M_X} + \log\frac{M_S\left(2,2,1,6\right)}{M_X} + 2\log\frac{M_S\left(1,2,\overline{20},-3\right)}{M_X} \\ &+ 20\log\frac{M_S\left(2,2,1,0,0\right)}{M_X} + 12\log\frac{M_S\left(3,2,\overline{4},-3\right)}{M_X} + 20\log\frac{M_S\left(1,1,20',0\right)}{M_X} \\ &+ 20\log\frac{M_S\left(2,2,10,0\right)}{M_X} + 4\log\frac{M_S\left(3,1,15,0\right)}{M_X} + 2\log\frac{M_S\left(1,3,15,0\right)}{M_X} \\ &+ 2\log\frac{M_S\left(1,1,5,0\right)}{M_X} + 2\log\frac{M_S\left(3,1,15,0\right)}{M_X} + 2\log\frac{M_S\left(1,3,15,0\right)}{M_X} \\ &+ 2\log\frac{M_S\left(1,1,6,-2\right)}{M_X} + 2\log\frac{M_S\left(2,1,4,1\right)}{M_X} + 2\log\frac{M_S\left(1,2,\overline{4},1\right)}{M_X} \end{split}$$

$$+ 2\log\frac{M_{S}(1,1,6,-2)}{M_{X}} + 2\log\frac{M_{S}(2,1,4,1)}{M_{X}} + 2\log\frac{M_{S}(1,1,6,6)}{M_{X}} + 2\log\frac{M_{S}(2,1,4,-3)}{M_{X}} + 2\log\frac{M_{S}(1,2,\overline{4},-3)}{M_{X}} + 6\log\frac{M_{S}(2,3,4,-3)}{M_{X}} + 6\log\frac{M_{S}(3,2,\overline{4},-3)}{M_{X}} + 26\log\frac{M_{S}(2,2,3,4,-3)}{M_{X}} + 26\log\frac{M_{S}(1,2,\overline{20},-3)}{M_{X}} + 24\log\frac{M_{S}(2,2,10,0)}{M_{X}} + 24\log\frac{M_{S}(2,2,10,0)}{M_{X}} + 32\log\frac{M_{S}(1,1,1,4)}{M_{X}} + 16\log\frac{M_{S}(2,1,4,1)}{M_{X}} + 18\log\frac{M_{S}(2,2,1,-2)}{M_{X}} + 32\log\frac{M_{S}(2,2,1,-2)}{M_{X}} + 288\log\frac{M_{S}(2,2,1,6)}{M_{X}} + 432\log\frac{M_{S}(1,1,6,6)}{M_{X}} + 48\log\frac{M_{S}(2,1,4,-3)}{M_{X}} + 48\log\frac{M_{S}(2,2,4,-3)}{M_{X}} + 720\log\frac{M_{S}(2,3,4,-3)}{M_{X}} + 432\log\frac{M_{S}(2,3,4,-3)}{M_{X}} + 32\log\frac{M_{S}(3,2,\overline{4},-3)}{M_{X}} + 720\log\frac{M_{S}(2,2,1,20,-3)}{M_{X}} \right).$$
 (B.11)

$$\Lambda_{2L}(M_I) = 4 \log \frac{M_F\left(2, \frac{1}{2}, 1\right)}{M_I},$$

$$\Lambda_{1Y}(M_I) = \frac{3}{5} \left(\frac{8}{3} \log \frac{M_F\left(1, \frac{-1}{3}, 3\right)}{M_I} + 4 \log \frac{M_F\left(2, \frac{1}{2}, 1\right)}{M_I}\right),$$

$$\Lambda_{3C}(M_I) = 4 \log \frac{M_F\left(1, \frac{-1}{3}, 3\right)}{M_I}.$$
(B.12)

C Threshold corrections $(\Lambda_i$'s) for two intermediate step breaking scenario

In this section we have quoted the threshold corrections that arise in terms of Λ 's when all the heavy scalars and fermions have nondegenerate masses different from the symmetry breaking scales in the RGE. We have assumed that all heavy gauge bosons have same masses degenerate with the breaking scale. As a result the matching conditions in the Eqn. 4.4 get modified as happen for one intermediate cases also. The detailed structure of these threshold corrections for the considered breaking chains are given below.

$\mathbf{SO(10)} \rightarrow \mathcal{G}_{\mathbf{2_L2_R4_CD}} \rightarrow \mathcal{G}_{\mathbf{2_L2_R3_C1_{B-L}D}} \rightarrow \mathbf{SM}$

The threshold corrections arise after integrating out the heavy scalar fields are tabulated in the Table C.1.

SO(10)	G2 2 4 D	G2 2 2 1 D	$\mathcal{G}_{2_L 1_Y 3_C}$
, <i>,</i> ,			$\frac{\mathfrak{g}_{2L}\mathfrak{l}_Y\mathfrak{z}_C}{(2,\pm\frac{1}{2},1)}$
10		$(\boldsymbol{2},\boldsymbol{2},1,0)$	$(2,\pm\overline{2},1)$
120			
126	(1, 3, 10)	(1, 3, 1, 2)	(1, 2, 1)
			$(1,1,1)_{GB}$
			$(1,0,1)_{GB}$
		$(1, 3, \overline{3}, \frac{2}{3})$	
		$(1,3,\overline{6},-\frac{2}{3})$	
	$({f 3},{f 1},{f 10})_D$	$({f 3},{f 1},{f 1},-{f 2})_{ m D}$	(3, -1, 1)
		$(3, 1, 3, -\frac{2}{3})$	
		$(3, 1, 6, \frac{2}{3})$	
	(2, 2, 15)		
	(1, 1, 6)		
210	(1, 1, 15)	(1, 1, 1, 0)	
		(1, 1, 8, 0)	
		$(1,1,3,\frac{4}{3})_{GB}$	
	(3, 1, 15)	(,,,,,,,,,,,,,,,,,,,,,,,,,,,,,,,,,,,,,,	
	(1, 3, 15)		
	(2, 2, 6)		
	(2, 2, 10)		
	$(2,2,\overline{10})$		
54	(1, 1, 1)		
	$(2, 2, 6)_{GB}$		
	(3, 3, 1)		
	(1, 1, 20')		
		$\begin{array}{c cccc} 10 & (2, 2, 1) \\ & (1, 1, 6) \\ \hline 126 & (1, 3, \overline{10}) \\ \hline \\ \hline & (3, 1, 10)_{\mathbf{D}} \\ \hline \\ & (3, 1, 10)_{\mathbf{D}} \\ \hline \\ & (3, 1, 10)_{\mathbf{D}} \\ \hline \\ & (2, 2, 15) \\ & (1, 1, 6) \\ \hline \\ & 210 & (1, 1, 15) \\ \hline \\ & (1, 1, 15) \\ & (1, 3, 15) \\ & (2, 2, 6) \\ & (2, 2, 10) \\ & (2, 2, \overline{10}) \\ \hline \\ & 54 & (1, 1, 1) \\ & (2, 2, 6)_{GB} \\ & (3, 3, 1) \\ \end{array}$	$\begin{array}{ c c c c c c c c c c c c c c c c c c c$

Table C.1: $SO(10) \rightarrow \mathcal{G}_{2_L 2_R 4_C D} \rightarrow \mathcal{G}_{2_L 2_R 3_C 1_{B-L} D} \rightarrow SM$. The bold multiplets contribute to the RGE and others are the heavy degrees of freedom which are integrated out.

$$\begin{split} \Lambda_{2L}(M_X) &= 30 \log \frac{M_S\left(3,1,15\right)}{M_X} + 6 \log \frac{M_S\left(2,2,6\right)}{M_X} + 6 \log \frac{M_S\left(3,3,1\right)}{M_X} \\ &+ 30 \log \frac{M_S\left(2,2,15\right)}{M_X} + 20 \log \frac{M_S\left(2,2,10\right)}{M_X}, \\ \Lambda_{2R}(M_X) &= 30 \log \frac{M_S\left(1,3,15\right)}{M_X} + 6 \log \frac{M_S\left(2,2,6\right)}{M_X} + 6 \log \frac{M_S\left(3,3,1\right)}{M_X} \\ &+ 30 \log \frac{M_S\left(2,2,15\right)}{M_X} + 20 \log \frac{M_S\left(2,2,10\right)}{M_X}, \\ \Lambda_{4C}(M_X) &= \log \frac{M_S\left(1,1,6\right)}{M_X} + 12 \log \frac{M_S\left(3,1,15\right)}{M_X} + 12 \log \frac{M_S\left(1,3,15\right)}{M_X} \\ &+ 4 \log \frac{M_S\left(2,2,6\right)}{M_X} + 32 \log \frac{M_S\left(2,2,15\right)}{M_X} + 2 \log \frac{M_S\left(1,1,6\right)}{M_X} \end{split}$$

$$+ 24 \log \frac{M_S(2,2,10)}{M_X}.$$
 (C.1)

$$\begin{split} \Lambda_{2L}(M_I) &= 12 \log \frac{M_S\left(3, 1, 3, \frac{-2}{3}\right)}{M_I} + 24 \log \frac{M_S\left(3, 1, 6, \frac{2}{3}\right)}{M_I}, \\ \Lambda_{2R}(M_I) &= \log \frac{M_S\left(1, 1, 8, 0\right)}{M_I} + 12 \log \frac{M_S\left(1, 3, \overline{3}, \frac{2}{3}\right)}{M_I} + 24 \log \frac{M_S\left(1, 3, \overline{6}, \frac{-2}{3}\right)}{M_I}, \\ \Lambda_{3C}(M_I) &= 3 \log \frac{M_S\left(1, 1, 8, 0\right)}{M_I} + 3 \log \frac{M_S\left(1, 3, \overline{3}, \frac{2}{3}\right)}{M_I} + 15 \log \frac{M_S\left(1, 3, \overline{6}, \frac{-2}{3}\right)}{M_I} \\ &+ 3 \log \frac{M_S\left(3, 1, 3, \frac{-2}{3}\right)}{M_I} + 15 \log \frac{M_S\left(3, 1, 6, \frac{2}{3}\right)}{M_I}, \\ \Lambda_{1(B-L)}(M_I) &= \frac{3}{8} \left(8 \log \frac{M_S\left(1, 3, \overline{3}, \frac{2}{3}\right)}{M_I} + 16 \log \frac{M_S\left(1, 3, \overline{6}, \frac{-2}{3}\right)}{M_I} + 8 \log \frac{M_S\left(3, 1, 3, \frac{-2}{3}\right)}{M_I} \\ &+ 16 \log \frac{M_S\left(3, 1, 6, \frac{2}{3}\right)}{M_I}\right). \end{split}$$
(C.2)

Threshold corrections at M_{II}

$$\Lambda_{2L}(M_{II}) = 4 \log \frac{M_S(3, -1, 1)}{M_{II}},$$

$$\Lambda_{1Y}(M_{II}) = \frac{3}{5} \left(8 \log \frac{M_S(1, 2, 1)}{M_{II}} + 6 \log \frac{M_S(3, -1, 1)}{M_{II}} \right),$$

$$\Lambda_{3C}(M_{II}) = 0.$$
(C.3)

 $\mathbf{SO(10)} \rightarrow \mathcal{G}_{\mathbf{2_L2_R4_CD}} \rightarrow \mathcal{G}_{\mathbf{2_L1_R4_C}} \rightarrow \mathbf{SM}$

The threshold corrections arise after integrating out the heavy scalar fields are tabulated in the Table C.2.

$$\begin{split} \Lambda_{2L}(M_X) &= 6 \log \frac{M_S\left(2,2,6\right)}{M_X} + 6 \log \frac{M_S\left(3,3,1\right)}{M_X} + 30 \log \frac{M_S\left(2,2,15\right)}{M_X},\\ \Lambda_{2R}(M_X) &= 6 \log \frac{M_S\left(2,2,6\right)}{M_X} + 6 \log \frac{M_S\left(3,3,1\right)}{M_X} + 30 \log \frac{M_S\left(2,2,15\right)}{M_X},\\ \Lambda_{4C}(M_X) &= \log \frac{M_S\left(1,1,6\right)}{M_X} + 4 \log \frac{M_S\left(1,1,15\right)}{M_X} + 4 \log \frac{M_S\left(2,2,6\right)}{M_X} \\ &+ 8 \log \frac{M_S\left(1,1,20'\right)}{M_X} + 32 \log \frac{M_S\left(2,2,15\right)}{M_X} + 2 \log \frac{M_S\left(1,1,6\right)}{M_X}. \end{split}$$
(C.4)

~ ~ ()	-	-	-
SO(10)	$\mathcal{G}_{2_L 2_R 4_C D}$		$\mathcal{G}_{2_L 1_Y 3_C}$
10	$({f 2},{f 2},{f 1})$	$({f 2},\pm {f 1\over 2},{f 1})$	$(2,\pm \frac{1}{2},1)$
	(1, 1, 6)		
$\overline{126}$	$(1,3,\overline{10})$	$(1,-1,\overline{10})$	$(1,0,1)_{GB}$
			$(1, -\frac{2}{3}, \overline{3})_{GB}$
			$(1, -\frac{4}{3}, \overline{6})$
		$(1,0,\overline{10})$	
		$(1, 1, \overline{10})$	
	$({\bf 3},{\bf 1},{\bf 10})_{{f D}}$	(3, 0, 10)	
	(2, 2, 15)		
	(1, 1, 6)		
45	$({f 1},{f 3},{f 1})$	$(1, -1, 1)_{GB}$	
		(1, 0, 1)	
		$(1, 1, 1)_{GB}$	
	$({f 3},{f 1},{f 1})_{f D}$	$(3,0,1)_D$	
	(1, 1, 15)		
	(2, 2, 6)		
54	(1, 1, 1)		
	$(2, 2, 6)_{GB}$		
	(3, 3, 1)		
	(1, 1, 20')		
	45	$\begin{array}{c cccc} 10 & (2,2,1) \\ & (1,1,6) \\ \hline \mathbf{\overline{126}} & (1,3,\overline{10}) \\ \hline \\ \hline & (3,1,10)_{\mathbf{D}} \\ \hline & (2,2,15) \\ & (1,1,6) \\ \hline & (1,3,1) \\ \hline & (1,3,1) \\ \hline & (3,1,1)_{\mathbf{D}} \\ \hline & (1,1,15) \\ & (2,2,6) \\ \hline & 54 & (1,1,1) \\ & (2,2,6)_{GB} \\ & (3,3,1) \\ \hline \end{array}$	$\begin{array}{c ccccccccccccccccccccccccccccccccccc$

Table C.2: $SO(10) \rightarrow \mathcal{G}_{2_L 2_R 4_C D} \rightarrow \mathcal{G}_{2_L 1_R 4_C} \rightarrow SM$. The bold multiplets contribute to the RGE and others are the heavy degrees of freedom which are integrated out.

$$\Lambda_{2L}(M_I) = 2\log \frac{M_S(3,0,1)}{M_I} + 40\log \frac{M_S(3,0,10)}{M_I},$$

$$\Lambda_{1R}(M_I) = 20\log \frac{M_S(1,1,\overline{10})}{M_I},$$

$$\Lambda_{4C}(M_I) = 6\log \frac{M_S(1,1,\overline{10})}{M_I} + 6\log \frac{M_S(1,0,\overline{10})}{M_I} + 18\log \frac{M_S(3,0,10)}{M_I}.$$
 (C.5)

$$\Lambda_{2L}(M_{II}) = 0,$$

$$\Lambda_{1Y}(M_{II}) = \frac{64}{5} \log \frac{M_S\left(1, \frac{-4}{3}, \overline{6}\right)}{M_{II}},$$

$$\Lambda_{3C}(M_{II}) = 5 \log \frac{M_S\left(1, \frac{-4}{3}, \overline{6}\right)}{M_{II}}.$$
(C.6)

	2 2 () · · ·)	_	-	
	SO(10)	$\mathcal{G}_{2_L 2_R 4_C} \not\!$	$\mathcal{G}_{2_L 1_R 4_C}$	$\mathcal{G}_{2_L 1_Y 3_C}$
Scalars	10	(2 , 2 , 1)	$(2,\pm rac{1}{2},1)$	$(2,\pm rac{1}{2},1)$
		(1, 1, 6)	_	_
	$\overline{126}$	$(1,3,\overline{10})$	$(1,-1,\overline{10})$	$(1,0,1)_{GB}$
				$(1,-\frac{2}{3},\overline{3})_{GB}$
				$(1, -\frac{4}{3}, \overline{6})$
			$(1,0,\overline{10})$	
			$(1, 1, \overline{10})$	
		(3, 1, 10)		
		(2, 2, 15)		
		(1, 1, 6)		
	45	$({f 1},{f 3},{f 1})$	$(1, -1, 1)_{GB}$	
			(1, 0, 1)	
			$(1,1,1)_{GB}$	
		(3, 1, 1)		
		(1, 1, 15)		
		(2, 2, 6)		
	210	(1, 1, 1)		
		(1, 1, 15)		
		(3, 1, 15)		
		(1, 3, 15)		
		$(2, 2, 6)_{GB}$		
		(2, 2, 10)		
		$(2,2,\overline{10})$		
	210	$\begin{array}{c} (1,1,1)\\ (1,1,15)\\ (3,1,15)\\ (1,3,15)\\ (2,2,6)_{GB}\\ (2,2,10) \end{array}$		

The threshold corrections arise after integrating out the heavy scalar fields are tabulated in the Table C.3.

Table C.3: $SO(10) \rightarrow \mathcal{G}_{2_L 2_R 4_C} \not \to \mathcal{G}_{2_L 1_R 4_C} \rightarrow SM$. The bold multiplets contribute to the RGE and others are the heavy degrees of freedom which are integrated out.

$$\begin{split} \Lambda_{2L}(M_X) &= 6 \log \frac{M_S\left(2,2,6\right)}{M_X} + 2 \log \frac{M_S\left(3,1,1\right)}{M_X} + 30 \log \frac{M_S\left(3,1,15\right)}{M_X} \\ &+ 30 \log \frac{M_S\left(2,2,15\right)}{M_X} + 40 \log \frac{M_S\left(3,1,10\right)}{M_X} + 20 \log \frac{M_S\left(2,2,10\right)}{M_X}, \\ \Lambda_{2R}(M_X) &= 6 \log \frac{M_S\left(2,2,6\right)}{M_X} + 30 \log \frac{M_S\left(1,3,15\right)}{M_X} + 30 \log \frac{M_S\left(2,2,15\right)}{M_X} \\ &+ 20 \log \frac{M_S\left(2,2,10\right)}{M_X}, \end{split}$$

$$\begin{split} \Lambda_{4C}(M_X) &= \log \frac{M_S\left(1,1,6\right)}{M_X} + 4\log \frac{M_S\left(1,1,15\right)}{M_X} + 4\log \frac{M_S\left(2,2,6\right)}{M_X} \\ &+ 4\log \frac{M_S\left(1,1,15\right)}{M_X} + 12\log \frac{M_S\left(3,1,15\right)}{M_X} + 12\log \frac{M_S\left(1,3,15\right)}{M_X} \\ &+ 32\log \frac{M_S\left(2,2,15\right)}{M_X} + 2\log \frac{M_S\left(1,1,6\right)}{M_X} + 18\log \frac{M_S\left(3,1,10\right)}{M_X} \\ &+ 24\log \frac{M_S\left(2,2,10\right)}{M_X}. \end{split}$$
(C.7)

$$\Lambda_{2L}(M_I) = 0,$$

$$\Lambda_{1R}(M_I) = 20 \log \frac{M_S\left(1, 1, \overline{10}\right)}{M_I},$$

$$\Lambda_{4C}(M_I) = 6 \log \frac{M_S\left(1, 1, \overline{10}\right)}{M_I} + 6 \log \frac{M_S\left(1, 0, \overline{10}\right)}{M_I}.$$
(C.8)
Threshold corrections at M_{II}

$$\Lambda_{2L}(M_{II}) = 0,$$

$$\Lambda_{1Y}(M_{II}) = \frac{64}{5} \log \frac{M_S\left(1, \frac{-4}{3}, \overline{6}\right)}{M_{II}},$$

$$\Lambda_{3C}(M_{II}) = 5 \log \frac{M_S\left(1, \frac{-4}{3}, \overline{6}\right)}{M_{II}}.$$
(C.9)

 $\mathbf{E(6)} \rightarrow \mathcal{G}_{\mathbf{3_L3_R3_CD}} \rightarrow \mathcal{G}_{\mathbf{2_L2_R3_C1_{B-L}D}} \rightarrow \mathbf{SM}$

The threshold corrections arise after integrating out the heavy scalar fields are tabulated in the Table C.4.

$$\begin{split} \Lambda_{3L}(M_X) &= 3\log\frac{M_S\left(8,1,1\right)}{M_X} + 24\log\frac{M_S\left(8,8,1\right)}{M_X} + 24\log\frac{M_S\left(8,1,8\right)}{M_X} \\ &+ 3\log\frac{M_S\left(3,1,3\right)}{M_X} + 3\log\frac{M_S\left(3,1,3\right)}{M_X} + 24\log\frac{M_S\left(3,8,3\right)}{M_X} \\ &+ 54\log\frac{M_S\left(8,\overline{3},\overline{3}\right)}{M_X} + 30\log\frac{M_S\left(\overline{6},1,\overline{6}\right)}{M_X} + 24\log\frac{M_S\left(\overline{3},3,8\right)}{M_X} \\ &+ 3\log\frac{M_S\left(3,1,3\right)}{M_X} + 45\log\frac{M_S\left(6,\overline{3},3\right)}{M_X} + 18\log\frac{M_S\left(\overline{3},6,3\right)}{M_X} \\ &+ 18\log\frac{M_S\left(3,3,6\right)}{M_X}, \\ \Lambda_{3R}(M_X) &= 3\log\frac{M_S\left(1,8,1\right)}{M_X} + 24\log\frac{M_S\left(8,8,1\right)}{M_X} + 24\log\frac{M_S\left(1,8,8\right)}{M_X} \\ &+ 3\log\frac{M_S\left(1,\overline{3},\overline{3}\right)}{M_X} + 54\log\frac{M_S\left(3,8,3\right)}{M_X} + 3\log\frac{M_S\left(1,\overline{3},\overline{3}\right)}{M_X} \\ &+ 24\log\frac{M_S\left(8,\overline{3},\overline{3}\right)}{M_X} + 30\log\frac{M_S\left(1,6,6\right)}{M_X} + 24\log\frac{M_S\left(\overline{3},3,8\right)}{M_X} \end{split}$$

$$+ 3 \log \frac{M_S(1,\overline{3},\overline{3})}{M_X} + 18 \log \frac{M_S(6,\overline{3},3)}{M_X} + 45 \log \frac{M_S(\overline{3},6,3)}{M_X} \\ + 18 \log \frac{M_S(3,3,6)}{M_X}, \\ \Lambda_{3C}(M_X) = 3 \log \frac{M_S(1,1,8)}{M_X} + 24 \log \frac{M_S(8,1,8)}{M_X} + 24 \log \frac{M_S(1,8,8)}{M_X} \\ + 3 \log \frac{M_S(3,1,3)}{M_X} + 3 \log \frac{M_S(1,\overline{3},\overline{3})}{M_X} + 3 \log \frac{M_S(3,1,3)}{M_X} \\ + 24 \log \frac{M_S(3,8,3)}{M_X} + 3 \log \frac{M_S(1,\overline{3},\overline{3})}{M_X} + 24 \log \frac{M_S(8,\overline{3},\overline{3})}{M_X} \\ + 30 \log \frac{M_S(\overline{6},1,\overline{6})}{M_X} + 30 \log \frac{M_S(1,6,6)}{M_X} + 54 \log \frac{M_S(\overline{3},3,8)}{M_X} \\ + 3 \log \frac{M_S(3,1,3)}{M_X} + 3 \log \frac{M_S(1,\overline{3},\overline{3})}{M_X} + 18 \log \frac{M_S(6,\overline{3},3)}{M_X} \\ \end{pmatrix}$$

$$\begin{split} \Lambda_{2L}(M_I) &= 1 \log \frac{M_S\left(2,1,1,1\right)}{M_I} + 1 \log \frac{M_S\left(2,1,1,1\right)}{M_I} + 2 \log \frac{M_S\left(2,2,1,0\right)}{M_I} \\ &+ 3 \log \frac{M_S\left(2,3,1,-1\right)}{M_I} + 4 \log \frac{M_S\left(3,1,1,2\right)}{M_I} + 12 \log \frac{M_S\left(3,3,1,0\right)}{M_I} \\ &+ 2 \log \frac{M_S\left(2,2,1,0\right)}{M_I} + 4 \log \frac{M_F\left(2,2,1,0\right)}{M_I}, \\ \Lambda_{2R}(M_I) &= 1 \log \frac{M_S\left(1,2,1,-1\right)}{M_I} + 1 \log \frac{M_S\left(3,3,1,0\right)}{M_I} + 2 \log \frac{M_S\left(2,2,1,0\right)}{M_I} \\ &+ 8 \log \frac{M_S\left(2,3,1,-1\right)}{M_I} + 12 \log \frac{M_S\left(3,3,1,0\right)}{M_I} + 2 \log \frac{M_S\left(2,2,1,0\right)}{M_I} \\ &+ 4 \log \frac{M_F\left(2,2,1,0\right)}{M_I}, \\ \Lambda_{3C}(M_I) &= 4 \log \frac{M_F\left(1,1,3,\frac{-2}{3}\right)}{M_I}, \\ \Lambda_{1LR}(M_I) &= \frac{3}{8} \left(4 \log \frac{M_S\left(2,1,1,1\right)}{M_I} + 4 \log \frac{M_S\left(2,3,1,-1\right)}{M_I} + 2 \log \frac{M_S\left(2,1,1,1\right)}{M_I} \\ &+ 4 \log \frac{M_S\left(1,2,1,-1\right)}{M_I} + 12 \log \frac{M_S\left(2,3,1,-1\right)}{M_I} + 2 \log \frac{M_S\left(3,1,1,2\right)}{M_I} \\ &+ 4 \log \frac{M_S\left(1,2,1,-1\right)}{M_I} + 12 \log \frac{M_S\left(2,3,1,-1\right)}{M_I} + 2 \log \frac{M_S\left(3,1,1,2\right)}{M_I} \\ &+ \frac{32}{3} \log \frac{M_F\left(1,1,3,\frac{-2}{3}\right)}{M_I}\right). \end{split}$$
(C.11)

$$\Lambda_{2L}(M_{II}) = 4 \log \frac{M_S(3,1,1)}{M_{II}},$$

$$\Lambda_{1Y}(M_{II}) = \frac{3}{5} \left(8 \log \frac{M_S(1,-2,1)}{M_{II}} + 6 \log \frac{M_S(3,1,1)}{M_{II}} \right),$$

$$\Lambda_{3C}(M_{II}) = 0.$$
(C.12)

		2	2	2
	E(6)	$\mathcal{G}_{3_L 3_R 3_C D}$	$\mathcal{G}_{2_L 2_R 3_C 1_{B-L} D}$	$\mathcal{G}_{2_L 1_Y 3_C}$
Fermions	27	$({f \bar 3},{f 3},{f 1})$	(1, 1, 1, 0)	
			$({f 1},{f 2},{f 1},{f 1})$	(1, 1, 1)
				(1, 0, 1)
			(2, 1, 1, -1)	$(2, -\frac{1}{2}, 1)$
			(2, 2, 1, 0)	. 1 .
		$({f 3},{f 1},{f 3})$	$(2,1,3,rac{1}{3})$	$(2, \frac{1}{6}, 3)$
			$(1,1,3,-\frac{2}{3})$ $(1,2,\overline{3},-\frac{1}{3})$	
		$(1,\overline{3},\overline{3})$	$({f 1},{f 2},{f 3},-{f 1\over 3})$	$(1, -\frac{2}{3}, \overline{3})$
				$(1, \frac{1}{3}, \overline{3})$
~ .		(=)	$(1,1,\overline{3},\frac{2}{3})$	(1
Scalars	27	$(ar{3}, 3, 1)$	(2, 2, 1, 0)	$(2,\pm \mathbf{rac{1}{2}},1)$
			(1, 1, 1, 0)	
			(1, 2, 1, 1)	
			(2, 1, 1, -1)	
		(3, 1, 3)		
	051/	$(1,\overline{3},\overline{3})$		
	351'	$({f 6},{f \overline 6},{f 1})$	$({f 1},{f 3},{f 1},-{f 2})$	$(1,0,1)_{GB}$
				$(1, -1, 1)_{GB}$
			(0,1,1,0)	(1, -2, 1)
			$(3, 1, 1, 2)_{\mathbf{D}}$	(3, 1, 1)
			(1, 1, 1, 0)	
			(1, 2, 1, -1)	
			(2, 1, 1, 1)	
			(2, 2, 1, 0)	
			(2,3,1,-1)	
			(3, 2, 1, 1)	
		$(\overline{a}, 1, \overline{a})$	(3, 3, 1, 0)	
		$(\overline{6}, 1, \overline{6})$		
		(1, 6, 6)		
		$(\overline{3}, 3, 1)$		
		(3, 1, 3)		
		$(1,\overline{3},\overline{3})$		
		(3, 8, 3)		
		$(8,\overline{3},\overline{3})$		
		$(\overline{3},3,8)$		
	27	$(ar{3},3,1)$	(1, 1, 1, 0)	
			$(1,2,1,1)_{GB}$	
			$(2,1,1,-1)_{GB}$	
		(0,1,0)	(2, 2, 1, 0)	
		(3, 1, 3)		
		$(1,\overline{3},\overline{3})$		

Table	C.4 :	(To be	continued)
-------	--------------	--------	------------

	E(6)	$\mathcal{G}_{3_L 3_R 3_C D}$	$\mathcal{G}_{2_L 2_R 3_C 1_{B-L} D}$	$\mathcal{G}_{2_L 1_Y 3_C}$
Scalars	650	(1, 1, 1)		
		(1,1,1)		
		(8, 1, 1)		
		(1, 8, 1)		
		(1, 1, 8)		
		$(3,3,\overline{3})_{GB}$		
		$(3,3,\overline{3})_{GB}$		
		$(\overline{3},\overline{3},3)_{GB}$		
		$(\overline{3},\overline{3},3)_{GB}$		
		$(6,\overline{3},3)$		
		$(\overline{3}, 6, 3)$		
		$(\overline{6},3,\overline{3})$		
		$(3,\overline{6},\overline{3})$		
		$(\overline{3},\overline{3},\overline{6})$		
		(3,3,6)		
		(8, 8, 1)		
		(8,1,8)		
		(1, 8, 8)		

Table C.4: $E(6) \to \mathcal{G}_{3_L 3_R 3_C D} \to \mathcal{G}_{2_L 2_R 3_C 1_{B-L} D} \to SM$. The bold multiplets contribute to the RGE and others are the heavy degrees of freedom which are integrated out.

Gauge group	Dimension of representation (R)	Normalisation of representation $(\operatorname{Tr} t_R^2)$
SU(2)	2	$\frac{1}{2}$
	3	2
SU(3)	3	$\frac{1}{2}$
	6	$\frac{5}{2}$
	8	3
	10	$\frac{15}{2}$
SU(4)	4	$\frac{1}{2}$
	6	1
	10	3
	15	4
	20	$\frac{13}{2}$
	20'	8
	20"	$\frac{21}{2}$

D Normalisation of the representations

Table D.1: Normalisation of the representations of different SU(N) groups.

E GUT normalisation of the abelian charges

Breaking pattern	Branching rule	U(1) charge normalization
$SU(2)_R \to U(1)_R$	$2 = (\frac{1}{2}) \oplus (-\frac{1}{2})$	1
$SU(3)_{L,R} \to SU(2)_{L,R} \otimes U(1)_{L,R}$	$3 = (1, -\frac{4}{3\sqrt{2}}) \oplus (2, \frac{2}{3\sqrt{2}})$	$\sqrt{\frac{3}{8}}$
$SU(4)_C \to SU(3)_C \otimes U(1)_{B-L}$	$4 = (1, -1) \oplus (3, \frac{1}{3})$	$\sqrt{\frac{3}{8}}$
$E(6) \to SO(10) \otimes U(1)_X$	$27 = (1,4) \oplus (10,-2) \oplus (16,1)$	$\frac{1}{2\sqrt{6}}$

Table E.1: Normalizations of the abelian charges embedded in unified groups. In GUTs the hypercharge (Y) is normalized by $\sqrt{(3/5)}$.

References

- [1] Super-Kamiokande Collaboration, K. Abe et al., Search for proton decay via $p \to e^+\pi^0$ and $p \to \mu^+\pi^0$ in 0.31 megaton-years exposure of the Super-Kamiokande water Cherenkov detector, Phys. Rev. D95 (2017), no. 1 012004, [arXiv:1610.03597].
- [2] Super-Kamiokande Collaboration, K. Abe et al., Search for nucleon decay via $n \to \overline{\nu}\pi^0$ and $p \to \overline{\nu}\pi^+$ in super-kamiokande, Phys. Rev. Lett. 113 (Sep. 2014) 121802.
- [3] **Super-Kamiokande** Collaboration, K. Abe et al., Search for proton decay via $p \rightarrow \nu K^+$ using 260 kiloton · year data of super-kamiokande, Phys. Rev. D **90** (Oct, 2014) 072005.

- [4] Super-Kamiokande Collaboration, V. Takhistov, Review of Nucleon Decay Searches at Super-Kamiokande, in Proceedings, 51st Rencontres de Moriond on Electroweak Interactions and Unified Theories: La Thuile, Italy, March 12-19, 2016, pp. 437–444, 2016. arXiv:1605.03235.
- [5] Hyper-Kamiokande Proto Collaboration, M. Yokoyama, The Hyper-Kamiokande Experiment, in Proceedings, Prospects in Neutrino Physics (NuPhys2016): London, UK, December 12-14, 2016, 2017. arXiv:1705.00306.
- [6] **DUNE** Collaboration, R. Acciarri et al., Long-Baseline Neutrino Facility (LBNF) and Deep Underground Neutrino Experiment (DUNE), arXiv:1512.06148.
- [7] J. Chakrabortty, R. Maji, S. K. Patra, T. Srivastava, and S. Mohanty, Roadmap of left-right models based on GUTs, Phys. Rev. D97 (2018), no. 9 095010, [arXiv:1711.11391].
- [8] R. N. Mohapatra and J. C. Pati, A Natural Left-Right Symmetry, Phys. Rev. D11 (1975) 2558.
- [9] G. Senjanovic and R. N. Mohapatra, Exact Left-Right Symmetry and Spontaneous Violation of Parity, Phys. Rev. D12 (1975) 1502.
- G. Senjanovic, Spontaneous Breakdown of Parity in a Class of Gauge Theories, Nucl. Phys. B153 (1979) 334–364.
- [11] D. Chang, R. N. Mohapatra, and M. K. Parida, Decoupling Parity and SU(2)-R Breaking Scales: A New Approach to Left-Right Symmetric Models, Phys. Rev. Lett. 52 (1984) 1072.
- [12] D. Chang, R. N. Mohapatra, and M. K. Parida, A New Approach to Left-Right Symmetry Breaking in Unified Gauge Theories, Phys. Rev. D30 (1984) 1052.
- [13] H. Fritzsch and P. Minkowski, Unified Interactions of Leptons and Hadrons, Annals Phys. 93 (1975) 193-266.
- [14] G. Lazarides, Q. Shafi, and C. Wetterich, Proton Lifetime and Fermion Masses in an SO(10) Model, Nucl. Phys. B181 (1981) 287–300.
- [15] T. E. Clark, T.-K. Kuo, and N. Nakagawa, A SO(10) SUPERSYMMETRIC GRAND UNIFIED THEORY, Phys. Lett. 115B (1982) 26–28.
- [16] C. S. Aulakh and R. N. Mohapatra, Implications of Supersymmetric SO(10) Grand Unification, Phys. Rev. D28 (1983) 217.
- [17] J. L. Hewett, T. G. Rizzo, and J. A. Robinson, Low-energy Phenomenology of Some Supersymmetric E6 Breaking Patterns, Phys. Rev. D34 (1986) 2179. [Phys. Rev.D33,1476(1986)].
- [18] N. G. Deshpande, E. Keith, and P. B. Pal, Implications of LEP results for SO(10) grand unification, Phys. Rev. D46 (1993) 2261–2264.
- [19] U. Amaldi, W. de Boer, and H. Furstenau, Comparison of grand unified theories with electroweak and strong coupling constants measured at LEP, Phys. Lett. B260 (1991) 447–455.
- [20] P. Q. Hung and P. Mosconi, E(6) unification in a model of dark energy and dark matter, hep-ph/0611001.
- [21] R. Howl and S. F. King, Minimal E(6) Supersymmetric Standard Model, JHEP 01 (2008) 030, [arXiv:0708.1451].

- [22] J. Chakrabortty and A. Raychaudhuri, A Note on dimension-5 operators in GUTs and their impact, Phys. Lett. B673 (2009) 57–62, [arXiv:0812.2783].
- [23] S. Bertolini, L. Di Luzio, and M. Malinsky, On the vacuum of the minimal nonsupersymmetric SO(10) unification, Phys. Rev. D81 (2010) 035015, [arXiv:0912.1796].
- [24] J. Chakrabortty, S. Goswami, and A. Raychaudhuri, An SO(10) model with adjoint fermions for double seesaw neutrino masses, Phys. Lett. B698 (2011) 265–270, [arXiv:1012.2715].
- [25] V. De Romeri, M. Hirsch, and M. Malinsky, Soft masses in SUSY SO(10) GUTs with low intermediate scales, Phys. Rev. D84 (2011) 053012, [arXiv:1107.3412].
- [26] C. Arbeláez, M. Hirsch, M. Malinský, and J. C. Romão, LHC-scale left-right symmetry and unification, Phys. Rev. D89 (2014), no. 3 035002, [arXiv:1311.3228].
- [27] J. Chakrabortty and A. Raychaudhuri, Dimension-5 operators and the unification condition in SO(10) and E(6), arXiv:1006.1252.
- [28] S. Patra, F. S. Queiroz, and W. Rodejohann, Stringent Dilepton Bounds on Left-Right Models using LHC data, Phys. Lett. B752 (2016) 186–190, [arXiv:1506.03456].
- [29] T. Bandyopadhyay, B. Brahmachari, and A. Raychaudhuri, *Implications of the CMS search* for W_R on grand unification, JHEP **02** (2016) 023, [arXiv:1509.03232].
- [30] K. S. Babu, B. Bajc, and S. Saad, New Class of SO(10) Models for Flavor, Phys. Rev. D94 (2016), no. 1 015030, [arXiv:1605.05116].
- [31] T. Bandyopadhyay and A. Raychaudhuri, Left-right model with TeV fermionic dark matter and unification, Phys. Lett. B771 (2017) 206-212, [arXiv:1703.08125].
- [32] F. Gursey, P. Ramond, and P. Sikivie, A Universal Gauge Theory Model Based on E6, Phys. Lett. 60B (1976) 177–180.
- [33] Y. Achiman and B. Stech, Quark Lepton Symmetry and Mass Scales in an E6 Unified Gauge Model, Phys. Lett. 77B (1978) 389–393.
- [34] J. Chakrabortty, S. Mohanty, and S. Rao, Non-universal gaugino mass GUT models in the light of dark matter and LHC constraints, JHEP 02 (2014) 074, [arXiv:1310.3620].
- [35] D. J. Miller and A. P. Morais, Supersymmetric SO(10) Grand Unification at the LHC and Beyond, JHEP 12 (2014) 132, [arXiv:1408.3013].
- [36] J. Chakrabortty, A. Choudhury, and S. Mondal, Non-universal Gaugino mass models under the lamppost of muon (g-2), JHEP 07 (2015) 038, [arXiv:1503.08703].
- [37] I. Gogoladze, F. Nasir, Q. Shafi, and C. S. Un, Nonuniversal Gaugino Masses and Muon g-2, Phys. Rev. D90 (2014), no. 3 035008, [arXiv:1403.2337].
- [38] J. E. Younkin and S. P. Martin, Non-universal gaugino masses, the supersymmetric little hierarchy problem, and dark matter, Phys. Rev. D85 (2012) 055028, [arXiv:1201.2989].
- [39] X. Calmet and T.-C. Yang, Gravitational Corrections to Fermion Masses in Grand Unified Theories, Phys. Rev. D84 (2011) 037701, [arXiv:1105.0424].
- [40] F. Wang, Supersymmetry Breaking Scalar Masses and Trilinear Soft Terms From High-Dimensional Operators in E₆ SUSY GUT, Nucl. Phys. B851 (2011) 104–142, [arXiv:1103.0069].
- [41] S. Biswas, J. Chakrabortty, and S. Roy, Multi-photon signal in supersymmetry comprising non-pointing photon(s) at the LHC, Phys. Rev. D83 (2011) 075009, [arXiv:1010.0949].

- [42] M. Atkins and X. Calmet, Unitarity bounds on low scale quantum gravity, Eur. Phys. J. C70 (2010) 381–388, [arXiv:1005.1075].
- [43] S. J. King, S. F. King, and S. Moretti, SO(10) inspired Z' models at the LHC, Phys. Rev. D97 (2018), no. 11 115027, [arXiv:1712.01279].
- [44] R. N. Mohapatra and G. Senjanovic, Neutrino Mass and Spontaneous Parity Violation, Phys. Rev. Lett. 44 (1980) 912.
- [45] B. Bajc, G. Senjanovic, and F. Vissani, b tau unification and large atmospheric mixing: A Case for noncanonical seesaw, Phys. Rev. Lett. 90 (2003) 051802, [hep-ph/0210207].
- [46] H. S. Goh, R. N. Mohapatra, and S.-P. Ng, Minimal SUSY SO(10) model and predictions for neutrino mixings and leptonic CP violation, Phys. Rev. D68 (2003) 115008, [hep-ph/0308197].
- [47] S. F. King and G. G. Ross, Fermion masses and mixing angles from SU (3) family symmetry and unification, Phys. Lett. B574 (2003) 239–252, [hep-ph/0307190].
- [48] H. S. Goh, R. N. Mohapatra, and S.-P. Ng, Minimal SUSY SO(10), b tau unification and large neutrino mixings, Phys. Lett. B570 (2003) 215–221, [hep-ph/0303055].
- [49] R. N. Mohapatra, M. K. Parida, and G. Rajasekaran, High scale mixing unification and large neutrino mixing angles, Phys. Rev. D69 (2004) 053007, [hep-ph/0301234].
- [50] S. Bertolini, M. Frigerio, and M. Malinsky, Fermion masses in SUSY SO(10) with type II seesaw: A Non-minimal predictive scenario, Phys. Rev. D70 (2004) 095002, [hep-ph/0406117].
- [51] P. S. B. Dev and R. N. Mohapatra, TeV Scale Inverse Seesaw in SO(10) and Leptonic Non-Unitarity Effects, Phys. Rev. D81 (2010) 013001, [arXiv:0910.3924].
- [52] A. S. Joshipura, B. P. Kodrani, and K. M. Patel, Fermion Masses and Mixings in a mu-tau symmetric SO(10), Phys. Rev. D79 (2009) 115017, [arXiv:0903.2161].
- [53] K. M. Patel, An SO(10)XS4 Model of Quark-Lepton Complementarity, Phys. Lett. B695 (2011) 225–230, [arXiv:1008.5061].
- [54] S. Blanchet, P. S. B. Dev, and R. N. Mohapatra, Leptogenesis with TeV Scale Inverse Seesaw in SO(10), Phys. Rev. D82 (2010) 115025, [arXiv:1010.1471].
- [55] P. S. Bhupal Dev, R. N. Mohapatra, and M. Severson, Neutrino Mixings in SO(10) with Type II Seesaw and θ_{13} , Phys. Rev. **D84** (2011) 053005, [arXiv:1107.2378].
- [56] A. S. Joshipura and K. M. Patel, Fermion Masses in SO(10) Models, Phys. Rev. D83 (2011) 095002, [arXiv:1102.5148].
- [57] P. S. Bhupal Dev, B. Dutta, R. N. Mohapatra, and M. Severson, θ_{13} and Proton Decay in a Minimal SO(10) × S₄ model of Flavor, Phys. Rev. **D86** (2012) 035002, [arXiv:1202.4012].
- [58] D. Meloni, T. Ohlsson, and S. Riad, Effects of intermediate scales on renormalization group running of fermion observables in an SO(10) model, JHEP 12 (2014) 052, [arXiv:1409.3730].
- [59] K. S. Babu, B. Bajc, and S. Saad, Yukawa Sector of Minimal SO(10) Unification, JHEP 02 (2017) 136, [arXiv:1612.04329].
- [60] D. Meloni, T. Ohlsson, and S. Riad, Renormalization Group Running of Fermion Observables in an Extended Non-Supersymmetric SO(10) Model, JHEP 03 (2017) 045, [arXiv:1612.07973].

- [61] P. Fileviez Pérez, A. Gross, and C. Murgui, Seesaw scale, unification, and proton decay, Phys. Rev. D98 (2018), no. 3 035032, [arXiv:1804.07831].
- [62] K. S. Babu and S. Khan, Minimal nonsupersymmetric SO(10) model: Gauge coupling unification, proton decay, and fermion masses, Phys. Rev. D92 (2015), no. 7 075018, [arXiv:1507.06712].
- [63] N. Nagata, K. A. Olive, and J. Zheng, Weakly-Interacting Massive Particles in Non-supersymmetric SO(10) Grand Unified Models, JHEP 10 (2015) 193, [arXiv:1509.00809].
- [64] C. Garcia-Cely and J. Heeck, *Phenomenology of left-right symmetric dark matter*, arXiv:1512.03332. [JCAP1603,021(2016)].
- [65] T. D. Brennan, Two Loop Unification of Non-SUSY SO(10) GUT with TeV Scalars, Phys. Rev. D95 (2017), no. 6 065008, [arXiv:1503.08849].
- [66] S. M. Boucenna, M. B. Krauss, and E. Nardi, Dark matter from the vector of SO (10), Phys. Lett. B755 (2016) 168–176, [arXiv:1511.02524].
- [67] Y. Mambrini, N. Nagata, K. A. Olive, J. Quevillon, and J. Zheng, Dark matter and gauge coupling unification in nonsupersymmetric SO(10) grand unified models, Phys. Rev. D91 (2015), no. 9 095010, [arXiv:1502.06929].
- [68] M. K. Parida, B. P. Nayak, R. Satpathy, and R. L. Awasthi, Standard Coupling Unification in SO(10), Hybrid Seesaw Neutrino Mass and Leptogenesis, Dark Matter, and Proton Lifetime Predictions, JHEP 04 (2017) 075, [arXiv:1608.03956].
- [69] N. Nagata, K. A. Olive, and J. Zheng, Asymmetric Dark Matter Models in SO(10), JCAP 1702 (2017), no. 02 016, [arXiv:1611.04693].
- [70] B. Sahoo, M. K. Parida, and M. Chakraborty, A Benchmark Model from SO(10): Dark Matter Decay for IceCube Neutrinos and Verifiable Proton Decay, arXiv:1707.01286.
- [71] C. Arbeláez, M. Hirsch, and D. Restrepo, Fermionic triplet dark matter in an SO(10)-inspired left right model, Phys. Rev. D95 (2017), no. 9 095034, [arXiv:1703.08148].
- [72] A. Ernst, A. Ringwald, and C. Tamarit, Axion Predictions in $SO(10) \times U(1)_{PQ}$ Models, JHEP 02 (2018) 103, [arXiv:1801.04906].
- [73] W. Ahmed and A. Karozas, Inflation from a no-scale supersymmetric $SU(4)_c \times SU(2)_L \times SU(2)_R$ model, Phys. Rev. **D98** (2018), no. 2 023538, [arXiv:1804.04822].
- [74] M. K. Parida and R. Satpathy, High Scale Type-II Seesaw, Dominant Double Beta Decay within Cosmological Bound and Verifiable LFV Decays in SU(5), arXiv:1809.06612.
- [75] I. Garg and U. A. Yajnik, Topological pseudodefects of a supersymmetric SO(10) model and cosmology, Phys. Rev. D98 (2018), no. 6 063523, [arXiv:1802.03915].
- [76] S. Ferrari, T. Hambye, J. Heeck, and M. H. G. Tytgat, SO(10) paths to dark matter, arXiv:1811.07910.
- [77] W. E. Caswell, Asymptotic Behavior of Nonabelian Gauge Theories to Two Loop Order, Phys. Rev. Lett. 33 (1974) 244.
- [78] D. R. T. Jones, Two Loop Diagrams in Yang-Mills Theory, Nucl. Phys. B75 (1974) 531.
- [79] D. R. T. Jones, The Two Loop beta Function for a $G(1) \times G(2)$ Gauge Theory, Phys. Rev. **D25** (1982) 581.

- [80] R. Slansky, Group Theory for Unified Model Building, Phys. Rept. 79 (1981) 1–128.
- [81] M. E. Machacek and M. T. Vaughn, Two Loop Renormalization Group Equations in a General Quantum Field Theory. 1. Wave Function Renormalization, Nucl. Phys. B222 (1983) 83–103.
- [82] M. E. Machacek and M. T. Vaughn, Two Loop Renormalization Group Equations in a General Quantum Field Theory. 2. Yukawa Couplings, Nucl. Phys. B236 (1984) 221–232.
- [83] M. E. Machacek and M. T. Vaughn, Two Loop Renormalization Group Equations in a General Quantum Field Theory. 3. Scalar Quartic Couplings, Nucl. Phys. B249 (1985) 70–92.
- [84] L. J. Hall, Grand Unification of Effective Gauge Theories, Nucl. Phys. B178 (1981) 75–124.
- [85] S. Weinberg, Effective gauge theories, Physics Letters B 91 (1980), no. 1 51 55.
- [86] D. Chang, R. N. Mohapatra, J. Gipson, R. E. Marshak, and M. K. Parida, Experimental Tests of New SO(10) Grand Unification, Phys. Rev. D31 (1985) 1718.
- [87] M. Binger and S. J. Brodsky, Physical renormalization schemes and grand unification, Phys. Rev. D69 (2004) 095007, [hep-ph/0310322].
- [88] S. Bertolini, L. Di Luzio, and M. Malinsky, Intermediate mass scales in the non-supersymmetric SO(10) grand unification: A Reappraisal, Phys. Rev. D80 (2009) 015013, [arXiv:0903.4049].
- [89] P. Langacker and N. Polonsky, Uncertainties in coupling constant unification, Phys. Rev. D47 (1993) 4028–4045, [hep-ph/9210235].
- [90] M. L. Kynshi and M. K. Parida, Higgs scalar in the grand desert with observable proton lifetime in su(5) and small neutrino masses in so(10), Phys. Rev. D 47 (Jun, 1993) R4830–R4834.
- [91] R. N. Mohapatra and M. K. Parida, Threshold effects on the mass-scale predictions in so(10) models and solar-neutrino puzzle, Phys. Rev. D 47 (Jan, 1993) 264–272.
- [92] M. L. Kynshi and M. K. Parida, Threshold effects on intermediate mass and proton lifetime predictions in su(5) with split multiplets, Phys. Rev. D 49 (Apr, 1994) 3711–3720.
- [93] M. K. Parida, Threshold effects in SUSY and nonSUSY GUTs, Pramana 45 (1995) S209–S228.
- [94] T. Li, D. V. Nanopoulos, and J. W. Walker, Fast proton decay, Phys. Lett. B693 (2010) 580-583, [arXiv:0910.0860].
- [95] S. Bertolini, L. Di Luzio, and M. Malinsky, Seesaw Scale in the Minimal Renormalizable SO(10) Grand Unification, Phys. Rev. D85 (2012) 095014, [arXiv:1202.0807].
- [96] S. Bertolini, L. Di Luzio, and M. Malinsky, Light color octet scalars in the minimal SO(10) grand unification, Phys. Rev. D87 (2013), no. 8 085020, [arXiv:1302.3401].
- [97] J. Schwichtenberg, Gauge Coupling Unification without Supersymmetry, arXiv:1808.10329.
- [98] G. Lazarides, M. Magg, and Q. Shafi, Phase Transitions and Magnetic Monopoles in SO(10), Phys. Lett. 97B (1980) 87–92.
- [99] G. Lazarides, Q. Shafi, and T. F. Walsh, Cosmic Strings and Domains in Unified Theories, Nucl. Phys. B195 (1982) 157–172.

- [100] T. W. B. Kibble, G. Lazarides, and Q. Shafi, Strings in SO(10), Phys. Lett. 113B (1982) 237–239.
- [101] P. Bhattacharjee, C. T. Hill, and D. N. Schramm, Grand unified theories, topological defects, and ultrahigh-energy cosmic rays, Phys. Rev. Lett. 69 (Jul, 1992) 567–570.
- [102] A.-C. Davis and R. Jeannerot, Scattering off an SO(10) cosmic string, Phys. Rev. D52 (1995) 1944–1954, [hep-ph/9409302].
- [103] A.-C. Davis and R. Jeannerot, Constraining supersymmetric SO(10) models, Phys. Rev. D52 (1995) 7220–7231, [hep-ph/9501275].
- [104] R. Jeannerot, J. Rocher, and M. Sakellariadou, How generic is cosmic string formation in SUSY GUTs, Phys. Rev. D68 (2003) 103514, [hep-ph/0308134].
- [105] G. Lazarides and Q. Shafi, The Fate of Primordial Magnetic Monopoles, Phys. Lett. 94B (1980) 149–152.
- [106] T. W. B. Kibble, G. Lazarides, and Q. Shafi, Walls Bounded by Strings, Phys. Rev. D26 (1982) 435.
- [107] E. J. Weinberg, D. London, and J. L. Rosner, Magnetic Monopoles With Z(n) Charges, Nucl. Phys. B236 (1984) 90–108.
- [108] T. Vachaspati, Formation of topological defects, in High-energy physics and cosmology. Proceedings, Summer School, Trieste, Italy, June 2-July 4, 1997, pp. 446–479, 1997. hep-ph/9710292.
- [109] M. Goldhaber, P. Langacker, and R. Slansky, Is the Proton Stable?, Science 210 (1980) 851–860.
- [110] P. Langacker, Grand Unified Theories and Proton Decay, Phys. Rept. 72 (1981) 185.
- [111] S. Weinberg, Baryon and Lepton Nonconserving Processes, Phys. Rev. Lett. 43 (1979) 1566–1570.
- [112] F. Wilczek and A. Zee, Operator Analysis of Nucleon Decay, Phys. Rev. Lett. 43 (1979) 1571–1573.
- [113] S. Weinberg, Varieties of Baryon and Lepton Nonconservation, Phys. Rev. D22 (1980) 1694.
- [114] L. F. Abbott and M. B. Wise, The Effective Hamiltonian for Nucleon Decay, Phys. Rev. D22 (1980) 2208.
- [115] W. Lucha, Proton Decay in Grand Unified Theories, Fortsch. Phys. 33 (1985) 547.
 [Erratum: Fortsch. Phys.34,10(1986)].
- [116] P. Nath and P. Fileviez Perez, Proton stability in grand unified theories, in strings and in branes, Phys. Rept. 441 (2007) 191–317, [hep-ph/0601023].
- [117] P. Fileviez Perez, Fermion mixings versus d = 6 proton decay, Phys. Lett. B595 (2004) 476-483, [hep-ph/0403286].
- [118] Particle Data Group Collaboration, M. Tanabashi et al., Review of Particle Physics, Phys. Rev. D98 (2018), no. 3 030001.
- [119] T. Nihei and J. Arafune, The Two loop long range effect on the proton decay effective Lagrangian, Prog. Theor. Phys. 93 (1995) 665–669, [hep-ph/9412325].

- [120] A. J. Buras, J. R. Ellis, M. K. Gaillard, and D. V. Nanopoulos, Aspects of the Grand Unification of Strong, Weak and Electromagnetic Interactions, Nucl. Phys. B135 (1978) 66–92.
- [121] J. T. Goldman and D. A. Ross, How Accurately Can We Estimate the Proton Lifetime in an SU(5) Grand Unified Model?, Nucl. Phys. B171 (1980) 273–300.
- [122] W. E. Caswell, J. Milutinovic, and G. Senjanovic, Predictions of Left-right Symmetric Grand Unified Theories, Phys. Rev. D26 (1982) 161.
- [123] M. Daniel and J. Peñarrocha, Next to leading enhancement factor for proton decay in su5, Physics Letters B 127 (1983), no. 3 219 – 223.
- [124] L. E. Ibanez and C. Munoz, Enhancement Factors for Supersymmetric Proton Decay in the Wess-Zumino Gauge, Nucl. Phys. B245 (1984) 425–435.
- [125] C. Muñoz, Enhancement factors for supersymmetric proton decay in su(5) and so(10) with superfield techniques, Physics Letters B 177 (1986), no. 1 55 – 59.
- [126] M. Machacek, The Decay Modes of the Proton, Nucl. Phys. B159 (1979) 37–55.
- [127] M. Claudson, M. B. Wise, and L. J. Hall, Chiral lagrangian for deep mine physics, Nuclear Physics B 195 (1982), no. 2 297 – 307.
- [128] S. Chadha and M. Daniel, Chiral lagrangian calculation of nucleon branching ratios in the supersymmetric su(5) model, Physics Letters B 137 (1984), no. 5 374 – 378.
- [129] (JLQCD Collaboration) Collaboration, S. Aoki, M. Fukugita, S. Hashimoto, K.-I. Ishikawa, N. Ishizuka, Y. Iwasaki, K. Kanaya, T. Kaneda, S. Kaya, Y. Kuramashi, M. Okawa, T. Onogi, S. Tominaga, N. Tsutsui, A. Ukawa, N. Yamada, and T. Yoshié, Nucleon decay matrix elements from lattice qcd, Phys. Rev. D 62 (Jun, 2000) 014506.
- [130] Y. Aoki, C. Dawson, J. Noaki, and A. Soni, Proton decay matrix elements with domain-wall fermions, Phys. Rev. D 75 (Jan, 2007) 014507.
- [131] RBC and UKQCD Collaborations Collaboration, Y. Aoki, E. Shintani, and A. Soni, Proton decay matrix elements on the lattice, Phys. Rev. D 89 (Jan, 2014) 014505.
- [132] Y. Aoki, T. Izubuchi, E. Shintani, and A. Soni, Improved lattice computation of proton decay matrix elements, Phys. Rev. D96 (2017), no. 1 014506, [arXiv:1705.01338].