# Design of $N_nH_{3n+1}^+$ Series of "Non-Metallic" Superalkali Cations

Ambrish Kumar Srivastava

Department of Physics, DDU Gorakhpur University, Gorakhpur- 273009, India

E-mail: <a href="mailto:ambrishphysics@gmail.com">ambrishphysics@gmail.com</a>; <a href="mailto:aks.ddugu@gmail.com">aks.ddugu@gmail.com</a>;

#### Abstract

The species with lower ionization energy than alkali atoms are referred to as superalkalis. Typical superalkalis include a central electronegative core with excess metal ligands. We propose a new series of "non-metallic"  $N_n H_{3n+1}^+$  superalkali cations using MP2/6-311++G(d,p) level. These cations are designed by successive replacement of H-ligands of ammonium cation (NH<sub>4</sub><sup>+</sup>) by ammonium (NH<sub>4</sub>) moieties. The resulting  $N_n H_{3n+1}^+$  cations, which can be expressed in the form of  $[NH_4 (n-1)NH_3]^+$  complexes, possess a number of unusual N-H···N type of partially covalent H-bonds, with the interacting energy in the range 7.8-24.3 kcal/mol. These cations are stable against loss of a proton  $(N_nH_{3n}+H^+)$  and loss of ammonia  $[(n-1)NH_3+NH_4^+]$ . The vertical electron affinities  $(EA_v)$  of  $N_nH_{3n+1}^+$  decreases monotonically from 4.39 eV from n = 1 to 2.39 eV for n = 5, which suggest their superalkali nature. This can be explained on the basis of electron localization on core (central) N-atom  $(Q_c)$ , as EA<sub>v</sub> correlates linearly with  $Q_c$ . We have also demonstrated that this series may be continued to obtain new superalkali cations with even lower EA<sub>v</sub>, by exemplifying  $N_9H_{28}^+$ with the EA<sub>v</sub> of 1.84 eV.  $N_9H_{28}^+$  is stabilized by four partially covalent H-bonds (8.5) kcal/mol each) and four electrostatic H-bonds (0.4 kcal/mol each). This led to an exponential relation between  $EA_v$  and *n*, which may provide an approximate  $EA_v$  of for any value of *n* in  $N_n H_{3n+1}^+$  series.

**Keywords:** Superalkali, Ammonium, Vertical electron affinity, Hydrogen bonds, *Ab initio* calculations.

## 1. Introduction

The species with lower ionization energy (IE) than alkali atoms are referred to as superalkalis. According to Gutsev and Boldyrev,<sup>1</sup> such species can be designed by a central electronegative atom (X) with excess electropositive ligands (M), assuming a general formula of  $XM_{k+1}^+$ , where k is the valance of X. Typical examples of superalkali cations include FLi<sub>2</sub><sup>+</sup>, OLi<sub>3</sub><sup>+</sup>, NLi<sub>4</sub><sup>+</sup> etc. Superalkalis are hypervalent clusters possessing an excess electron and hence, strong reducing capability. Consequently, superalkalis can be employed in the formation of a variety of charge transfer species with unusual properties. For instance, their applications in the design of superbases with strong basicity,<sup>2,3</sup> supersalts with tailored properties,<sup>4-6</sup> alkalides with negatively charged alkali metals,<sup>7,8</sup> etc. have been extensively studied. Owing to interesting properties of superalkalis and their compounds, new classes of superalkalis have been continuously explored.<sup>9-15</sup> Tong et al. have reported binuclear superalkali cations  $M_2Li_{2k+1}^+$ , where k is valence of M (= F, O, N and C)<sup>10</sup> as well as polynuclear superalkali cations  $YLi_3^+$  using various functional groups (Y= CO<sub>3</sub>, SO<sub>3</sub>, SO<sub>4</sub>) etc.) as central core.<sup>11</sup> The polynuclear superalkalis based on alkali-monocyclic (pseudo)oxocarbon have been also reported.<sup>12</sup> The non-planar aromatic superalkalis have also been designed using inorganic such as  $Be_3^{2-}$ ,  $B_3^{-}$ ,  $Al_4^{2-}$  etc. as well as organic  $C_4H_4^{2-}$ ,  $C_5H_5^{--}$ aromatic anions.<sup>13</sup> Giri *et al.*<sup>14</sup> have studied  $P_7^{3-}$  Zintl core decorated with organic ligands [R = Me, CH<sub>2</sub>Me, CH(Me)<sub>2</sub> and C(Me)<sub>3</sub>] and explored the superalkali behavior of  $P_7R_4^+$  cations. Zhao *et al.*<sup>15</sup> have presented a rational design of new superalkalis such as  $Al_3^+$ ,  $B_9C_3H_{12}^+$ , C<sub>5</sub>NH<sub>6</sub><sup>+</sup>, etc. and demonstrated their role in the reduction of CO<sub>2</sub>, which was further explored by other workers.<sup>16,17</sup> Recently, Sun *et al.*<sup>18</sup> have proposed the design of a new series of superalkali cations,  $XM_2^+$  by taking typical superalkalis (M= FLi<sub>2</sub>, OLi<sub>3</sub>, and NLi<sub>4</sub>) as ligands and (super)halogen as a core (X).

Ammonium ion (NH<sub>4</sub><sup>+</sup>) is one of the most popular radicals, which is equally important in both inorganic as well as organic chemistry. Structurally, NH<sub>4</sub><sup>+</sup> appears a non-metallic analog of NLi<sub>4</sub><sup>+</sup>, a typical superalkali cation. Hou *et al.*<sup>19</sup> attempted to study non-metallic superalkalis, exploring  $F_2H_3^+$ ,  $O_2H_5^+$ ,  $N_2H_7^+$ , and  $C_2H_9^+$  cations. However, our literature survey reveals that NH<sub>4</sub><sup>+</sup> exhibits metallic properties under certain conditions.<sup>20,21</sup> Therefore, it is interesting to observe whether it possesses superalkali nature. More interestingly, we explore a new series of non-metallic superalkali cations,  $N_nH_{3n+1}^+$ , starting from NH<sub>4</sub><sup>+</sup> and replacing H-ligands with NH<sub>4</sub> successively. We perform a systematic investigation on the structure, bonding, and stability of  $N_nH_{3n+1}^+$  series of cations as well as the evolution of superalkali nature in this series.

## 2. Computational details

The equilibrium structure and energies of  $N_n H_{3n+1}^+$  cations were obtained by the geometry optimization and single-point calculations at second order Møller-Plesset perturbation theory based method (MP2)<sup>22</sup> and 6-311++G(d,p) basis set. The geometry optimization was followed by vibrational frequency calculations in order to ensure that the optimized structures belong to a true minimum in the potential energy surface. In order to explore the superalkali nature, we have computed vertical electron affinity (EA<sub>v</sub>) of  $N_n H_{3n+1}^+$  cations by the difference of the total electronic energy of equilibrium structure of cations and single-point energy of respective neutral species at cationic geometry. This provides the energy required to attach an electron to  $N_n H_{3n+1}^+$  cations, which is equivalent to the energy released to extract an electron from  $N_n H_{3n+1}$  species, i.e., the IE of  $N_n H_{3n+1}$  species. The partial atomic charges were obtained using natural bond orbital (NBO) analysis<sup>23</sup> at MP2/6-311++G(d,p) level. All computations were carried out using Gaussian 09 suite of programs.<sup>24</sup> The quantum theory of atoms in molecules (QTAIM) analyses<sup>25</sup> were performed using AIMAII software package.<sup>26</sup>

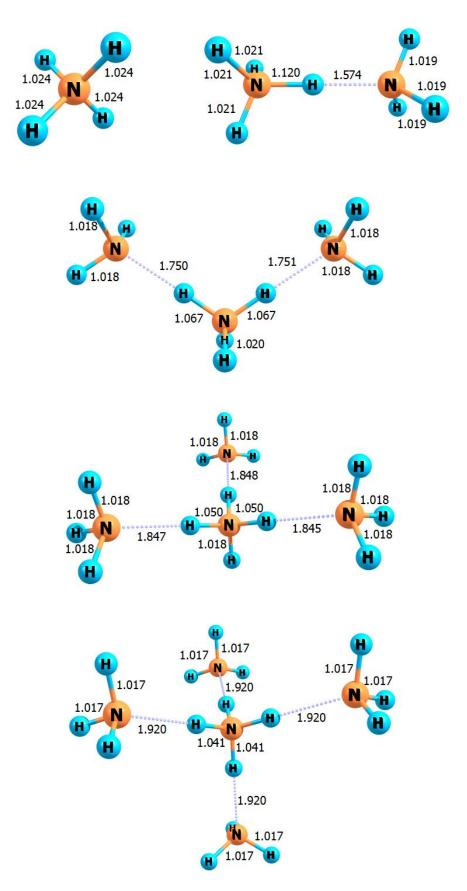


Fig. 1. Equilibrium structures of  $N_n H_{3n+1}^+$  cations obtained at MP2/6-311++G(d,p) level. Hbonds are indicated by dotted lines and bond-lengths (in Å) are also given.

#### 3. Results and discussion

## 3.1. Structures, bonding and stability of N<sub>n</sub>H<sub>3n+1</sub><sup>+</sup>

The structure of NH<sub>4</sub><sup>+</sup>, with a bond length of 1.024 Å, assumes a tetrahedral (T<sub>d</sub>) point group of symmetry. In order to obtain the structure of N<sub>n</sub>H<sub>3n+1</sub><sup>+</sup> cations for n = 2-5, we have replaced H-atoms in NH<sub>4</sub><sup>+</sup> successively by NH<sub>4</sub> units. The equilibrium structures of N<sub>n</sub>H<sub>3n+1</sub><sup>+</sup> cations, thus obtained, are displayed in Fig. 1 along with respective bond lengths. For N<sub>2</sub>H<sub>7</sub><sup>+</sup>, the structure appears as a hydrogen bonded (H-bonded) complex [NH<sub>4</sub>···NH<sub>3</sub>]<sup>+</sup>, in which bond-lengths of the NH<sub>4</sub> moiety is slightly reduced. Note that N<sub>2</sub>H<sub>7</sub><sup>+</sup> has been previously studied by several groups.<sup>27,30</sup> The H···N bond distance in this complex is 1.574 Å. This value is in agreement with the previous report of Hou *et al.*<sup>19</sup> and Platts *et al.*<sup>29</sup>. In the case of N<sub>3</sub>H<sub>10</sub><sup>+</sup>, there exist two H···N bonds with the bond distance of about 1.750 Å and 1.751 Å. Thus, the structure appears as [NH<sub>4</sub>···2(NH<sub>3</sub>)]<sup>+</sup> complex in which bond-lengths increase to 1.067 Å. Similarly, the structure of N<sub>4</sub>H<sub>13</sub><sup>+</sup> consists of three H-bonds with the distance ranging 1.845-1.848 Å, and the bond-length of NH<sub>4</sub> moieties, possesses four H-bonds of the distance of 1.920 Å. Thus, the structures of N<sub>n</sub>H<sub>3n+1</sub><sup>+</sup> species are dominated by unusual N-H ···N type of H-bonds, which can be expressed in the form of [NH<sub>4</sub>···(*n*-1)NH<sub>3</sub>]<sup>+</sup> complexes.

Cation	No. of H-bonds	ρ (a.u.)	$\nabla^2 \rho$ (a.u.)	<i>V</i> (a.u.)	<i>G</i> (a.u.)	<i>H</i> (a.u.)	$\frac{\Delta E}{(\text{kcal})}$
$N_2H_7^+$	1	0.076595	0.065522	-0.077287	0.046834	-0.030453	24.3
$N_{3}H_{10}^{+}$	2	0.049719	0.091300	-0.043907	0.033366	-0.010541	13.8
$N_4H_{13}^{+}$	3	0.039392	0.090498	-0.031699	0.027162	-0.004537	10.0
$N_5H_{16}^+$	4	0.033238	0.085818	-0.024884	0.023169	-0.001715	7.8

Table 1. QTAIM calculated topological parameters for N-H···N bonds in  $N_nH_{3n+1}^+$  cations.

The nature and strength of these H-bonds can be described by the quantum theory of atoms in molecules (QTAIM) analyses. QTAIM reveals the bonding between two atoms by the existence of a bond critical point (BCP) and characterizes it on the basis of topological parameters such as charge density ( $\rho$ ), its Laplacian ( $\nabla^2 \rho$ ) and total electronic energy density (*H*) at BCP. According to Rozas *et al.*<sup>31</sup>: (i)  $\nabla^2 \rho < 0$  and H < 0 for strong H-bond of covalent nature, (ii)  $\nabla^2 \rho > 0$  and H < 0 for medium H-bond of partially covalent nature, and (iii)  $\nabla^2 \rho > 0$  and H > 0 for weak H-bond of electrostatic character. The topological parameters at BCP associated with H-bonds in N<sub>n</sub>H<sub>3n+1</sub><sup>+</sup> species are listed in Table 1. It is evident that  $\nabla^2 \rho > 0$  and H < 0 for all N-H···N bonds. Therefore, all H-bonds possess medium strength with partially covalent nature. According to Espinosa *et al.*<sup>32</sup>, the interaction energy ( $\Delta E$ ) of H-bonds can be quantified as,  $\Delta E = -\frac{1}{2} V$ , where V is the potential energy density at BCP. The  $\Delta E$  of N-H···N bonds in N<sub>n</sub>H<sub>3n+1</sub><sup>+</sup> species are also listed in Table 1. One can note that the H-bond strength in N<sub>2</sub>H<sub>7</sub><sup>+</sup> is 1.05 eV. Likewise, N<sub>3</sub>H<sub>10</sub><sup>+</sup>, N<sub>4</sub>H<sub>13</sub><sup>+</sup>, and N<sub>5</sub>H<sub>16</sub><sup>+</sup> possess two, three and four H-bonds with the strengths of 0.60 eV, 0.43 eV and 0.34 eV each, respectively.

Table 2. MP2/6-311++G(d,p) calculated dissociation energy, vertical electron affinity (EA<sub>v</sub>) and NBO charge on core N-atom ( $Q_c$ ) in N<sub>n</sub>H<sub>3n+1</sub><sup>+</sup> cations.

Cation	Dissociation paths	Dissociation energy (eV)	$EA_{v}(eV)$	$Q_{\rm c}\left(e ight)$
$\mathrm{NH_4}^+$	$NH_3 + H^+$	9.26	4.39	-0.814
$N_2H_7^+$	$2NH_3 + H^+$	10.45	3.52	-0.884
	$NH_3 + NH_4^+$	1.20		
$N_{3}H_{10}^{+}$	$3NH_3 + H^+$	11.34	3.00	-0.916
	$2NH_3 + NH_4^+$	2.08		
$N_4H_{13}^+$	$4NH_3 + H^+$	12.07	2.64	-0.946
	$3NH_3 + NH_4^+$	2.81		
$N_5H_{16}^{+}$	$5NH_3 + H^+$	12.68	2.39	-0.973
	$4NH_3 + NH_4^+$	3.43		

The stability of  $N_nH_{3n+1}^+$  species can be verified by analyzing their dissociation into various fragments. We have considered the prominent dissociation paths, such as  $N_nH_{3n+1}^+ \rightarrow N_nH_{3n} + H^+$  (deprotonation) and  $N_nH_{3n+1}^+ \rightarrow (n-1)NH_3 + NH_4^+$  (loss of ammonia), and calculated dissociation energy as listed in Table 2. The deprotonation of  $N_nH_{3n+1}^+$  species is quite difficult due to high dissociation energy against loss of a proton (H<sup>+</sup>), which further increases with the increase in *n*. Furthermore, the dissociation energies against loss of ammonia (NH<sub>3</sub>) are very important due to the fact that  $N_nH_{3n+1}^+$  cations can be realized as  $[NH_4\cdots(NH_3)_{n-1}]^+$  complexes. From Table 2, it is evident that  $N_nH_{3n+1}^+$  cations are energetically stable against loss of ammonia as all dissociation energy values are positive. For instance, the dissociation energy of  $N_2H_7^+$ , i.e.,  $[NH_4\cdots NH_3]^+$  is 1.20 eV (27.7 kcal/mol), which is in accordance with its H-bond strength (see Table 1) as well as previous estimate at CCSD(T)/6-311++G(3df, 3pd) level.<sup>19</sup> Moreover, the dissociation energy values increase with the increase in *n*. This fact is also consistent with the increase in the number of H-bonds, *i.e.*, net H-bond interaction energies with the increase in *n*.

## **3.2.** Superalkali nature of $N_n H_{3n+1}^+$

In order to explore the superalkali nature of  $N_n H_{3n+1}^+$  cations, we have computed their vertical electron affinity (EA<sub>v</sub>) and listed in Table 2. Note that the vertical electron affinities (EA<sub>v</sub>) of cations reflect the ionization energy (IE) of corresponding neutral species. Evidently, the EA<sub>v</sub> of NH<sub>4</sub><sup>+</sup> (4.39 eV) is lower than the IE of the Li atom, which is 5.39 eV.<sup>33</sup> Likewise, the EA<sub>v</sub> of N<sub>2</sub>H<sub>7</sub><sup>+</sup> is smaller than the IE of the Cs atom (3.89 eV). With the increase in *n*, the EA<sub>v</sub> further decreases monotonically and becomes 2.39 eV for N<sub>5</sub>H<sub>16</sub><sup>+</sup>. Therefore, N<sub>n</sub>H<sub>3n+1</sub><sup>+</sup> species form a new series of non-metallic superalkali cations. In order to get some insights into electronic structure, we have observed the highest occupied molecular orbital (HOMO) surfaces of N<sub>n</sub>H<sub>3n+1</sub><sup>+</sup> plotted in Fig. 2. It can be seen that the HOMO of NH<sub>4</sub><sup>+</sup> is contributed by the whole molecule. With the increase in the *n*, the HOMO is mainly

contributed by  $NH_3$  moieties, with a little contribution from  $NH_4$  moiety. In  $N_5H_{16}^+$ , the HOMO is composed of only one  $NH_3$  moiety with a marginal contribution from other moieties. However, the HOMOs do not seem to have any direct relation with the  $EA_v$  of superalkali cations.

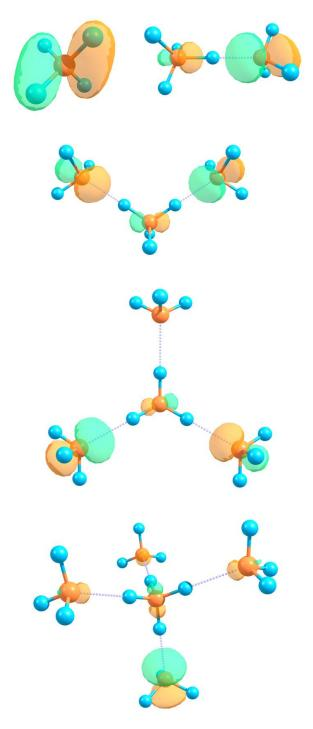


Fig. 2. The highest occupied molecular orbitals (HOMOs) of  $N_nH_{3n+1}^+$  cations with an isovalue of 0.01 a.u.

The decrease in the EA<sub>v</sub> of N<sub>n</sub>H<sub>3n+1</sub><sup>+</sup> can be explained on the basis of the localization of electronic charge. In Table 2, we have listed the NBO charge localized on central N-atom  $(Q_c)$  in NH<sub>4</sub> moieties. One can note that the localization of the charge increases with the increase in *n*. This may explain the decrease in the N<sub>n</sub>H<sub>3n+1</sub><sup>+</sup> species with the increase in *n*. In Fig. 3, we have shown a correlation graph between  $Q_c$  and EA<sub>v</sub>. One can see that there exists a linear correlation between  $Q_c$  and EA<sub>v</sub> such that EA<sub>v</sub> = 14.88 + 12.89  $Q_c$ , with a correlation coefficient of R<sup>2</sup> = 0.99412. Thus, the EA<sub>v</sub> of N<sub>n</sub>H<sub>3n+1</sub><sup>+</sup> species shows a good correlation with the Q<sub>c</sub> value. This series of superalkalis can be further continued for n > 5 by replacing H-ligands of peripheral moieties by NH<sub>4</sub>. This will add a new member in this family of superalkalis with even lower EA<sub>v</sub>.

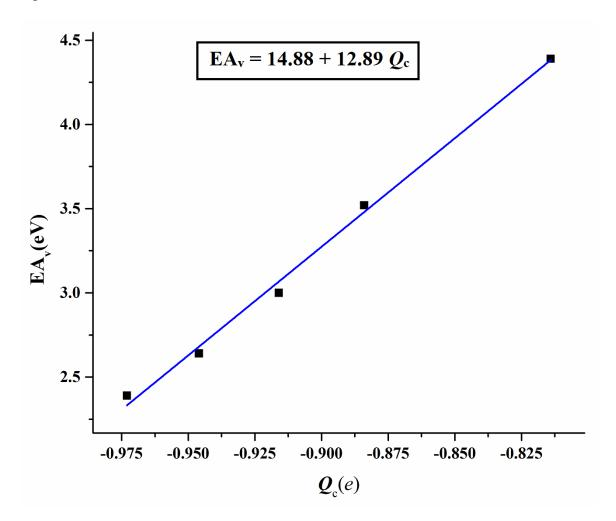


Fig. 3. Correlation between vertical electron affinity (EA<sub>v</sub>) and NBO charge on core N-atom ( $Q_c$ ) for N<sub>n</sub>H<sub>3n+1</sub><sup>+</sup> cations.

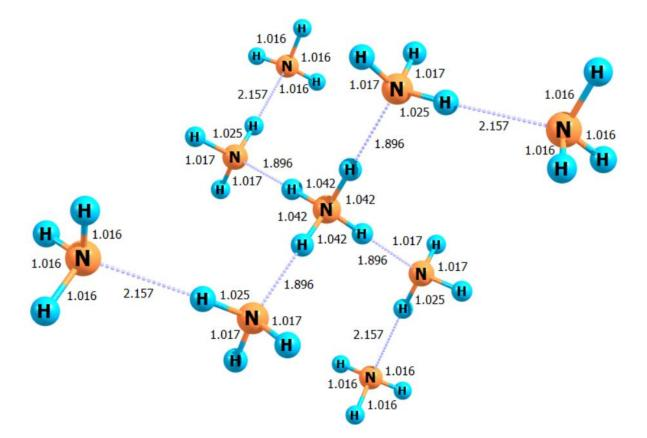


Fig. 4. Equilibrium structure of  $N_9H_{28}^+$  cation obtained at MP2/6-311++G(d,p) level.

As mentioned earlier,  $N_5H_{16}^+$  was designed by replacing all H-ligands of  $NH_4^+$  by  $NH_4$ moieties. Now, we replace one H-ligands of these peripheral  $NH_4$  moieties by  $NH_4$  moieties themselves. This results in an equilibrium structure of  $N_9H_{28}^+$  as shown in Fig. 4. One can observe that  $N_9H_{28}^+$  cation appears as an  $[NH_4\cdots 4(NH_3)\cdots 4(NH_3)]^+$  complex. Evidently, there exist eight H-bonds, four with the bond-distance of 1.896 Å (HB-1) and four with that of 2.157 Å (HB-2). QTAIM analysis of  $N_9H_{28}^+$  reveals  $\rho = 0.035284$  a.u.,  $\nabla^2 \rho = 0.088300$  a.u., V = -0.027158 a.u., H = -0.002541 a.u. for HB-1 and  $\rho = 0.019965$  a.u.,  $\nabla^2 \rho = 0.060114$  a.u., V = -0.012200 a.u. and H = 0.001414 a.u. for HB-2. Evidently, HB-1's are partially covalent with medium strength ( $\nabla^2 \rho > 0$  and H < 0) whereas HB-2's are weak with electrostatic nature ( $\nabla^2 \rho > 0$  and H > 0). Likewise, the interaction energies ( $\Delta E$ ) of HB-1 and HB-2 are 8.5 kcal/mol and 0.4 kcal/mol, respectively. Note that the EA<sub>v</sub> of  $N_9H_{28}^+$  is computed to be 1.84 eV. This value is even lower than half of the IE of Cs atom.

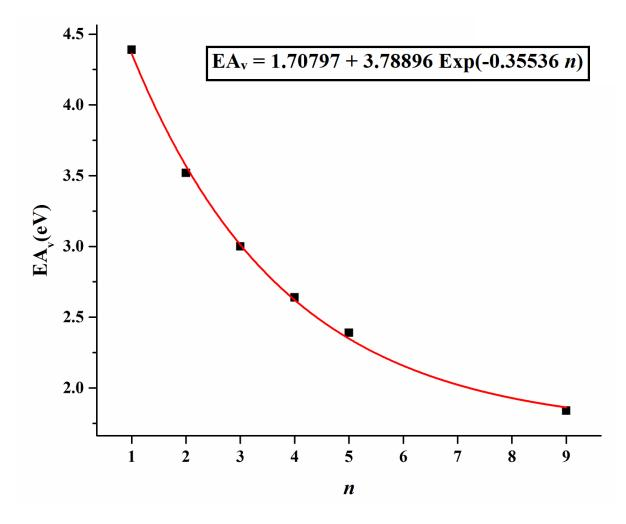


Fig. 5. Correlation between vertical electron affinity  $(EA_v)$  and number of N-atoms (*n*) for  $N_nH_{3n+1}^+$  cations.

Thus, it is indeed possible to continue this series for higher *n* values by replacing Hligands successively by NH<sub>4</sub> moieties, which will eventually lower the EA<sub>v</sub> of N<sub>n</sub>H<sub>3n+1</sub><sup>+</sup> species. This process can be repeated as long as permitted by the repulsion of H-H ligands. Therefore, it seems interesting to analyze the variation of EA<sub>v</sub> of N<sub>n</sub>H<sub>3n+1</sub><sup>+</sup> cations with the increase in the number of N-atoms (*n*). In Fig. 5, we have displayed a correlation between EA<sub>v</sub> and *n*. There exists an exponential correlation between EA<sub>v</sub> and *n*, *viz*. EA<sub>v</sub> = 1.70797 + 3.78896 Exp(-0.35536 *n*), with a correlation coefficient of R<sup>2</sup> = 0.99761. Statistically, it may not be a good correlation due to a limited number of data points, it does provide a rough estimate of the EA<sub>v</sub> of N<sub>n</sub>H<sub>3n+1</sub><sup>+</sup> class of superalkali cations for any desired value of *n*.

## 4. Conclusions

We have studied a new series of  $N_nH_{3n+1}^+$  cations and explored their superalkali nature using MP2/6-311++G(d,p) level. The findings of this work are summarized below:

- i.  $N_n H_{3n+1}^+$  cations possess a number of unusual N-H···N type of H-bonds, which can be expressed in the form of  $[NH_4 \cdot \cdot \cdot (n-1)NH_3]^+$  complexes. These H-bonds are partially covalent, whose interacting energy ranges 7.8-24.3 kcal/mol.
- ii.  $N_n H_{3n+1}^+$  cations are stable against deprotonation  $[N_n H_{3n+1}^+ \rightarrow N_n H_{3n} + H^+]$  and loss of ammonia  $[N_n H_{3n+1}^+ \rightarrow (n-1)NH_3 + NH_4^+]$ .
- iii.  $N_n H_{3n+1}^+$  species behave as superalkali cations, whose EA<sub>v</sub> varies between 4.39 eV to 2.39 eV as *n* varies from 1 to 5. This can be explained on the basis of electron localization on central core N-atom (Q<sub>c</sub>), as EA<sub>v</sub> correlates linearly with Q<sub>c</sub>.
- iv.  $N_n H_{3n+1}^+$  series can be continued to include new superalkalis with even lower  $EA_v$  values. For instance, the  $EA_v$  of  $N_9 H_{28}^+$  cation is computed to be 1.84 eV.
- v. There exists an exponential relation between  $\text{EA}_{v}$  of  $N_{n}\text{H}_{3n+1}^{+}$  series with the number of N-atoms (*n*), which may be useful in predicting  $\text{EA}_{v}$  for any desired value of *n*.

## Acknowledgement

Dr. A. K. Srivastava acknowledges Prof. N. Misra, Department of Physics, University of Lucknow, for providing computational support and Prof. S. N. Tiwari, Department of Physics, DDU Gorakhpur University, for helpful discussions.

## References

- 1 G. L. Gutsev and A. I. Boldyrev, Chem. Phys. Lett., 1982, 92, 262.
- 2 A. K. Srivastava and N. Misra, New J. Chem., 2015, 39, 6787-6790.
- 3 A. K. Srivastava and N. Misra, Chem. Phys. Lett., 2016, 648, 152-155.
- 4 Y. Li, D. Wu and Z.-R. Li, *Inorg. Chem.*, 2008, 47, 9773-9778.
- 5 H. Yang, Y. Li, D. Wu and Z.-R. Li, Int. J. Quantum Chem., 2012, 112, 770-778.
- 6 A. K. Srivastava and N. Misra, Mol. Phys., 2014, 112, 2621-2626.
- 7 W. Chen, Z.-R. Li, D. Wu, Y. Li and C.-C. Sun, J. Phys. Chem. A, 2005, 109, 2920-2924.
- 8 A. K. Srivastava and N. Misra, Chem. Phys. Lett., 2015, 639, 307-309.
- 9 E. Rehm, A. I. Boldyrev and P. v. R. Schleyer, *Inorg. Chem.*, 1992, **31**, 4834-4842.
- 10 J. Tong, Y. Li, D. Wu, Z. -R. Li and X. -R. Huang, J. Phys. Chem. A, 2011, 115, 2041–2046.
- 11 J. Tong, Y. Li, D. Wu and Z. -J. Wu, Inorg. Chem., 2012, 51, 6081-6088.
- 12 J. Tong, Z. Wu, Y. Li and D. Wu, Dalton Trans., 2013, 42, 577-584.
- 13 W. M. Sun, Y. Li, D. Wu and Z. -R. Li, J. Phys. Chem. C, 2013, 117, 24618-24624.
- 14 S. Giri, G. N. Reddy and P. Jena, J. Phys. Chem. Lett., 2016, 7, 800-805.
- 15 T. Zhao, Q. Wang and P. Jena, Nanoscale, 2017, 9, 4891.
- 16 H. Park and G. Meloni, *Dalton Trans.*, 2017, 6, 11942.
- 17 A. K. Srivastava, Int. J. Quantum Chem., 2018, 119, e25598.
- 18 W. M. Sun, X. H. Li, Y. Li, J. Y. Liu, D. Wu, C. Y. Li, B. L. Ni and Z. R. Li, J. Chem. Phys., 2016, 145, 194303.
- 19 N. Hou, Y. Li, D. Wu and Z. -R. Li, Chem. Phys. Lett., 2013, 575, 32-35.
- 20 W. H. Ramsey, Planet. Space Sci., 1967, 15, 1609-1623.
- 21 D. J. Stevenson, Nature, 1975, 258, 222-223.
- 22 C. Møller and M. S. Plesset, Phys. Rev., 1934, 46, 618.

- 23 A. E. Reed, R. B. Weinstock and F. Weinhold, J. Chem. Phys., 1985, 83, 735.
- 24 M. J. Frisch, G. W. Trucks, H. B. Schlegel, *et al.* Gaussian 09, Revision C02; Gaussian, Inc.: Wallingford, CT, 2009.
- 25 R. F. W. Bader, Atoms in Molecules: A Quantum Theory, Clarendon Press, Oxford, 1990.
- 26 T. A. Keith, AIMAll, Version 12.09.23, TK Gristmill Software, Overland Park, KS, 2012.
- 27 P. Merlet, J. Am. Chem. Soc., 1972, 94, 8301.
- 28 S. Scheiner, J. Chem. Phys., 1981, 75, 5791.
- 29 J. A. Platts and K. E. Laidig, J. Phys. Chem., 1995, 99, 6487.
- 30 T. Asada, H. Haraguchi and K. Kitaura, J. Phys. Chem. A, 2001, 105, 7423.
- 31 I. Rozas, I. Alkorta and J. Elguero, J. Am. Chem. Soc., 2000, 122, 11154.
- 32 E. Espinosa, E. Molins and C. Lecomte, Chem. Phys. Lett., 1998, 285, 170.
- 33 J. E. Sansonetti, W. C. Martin and S. L. Young, J. Phys. Chem. Ref. Data, 2005, 34, 1559.