On Mechanical Behavior of Elastomeric Networks: Effects of Random Porous Microstructure

Mohammad Tehrani¹, Mohammad Hossein Moshaei¹, Mehdi Jafari², Mohammad Khalili^{2,*}

Ohio University, Athens, Ohio, 45701¹ Khomeinishahr Branch, Islamic Azad University, Khomeinishahr, Iran²

Corresponding author* Email address: dr.mo.khalili@gmail.com (Mohammad Khalili) Preprint submitted to ICEMMM 2018 December 8, 2017

Abstract

An assumption in micromechanical analysis of polymers is that the constitutive polymeric media is non-porous. Non-porosity of media, however, is merely a simplifying assumption. In this paper, we neglect this assumption and studied polymer networks with a different porosity volume fraction. A random morphology description function is used to model the porosity of the network and nonlinear finite element analyses are conducted to perform structural analysis of porous polymer networks. The results show that the porosity effect is significant in mechanical behavior of polymer networks and may increase the maximum Von-Mises stress drastically.

Keywords: porous media, polymer network, finite element analysis

1. Introduction

Since the discovery of zeolites and their successful industrial applications, the porous materials have become one of the most exciting frontiers in modern science such as chemistry and physics. From physical point of view, porosity plays significant role in modifying properties of the materials and has variety of applications including medical devices and tissue engineering [1, 2]. In the past decade, the field of porous materials has undergone revolutionary growth. A number of new porous materials such as metal-organic frameworks (MOFs), crystalline covalent-organic frameworks (COFs), and amorphous porous organic polymers (POPs) have been well developed and intrigued much attention not only owing to their high porosity like conventional porous materials such as zeolites or activated carbons, but also their capable of incorporating targeted or multiple chemical functionalities into the porous framework by bottom-up or post-synthetic modification approach. They have been recently explored as promising candidates for applications in gas storage and gas separations [3]. These applications of porous polymers make it essential to perform fluid-structure interaction (FSI) analysis in presence of porous polymers as the solid structure. While there has been conducted numerous studies over numerical analysis [4] and CFD methods and its applications [5, 6, 7, 8, 9, 10, 11, 30], investigating the mechanical properties and finite element analysis of porous polymers remain intact. The objective of this paper is to develop and implement a methodology for creating morphologically realistic heterogeneous random porous microstructures over the entire volume fraction range, and subsequently analyze their statistical and homogenized material properties in an effort to extract valuable insight into the behavior of realistic porous polymer. To that end, the asymptotic expansion homogenization (AEH) method is used in conjunction with multiscale analysis to obtain the stresses at the microscopic and macroscopic levels.

The random morphology description function (RMDF) is implemented to build random microstructure models with different porosity values. Where N is number of random function, C_i and y^i are random coefficient and random coordinates respectively.

$$f(y) = \sum_{i=1}^{N} c_i e^{-\left[\frac{(y_1 - y_1^{(i)}) + (y_2 - y_2^{(i)})}{w_i^2}\right]}, w_i = \frac{1}{\sqrt{N}}$$
(1)

This equation is a summation of two-dimensional Gaussian functions to create realistic random function [12]. Using Eq. (1) with different values of cutoffs used to build 2D random porous media with different amount of porosity.




Figure 1: (a) nonporous media, (b) porous media with 10% porosity, and (c) porous media with 20% porosity.

A couple of phenomenological-based models and mechanical statistics-based models [13, 14] has been developed to model mechanical response of the polymer networks. Recently, Tehrani-Sarvestani model [15, 16, 17, 28] has been developed to model the mechanical behavior and failure of polymer networks. In this study, the Neo-Hookean model is used. For a compressible neo-Hookean material the strain energy density function is given by,

$$W = C_1(\overline{I}_1 - 3) + D_1(J - 1)^2$$
⁽²⁾

where D_1 and C_1D_1 are material constants, $\overline{I}_1 = J^{-2/3}I_1$ is the first invariant of the isochoric part of the right Cauchy-Green deformation tensor. Table 1 indicated the mechanical properties of the polymer network in this simulation. The size of the specimen is $100mm \times 100mm$ and 6-node modified quadratic plane stress triangle elements (CPS6M) were used for the model in order to reduce mesh density without affecting solution accuracy. Figure 5, shows the schematic boundary condition of the finite element model. The implemented model is subject to a biaxial deformation control loading.

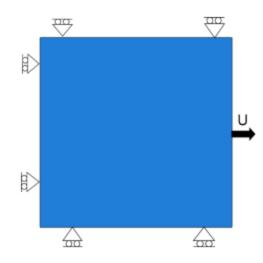


Figure 2: Schematic boundary condition of finite element model.

Table 1: Mechanical property of polymer network [18].

Parameter	Value
C_1 (MPa)	0.2587
D_1	$1.5828e^{-3}$

3. Results and Conclusion

In this section, the mechanical behavior of homogenized polymer networks is presented for heterogeneous random porous polymer networks. Von-Mises stresses and total deformations of the models are illustrated in Figure 6-7. While the maximum Von-Mises stress in the non-porous media is found as 1.9 (MPa), the maximum Von-Mises stress in porous media with v = 10% and v = 20% is 21.9(MPa) and 22.6(MPa) respectively. The stress contours in the porous media indicate that by increasing the porosity of the media, the maximum Von-Mises stress will increase drastically.

In comparison with non-porous media, by increasing the porosity of the media, the higher volume fraction of the porous media will face the same or lesser amount of the Von- Mises stress in the non-porous media-i.e. lesser volume fraction of the porous media will withstand higher values of stresses-

It can be observed from the stress contours that the certain regions, e.g. between the holes, will face extremely higher values of stresses due to the geometry of porous media and these regions are more prone to failure.

In attempt to correlate the mechanical behavior of porous polymer network and porosity fraction, a finite element framework is established. Randomly and heterogeneously are main assumptions of this framework. We have shown that structural analysis using FE method of porous media is crucial to investigate. In this manner, finite element method has been successfully used to develop mechanical properties of the heterogeneous random porous polymer network. Initial simulations have shown that increasing the porosity will increase the maximum Von-Mises stress concurrently. This study shows that in presence of porous polymer networks, performing structural analysis to predict the stress field and failure is inevitable. While

there are many ongoing studies in the field of nanoparticles [19-25], this study illustrates the importance of more investigation for polymers with nano-porosity.

There are remarks regarding capability and validity of proposed framework which must be mentioned. First, the polymer network is assumed to be polydisperse and chains length distribution follows simple exponential distribution [17, 26, 27, 29]. Second, the deformations are assumed to be affine which means that at each instance all the polymer strands are under the same deformation. [15, 16]

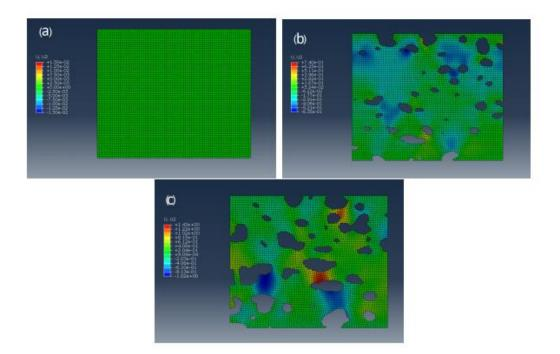


Figure 3: deformation perpendicular to the direction of subjected load with (a) no porosity (b) 10% porosity (c) 20% porosity.

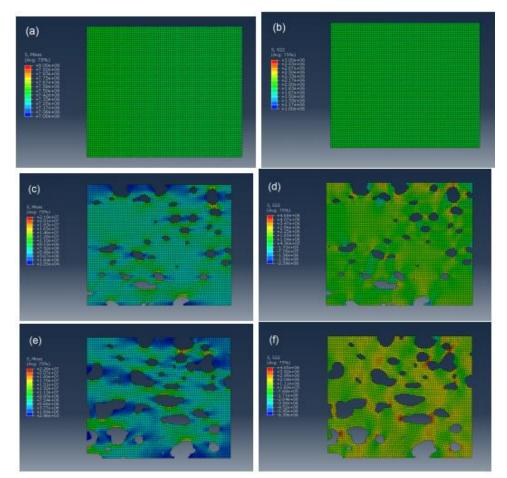


Figure 4: Vin-Mises stress of media with (a) no porosity (c) 10% porosity (e) 20% porosity and stress perpendicular to the direction of subjected load with (b) no porosity (d) 10% porosity (f) 20% porosity

References

[1] K. Rezwan, Q. Chen, J. Blaker, A. R. Boccaccini, Biodegradable and bioactive porous polymer/inorganic composite scaffolds for bone tissue engineering, Biomaterials 27 (18) (2006) 3413{3431.

[2] M. Tehrani, M. H. Moshaei, A. Sarvestani, Cell mechanotransduction is mediated by receptor diffusion, in: 54th annual technical meeting Society of Engineering Science, no. 10.13140/RG.2.2.34771.89124, 2017.
[3] W. Lu, D. Yuan, J. Sculley, D. Zhao, R. Krishna, H.-C. Zhou, Sulfonategrafted porous polymer networks for preferential co2 adsorption at low pressure, Journal of the American Chemical Society 133 (45) (2011) 1812618129.

[4] M. Tehrani, A. Sarvestani, Force-driven growth of intercellular junctions, Journal of Theoretical Biology 421 (2017) 101{111}.

[5] S. Asadi, A. A. Mokhtari, A. A. Suratgar, E. Khodabandeh, A. Karimi, A novel two-phased flow meter design using mems pressure meters array, in: Control, Instrumentation, and Automation (ICCIA), 2013 3rd International Conference on, IEEE, 2013, pp. 8994.

[6] E. Khodabandeh, A. Abbassi, Performance optimization of water-al 2 o 3 nanofluid flow and heat transfer in trapezoidal cooling microchannel using constructal theory and two phase eulerian-lagrangian approach, Powder Technology.

[7] E. Khodabandeh, H. Davoodi, O. Zargar, S. A. Rozati, Evaluation of the performance and structure of an industrial bellows valve using finite element analysis.

[8] R. Mashayekhi, E. Khodabandeh, M. Bahiraei, L. Bahrami, D. Toghraie, O. A. Akbari, Application of a novel conical strip insert to improve the efficacy of water{ag nanofluid for utilization in thermal systems: A twophase simulation, Energy Conversion and Management 151 (2017) 573586.

[9] Som D, Li K, Kadel J, Wright J, Modaresahmadi S, Bird JZ, William W. "Analysis and Testing of a Coaxial Magnetic Gearbox With Flux Concentration Halbach Rotors." IEEE Transactions on Magnetics 53, no. 11 (2017): 1-6.

[10] Li K, Wright J, Modaresahmadi S, Som D, Williams W, Bird JZ. "Designing the first stage of a series connected multistage coaxial magnetic gearbox for a wind turbine demonstrator." In Energy Conversion Congress and Exposition (ECCE), 2017 IEEE, pp. 1247-1254. IEEE, 2017.

[11] Ahmadi SM, Ghazavi MR, Sheikhzad M. "DYNAMIC ANALYSIS OF A ROTOR SUPPORTED ON BALL BEARINGS WITH WAVINESS AND CENTRALIZING SPRINGS AND SQUEEZE FILM DAMPERS." International Journal of Engineering-Transactions C: Aspects 28, no. 9 (2015): 1351.

[12] S. S. Vel, A. J. Goupee, Multiscale thermoelastic analysis of random heterogeneous materials: Part i: Microstructure characterization and homogenization of material properties, Computational Materials Science 48 (1) (2010) 22{38}.

[13] E. M. Arruda, M. C. Boyce, A three-dimensional constitutive model for the large stretch behavior of rubber elastic materials, Journal of the Mechanics and Physics of Solids 41 (2) (1993) 389412.

[14] M. Tehrani, Micromechanical analysis of strength of polymer networks with polydisperse structures, Ph.D. thesis, Ohio University (2017).

[15] M. Tehrani, M. H. Moshaei, A. Sarvestani, Revisiting the deformation induced damage in filled elastomers: Effect of network polydispersity, arXiv preprint arXiv:1710.01846.

[16] M. Tehrani, M. H. Moshaei, A. S. Sarvestani, Network polydispersity and deformation-induced damage in filled elastomers, Macromolecular Theory and Simulations.

[17] M. Tehrani, A. Sarvestani, Effect of chain length distribution on mechanical behavior of polymeric networks, European Polymer Journal 87 (2017) 136146.

[18] M. Shahzad, A. Kamran, M. Z. Siddiqui, M. Farhan, Mechanical characterization and fe modelling of a hyperelastic material, Materials Research 18 (5) (2015) 918924.

[19] Alrashed, A. A. A. A., Akbari, O. A., Heydari, A., Toghraie, D., Zarringhalam, M., Shabani, G. A. S., Seifi, A. R., and Goodarzi, M., 2018, "The Numerical Modeling of water/FMWCNT Nanofluid Flow and Heat Transfer in a Backward-Facing Contracting Channel," Phys. B Condens. Matter, 537, pp. 176–183.

[20] Bahmani, M. H., Sheikhzadeh, G., Zarringhalam, M., Akbari, O. A., Alrashed, A. A. A. A., Shabani, G. A. S., and Goodarzi, M., 2018, "Investigation of Turbulent Heat Transfer and Nanofluid Flow in a Double Pipe Heat Exchanger," Adv. Powder Technol., 29(2), pp. 273–282.

[21] Khodabandeh, E., Safaei, M. R., Akbari, S., Akbari, O. A., and Alrashed, A. A. A. A., 2018, "Application of Nanofluid to Improve the Thermal Performance of Horizontal Spiral Coil Utilized in Solar Ponds: Geometric Study," Renew. Energy, 122, pp. 1–16.

[22] Rahmati, A. R., Akbari, O. A., Marzban, A., Toghraie, D., Karimi, R., and Pourfattah, F., 2018, "Simultaneous Investigations the Effects of Non-Newtonian Nanofluid Flow in Different Volume Fractions of Solid Nanoparticles with Slip and No-Slip Boundary Conditions," Therm. Sci. Eng. Prog., 5, pp. 263–277.

[23] Toghraie, D., Abdollah, M. M. D., Pourfattah, F., Akbari, O. A., and Ruhani, B., 2018, "Numerical Investigation of Flow and Heat Transfer Characteristics in Smooth, Sinusoidal and Zigzag-Shaped

Microchannel with and without Nanofluid," J. Therm. Anal. Calorim., 131(2), pp. 1757–1766.

[24] Ghasemi, A., Dardel, M., Ghasemi, M. H., and Ghadimi, M., "Postbuckled Deflection Control of Double-Walled Carbon Nano Tube Based on Nonlocal Timoshenko Beam Model."

[25] Alhavaz, A., Rezaei Dastjerdi, M., Ghasemi, A., Ghasemi, A., and Alizadeh Sahraei, A., 2017, "Effect of Untreated Zirconium Oxide Nanofiller on the Flexural Strength and Surface Hardness of Autopolymerized Interim Fixed Restoration Resins," J. Esthet. Restor. Dent., 29(4), pp. 264–269.

[26] Nasiri, M., and Reineke, T. M., 2016, "Sustainable Glucose-Based Block Copolymers Exhibit Elastomeric and Adhesive Behavior," Polym. Chem., 7(33), pp. 5233–5240.

[27] Nasiri, M., Bertrand, A., Reineke, T. M., and Hillmyer, M. A., 2014, "Polymeric Nanocylinders by Combining Block Copolymer Self-Assembly and Nanoskiving," ACS Appl. Mater. Interfaces, 6(18), pp. 16283– 16288.

[28] Tehrani, Mohammad, Zahra Ghalamzan, and Alireza Sarvestani. "Polydispersity controls the strength of semi-flexible polymer networks." Physical biology (2018).

[29] Tehrani, M., Ghalamzan, Z., Jahadakbar, A., & Sarvestani, A. (2017, December). Mechanical Behavior and Failure of Polydisperse Semi-Flexible Polymer Networks. In TISSUE ENGINEERING PART A (Vol. 23, pp. S148-S148). 140 HUGUENOT STREET, 3RD FL, NEW ROCHELLE, NY 10801 USA: MARY ANN LIEBERT, INC.

[30] M. H. Moshaei, M. Tehrani, A. Sarvestani, On stability of specific adhesion of

particles to membranes in simple shear flow, Biomechanical Engineering.