Scanning the Internet for ROS: A View of Security in Robotics Research

Nicholas DeMarinis, Stefanie Tellex, Vasileios Kemerlis, George Konidaris, Rodrigo Fonseca

Computer Science Department Brown University Providence, Rhode Island, 02912 Email: {ndemarin, stefie10, vpk, gdk, rfonseca}@cs.brown.edu

Abstract—Because robots can directly perceive and affect the physical world, security issues take on particular importance. In this paper, we describe the results of our work on scanning the entire IPv4 address space of the Internet for instances of the Robot Operating System (ROS), a widely used robotics platform for research. Our results identified that a number of hosts supporting ROS are exposed to the public Internet, thereby allowing anyone to access robotic sensors and actuators. As a proof of concept, and with consent, we were able to read image sensor information and move the robot of a research group in a US university. This paper gives an overview of our findings, including the geographic distribution of publiclyaccessible platforms, the sorts of sensor and actuator data that is available, as well as the different kinds of robots and sensors that our scan uncovered. Additionally, we offer recommendations on best practices to mitigate these security issues in the future.

I. INTRODUCTION

Security is particularly important in robotics platforms. A robot can sense the physical world using sensors, or directly change the physical world with its actuators. Thus, a robot can leak sensitive information about its environment if accessed by an unauthorized party, or even cause physical harm if operated unsafely. Existing work has assessed the state of industrial robot security and found a number of vulnerabilities [25, 33]. However, we are unaware of any studies that gauge the state of security in robotics research.

To address this problem we conducted several scans of the whole IPv4 address space, in order to identify unprotected Robot Operating System (ROS) hosts [34], which are widely used in robotics research. Like many research platforms, the ROS designers made a conscious decision to exclude security mechanisms because they did not have a clear model of security threats and were not security experts themselves. The ROS master node trusts all nodes that connect to it, and thus should not be exposed to the public Internet. Nonetheless, our scans identified over 100 publicly-accessible hosts that are running a ROS master node. Of the nodes we found, a number of them are connected to simulators, such as Gazebo [23], while others appear to be real robots capable of being remotely moved in ways dangerous both to the robot and the objects around it. We present both a quantitative and qualitative overview of our findings.

Quantitatively, we assessed the number of topics that appear to be sensors and actuators of various types. We noticed a

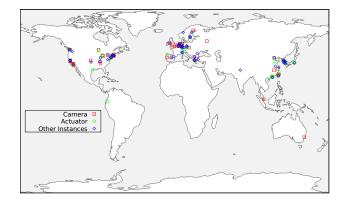


Fig. 1: Approximate locations (slightly jittered to show multiple points) of identified ROS masters across all scans. Red indicates a host that showed evidence of publishing camera information. Blue indicates a host that showed evidence of a robot that could be actuated. Other hosts are in green.

roughly Zipfian distribution, with a few very common types, but a long tail of one-off sensors and actuators. We also observed that many robots seem to come online for a relatively short period (hours or days) and then go offline again. They are not generally left accessible for an extended period of time, although we found some that were.

Qualitatively, we present case studies of several robots that we found, in order to give a flavor of our results. We also present a proof-of-concept takeover of one of the robots (with the consent of the robot owner), in order to show that an open ROS master indicates a robot whose sensors can be remotely accessed, and whose actuators can be remotely controlled.

This scan was eye-opening for us as well. We found two of our own robots as part of the scan, one Baxter [35] robot and one drone. Neither was intentionally made available on the public Internet, and both have the potential to cause physical harm if used inappropriately.

Our goal is not to single out any researchers or robot platforms, but to promote security as an important consideration not just in production systems, but in research settings as well. Instead, our aim is to provide information about a concerning situation and guidance about how the robotics community can improve their security. Note that before the release of this work, we have reached out to the owners of all affected robots and provided them with a summary of our findings.

II. RELATED WORK

Anecdotally, we are aware of a number of compromised robots. As one example, we have been aware that Baxter [37] robots contain a number of security problems: besides running a ROS master on port 11311 (TCP), the robot also runs an SSH server with a known default username and password [37] that cannot be changed by the owner [1]. While the SSH account does not directly give administrative access, it is still a significant security risk, as it can be used as a stepping stone in a multistage attack. That said, we are unaware of any specific Baxters that were compromised as a result of this issue.

OSRF is developing a set of security enhancement to ROS, termed Secure Robot Operating System (SROS) [46]. As of the current writing, its website declares that this effort is "highly experimental and must not be considered production-grade." It includes TLS [12] support for all socket transport within ROS, certificates for chains of trust, as well as namespace and node restrictions. This effort would certainly mitigate the security issues we have discovered; e.g. a properly configured chain of trust would only allow authorized nodes to publish commands to topics that cause the robot to move. However, given the current state of the software, it is not yet in wide use. Dieber et al. [11] propose a new architecture for an authentication and authorization services that can limit access to ROS services. Additionally, we suspect that a more systemic solution should be deployed in addition to these methods: the port 11311 should be filtered, by most hosts, rather than configuring a complicated authentication/authorization infrastructure.

Rosbridge [8] provides a WebSocket interface to ROS and a server to allow web applications interact with ROS nodes. Rosbridge is often used as part of Robot Web Tools [48] to make robots accessible from the Internet. To facilitate this, Rosbridge provides TLS support for WebSocket connections, access control(s) to limit the topics available to clients, and an authorization mechanism to restrict API calls [48]. Unfortunately, all these features are optional and disabled by default.

Denning et al. [10] studied the security and privacy risks of home robots. They investigated three specific household robots in 2008, uncovered a number of vulnerabilities, and surveyed implications for the future. McClean et al. [26] provide an overview of various security vulnerabilities, discovered in ROS, after setting up a honeypot at DEFFCON-20 (2012). They report several issues, including plaintext communications, unprotected TCP ports, and unencrypted data storage. Cerrudo and Apa [5] identified vulnerabilities in several home and research robotics platforms in 2017, demonstrating weak or non-existent authentication procedures that allow an attacker to control robots, perform firmware updates, or gain access to sensor data. Our contribution is to identify instances of of likely-exploitable configurations on the public Internet.

Quarta et al. [33] and Maggi et al. [25] conduct a security assessment on an industrial robot controller, combined with a practical exploit of an arm. They surveyed domain experts from both academia and industry, and found that 30% had robots accessible from the Internet, while 76% had never performed a professional cybersecurity assessment. They also used public Internet search engines, like Shodan and Zoom-Eye, to look for FTP servers matching industrial devices, identifying 28 robots and thousands of "industrial routers" that enable remote access to devices. Our results, instead quantitatively assess the number of ROS robots we found accessible to the public Internet.

The Shodan search engine [43] continually scans the Internet for services on a number of ports, and allows public searches of the results. Examples of ports scanned by Shodan include webserver ports (80, 443, 8080), FTP (21), SSH (22), and Telnet (23). It does not currently report scans for the default ROS master port: *i.e.* TCP port 11311.

III. ROBOT OPERATING SYSTEM (ROS)

The Robot Operating System (ROS) [34] was introduced by Willow Garage in 2007. ROS operates as a publishsubscribe service to distribute data among *nodes* in a system. A central master service is responsible for tracking published and subscribed topics and provides a parameter server for nodes to store various metadata. Nodes can publish data as *topics* by advertising to the ROS master service. Other nodes can subscribe to these topics by querying the master, which provides the IP address and TCP port number of any nodes publishing a given topic, allowing the subscriber to contact the publishers directly to establish further connections.

ROS has a distributed architecture: nodes may run on the same machine as the master, or on different machines. The ROS master API is implemented using the XML-RPC protocol, which is built over HTTP, and typically listens on TCP port 11311 [39]. Each node runs its own slave XML-RPC server that allows the node to advertise the topics it publishes other nodes, update parameters, get the topics the node publishes and subscribes to, and receive parameter and publisher updates from the ROS master [40].

When subscribing to a topic, a client first asks the ROS master for all nodes that publish the topic. Then, it connects to each node's XML-RPC server running the slave API and calls a method to negotiate a connection. This method tells the publishing node to open a TCP port for the subscriber node to connect to and "speak" the TCPROS protocol. Note that all of this communication is handled internally by the ROS client libraries (most often, roscpp or rospy).

IV. IDENTIFYING ROBOTS USING ROS

We searched for ROS masters connected to the IPv4 Internet address space by performing a scan of all public addresses (roughly 3.7 billion IPs) on TCP port 11311, the default ROS master port. Our scans were performed using ZMap [13], a research tool for performing Internet-wide port scans. Port scans operate by asynchronously sending probe packets (TCP SYN) to a set of addresses to gather information about the hosts that respond.

While port scans are very common on the public Internet, conducting Internet-wide scans poses some inherent risks.

First, and foremost, the volume of traffic sent by a scan could overwhelm destination networks. For this reason, we chose ZMap as our scan apparatus, because it selects addresses to scan using a pseudorandom permutation, rather than probing all addresses in sequential order, to greatly reduce the number of packets sent to a network at one time. Second, sending ROS commands to unknown hosts also has the potential to cause disruption: *e.g.*, if the host is running a service other than a ROS master on port 11311. When designing our scanning framework, we made efforts to minimize potential disruptions by using a series of minimally-invasive probes to confirm the presence of a ROS master before sending commands. Specifically, our scans were conducted in four stages, each run on successively fewer hosts:

- 1) A TCP SYN scan to identify hosts accepting connections on the ROS master port (TCP 11311).
- 2) A TCP SYN scan on a high-numbered, normally-closed port (*e.g.* 58243), to rule out addresses that may respond on *any* port to deter scanning [28].
- 3) An HTTP GET / request on the ROS master port. XML-RPC servers, including the ROS master, utilize HTTP and respond to this request with a specific error code, ruling out other services.
- 4) A series of *passive* ROS commands to collect host information.

We also performed a scan for Rosbridge instances, which run on TCP port 9090 and communicate using a JSON-based WebSocket protocol. The scanning process for Rosbridge followed similar stages, with the exception of using a different test in stage 3 to identify WebSocket-capable HTTP servers before sending ROS commands.

Critically, sending commands to active robots may pose a safety hazard. We selected a minimal set of *passive* commands designed to confirm that the host was in fact running ROS, and gather data on the topics and parameters available on each ROS instance. *At no time did we attempt to modify the state of the ROS master, or connect to any nodes,* with the exception of the experiments discussed in Section VI, which were performed with express permission from the robot's operators. Specifically, we called getSystemState to retrieve the list of publishers, subscribers, and services, and called getParamNames to get the list of all named parameters (but not their value). Additionally, we retrieved the value of the parameter indicating the ROS version, as well as the robot_description parameter which returns the URDF (Unified Robot Description Format) if present [41].

Our scans were conducted from a host located on our (university campus) network. Each scan was performed over a period of 7 weekdays, to ensure a low rate of probe traffic at destination networks. In accordance with a set of best practices outlined by the ZMap authors [13], we made efforts to provide information to any users observing our scan traffic. This included publishing a web page on our scanning host (public) IP address, with a description of the scan and a contact email address for more information or to request

TABLE I: Identified ROS versions.

ROS Version	Distro	Master 1	Master 2	Master 3	Rosbridge		
1.10.x	Hydro	2	1	2	0		
1.11.x	Indigo/Jade	60	56	44	4		
1.12.x	Kinetic	78	61	53	10		
1.13.x	Lunar	4	4	3	1		

TABLE II: Scan results summary.

Category	Master 1	Master 2	Master 3	Rosbridge	
Identified robots	19	13	12	4	
Simulation only	37	32	21	2	
Empty ROS cores	37	29	26	0	
Only sensors	24	28	18	2	
Only actuators	2	1	3	0	
Only identified services	11	8	12	6	
Unclassified	14	11	10	1	
Total ROS Instances	144	122	102	15	

removal from further scans. (Note that over the course of our scanning period, we received only one *automated* request to cease probing an organization's network, and complied with the request.) We also added a host that listens on TCP port 11311 and logs any connections to it; the only connection we observed was from our own scan. Thus, we have not observed any evidence that anyone else is (yet) scanning on port 11311 to identify publicly-accessible robots, even though, with only one server listening, this is far from conclusive.

V. QUANTITATIVE RESULTS

We conducted three scans on the ROS master port between December 2017 and January 2018. We refer to these scans as Master 1–3, respectively. Each ROS master scan observed over 100 ROS instances, spanning 28 countries, with over 70% of the observed instances using addresses belonging to various university networks or research institutions. We performed one scan for Rosbridge instances in November 2017 and identified 15 total instances, with 11 instances located in networks recognizable as cloud service providers.

Table I shows the distribution of ROS versions for the three scans, based on the ros_comm version returned by each instance. Almost all hosts were running either Indigo, Jade, or Kinetic. Table II provides a summary of our results, organized into types based on their topic data. We define a simulator to be a host that showed evidence of one of the robot simulator topics listed in Section V-D. We define a robot as a host that shows evidence of a sensor and an actuator, but is not a simulator. Each type is mutually exclusive, so identified sensors, actuators, and robots, in this table, did not show evidence of being a simulator. These results must be taken as approximate, since we did not actually subscribe to any of the topics, consider their type, or verify connectivity with real hardware. However, given the standardization of topic names, it seems likely that many of the hosts we found were indeed running sensors, actuators, and other software. Empty ROS cores showed only the base rosout topics and services. Some of these hosts additionally had parameters set

(perhaps indicating some nodes had been running previously, and later shut down). Unclassified nodes did not fit into any of our other categories.

We do not combine the results of each scan to form a "grand total" for each type, as many hosts appeared in more than one scan and returned different topic data each time. We discuss these observations in more detail in Section V-F.

Table III shows the number of hosts for every type of sensor, actuator, and service, for each scan. Each host may appear in more than one row of this table, for example, if it contained evidence of a camera, an IMU (Inertial Measurement Unit), or a joystick. We separate results into hosts that showed evidence of being a simulator vs. all others. This way, we can separate hosts that showed evidence of exposing physical sensors compared to hosts that are likely only exposing simulated sensors and actuators. We inferred information about robots from the robot_description parameter, as well as some canonical topic names. The most common type of robot in our search was the Turtlebot [18]. We also found Baxter robots [35], WAM arms [3], the Da Vinci research kit [22], drones, vehicles, and one flying insect.

A. Identifying topics

We classified the number of sensors and actuators in different categories. Because we wanted to limit the load we placed on discovered host, we only retrieved the names of topics, but not their type. While this fact does limit our knowledge, because we cannot search, for example, for all sensor_msgs::Image topics, we can still obtain substantial evidence from the topic names. We did not subscribe or publish to any topics, because we did not want to view any sensor data or actuate any robots without permission. As a result, we cannot state with certainty whether we have found active sensors or actuators. However, the list of topics provides evidence of what is likely to be available to an attacker.

With the obtained data in a local database, we constructed queries for various topics of interest in robotics, and divide our results into sensors and actuators. We also looked for common libraries, and evidence of use of simulators. In constructing queries, we manually examined the topic list in order to identify topics that map to different sensors/actuators. As we found indicators, we added these to the list of queries run on all data to classify the object. We describe the queries below; the complete list can be found in our supplementary attachment.

B. Sensors

Sensors found in our scan included cameras, laser range finders, barometric pressure sensors, GPS devices, tactile sensors, and compasses. While camera topics appear to have the most standardization in terms of topic names (*e.g.*camera_info or image), we found other viable search terms as well. More specifically: (a) Cameras: we searched for a number of standard camera sensors, as well as for depth cameras, by looking for depth_registered. (b) LIDAR: we searched for velodyne and point_cloud. (c) Barometric Pressure Sensors: we found barometric pressure sensors that appear to be used to sense height in drones; the search term baro was used to identify these devices. (d) Tactile Sensors: we found evidence of a specific tactile sensor, the BioTac sensor, using the topic biotac. (e) Compass Sensors: we found several hosts that appeared to have compasses, by using the topic compass. (f) Odometry: we found odometry sensors, which had the fairly standard name odom or odometry. (g) Joystick and Keyboard: we searched for topics with the name joy or joystick for evidence. (h) Microphone: we searched for the topic microphone to identify audio sensors.

C. Actuators

Actuator topic names are much more eclectic. We found some standardization in topics for moving joints, but the majority of the topic names we observed, in this case, were oneoff. In particular: (a) Arms: we found a number of standard topics that seemed to indicate an arm that moves, including joint_trajectory, trajectory_controller, and action controller. (b) Grippers: many robots that had grippers used gripper as a topic name. (c) Playing Sound: we found evidence that the sound play library was used to play sounds on several hosts, and, hence we used that topic to identify sound actuators. (d) Heartbeat: a heartbeat is an indicator that an actuator is involved because it is important to have a heartbeat if the robot can move and therefore potentially hurt someone; we searched for the topic name heartbeat. (e) One-Off: we found a number of one-off actuator topics; for one manipulator robot, the topic MotorCommand seemed to indicate an actuator; for a drone, the topic inceptor_command seemed likely to refer to a topic that sends flight commands; the topic flystate2phidgetsanalog seems to send voltages for controlling a faux-fruit fly [16].

D. Simulators

We also found many ROS instances that appeared to be connected to simulated robots. The most obvious were connected to the Gazebo simulator [23]. We also found groups that appeared to be using the Unity Game Engine [14], the game TORCS [17], and the Stage simulator [20]. We considered any topics with gazebo, unity, or torcs_ros to be evidence of using one of these simulators. Additionally, if the host had the parameter use_sim_time or fake, indicating use of simulated inputs, we considered it to be a simulator as well.

Running a simulator with an open ROS master does not pose the same physical risk as a real robot. However, given the complexity of a ROS system, and the ability to connect to other nodes, in many programming languages, it seems likely that this configuration still poses a threat: the machine can be compromised through a remote exploit, such as a buffer overrun in a ROS node.

E. Common Libraries

We also report evidence of use of the most common libraries, including MoveIt! [7], Gazebo [23] and others.

Category	Parameter	Master 1		Master 2		Master 3		Rosbridge	
		Phys. HW	Sim./Log	Phys. HW	Sim./Log	Phys. HW	Sim./Log	Phys. HW	Sim./Log
	Camera	29	22	29	11	22	11	5	1
	Camera + Depth	13	15	13	6	9	8	2	1
	Camera + RGB	12	7	6	5	9	5	1	1
	Camera + Stereo	1	3	1	4		3		
Sensors	Kinect	3	2	3	2	2	2		
	IMU	14	16	9	16	6	11	2	
	Gyro	10	12	F	0	2	11	2	2
	Lidar Motion Capture	12 4	13 2	5 3	9 1	2	11	3	2
	Compass	4	23	5	1 2		1		
	Odometry	8	12	6	14	5	11	3	2
	Pressure	1	3	1	2	1	1	5	2
	Contact	4	3	2	3	2	4		
	biotac	1							
	Velodyne	4	5	4	2	3	1		
	point_cloud	1	4		1	3	1		1
	Force		1						
	Radar	1	2	1	1	1	1		
	Geolocation	4	9	6	8	3	3		
	Audio			1					
	Temperature		2	2	1	1		_	
	Battery Monitor	4	3	3	2	2	1	5	
	Printhead status	5	2	3	9	1 2	2	3	
	Joystick		2				3		
		Phys. HW	Sim./Log	Phys. HW	Sim./Log	Phys. HW	Sim./Log	Phys. HW	Sim./Log
	Movable base	11	12	8	13	9	9	4	2
	Servo Lights	1	1 12	2 1	9	1	6		
	Arm	4	6	1	7	2	3		1
	Gripper	4	3	1	5	2	2		1
	Flippers	-	5	1	5	2	2		1
Actuators	Sound	1		1	U	2			
	Heartbeat	2		1		1			
	Voice	3							
	MotorCommand	1							
	inceptor_command	1		1		1			
	flystate2phidgetsanalog			1		1			
	Emergency Stop		2		2		1		
	Printhead					1			
		Phys. HW	Sim./Log	Phys. HW	Sim./Log	Phys. HW	Sim./Log	Phys. HW	Sim./Log
	Gazebo		19		18		15		1
Simulators	Unity		1		1				
	Stageros		1		2		1		1
	torcs_ros		1						
	Dreamview		2		1		1		
	Playback		3		2				
Robot Types		Phys. HW	Sim./Log	Phys. HW	Sim./Log	Phys. HW	Sim./Log	Phys. HW	Sim./Log
	Baxter PR2	1	2	1	3	1	2		
	WAM	1	1		1		2		
	JACO	1	1		1				
	Turtlebot	1				1			
	DaVinci			1					
Libraries		Phys. HW	Sim./Log	Phys. HW	Sim./Log	Phys. HW	Sim./Log	Phys. HW	Sim./Log
	Rosbridge	7	3	8	3	9	2	12	2
	RViz	27	15	19	7	15	1	12	2
	MoveIt!	1	4		2	1	-		
	OpenRAVE	1	-	1	-	1			
	Transform Library (tf)	39	28	32	17	26	15	4	2
				1	2		1		
Libraries	Fiducial Libraries	1	2	-	_				
Libraries	ROS Tutorials		2 1		1		1		
Libraries	ROS Tutorials master_discovery	2		3		2	1	1	
Lioraries	ROS Tutorials master_discovery master_sync	2 2				2	1	1 1	
Libraries	ROS Tutorials master_discovery master_sync robot_position	2 2 1		3			1		
Libraries	ROS Tutorials master_discovery master_sync	2 2		3		2	1		1

TABLE III: Topic and parameter search results.

a) Rosbridge: Rosbridge [8] provides a JSON-based interface to ROS using WebSockets, allowing client libraries to interface with ROS from a single connection. We searched for rosbridge to identify hosts running this node.

b) Movelt!: Movelt! [7] is a library that performs motion planning primarily for robot arms. We searched for the topic move_group for evidence that this library was being run. We identified many Movelt! instances that were not connected to real robots, but some were indeed connected to real arms.

c) Fiducial Libraries: It is common to use fiducial marker libraries, such as AprilTags [31] or AR Tags [15], to mark objects in the robot's environment. We searched for hosts using these libraries with the topics apriltag and ar_track_alvar.

F. Persistent Hosts vs. Temporary Hosts

We hypothesized that many ROS instances are not always online, and instead are only available (and visible to our scans) during intermittent periods of usage. Since our scans took place over a period of 7 days, intermittent hosts may not have been detected, if they were not available at the time their IP address was scanned. Conversely, a host may have been detected multiple times, in a single scan, if its IP address changed during the scan period. We examined our results to find hosts that appeared in multiple scans and those appearing in only one scan. Comparing, however, host responses between scans is non-trivial. A single ROS instance may use different IP addresses, or DNS names, over time due to dynamic IP allocations (via DHCP) or physical movement between networks, and may provide different topic and parameter data based on the host's usage at the time of scanning.

We were able to match a number of hosts between scans using their local machine hostnames, which are included in the names of parameters added to the parameter server when starting a ROS instance or launching a node. For example, the parameter /roslaunch/uris/host_potato__46636 refers to a physical machine named "potato." Although a host may contain multiple roslaunch parameters, if nodes are run from other machines, we found that 90% of the hosts scanned contained a single machine hostname When a machine name was not available, we also considered hosts with the same IP addresses as matches, if they contained a percentage of similar topics. We acknowledge that using machine hostnames to uniquely identify hosts is not definitive: e.g. two hosts may share the same machine name, perhaps if their operating systems were from a cloned image; we observed 5 instances of a machine name appearing more than once, in a single scan, which either indicates two hosts with the same machine name, or one host using different IPs.

Using these empirical methods, we found that 41 hosts were present in all three ROS master scans, 48 hosts were found in two scans, with the remaining hosts only observed once. Of the hosts that were matched between scans, 25 hosts were grouped into different categories (cf. Table II) based on their topic data at the time each scan was performed. This demonstrates how a single ROS instance may have different usage patterns over time, depending on the experiments being performed by the user. While this poses a challenge to classification, it also highlights a further privacy risk, as the topic data made available by an open ROS instance can demonstrate a researcher's usage patterns. To provide one example, we found one machine name that appeared three different times in the scan with three distinct IPs: one IP with a DNS name of a research lab at a university, which showed topics indicating a simulator; one IP mapped to another network in the same university, which also displayed simulator topics; and another IP that mapped to a consumer ISP located near the university, which displayed no topics, indicating the ROS core was empty.

VI. CASE STUDIES

We present a few case studies of specific hosts we discovered, to give a sense of the nature of robots we found, and the potential damage that could occur if they were compromised.

A. Flying Insect

We found what appears to be a tethered winged insect. This system appears to be running the Kinefly node [16], which extracts kinematic variables from a living insect including the head, abdomen, left wing and right wing. The goal is to provide a real-time estimate of the fly's position and orientation, in order to study fruit flies and other insects [2]. Kinefly appears to send voltages to servos that move a magnet, which causes the dummy fly to move. It seems unlikely that by moving this robot we could have hurt anyone, due to its small size. However, we could have certainty disrupted any ongoing experiment, and possibly harmed the real fruit flies interacting with the robot fly.

B. Baxter

We found one Baxter robots in our scan, which belonged to the authors. We had set up the robot behind a router with NAT [45] configured. However, we wanted to enable remote access as part of our research, and hence we configured the router to forward TCP port 11311 to the internal Baxter machine. However, we did not disable NAT traversal past the end of our research project, and, therefore, our robot was publicly-accessible for several months.

We took advantage of this opportunity to perform a pen test on our own robot. We were able to run XML-RPC calls on the ROS master to obtain listed topics and nodes, as well as modify parameter (rosparam) values. This access allows us to put the robot in a dangerous state by changing the gains on the PID controller for Baxter's arm—incorrectly tuned PIDs could cause the arm to oscillate unexpectedly. We were unable to subscribe to topics on this robot as it was located behind a NAT, which blocks incoming connections. A subscriber must connect to two other TCP ports, when subscribing to a topic (one for the XML-RPC server, and one for the TCPROS connection), and because these ports were not forwarded through the NAT, we could not establish a connection. Luckily, we were unable to view sensor information from the camera, or images, from a computer outside our network. However, because subscribers connect to publishers, we were able to publish topics from our remote machine. We verified that we could change the image on the robot's face by publishing a message, as well as publish joint angles. Potentially, we could have disabled safe mode on the robot by publishing to a topic at a high rate, as described by the Baxter SDK [36]. Certainly this access would put operators of the robot at risk, since an attacker could move the robot unexpectedly, as well as change parameters to put the robot in a dangerous state, despite not having access to sensor data.

C. Mobile-Manipulator

One robot found in our scan was the mobile manipulator robot Herb2, at the University of Washington. This robot was running topics that indicated the presence of a multisense RGB-D sensor, a node that appears to perform speech production/generation, as well as a service for moving its neck. The robot also had parameters indicating the presence of controllers for arms, but the arm nodes did not appear to be running at the time of our scan.

After contacting the robot's operators, we coordinated with them to perform a penetration test on it. They informed us that the robot was publicly-accessible during the period of our scan, because it coincided with a critical demonstration.

We set the ROS_MASTER_URI environment variable (of our local ROS node/host) to the URL of the robot, and ROS_IP to the IPv4 address of our host. Note that for twoway communication, all nodes in ROS must be able to connect to servers on all other nodes—the ROS master dynamically assigns a (unique) port to each publisher. Thus, our host had to be publicly-accessible. The next problem was that the ROS_HOSTNAME variable, of the nodes in the robot's network, was set to the (local) name herb2, instead of the fully qualified domain name. We fixed this problem by adding herb2 to our local /etc/hosts file with the correct (remote) IP address. This fix required no changes to the robot or extra information from the remote site.

At this point we were able to use the camera of the ROS master, as shown in Figure 2. We could view images at 1.5Hz. Note that camera feed can be obtained without the knowledge, or consent, of the robot owner or operator (although we did have knowledge and consent in this case), potentially violating the privacy of people working with the robot. Additionally, an attacker could perform reconnaissance by viewing sensor information: *e.g.* run a face tracker or a movement sensor on the images, in order to determine dangerous times to move the robot. We were also able to view joint angles, obtained from the TF tree, as well as a 3D point cloud, visible in Figure 2c.


We tried to actuate the robot by playing sounds and moving its neck. The robot had a service for performing speech synthesis, and the lab had released the code for that service on GitHub [32]. As a result, we were able to play sounds on the robot by installing and building this package, and writing a rospy script to send the action. Many ROS topics and services have standard names and types, like ros_control [38], which could be accessed in this way.

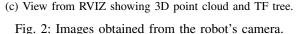




(a) UW's Robot.

(b) Image obtained from the robot's camera.





Finally, we tried to move the robot. The robot had a service available for moving its neck. However this service was developed specifically for this hardware and not released publicly by the lab. As a result, although we could see that the service existed, we did not know the format of the srv file (*i.e.* the file used by ROS for describing service types) to specify correct calls. ROS does not allow a service call unless the MD5 checksum of the srv (or msg, action) file matches between the two nodes. Additionally, it does not display information about the differences between the two files when the MD5 checksum fails.

MD5 is not a (cryptographically) secure hash [6], but it can be used to verify data integrity. It may be possible to reconstruct the srv (or msg) file from the provided MD5 hash that is printed when the initial attempt fails, and partial knowledge of the format. We decided to leave the investigation for this reconstruction for the future. Instead, we asked the lab to provide only the srv file used for the service to move the neck. We then constructed a ROS package to build the interface to the service and used rosservice to call it and successfully actuate the neck. (The video attachment documents our penetration effort, with both a screen capture from the remote attacking computer as well as a video from the scene with the robot.) Notably, the lab informed us that we could have damaged the robot by actuating the neck to certain out-of-bounds values. A pan/tilt camera arm probably would not injure a person unless their hands happened to be at a pinch point.

VII. RECOMMENDATIONS FOR IMPROVED SECURITY

We have contacted the owner(s) of the hosts identified as ROS instances to notify them of our findings and provide recommendation for how users can fix their security.

Detecting exposure: At minimum, we recommend that users inspect their network exposure using tools such as nmap [24] and nc [29]. A command such as nmap 192.168.1.10 -p 11311 (changing the address accordingly) will scan an address, or range of addresses, for open ROS master ports. To correctly interpret results, it is important to consider the network's structure and any existing security mechanisms: *e.g.* performing the scan from another host on the same organizational network. We advise researchers to consult any organizational policies associated with conducting scans, and potentially coordinate with their network administrators, before scanning a wide range of addresses.

Firewall: One way to secure ROS instances against unauthorized access is to use a firewall to prevent exposure of ROS services to the public Internet. We recommend that ROS users define a *trust zone* on a network where ROS traffic is permitted to perform tasks, and take steps to restrict network access to ROS hosts outside this segment.

A common-but insufficient-practice to create a small private network is to use a common wireless router, or other device, to provide Internet access to a private address range (e.g. 192.168.*.*) using NAT. By design, NAT blocks incoming traffic that does not pertain to a connection initiated by a host on the internal network, mimicking the operation of a firewall. Indeed, a ROS host behind NAT would not have been visible to our scans, unless it explicitly contained a rule to forward traffic to port 11311. However, using NAT alone does not provide a comprehensive solution to prevent exposure of ROS traffic to the Internet. In general, NAT is not a security apparatus: an internal host that makes external connections can still leak data, and NAT implementations can be misconfigured or, in some cases, exploited to open ports for outside access [4, 9, 19]. As one example, our Baxter robot was found in our scan results because the ROS master port for its lab was forwarded to its address.

While NAT provides a first step to blocking external traffic, we recommend using a more complete firewall solution, possibly in coordination with existing IT services. At minimum, traffic on the ROS master port should not be permitted from outside hosts. ROS traffic on other services is difficult to block, since port numbers are allocated dynamically by the ROS master—an application-specific, stateful firewall can, however, be helpful in this case. For client machines using ROS, we suggest using an OS-level firewall (*e.g.*, Netfilter [30]) to restrict incoming traffic on all ports except for trusted networks. This is especially important for ROS users on laptops, or other mobile machines, which may operate from both trusted and untrusted networks.

In some cases, it may be necessary for a robot to be operated outside a trusted network. It was for this reason that our Baxter was exposed to the Internet: we had the explicit goal to operate it from an off-site location. In such cases, a firewall provides a (far) more robust solution than NAT, as it can restrict access based on explicit policies (*i.e.* allow/deny access from/to specifically-defined hosts or networks).

Isolation: An alternative, but less flexible, solution could involve placing ROS hosts on an isolated network, without access to the Internet, which eliminates the challenge of configuring firewall policies. To permit certain traffic, an HTTP proxy (*e.g.* Squid [44]) can relay traffic for web browsing and critical OS updates.

VPN: Remote access can be provided using a virtual private network (VPN): the VPN securely makes a remote host look as if it is a local one, enabling the robot to be accessed remotely. If available, a VPN provides a comprehensive way to permit only authorized hosts to access a ROS master. While considerably simpler to configure, SSH/SSL tunnels are generally insufficient for granting remote access, since a ROS master may direct a remote client to connect to many different IP addresses or ports to send or receive topic data. VPNs are considered the best practice for securing a ROS system by the Open Source Robotics foundation and were configured on every PR2 that shipped.

Rosbridge: Rosbridge is an alternative mechanism for interacting with a ROS master that provides certain security benefits. At minimum, Rosbridge acts as a proxy for the ROS master API, to serve all traffic over a single port, simplifying the challenge of making non-local connections. Rosbridge also allows a user to specify a list of *protected* topics that will not be served by the API. Further, it provides an optional authorization mechanism using MACs to restrict API calls to hosts that have obtained an authorization key from an external server [47]. While this requires users to configure their own authentication server, it provides a way to define flexible, arbitrary policies for access control.

Future mechanisms: Further extensions to ROS, such as SROS and (the emerging) ROS2 [42], may also help to mitigate this issue by more tightly integrating security mechanisms into the robot architecture. Notably, ROS2's adoption of a middleware interface for data exchange may offer a flexible way to build appropriate defenses for a given application. Longerterm, it is important to think about security concerns in any network, especially those running ROS. We urge researchers using ROS to consider how the network is utilized in their environment and take steps to protect their infrastructure.

VIII. CONCLUSION

Though a few unsecured robots might not seem like a critical issue, our study has shown that a number of research robots is accessible and controllable from the public Internet. It is likely these robots can be remotely actuated in ways dangerous to both the robot and the human operators. Additionally, the robot's sensors can be viewed, which is a threat to privacy. Remote actuation has also the ability to allow an attacker to inject subtle bugs or strange behavior into the robot. It is important to develop mechanisms for enabling us to use these powerful tools while also securing them so that they cannot be accessed by bad actors. In the future, we hope that Shodan will scan port 11311 to aid in identifying open robots so that we can protect them. We also hope that more robosticists will be aware of the security issues involved as a result of our work, and take steps to prevent their robots from being publicly-accessible.

Additionally, we are eager to explore other popular platforms, such as YARP [27] and LCM [21]. These scans may identify additional robots that should be monitored for intrusion and additional vulnerabilities.

As robots move out of the lab and into industrial and home settings, the number of units that could be subverted is bound to increase manifold. Recent attacks on the Internet infrastructure from home devices serve as a clear warning. It will be even more important to provide adequate security for devices that can change not just the virtual world, but the physical world as well.

IX. ACKNOWLEDGEMENTS

We would like to thank Sidd Srinivasa and Youngsun Kim for their help with our proof-of-concept "attack."

REFERENCES

- [1] Root access and ssh password. Baxter Research Robot Community mailing list, 2016. https://groups.google.com/a/rethinkrobotics.com/forum/ #!topic/brr-users/acVIkCnk5Ow.
- [2] Sweta Agrawal, Steve Safarik, and Michael Dickinson. The relative roles of vision and chemosensation in mate recognition of drosophila melanogaster. *Journal of Experimental Biology*, 217(15):2796–2805, 2014.
- [3] LLC Barrett Technology. Wam arm, Accessed: January 19, 2018. http://www.barrett.com/products-arm.htm.
- [4] Mark Baugher and Victor Lortz. Home-network threats and access controls. In *International Conference on Trust* and Trustworthy Computing, pages 217–230. Springer, 2011.
- [5] Cesar Cerrudo and Lucas Apa. Hacking robots before skynet. In *PacSec Applied Security Conference*, 2017.
- [6] CERT. Vulnerability Note VU836068: MD5 vulnerable to collision attacks, 2008. https://www.kb.cert.org/vuls/ id/836068.
- [7] Sachin Chitta, Ioan Sucan, and Steve Cousins. Moveit![ros topics]. *IEEE Robotics & Automation Magazine*, 19(1):18–19, 2012.
- [8] Christopher Crick, Graylin Jay, Sarah Osentoski, and Odest Chadwicke Jenkins. Ros and rosbridge: Roboticists out of the loop. In *Proceedings of the seventh* annual ACM/IEEE international conference on Human-Robot Interaction, pages 493–494. ACM, 2012.
- [9] Ryan Davis. The myth of network address translation as security. Technical report, Technical report, F5 solutions, 2016. https://f5.com/resources/white-papers/ the-myth-of-network-address-translation-as-security.

- [10] Tamara Denning, Cynthia Matuszek, Karl Koscher, Joshua R Smith, and Tadayoshi Kohno. A spotlight on security and privacy risks with future household robots: attacks and lessons. In *Proceedings of the 11th international conference on Ubiquitous computing*, pages 105–114. ACM, 2009.
- [11] Bernhard Dieber, Severin Kacianka, Stefan Rass, and Peter Schartner. Application-level security for rosbased applications. In *Intelligent Robots and Systems* (*IROS*), 2016 IEEE/RSJ International Conference on, pages 4477–4482. IEEE, 2016.
- [12] T. Dierks and E. Rescorla. The Transport Layer Security (TLS) Protocol Version 1.2. Technical Report 5246, August 2008. https://tools.ietf.org/html/rfc5246.
- [13] Zakir Durumeric, Eric Wustrow, and J Alex Halderman. Zmap: Fast internet-wide scanning and its security applications. In USENIX Security Symposium, volume 8, pages 47–53, 2013.
- [14] Unity Game Engine. Unity game engine-official site. Accessed: January 19, 2018. http://unity3d.com.
- [15] Mark Fiala. Artag, a fiducial marker system using digital techniques. In *Computer Vision and Pattern Recognition*, 2005. CVPR 2005. IEEE Computer Society Conference on, volume 2, pages 590–596. IEEE, 2005.
- [16] florisvb. Kinefly, Accessed: January 19, 2018. https: //github.com/ssafarik/Kinefly.
- [17] fmirus. Repo for interfacing torcs with ros, Accessed: January 19, 2018. https://github.com/fmirus/torcs_ros.
- [18] Open Source Robotics Foundation. Turtlebot. Accessed: January 24, 2018. http://www.turtlebot.com.
- [19] Daniel Garcia. Universal plug and play (upnp) mapping attacks. *DEFCON-19*, 2011.
- [20] Brian Gerkey, Richard T Vaughan, and Andrew Howard. The player/stage project: Tools for multi-robot and distributed sensor systems. In *Proceedings of the 11th international conference on advanced robotics*, volume 1, pages 317–323, 2003.
- [21] Albert S Huang, Edwin Olson, and David C Moore. Lcm: Lightweight communications and marshalling. In Intelligent robots and systems (IROS), 2010 IEEE/RSJ international conference on, pages 4057–4062. IEEE, 2010.
- [22] Peter Kazanzides, Zihan Chen, Anton Deguet, Gregory S Fischer, Russell H Taylor, and Simon P DiMaio. An open-source research kit for the da vinci[®] surgical system. In *Robotics and Automation (ICRA), 2014 IEEE International Conference on*, pages 6434–6439. IEEE, 2014.
- [23] Nathan Koenig and Andrew Howard. Design and use paradigms for gazebo, an open-source multi-robot simulator. In *Intelligent Robots and Systems*, 2004.(IROS 2004). Proceedings. 2004 IEEE/RSJ International Conference on, volume 3, pages 2149–2154. IEEE, 2004.
- [24] Gordon Fyodor Lyon. *Nmap network scanning: The official Nmap project guide to network discovery and security scanning.* Insecure, 2009.

- [25] Federico Maggi, Davide Quarta, Marcello Pogliani, Mario Polino, Andrea M Zanchettin, and Stefano Zanero. Rogue robots: Testing the limits of an industrial robots security. Technical report, Technical report, Trend Micro, Politecnico di Milano, 2017.
- [26] Jarrod McClean, Christopher Stull, Charles Farrar, and David Mascareñas. A preliminary cyber-physical security assessment of the robot operating system (ros). SPIE Defense, Security, and Sensing, 8741:874110, 2013.
- [27] Giorgio Metta, Paul Fitzpatrick, and Lorenzo Natale. Yarp: yet another robot platform. *International Journal* of Advanced Robotic Systems, 3(1):8, 2006.
- [28] Ariana Mirian, Zane Ma, David Adrian, Matthew Tischer, Thasphon Chuenchujit, Tim Yardley, Robin Berthier, Joshua Mason, Zakir Durumeric, J Alex Halderman, et al. An internet-wide view of ics devices. In Privacy, Security and Trust (PST), 2016 14th Annual Conference on, pages 96–103. IEEE, 2016.
- [29] netcat. netcat, Accessed: January 19, 2018. http://netcat. sourceforge.net/.
- [30] Netfilter. iptables documentation, Accessed: January 19, 2018. http://ipset.netfilter.org/iptables.man.html.
- [31] Edwin Olson. Apriltag: A robust and flexible visual fiducial system. In *Robotics and Automation (ICRA)*, 2011 IEEE International Conference on, pages 3400– 3407. IEEE, 2011.
- [32] personalrobotics. Talker, Accessed: January 19, 2018. https://github.com/personalrobotics/talker.
- [33] Davide Quarta, Marcello Pogliani, Mario Polino, Federico Maggi, Andrea Maria Zanchettin, and Stefano Zanero. An experimental security analysis of an industrial robot controller. In *Security and Privacy (SP), 2017 IEEE Symposium on*, pages 268–286. IEEE, 2017.
- [34] Morgan Quigley, Ken Conley, Brian Gerkey, Josh Faust, Tully Foote, Jeremy Leibs, Rob Wheeler, and Andrew Y Ng. Ros: an open-source robot operating system. In *ICRA* workshop on open source software, volume 3, page 5. Kobe, 2009.

- [35] Rethink Robotics. Baxter, Accessed: January 19, 2018. http://www.rethinkrobotics.com/baxter/.
- [36] Rethink Robotics. Baxter SDK: Baxter Setup, Accessed: January 19, 2018. http://sdk.rethinkrobotics.com/wiki/ Baxter_Setup.
- [37] Rethink Robotics. Baxter SDK: SSH, Accessed: January 19, 2018. http://sdk.rethinkrobotics.com/wiki/SSH.
- [38] ROS. ros_control, . Accessed: January 24, 2018. http://wiki.ros.org/ros_control.
- [39] ROS. Ros master api, . Accessed: January 24, 2018. http://wiki.ros.org/ROS/Master_API.
- [40] ROS. ros_slave, . Accessed: January 24, 2018. http://wiki.ros.org/ROS/Slave_API.
- [41] ROS. Urdf, Accessed: January 24, 2018. http://wiki. ros.org/urdf.
- [42] ros2. ros2, Accessed: January 19, 2018. https://github. com/ros2/ros2/wiki.
- [43] Shodan. Shodan, Accessed: January 20, 2018. https://www.shodan.io/.
- [44] Squid. Squid, Accessed: January 19, 2018. http://www.squid-cache.org/Intro/.
- [45] P. Srisuresh and M. Holdrege. IP Network Address Translator (NAT) Terminology and Considerations. Technical Report 2663, August 1999. https://tools.ietf.org/ html/rfc2663.
- [46] SROS. Secure robot operating system, Accessed: January 20, 2018. http://wiki.ros.org/SROS.
- [47] Russell Toris, Craig Shue, and Sonia Chernova. Message authentication codes for secure remote non-native client connections to ros enabled robots. In *Technologies* for Practical Robot Applications (TePRA), 2014 IEEE International Conference on, pages 1–6. IEEE, 2014.
- [48] Russell Toris, Julius Kammerl, David V Lu, Jihoon Lee, Odest Chadwicke Jenkins, Sarah Osentoski, Mitchell Wills, and Sonia Chernova. Robot web tools: Efficient messaging for cloud robotics. In *Intelligent Robots and Systems (IROS), 2015 IEEE/RSJ International Conference on*, pages 4530–4537. IEEE, 2015.