# Recovering Trees with Convex Clustering

Eric C. Chi\* and Stefan Steinerberger<sup>†</sup>

#### Abstract

Convex clustering refers, for given  $\{x_1,\ldots,x_n\}\subset\mathbb{R}^p$ , to the minimization of

$$u(\gamma) = \underset{u_1,...,u_n}{\operatorname{arg \, min}} \sum_{i=1}^n ||x_i - u_i||^2 + \gamma \sum_{i,j=1}^n w_{ij} ||u_i - u_j||,$$

where  $w_{ij} \geq 0$  is an affinity that quantifies the similarity between  $x_i$  and  $x_j$ . We prove that if the affinities  $w_{ij}$  reflect a tree structure in the  $\{x_1, \ldots, x_n\}$ , then the convex clustering solution path reconstructs the tree exactly. The main technical ingredient implies the following combinatorial byproduct: for every set  $\{x_1, \ldots, x_n\} \subset \mathbb{R}^p$  of  $n \geq 2$  distinct points, there exist at least n/6 points with the property that for any of these points x there is a unit vector  $v \in \mathbb{R}^p$  such that, when viewed from x, 'most' points lie in the direction v

$$\frac{1}{n-1} \sum_{\substack{i=1\\ x_i \neq x}}^n \left\langle \frac{x_i - x}{\|x_i - x\|}, v \right\rangle \geq \frac{1}{4}.$$

Keywords: Convex optimization, Hierarchical clustering, Penalized regression

<sup>\*</sup>Department of Statistics, North Carolina State University, Raleigh, NC 27695-8203 (E-mail: eric\_chi@ncsu.edu)

<sup>&</sup>lt;sup>†</sup>Department of Mathematics, Yale University, New Haven, CT, 06520-8283 (E-mail: stefan.steinerberger@yale.edu).




Figure 1: Eighteen points in  $\mathbb{R}^2$  to organize.

## 1 Introduction

Hierarchical clustering is a fundamental unsupervised learning task, whose aim is to organize a collection of points into a tree of nested clusters. To reinforce the idea that we seek a collection of nested clusters, we will often also refer to clusters as folders in this paper.

As an illustration, Figure 1 shows a collection of points in  $\mathbb{R}^2$ , labeled 1 to 18, that we seek to organize. Based on the Euclidean distances between the points, an intuitive organization is the following hierarchy of nested clusters. At the finest and first level of clustering, we partition the set  $\{1, \ldots, 18\}$  into five subsets or folders:

$$F_{1,1} = \{1, 2, 3, 4, 5\}, F_{1,2} = \{6, 7, 8\}, F_{1,3} = \{9, 10, 11, 12, 13\},$$
  
 $F_{1,4} = \{14, 15, 16\}, \text{ and } F_{1,5} = \{17, 18\}.$ 

At the second level of clustering, we merge the folders from the first level into a partition of two folders:  $F_{2,1} = F_{1,1} \cup F_{1,2}$  and  $F_{2,2} = F_{1,3} \cup F_{1,4} \cup F_{1,5}$ .

Finally, at the third level of clustering, we merge the folders from the second level into a single folder:  $F_{3,1} = F_{2,1} \cup F_{2,2}$ . Figure 2 illustrates the described tree organization. Since each level of the tree consists of a partition of the data points, we refer to such hierarchical organizations as "partition trees."

There are many existing algorithms for automatically constructing partition trees, but perhaps the most often used algorithms in practice are collectively known as agglomerative hierarchical clustering methods (Ward, 1963; Johnson, 1967; Lance and Williams, 1967;

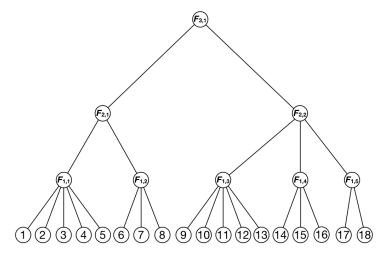


Figure 2: Partition Tree.

Gower and Ross, 1969; Murtagh, 1983). Given a collection of points in  $\mathbb{R}^p$ , agglomerative hierarchical clustering methods recursively merge the points which are closest together until all points are joined. Different choices in the definition of closeness lead to the different variants. Figure 3b shows two trees computed by two variants of the agglomerative hierarchical clustering. For each tree, the eighteen points reside in the "leaves" which are organized into a hierarchy of nested clusters that captures an increasingly coarser grouping structure as one progresses from the leaves to the root of the tree. The branch lengths in the tree quantify the similarity between pairs of points, or clusters at higher levels. We see that both trees recover binary partition trees that are similar to the ideal partition tree shown in Figure 2.

## 1.1 Convex Hierarchical Clustering?

Although agglomerative hierarchical methods are widely used in practice, the greedy manner in which trees are constructed often results in an unstable mapping between input data and output tree. Indeed, agglomerative hierarchical clustering methods have been shown to be highly sensitive to perturbations in the input data, namely the resulting output trees can vary drastically with the addition of a little Gaussian noise to the data (Chi et al., 2017).

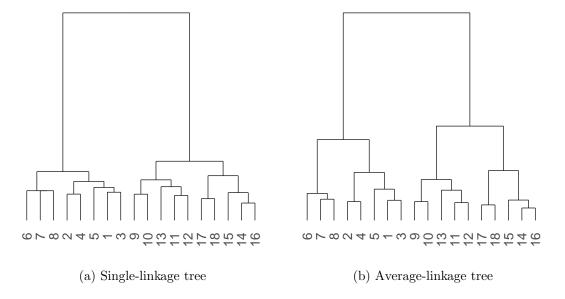


Figure 3: Hierarchical clustering of data in Figure 1 under two different agglomeration methods.

One promising alternative strategy for constructing trees stably relies on formulating the clustering problem as a continuous optimization problem. Recently, several works have shown that solving a sequence of convex optimization problems can recover tree organizations (Pelckmans et al., 2005; Lindsten et al., 2011; Hocking et al., 2011; Chen et al., 2015; Chi and Lange, 2015). Given n points  $x_1, \ldots, x_n$  in  $\mathbb{R}^p$ , we seek cluster centers (centroids)  $u_i$  in  $\mathbb{R}^p$  attached to point  $x_i$  that minimize the convex criterion

$$E_{\gamma}(u) = \frac{1}{2} \sum_{i=1}^{n} ||x_i - u_i||^2 + \gamma \sum_{i < j} w_{ij} ||u_i - u_j||, \qquad (1.1)$$

where  $\gamma$  is a nonnegative tuning parameter,  $w_{ij}$  is a nonnegative affinity that quantifies the similarity between  $x_i$  and  $x_j$ , and u is the vector in  $\mathbb{R}^{np}$  obtained by stacking the vectors  $u_1, \ldots, u_n$  on top of each other. For now, we assume all norms are Euclidean norms; we will later consider arbitrary norms. The sum of squares data-fidelity term in (1.1) quantifies how well the centroids  $u_i$  approximate the data  $x_i$ , while the sum of norms regularization term penalizes the differences between pairs of centroids  $u_i$  and  $u_j$ . To expand on the latter, the regularization term is a composition of the group lasso (Yuan and Lin, 2006) and the fused lasso (Tibshirani et al., 2005) and incentivizes sparsity in the pairwise differences

of centroid pairs. Overall,  $E_{\gamma}(u)$  can be interpreted as the energy of a configuration of centroids u for a given relative weighting  $\gamma$  between data-fidelity and model complexity as quantified by the regularization term. We next elaborate how  $u(\gamma)$  varies as the tuning parameter  $\gamma$  varies.

Because the objective function  $E_{\gamma}(u)$  in (1.1) is strongly convex, for each value of  $\gamma$  it possesses a unique minimizer  $u(\gamma)$ , whose n subvectors in  $\mathbb{R}^p$  we denote by  $u_i(\gamma)$ . The tuning parameter  $\gamma$  trades off the relative emphasis between data fit and differences between pairs of centroids. When  $\gamma = 0$ , the minimum is attained when  $u_i = x_i$ , namely when each point occupies a unique cluster. As  $\gamma$  increases, the regularization term encourages cluster centers to fuse together. Two points  $x_i$  and  $x_j$  with  $u_i = u_j$  are said to belong to the same cluster. For sufficiently large  $\gamma$ , the  $u_i$  fuse into a single cluster, namely  $u_i = \overline{x}$ , where  $\overline{x}$  is the average of the data  $x_i$  (Chi and Lange, 2015; Tan and Witten, 2015). Moreover, the unique global minimizer  $u(\gamma)$  is a continuous function of the tuning parameter  $\gamma$  (Chi et al., 2017); we refer to the continuous paths  $u_i(\gamma)$  ,traced out from each  $x_i$  to  $\overline{x}$  as  $\gamma$  varies, collectively as the solution path. Thus, by computing  $u_i(\gamma)$  for a sequence of  $\gamma$  over an appropriately sampled range of values, we hope to recover a partition tree.

Figure 4 plots the  $u_i$  as a function of  $\gamma$  for two different sets of affinities  $w_{ij}$ . We will discuss the differences in the recovered trees shortly, but for now we point out that computing  $u(\gamma)$  for a range of  $\gamma$  indeed appears to recover trees that bear similarity to the desired partition tree in Figure 2. Moreover, the  $u_i(\gamma)$  are 1-Lipschitz functions of the data  $x_i$  (Chi et al., 2018). Consequently, small perturbations to the input data  $x_i$ , are guaranteed to *not* result in disproportionately large variations in the output  $u_i(\gamma)$ .

At this point, the solution path of convex clustering appears to stably recover partition trees as desired. Nonetheless, questions remain as to whether convex clustering is a form of convex hierarchical clustering. Specifically, (i) when is the solution path guaranteed to produce a tree, and (ii) how do the affinities modulate the branch formation in the recovered tree?

Hocking et al. (2011) provide a partial answer to the first question. They prove that if unit affinities are used, namely  $w_{ij} = 1$  for all i and j, and if 1-norms are used in the regularization term in (1.1), then the solution path must be a tree. On the other

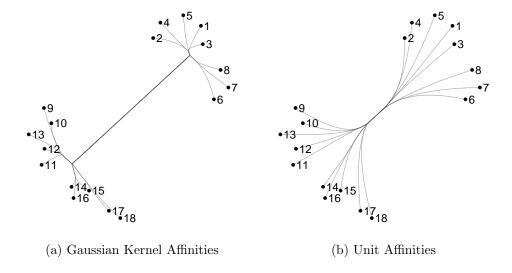


Figure 4: Solution paths of convex clustering using different affinities  $w_{ij}$ .

hand, in the same paper, they also provide an example, using the Euclidean norm in the regularization term, where the solution path can fail to be a tree. Specifically, as the tuning parameter  $\gamma$  increases, it is possible for centroids to initially fuse and then "unfuse" before eventually fusing again.

The differences in the two recovered trees shown in Figure 4 motivate the second question. Figure 4a shows the solution path when using Gaussian kernel affinities, namely for all i and j

$$w_{ij} = \exp\left(-\frac{\|x_i - x_j\|_2^2}{\sigma}\right),\,$$

where  $\sigma$  is a positive scale parameter. Gaussian kernel affinities have been empirically shown to provide more aggressive fusion of folders closer to the leaves, and consequently more informative, hierarchical clustering results (Hocking et al., 2011; Chi and Lange, 2015; Chi et al., 2017). Figure 4b shows the solution path when using unit affinities. We see that Gaussian kernel affinities can generate a solution path that recovers the partition tree in Figure 2, while unit affinities can generate a solution path that recovers a less "nested" approximation to the partition tree in Figure 2. The same sets of points and folders are getting shrunk together in Figure 4a and Figure 4b, but less aggressively in the latter as  $\gamma$  increases.

### 1.2 Contributions

In this paper, we answer the open questions of (i) why the solution path of convex clustering can recover a tree and (ii) how affinities can be chosen to guarantee recovery of a given partition tree on the data. We first answer these questions in the case when Euclidean norms are employed in (1.1) and then later describe how our results can be extended to more general data-fidelity terms and arbitrary norms in the regularization term.

We clarify how the theoretical contributions in this paper differ from existing theoretical results in the convex clustering literature. Radchenko and Mukherjee (2017) present a population model for the convex clustering procedure and provide an analysis of the asymptotic properties of the sample convex clustering procedure. We note that their analysis is specific to using 1-norms in the regularization term, while we consider first the Euclidean norm before generalizing to arbitrary ones. Zhu et al. (2014) provide conditions under which two true underlying clusters can be identified by solving the convex clustering problem with appropriately chosen affinities. Similarly, She (2010) and Sharpnack et al. (2012) present results when the convex clustering solution can consistently recover groupings. Tan and Witten (2015) and Wang et al. (2018) present finite sample prediction error bounds for recovery of a latent set of clusters.

Our contributions differ from these prior works in two ways. First, we provide conditions on the affinities that ensure that the solution path reconstructs an *entire* hierarchical partition tree and clarify how these affinities can be explicitly tuned to recover a specific target tree. With the exception of the work by Radchenko and Mukherjee (2017), all of the other works present theoretical guarantees for recovering a *single* partition level rather than a nested hierarchy of partitions. Second, in contrast to all of the previous work, we do not make any distributional assumptions on the data. Instead, we focus in this paper on understanding the behavior of the solution path as a function of the affinities used in the regularization term. By understanding this dependency, we gain insight into why a commonly used data-driven affinities choice, namely the Gaussian kernel, works so well in practice.

### 1.3 Outline

The rest of this paper proceeds as follows. In Section 2, we define structures needed to construct affinities that will enable us to recover a desired partition tree and once equipped with the necessary building blocks, give an overview of our main result. In Section 3, we introduce a geometric lemma that is key to proving our main result. In Section 4, we give proofs of the geometric lemma and our main theorem. In Section 5, we show how our main result can be generalized to other data-fidelity terms and regularization term norms. In Section 6, we conclude with a discussion on our results within the broader context of penalized regression methods for clustering.

## 2 Setup and Overview of Main Result

Our main result shows that if the affinities  $w_{ij}$  arise from an underlying partition tree, then that tree can be reconstructed from the solution path of the convex clustering problem. To proceed, we will need a formal definition of a partition tree and then a judicious assignment of weights to the edges in the tree graph corresponding to the partition tree.

### 2.1 Partition Tree

Let  $\Omega = \{x_1, \ldots, x_n\} \subset \mathbb{R}^p$  be an arbitrary collection of points and let [n] denote the set of indices  $\{1, \ldots, n\}$ . Following the notation and language employed in Ankenman (2014) and Mishne et al. (2016, 2017), we say that  $\mathcal{T}$  is a partition tree on the collection of points  $\Omega$  consisting of  $\mathcal{P}_0, \ldots, \mathcal{P}_L$  partitions of  $\Omega$  if it has the following properties:

- 1. The partition  $\mathcal{P}_l = \{F_{l,1}, \dots, F_{l,n_l}\}$  at level l consists of  $n_l$  disjoint non-empty subsets of indices in  $\{1, \dots, n\}$ , termed folders and denoted by  $F_{l,i}, i \in [n_l]$ .
- 2. The finest partition  $\mathcal{P}_0$  contains  $n_0 = n$  singleton "leaf" folders, namely  $F_{0,i} = \{i\}$ .
- 3. The coarsest partition  $\mathcal{P}_L$  contains a single "root" folder, namely  $F_{L,1} = [n]$ .
- 4. Partitions are nested; if  $F \in \mathcal{P}_l$ , then  $F \subset F'$  for some  $F' \in \mathcal{P}_{l+1}$ , namely each folder at level l-1 is a subset of a folder from level l.

A partition tree  $\mathcal{T}$  on  $\Omega$  can be seen as the collection of all folders at all levels, namely  $\mathcal{T} = \{F_{l,i} : 0 \leq l \leq L, i \in [n_l]\}.$ 

### 2.2 Weighted Tree Graph

We next assign every folder  $F_{l,i} \in \mathcal{T}$  to a node and draw an edge between nested folders in adjacent levels. Thus, if  $F \in \mathcal{P}_l, F' \in \mathcal{P}_{l+1}$ , and  $F \subset F'$ , then we draw an edge (F, F')between F and F'. If we let  $\mathcal{E}$  denote the set of all edges between nested folders in adjacent levels, then the resulting graph  $\mathcal{G} = (\mathcal{E}, \mathcal{T})$  is a tree.

We next assign weights on the edges in  $\mathcal{E}$  as follows. Let  $\varepsilon > 0$  be a fixed parameter, whose value we will elaborate on shortly. Edges between level 0 folders and level 1 folders receive a weight of 1. Edges between level 1 folders and level 2 folders receive a weight of  $\varepsilon$ . Edges between level 2 folders and level 3 folders receive a weight of  $\varepsilon^2$  and so on. Thus, edges between level l folders and level l+1 folders receive a weight of  $\varepsilon^l$ . Figure 5a shows the weighted tree graph  $\mathcal{G}$  derived from the partition tree given in Figure 2.

We are finally ready to construct  $w_{ij}$  from the weighted tree graph. Let  $F_{0,i}$  and  $F_{0,j}$  be leaf nodes in the graph  $\mathcal{G}$  and let  $p_{ij}$  be the sequence of edges in  $\mathcal{E}$  that form the path between  $F_{0,i}$  and  $F_{0,j}$ . Then we set  $w_{ij}$  to be the smallest weight of edges contained in  $p_{ij}$ . In other words,  $w_{ij}$  is the smallest edge weight one sees in traveling from i to j. Figure 5b shows that the path  $p_{15}$  from 1 to 5 in the weighted graph  $\mathcal{G}$  leads to the affinity assignment  $w_{15} = 1$ . Figure 5c and Figure 5d show additional examples of how affinities are derived from the edge weights in  $\mathcal{G}$ .

### 2.3 Main Result

We now state our main result.

**Theorem 1.** There exists  $\varepsilon_0 > 0$ , depending on the data and the tree structure (which we assume defines the  $w_{ij}$  as outlined above in Section 2.2), so that for all  $\varepsilon \in (0, \varepsilon_0)$  the solution path

$$u(\gamma) = \underset{u_1,\dots,u_n}{\operatorname{arg\,min}} \sum_{i=1}^n \|x_i - u_i\|^2 + \gamma \sum_{i,j=1}^n w_{ij} \|u_i - u_j\|,$$

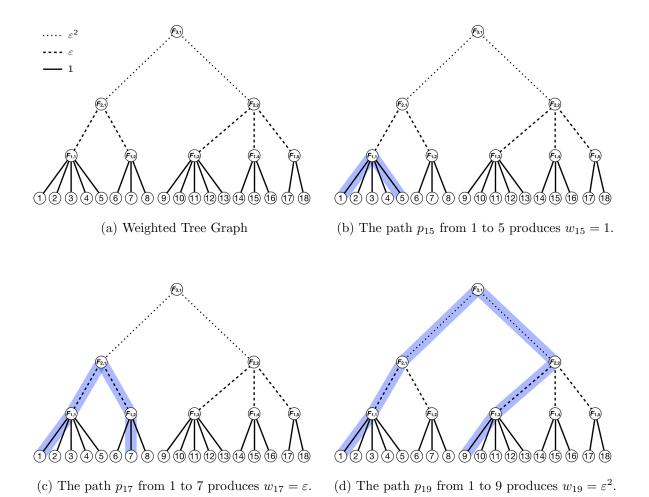


Figure 5: Weighted Tree: Edges that are solid lines have weight 1. Edges that are dashed lines have weight  $\varepsilon$ . Edges that are dotted lines have weight  $\varepsilon^2$ .

as parametrized by  $\gamma \in (0, \gamma_0)$  traces out exactly the partition tree structure underlying the affinities  $w_{ij}$  before collapsing into a point for some large, but finite,  $\gamma_0$ .

Informally speaking, this means that as  $\gamma$  increases, elements from the same folder collapse into a single point, these folders (now single points) move themselves (or rather, the fused points move in a coordinated manner) and then collapse again in a way predicted by the tree (i.e. folders sharing a parent folder collapse). This evolution continues on until all points have collapsed into a single point (which happens for a finite value  $\gamma_0$ ). We have no precise bound on the times  $\gamma$  at which these collapses happen but by making  $\varepsilon_0$  sufficiently

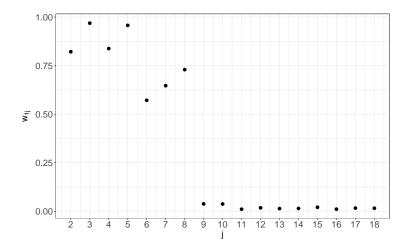


Figure 6: Gaussian kernel affinities  $w_{1j}$  between  $x_1$  and the other  $x_j$  from the example in Figure 1.

small, there is an arbitrary long time between stages of collapsing. The proof of Theorem 1 also gives a bound on  $\gamma_0$  as a byproduct.

#### **Remarks** Several additional remarks are in order.

1. The affinities do not need to have exactly the structure described in Section 2.2. A more precise statement would be that there exists an  $\varepsilon_0$  such that whenever we associate weight  $\varepsilon_1 \in (0, \varepsilon_0)$  to the first level, then there exists an  $\varepsilon$  (depending on everything and  $\varepsilon_0, \varepsilon_1$ ) such that if we associate weight  $\varepsilon_2 \in (0, \varepsilon)$  to the second level there exists an  $\varepsilon_3$  (depending on everything and  $\varepsilon_0, \varepsilon_1, \varepsilon_2$  etc.). Simply put, it suffices to have a sufficiently clear separation of scales encoded in the affinities.

Indeed, Figure 6 shows the Gaussian kernel affinities  $w_{1j}$  between  $x_1$  and the remaining  $x_j$  for j = 2, ..., 18 from the example in Figure 1. We observe clear separation of scales encoded in the Gaussian kernel affinities that align with the partition tree and corresponding weighted graph  $\mathcal{G}$  in Figure 5a. Similar plots of the set of affinities associated with each data point reveal alignment with the partition tree and corresponding weighted graph  $\mathcal{G}$ . The key quality of the Gaussian kernel should be readily apparent, namely the Gaussian kernel naturally encodes the geometric decay in weights needed to reconstruct a partition tree embedded in Euclidean space.

- 2. The result is completely independent of where the  $\{x_1, \ldots, x_n\} \in \mathbb{R}^p$  are located in space. Their location, however, affects the critical scale  $\varepsilon_0$ .
- 3. The statement guarantees that points  $u_i$  fuse together with respect to the folder structure before moving to fuse with other points and their respective folder structure, however, we do not have clear control over whether they intersect in between or not. Generically, this will not happen but, for a non-generic set of  $x_i$ , it is possible to arrange for the  $u_i$  to intersect before they fuse. This is a consequence of our lack of conditions on the position of the points  $x_i$ . If the  $x_i$  are located in space in a way that actually reflects the tree structure, then they will fuse upon intersecting for the first time.

## 3 A Geometric Lemma

We establish a geometric Lemma that is of intrinsic interest: it states that for any set of distinct points  $\{u_1, \ldots, u_n\} \in \mathbb{R}^p$ , one of these points u (indeed, one on the boundary of the convex hull of all the points) has the property that for a suitable "viewing direction"  $v \in \mathbb{R}^p$  most points are clearly visible when standing in the point u and looking towards the viewing direction (in the sense of having a large inner product). We now phrase this more precisely below. Recall that the convex hull of a set S, denoted by conv S is the smallest convex set containing the set S.

**Lemma.** For every set  $S = \{u_1, \ldots, u_n\} \subset \mathbb{R}^p$  of  $n \geq 3$  distinct points, there exists

$$u \in S \cap \partial \operatorname{conv} S$$
 and  $v \in \mathbb{R}^p$  satisfying  $||v|| = 1$ 

such that

$$\frac{1}{n} \sum_{\substack{i=1\\u_i \neq u}}^n \left\langle \frac{u_i - u}{\|u_i - u\|}, v \right\rangle \ge \frac{1}{2}. \tag{3.1}$$

The statement can be summarized as follows: for a suitable point  $u \in S \cap \partial$  conv S, if we map the direction to all other points onto the unit sphere  $\mathbb{S}^p$ , then convexity implies that there is a great circle on  $\mathbb{S}^p$  such that all these directions are on one side of the great circle

or on it. This can be interpreted as the dualization of the fact that there is supporting hyperplane touching the boundary of the convex hull in such a way that all of conv S is on one side. The statement claims the existence of a boundary point u such that the average projection point is bounded away from that great circle by a universal constant.

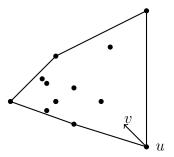


Figure 7: A set of points in  $\mathbb{R}^2$ : there exists a point u on the boundary of the convex hull and a direction v such that the average inner product of  $(u_i - u)/\|u_i - u\|$  and v is bounded away from 0 by a universal constant.

We will use Lemma 3 to study the regularization term in (1.1), namely the functional

$$J(u) = \sum_{i,j=1}^{m} \|u_i - u_j\|$$
 for a given set of distinct points  $\{u_1, u_2, \dots, u_m\} \subset \mathbb{R}^p$ .

The functional J is clearly minimized for any collection of  $u_i$  that are all identical. Consequently, any collection of distinct  $u_i$  represents a suboptimal configuration of centroids and therefore admits a descent direction that leads to a decrease in energy. The power of Lemma 3 is that it identifies a direction that guarantees a large amount of decrease in J. To see this, we write down the directional derivative of J explicitly.

The directional derivative of moving  $u_j$  in direction  $v \in \mathbb{R}^p$ , normalized to ||v|| = 1 is computed as

$$\left\langle \frac{\partial J}{\partial u_{j}}, v \right\rangle = \lim_{t \to 0} \frac{1}{t} \sum_{i \neq j} \|u_{i} - (u_{j} + tv)\| - \|u_{i} - u_{j}\|$$

$$= \lim_{t \to 0} \frac{1}{t} \sum_{i \neq j} \sqrt{\langle u_{i} - (u_{j} + tv), u_{i} - (u_{j} + tv) \rangle} - \|u_{i} - u_{j}\|$$

$$= \sum_{i \neq j} \lim_{t \to 0} \frac{1}{t} \left( \sqrt{\|u_{i} - u_{j}\|^{2} - 2t \langle u_{i} - u_{j}, v \rangle + t^{2}} - \|u_{j} - u_{i}\| \right)$$

$$= -\sum_{i \neq j} \left\langle \frac{u_{i} - u_{j}}{\|u_{i} - u_{j}\|}, v \right\rangle. \tag{3.2}$$

The expression for the directional derivative given in (3.2), in conjunction with Lemma 3, shows that it is always possible to find one point such that moving it  $\varepsilon$  in a certain direction decreases the entire functional by at least  $(n/3)\varepsilon$ . This may be understood as a non-degeneracy condition on the functional J. The existence of a direction of guaranteed minimum decrease in J will be essential in proving Theorem 1.

Before proceeding to proofs of Lemma 3 and Theorem 1, we also note the following consequence, whose proof is in the Appendix.

**Corollary.** Let  $S = \{u_1, \dots, u_n\} \subset \mathbb{R}^p$  be a set of distinct points. Then there exist at least n/6 points  $u \in S$  having the property that for some ||v|| = 1

$$\frac{1}{n} \sum_{\substack{i=1\\u_i \neq u}}^n \left\langle \frac{u_i - u}{\|u_i - u\|}, v \right\rangle \geq \frac{1}{4}.$$

This simple statement has non-trivial implications: the geometric Lemma may seem like these vantage points from which to observe the entirety of the set without having too many small inner products are rare. To the contrary, Corollary 3 declares that the property is surprisingly common and enjoyed by a universal fraction of all points. We believe this result to be of substantial independent interest since it can be interpreted as a basic statement (with universal constants) in a general Hilbert space. It could be of interest to further pursue this line of investigation.

## 4 Proofs

We now prove Lemma 3 and Theorem 1.

### 4.1 Geometric Lemma

*Proof.* Let  $S = \{u_1, u_2, \dots, u_n\}$ . Select an arbitrary  $u \in \partial S \cap \text{conv } S$ , and let  $y \in S$  be a point in the set furthest from u (there may be more than one such point), formally

$$||u - y|| = \max_{1 \le i \le n} ||u - u_i||$$
 (4.1)

It is easy to see that y resides on the boundary of the convex hull; y is in fact an extreme point. We now show that u, equipped with the viewing direction vector  $v_1 = (y-u)/\|y-u\|$ , or y, equipped with the viewing direction vector  $v_2 = -v$ , has the desired property. We first show that for every  $u_i \notin \{u, y\}$ 

$$\left\langle \frac{u_i - u}{\|u_i - u\|}, v_1 \right\rangle + \left\langle \frac{u_i - y}{\|u_i - y\|}, v_2 \right\rangle \ge 1. \tag{4.2}$$

Since we are only dealing with three points u, y, and  $u_i$ , all angles are determined by the corresponding triangle, which we can assume without loss of generality to reside in  $\mathbb{R}^2$ . Moreover, the invariance under dilation, translation and rotation enables us to assume that u = (0,0) and y = (1,0). If we write  $u_i = (a,b)$ , then the expression on the left hand side of (4.2) simplifies to

$$\left\langle \frac{u_i - u}{\|u_i - u\|}, v_1 \right\rangle + \left\langle \frac{u_i - y}{\|u_i - y\|}, v_2 \right\rangle = \frac{a}{\sqrt{a^2 + b^2}} + \frac{1 - a}{\sqrt{(1 - a)^2 + b^2}}, \tag{4.3}$$

and the condition on the distances  $||u - u_i||$  and  $||y - u_i||$  required by (4.1) implies that

$$\max\left\{a^2 + b^2, (1-a)^2 + b^2\right\} \le 1. \tag{4.4}$$

Minimizing the expression in (4.3) subject to the constraint in (4.4) gives us the desired inequality in (4.2); almost equality is attained for  $u_i$  very close to either u or y (and as orthogonal as possible to v) and equality is attained for  $(a, b) = (1/2, \sqrt{3}/2)$ . We then sum the left and right hand sides of (4.2) over i = 1, ..., n to arrive at the inequality

$$\sum_{\substack{i=1\\u_i\neq u}}^{n} \left\langle \frac{u_i - u}{\|u_i - u\|}, v_1 \right\rangle + \sum_{\substack{i=1\\u_i\neq y}}^{n} \left\langle \frac{u_i - y}{\|u_i - y\|}, v_2 \right\rangle \ge n, \tag{4.5}$$

which follows from realizing that each of the sums contains one term that is equal to 1 and that the remaining sum runs over all  $u_i \notin \{u, y\}$  yielding at least a total of n-2. Thus at least one of the two terms is size n/2 and we obtain the desired result.

### 4.2 Main Theorem

Outline The proof is based on the self-similarity of the statement. We essentially show that points at the lowest level fuse in the right way with points in the same leaves (those who

have mutual affinity 1). Once they are fused, we show that they stay fused for all subsequent values of  $\gamma$ . The newly emerging problem turns out to be exactly of the same type as the original one: we re-interpret fused points as single points with a mutual interaction now at scale  $\sim \varepsilon$  (which becomes the dominant scale since points with  $w_{ij} = 1$  are already fused). At every step, the arguments will go through provided  $\varepsilon$  is sufficiently small (but positive) and since the tree is of finite height, the result follows. To be more precise, the argument will proceed as follows.

1. We assume that the  $x_i$  are fixed and that the  $u_i$  are solutions of the minimization problem

$$\inf_{u_1,\dots,u_n} \left[ \sum_{i=1}^n \|x_i - u_i\|^2 + \gamma \sum_{i,j=1}^n w_{ij} \|u_i - u_j\| \right].$$

Plugging in an example shows that the minimal energy is uniformly bounded in  $\gamma$ . This has some basic implications: the  $u_i$  cannot be too far away from the  $x_i$  and not too far away from each other.

- 2. We then study a subset of points  $\{x_1, \ldots, x_n\}$  contained in a leaf of the tree. This means that their mutual affinity satisfies  $w_{ij} = 1$  and the affinity between any of these points to any other point not in the leaf of the partition is at most  $\varepsilon$ .
- 3. We then focus exclusively on these point sets and prove that for  $\gamma$  sufficiently large, these sets are necessarily fused in a point. This is where Lemma 3 will be applied.
- 4. This contradiction proves that for  $\gamma$  sufficiently large, the point sets in the leaf are fused into exactly one point as desired. Once this has been shown, the full statement essentially follows by induction since these fused points interact exactly as individual points used to do; having common parents in the tree becomes the next-level analogue of being associated to the same leaf. The result then follows.

*Proof.* We introduce the energy of the minimal energy configuration for  $\gamma > 0$  as

$$E(\gamma) = \inf_{u} E_{\gamma}(u) = \inf_{u} \left[ \sum_{i=1}^{n} ||x_{i} - u_{i}||^{2} + \gamma \sum_{i < j} w_{ij} ||u_{i} - u_{j}|| \right].$$

By setting  $u_1 = u_2 = \cdots = u_n$  and putting these points in the center of mass of  $\{x_1, \ldots, x_n\}$ , we observe that this energy is uniformly bounded for all  $\gamma$ 

$$E = \sup_{\gamma > 0} E(\gamma) \le \sum_{i=1}^{n} \left\| x_i - \frac{1}{n} \sum_{i=1}^{n} x_i \right\|^2 < \infty.$$

We decompose the energy functional  $E(\gamma)$  as

$$E(\gamma) = E_1(\gamma) + E_2(\gamma), \tag{4.6}$$

where

$$E_1(\gamma) = \sum_{i=1}^n ||x_i - u_i||^2 + \gamma \sum_{(i,j) \in \mathcal{E}_1} ||u_i - u_j||,$$

where  $\mathcal{E}_1 = \{(i, j) : w_{ij} = 1\}$  and

$$E_2(\gamma) = \gamma \sum_{(i,j)\in\mathcal{E}_2} w_{ij} ||u_i - u_j||,$$

where  $\mathcal{E}_2 = \{(i,j) : w_{ij} \leq \varepsilon < 1\}$ . The decomposition (4.6) makes explicit that, for  $\varepsilon$  sufficiently small, the functional  $E_2(\gamma)$  can be interpreted as an error term, while the dominant dynamics are determined by  $E_1(\gamma)$ . We now claim that for  $\gamma$  sufficiently large (where sufficiently large depends on everything except the parameter  $\varepsilon$ ) any subset of the points  $u_i$  whose mutual affinities are 1 (i.e. all the members of one of the leaves in the tree) are fused in a point. The argument can be made quantitative and

$$\gamma > \frac{8\sqrt{E}}{n}$$

will turn out to be sufficient.

We will invoke Lemma 3 shortly, but in order to do so we need to ensure that all points are distinct. It is easy to see that the energy E is a continuous functional, this means that we can move any potentially clumped points apart by accepting an arbitrarily small increase of energy; the remainder of the argument works as follows: if points happen to be clumped together – but not in exactly one point but in several – then we may move all of them an arbitrarily small bit. We can accept an arbitrarily small increase of energy as long as we are able to then deduce a definite decrease in energy afterwards (that will depend on

the diameter of the  $u_i$ ); this contradiction shows that the clumping has to occur in exactly one point. The next step in the argument is dynamical: we compute the effect of moving one of the points an infinitesimal amount (this is already using the assumption that all  $u_i$  are distinct). Reusing the computation in (3.2), we see that

$$\left\langle \frac{\partial E}{\partial u_j}, v \right\rangle = 2 \left\langle u_j - x_j, v \right\rangle - \gamma \sum_{\substack{i=1\\i \neq j}}^n \left\langle \frac{u_i - u_j}{\|u_i - u_j\|}, v \right\rangle + \left\langle \frac{\partial}{\partial u_j} \gamma \sum_{(i,j) \in \mathcal{E}_2} w_{ij} \|u_i - u_j\|, v \right\rangle . (4.7)$$

The first term on the right hand side of (4.7) is bounded above by

$$2\left|\langle u_j - x_j, v \rangle\right| \le 2\|x_j - u_j\| \le 2\sqrt{E},\tag{4.8}$$

and the third term on the right hand side of (4.7) is bounded above by

$$\left\| \frac{\partial}{\partial u_j} \gamma \sum_{(i,j) \in \mathcal{E}_2} w_{ij} \| u_i - u_j \| \right\| = \gamma \left\| \sum_{i:(i,j) \in \mathcal{E}_2} w_{ij} \frac{u_i - u_j}{\| u_i - u_j \|} \right\| \le \gamma \varepsilon n. \tag{4.9}$$

Lemma 3 guarantees that there exists  $u_j$  for which the second term on the right hand side of (4.7) is smaller than  $-\gamma n/2$ . The proof of Lemma 3 is even stronger and guarantees that if  $||u_i - u_j|| = \text{diam } \{u_1, \ldots, u_n\}$ , then either  $u_i$  or  $u_j$  has the desired property and can be moved in a suitable direction v. Plugging the  $u_j$  and v from Lemma 3 into both sides of (4.7) and applying inequalities (4.8) and (4.9), we arrive at the following inequality.

$$\left\langle \frac{\partial E}{\partial u_i}, v \right\rangle \le D(\gamma) = 2\sqrt{E} - \gamma n \left(\frac{1}{2} - \varepsilon\right).$$
 (4.10)

The inequality in (4.10) guarantees that for  $\gamma$  sufficiently large (depending on  $E, \varepsilon$ , and n), there exists a descent direction v with a decrease rate of at least  $D(\gamma)$ . We now move the point  $u_j$  with the desired property in the descent direction v or a direction very close to it if we are in danger of colliding with another point (this is allowed because of the continuity of all functionals involved and the fact that we do not work with sharp constants). We do this until the moved point does not have the desired property anymore. Then another point will have the desired property, and we can repeat the procedure. It is easily seen that the total decrease in E obtained this way is at least  $D(\gamma) \cdot \operatorname{diam} P$ , where P is the set of  $u_j$  belonging to a leaf folder.

This, however, implies that as soon as we can guarantee the existence of a strict decent direction, we are not dealing with a minimizer unless the diameter is 0 and all points are fused. This argument can be made quantitative and assuming  $\varepsilon \leq 1/4$ , we see that  $D(\gamma)$  is negative for all

$$\gamma \geq \frac{8\sqrt{E}}{n}.$$

This shows that all the points in the leaf have to have fused into a single point for some  $\gamma$  less than  $8\sqrt{E}/n$  and will stay in this configuration for all subsequently larger  $\gamma$ . A careful inspection of the proof shows that we do not require  $w_{ij} = 1$  for points in the same partition: it suffices if  $1 \le w_{ij} \le c$  for some constant c if subsequent parameter choices of  $\gamma$  are allowed to depend on that. The full statement now follows by induction: points in leaves become a single point, their parent structure determines the next collection of leaves and the product of their affinities determines the new affinities.

## 5 Extensions of the Main Theorem

The proof of Theorem 1 relies on rather elementary analysis and consequently is quite flexible. Indeed, the proof can be immediately extended to more general notions of energy of the type

$$E_{\gamma}(u) = \phi(x_1, \dots, x_n, u_1, \dots, u_n) + \gamma \sum_{i < j} w_{ij} \|u_i - u_j\|_X,$$

where X is an arbitrary norm on  $\mathbb{R}^p$  and  $\phi$  is assumed to satisfy the following properties:

- 1. The function  $\phi: \mathbb{R}^{p \times n} \to \mathbb{R}_{\geq 0}$  enforces some degree of data-fidelity and compactness.
- 2. For all u for which

$$\phi(x_1, \dots, x_n, u_1, \dots, u_n) + \gamma \sum_{i,j=1}^n w_{ij} \|u_i - u_j\|_X \le \inf_{x \in \mathbb{R}^p} \phi(x_1, \dots, x_n, x, \dots, x),$$

we have

$$\left\| \frac{\partial}{\partial u_i} \phi(x_1, \dots, x_n, u_1, \dots, u_n) \right\| \le c$$

where c only depends on  $\gamma$  and  $\{x_1, \ldots, x_n\}$ .

The argument proceeds in exactly the same way and makes crucial use of the fact that any two norms in a finite-dimensional Euclidean space are equivalent up to constants, namely

$$c_5 ||x||_{\ell^2} \le ||x||_X \le c_6 ||x||_{\ell^2}.$$

Since constants can always be absorbed in  $\gamma$ , this reduces to our case, namely  $X = \ell^2$ .

Proof. (Sketch of the argument) Setting all  $u_i = x$  and minimizing over x implies that the energy is uniformly bounded in  $\gamma$  (with a bound depending only on  $\{x_1, \ldots, x_n\}$ ). Since the norm X is comparable to the Euclidean norm, this implies that any minimizing configuration  $\{u_1, \ldots, u_n\}$  has to have a bounded diameter (with a bound depending only on  $\{x_1, \ldots, x_n\}$ ). Then, for  $\gamma$  sufficiently large (depending on c), Lemma 3 implies a direction of decay and thus points are eventually fused. We leave the precise details to the interested reader.

We close this section by noting that the generality of our result opens the door to intriguing applications. For example, one potential application of our extension is to construct partition trees of regression coefficients in clustered regression (Bondell and Reich, 2008; She, 2010; Witten et al., 2014; Ke et al., 2015). We leave these investigations as future work.

## 6 Discussion

In this paper, we answered the question of when the convex clustering solution path recovers a tree. The key to ensuring the recovery of a well nested partition tree is the use of affinities that encourage the fusions within a folder before fusions with higher level folders and so on as the tuning parameter  $\gamma$  increases. By choosing the edge weight parameter  $\varepsilon$  sufficiently small, different folders have very little incentive to interact, and the optimization problem is essentially decoupled. As  $\gamma$  increases, the same procedure repeats itself.

We end with a discussion on the relationship between convex and non-convex formulations of penalized regression based clustering. Although we focus in this paper on the

ability of convex clustering to recover a potentially deep hierarchy of nested folders, our result also sheds light on a gap in theory and practice that convex clustering's performance can be significantly improved when using non-uniform data-driven affinities when seeking a shallow or single level of nested folders. In practice, Gaussian kernel affinities have been observed to work well, but these affinity choices have until now lacked formal justification.

Indeed, non-uniform affinities provide the link between convex clustering and other penalized regression-based clustering methods that use folded concave penalties. It is well known that 1-norm penalties lead to biased parameter estimates. Bias is the price for simultaneously performing variable selection and estimation. In the context of convex clustering, the centroid estimates  $u_i$  are biased towards the grand mean  $\overline{x}$ . Consequently, others have proposed employing a folded concave penalty instead of a norm in the regularization terms (Pan et al., 2013; Marchetti and Zhou, 2014; Wu et al., 2016). Folded concave penalties suffer far less bias in exchange for giving up convexity in the optimization problem, which means that iterative algorithms can typically at best converge only to a KKT point.

Suppose we were to employ a folded concave penalty, such as the smoothly clipped absolute deviation (Fan and Li, 2001) or minimax concave penalty (Zhang, 2010), and seek to minimize the following alternative objective to (1.1)

$$\tilde{E}_{\gamma}(u) = \frac{1}{2} \sum_{i=1}^{n} ||x_i - u_i||^2 + \gamma \sum_{i < j} \varphi(||u_i - u_j||), \qquad (6.1)$$

where each  $\varphi : [0, \infty) \mapsto [0, \infty)$  has the following properties: (i)  $\varphi$  is concave and differentiable on  $(0, \infty)$ , (ii)  $\varphi$  vanishes at the origin, and (iii) the directional derivative of  $\varphi$  exists and is positive at the origin.

Since  $\varphi$  is concave and differentiable, for all positive z and  $\tilde{z}$ 

$$\varphi(z) \leq \varphi(\tilde{z}) + \varphi'(\tilde{z})(z - \tilde{z}).$$

In other words, the first order Taylor expansion of a differentiable concave function  $\varphi$  provides a tight global upper bound at the expansion point  $\tilde{z}$ . Thus, we can construct a function that is a tight upper bound of the function  $\tilde{E}_{\gamma}(u)$ 

$$g_{\gamma}(u \mid \tilde{u}) = \frac{1}{2} \sum_{i=1}^{n} ||x_i - u_i||^2 + \gamma \sum_{i < j} w_{ij} ||u_i - u_j|| + c_7,$$
 (6.2)

where  $c_7$  is a constant that does not depend on u, and  $w_{ij}$  are affinities that depend on  $\tilde{u}$ , namely

$$w_{ij} = \varphi'(\|\tilde{u}_i - \tilde{u}_j\|).$$

Note that if we take  $\tilde{u}_i$  to be the data  $x_i$ , and  $\varphi(z)$  to be the following variation on the error function

$$\varphi(z) = \int_0^z e^{-\frac{\alpha^2}{\sigma}} d\alpha,$$

then the bounding function given in (6.2) coincides, up to an irrelevant shift and scaling, with the convex clustering objective using Gaussian kernel affinities.

The function  $g_{\gamma}(u \mid \tilde{u})$  is said to majorize the function  $\tilde{E}_{\gamma}(u)$  at the point  $\tilde{u}$  (Lange et al., 2000) and minimizing it corresponds to performing one step of the local linear-approximation algorithm (Zou and Li, 2008; Schifano et al., 2010), which is a special case of the majorization-minimization (MM) algorithm (Lange et al., 2000). Thus, we can see that employing Gaussian kernel affinities corresponds to taking one step of a local linear-approximation algorithm applied to a penalized regression based clustering with an appropriately chosen folded concave penalty.

In practice, variants that employ folded concave penalties take multiple steps of the local linear approximation. So at the kth step,

$$u^{(k)} = \underset{u}{\operatorname{arg \, min}} \frac{1}{2} \sum_{i=1}^{n} \|x_i - u_i\|^2 + \gamma \sum_{i < j} \varphi' \left( \|u_i^{(k-1)} - u_j^{(k-1)}\| \right) \|u_i - u_j\|.$$

As affinities represent a data-driven way to approximate the partition tree, one can see that employing folded concave penalties corresponds to implicitly recomputing the affinities, which corresponds to refining our estimate of the partition tree based on the data.

In light of this current work, this last observation raises two interesting questions:
(i) what partition tree is being recovered by a solution path of a penalized regression-based clustering method that uses a folded concave penalty and (ii) when is the recovered partition tree substantially different than the tree corresponding to a one-step local linear approximation? We leave these questions to future work.

### **ACKNOWLEDGMENTS**

We thank Raphy Coifman for pointing out Corollary 3.

## A Proof of Corollary 3

Proof. Lemma 3 guarantees the existence of a point u, call it  $\tilde{u}_1$ , and viewing direction vector  $v_1$  that satisfies inequality (3.1). Remove  $\tilde{u}_1$  from the set  $S = \{u_1, \ldots, u_n\}$  and apply Lemma 3 to the new set  $S \setminus S_1$ , where  $S_1 = \{\tilde{u}_1\}$ . Repeat this procedure k times and let  $S_k$  denote the set of k points,  $\{\tilde{u}_1, \ldots, \tilde{u}_k\}$ , that satisfy inequality (3.1) for the sets  $S, S \setminus S_1, \ldots, S \setminus S_{k-1}$  respectively. Lemma 3 guarantees the existence of a point  $u \in S \setminus S_k$  and viewing direction vector v such that

$$\frac{1}{n-k} \sum_{\substack{u_i \in S \setminus S_k \\ u_i \neq u}} \left\langle \frac{u_i - u}{\|u_i - u\|}, v \right\rangle \ge \frac{1}{2}. \tag{A.1}$$

The Cauchy-Bunyakovsky-Schwarz inequality tells us that

$$\left\langle \frac{u_i - u}{\|u_i - u\|}, v \right\rangle \ge -1,$$
 (A.2)

for all  $u_i \in S_k$ . Inequalities (A.1) and (A.2) together imply that

$$\sum_{\substack{i=1\\u:\neq u}}^{n} \left\langle \frac{u_i - u}{\|u_i - u\|}, v \right\rangle \geq \frac{n - k}{2} - k \tag{A.3}$$

Finally, for  $k \leq n/6$ , we see that the right hand side of (A.3) is bounded below by n/4 which implies the desired result.

## References

Ankenman, J. I. (2014), "Geometry and Analysis of Dual Networks on Questionnaires," Ph.D. thesis, Yale University.

Bondell, H. D. and Reich, B. J. (2008), "Simultaneous Regression Shrinkage, Variable Selection, and Supervised Clustering of Predictors with OSCAR," *Biometrics*, 64, 115–123.

Chen, G. K., Chi, E. C., Ranola, J. M., and Lange, K. (2015), "Convex Clustering: An Attractive Alternative to Hierarchical Clustering," *PLoS Computational Biology*, 11, e1004228.

- Chi, E. C., Allen, G. I., and Baraniuk, R. G. (2017), "Convex Biclustering," *Biometrics*, 73, 10–19.
- Chi, E. C., Gaines, B. R., Sun, W. W., Zhou, H., and Yang, J. (2018), "Provable Convex Co-clustering of Tensors," arXiv:1803.06518 [stat.ME].
- Chi, E. C. and Lange, K. (2015), "Splitting Methods for Convex Clustering," *Journal of Computational and Graphical Statistics*, 24, 994–1013.
- Fan, J. and Li, R. (2001), "Variable Selection via Nonconcave Penalized Likelihood and its Oracle Properties," *Journal of the American Statistical Association*, 96, 1348–1360.
- Gower, J. C. and Ross, G. J. S. (1969), "Minimum Spanning Trees and Single Linkage Cluster Analysis," *Journal of the Royal Statistical Society. Series C (Applied Statistics)*, 18, 54–64.
- Hocking, T. D., Joulin, A., Bach, F., and Vert, J.-P. (2011), "Clusterpath an algorithm for clustering using convex fusion penalties," in 28th international conference on machine learning, p. 1.
- Johnson, S. C. (1967), "Hierarchical clustering schemes," *Psychometrika*, 32, 241–254.
- Ke, Z. T., Fan, J., and Wu, Y. (2015), "Homogeneity Pursuit," *Journal of the American Statistical Association*, 110, 175–194.
- Lance, G. N. and Williams, W. T. (1967), "A General Theory of Classificatory Sorting Strategies: 1. Hierarchical Systems," *The Computer Journal*, 9, 373–380.
- Lange, K., Hunter, D. R., and Yang, I. (2000), "Optimization Transfer Using Surrogate Objective Functions," *Journal of Computational and Graphical Statistics*, 9, 1–20.
- Lindsten, F., Ohlsson, H., and Ljung, L. (2011), "Just Relax and Come Clustering! A Convexification of k-Means Clustering," Tech. rep., Linköpings Universitet.
- Marchetti, Y. and Zhou, Q. (2014), "Solution path clustering with adaptive concave penalty," *Electronic Journal of Statistics*, 8, 1569–1603.

- Mishne, G., Talmon, R., Cohen, I., Coifman, R. R., and Kluger, Y. (2017), "Data-Driven Tree Transforms and Metrics," *IEEE Transactions on Signal and Information Processing over Networks*, in press.
- Mishne, G., Talmon, R., Meir, R., Schiller, J., Lavzin, M., Dubin, U., and Coifman, R. R. (2016), "Hierarchical Coupled-Geometry Analysis for Neuronal Structure and Activity Pattern Discovery," *IEEE Journal of Selected Topics in Signal Processing*, 10, 1238–1253.
- Murtagh, F. (1983), "A Survey of Recent Advances in Hierarchical Clustering Algorithms," The Computer Journal, 26, 354–359.
- Pan, W., Shen, X., and Liu, B. (2013), "Cluster Analysis: Unsupervised Learning via Supervised Learning with a Non-convex Penalty," *Journal of Machine Learning Research*, 14, 1865–1889.
- Pelckmans, K., De Brabanter, J., Suykens, J., and De Moor, B. (2005), "Convex clustering shrinkage," in *PASCAL Workshop on Statistics and Optimization of Clustering Workshop*.
- Radchenko, P. and Mukherjee, G. (2017), "Convex clustering via 11 fusion penalization," Journal of the Royal Statistical Society: Series B (Statistical Methodology), 79, 1527–1546.
- Schifano, E. D., Strawderman, R. L., and Wells, M. T. (2010), "Majorization-Minimization algorithms for nonsmoothly penalized objective functions," *Electronic Journal of Statistics*, 4, 1258–1299.
- Sharpnack, J., Singh, A., and Rinaldo, A. (2012), "Sparsistency of the Edge Lasso over Graphs," in *AISTATS*.
- She, Y. (2010), "Sparse regression with exact clustering," *Electronic Journal of Statistics*, 4, 1055–1096.
- Tan, K. M. and Witten, D. (2015), "Statistical properties of convex clustering," *Electronic Journal of Statistics*, 9, 2324–2347.

- Tibshirani, R., Saunders, M., Rosset, S., Zhu, J., and Knight, K. (2005), "Sparsity and smoothness via the fused lasso," *Journal of the Royal Statistical Society: Series B (Statistical Methodology)*, 67, 91–108.
- Wang, B., Zhang, Y., Sun, W. W., and Fang, Y. (2018), "Sparse Convex Clustering," Journal of Computational and Graphical Statistics, in press.
- Ward, J. H. (1963), "Hierarchical Grouping to Optimize an Objective Function," *Journal* of the American Statistical Association, 58, 236–244.
- Witten, D. M., Shojaie, A., and Zhang, F. (2014), "The Cluster Elastic Net for High-Dimensional Regression With Unknown Variable Grouping," *Technometrics*, 56, 112–122.
- Wu, C., Kwon, S., Shen, X., and Pan, W. (2016), "A New Algorithm and Theory for Penalized Regression-based Clustering," *Journal of Machine Learning Research*, 17, 1–25.
- Yuan, M. and Lin, Y. (2006), "Model selection and estimation in regression with grouped variables," *Journal of the Royal Statistical Society: Series B (Statistical Methodology)*, 68, 49–67.
- Zhang, C.-H. (2010), "Nearly unbiased variable selection under minimax concave penalty," The Annals of Statistics, 38, 894–942.
- Zhu, C., Xu, H., Leng, C., and Yan, S. (2014), "Convex Optimization Procedure for Clustering: Theoretical Revisit," in Advances in Neural Information Processing Systems 27, eds. Ghahramani, Z., Welling, M., Cortes, C., Lawrence, N. D., and Weinberger, K. Q., pp. 1619–1627.
- Zou, H. and Li, R. (2008), "One-step sparse estimates in nonconcave penalized likelihood models," *The Annals of Statistics*, 36, 1509–1533.