# $O(n \log n)$ -time text compression by LZ-style longest first substitution

Akihiro Nishi, Yuto Nakashima, Shunsuke Inenaga, Hideo Bannai, and Masayuki Takeda

Department of Informatics, Kyushu University, Japan {akihiro.nishi, yuto.nakashima, inenaga, bannai, takeda}@inf.kyushu-u.ac.jp

#### Abstract

Mauer et al. [A Lempel-Ziv-style Compression Method for Repetitive Texts, PSC 2017] proposed a hybrid text compression method called LZ-LFS which has both features of Lempel-Ziv 77 factorization and longest first substitution. They showed that LZ-LFS can achieve better compression ratio for repetitive texts, compared to some state-of-the-art compression algorithms. The drawback of Mauer et al.'s method is that their LZ-LFS compression algorithm takes  $O(n^2)$  time on an input string of length n. In this paper, we show a faster LZ-LFS compression algorithm that works in  $O(n \log n)$  time. We also propose a simpler version of LZ-LFS that can be computed in O(n) time.

### 1 Introduction

Text compression is a task to compute a small representation of an input text (or string). Given a vast amount of textual data that has been produced to date, text compression can play central roles in saving memory space and reducing data transmission costs.

Lempel-Ziv 77 (LZ77) [12] is a fundamental text compression method that is based on a greedy factorization of the input string. LZ77 factorizes a given string w of length n into a sequence of non-empty substrings  $f_1, \ldots, f_k$  such that (1)  $w = f_1 \cdots f_k$  and (2) each factor  $f_i$  is the longest prefix of  $w[|f_1 \cdots f_{i-1}| + 1..n]$  that has an occurrence beginning at a position in range  $[1..|f_1 \cdots f_{i-1}|]$  (this is a self-reference variant), or  $f_i = c$  if it is the leftmost occurrence of the character c in w. Each factor  $f_i$  in the first case is encoded as a reference pointer to one of its previous occurrences in the string. LZ77 and its variants are basis of many text compression programmes, such as gzip.

In the last two decades, grammar compression has also gathered much attention. Grammar compression finds a small context-free grammar which generates only the input string. Since finding the smallest grammar representing a given string is NP-hard [9, 8], various kinds of efficiently-computable greedy grammar compression algorithms have been proposed. The most well-known method called Re-pair [3] is based on a most frequent first substitution approach, such that most frequently occurring bigrams (substrings of length 2) are replaced with new non-terminal symbols recursively, until there are no bigrams with at least two non-overlapping occurrences. An alternative is a longest first substitution (LFS)

approach, where longest substrings that have at least two non-overlapping occurrences are replaced with new non-terminal symbols recursively, until there are no substrings of length at least two with at least two non-overlapping occurrences.

Recently, Mauer et al. [5] proposed a hybrid text compression algorithm called LZ-LFS, which has both features of LZ77 and LFS. Namely, LZ-LFS finds a longest substring which occurs at least twice in the string, replaces its selected occurrences with a special symbol #, and encodes each of them as a reference to its leftmost occurrence. This is continued recursively, until there are no substrings of length at least two which occur at least twice in the string. The details on how the occurrences to replace are selected can be found in [5] as well as in a subsequent section in this paper. Mauer et al. showed that LZ-LFS can have good practical performance in compressing repetitive texts. Indeed, in their experiments, the compression ratio of LZ-LFS outperforms that of some state-of-the-art compression algorithms on data sets from widely-used corpora. The drawback, however, is that Mauer et al.'s compression algorithm for LZ-LFS takes  $O(n^2)$  time for input strings of length n.

In this paper, we focus on a theoretical complexity for computing LZ-LFS, and propose a faster LZ-LFS algorithm which runs in  $O(n \log n)$  time with O(n) space. Our algorithm is based on Nakamura et al.'s algorithm for LFS-based grammar compression [7]. Although Nakamura et al.'s algorithm is quite involved, our algorithm for LZ-LFS is much less involved due to useful properties of LZ-LFS. We also show that a simplified version of LZ-LFS can be computed in O(n) time and space with slight modifications to our algorithm.

## 2 Preliminaries

#### 2.1 String notations

Let  $\Sigma$  be an alphabet. An element of  $\Sigma^*$  is called a *string*. Strings x, y, and z are said to be a *prefix*, substring, and suffix of string w = xyz, respectively.

The length of a string w is denoted by |w|. The empty string is denoted by  $\varepsilon$ , that is,  $|\varepsilon| = 0$ . Let  $\Sigma^+ = \Sigma^* \setminus \{\varepsilon\}$ . The i-th character of a string w is denoted by w[i] for  $1 \le i \le |w|$ , and the substring of a string w that begins at position i and ends at position j is denoted by w[i..j] for  $1 \le i \le j \le |w|$ . For convenience, let  $w[i..j] = \varepsilon$  for j < i, and w[i..] = w[i..|w|] for  $1 \le i \le |w|$ .

An occurrence of a substring x of a string w is an interval [i..i + |x| - 1] such that w[i..i + |x| - 1] = x. For simplicity, we will sometimes call the beginning position i of x as an occurrence of x in w. Let  $\mathsf{Occ}_w(x)$  denote the set of the beginning positions of the occurrences of x in w. If x does not occur in w, then  $\mathsf{Occ}_w(x) = \emptyset$ .

If  $|\mathsf{Occ}_w(x)| \geq 2$ , then x is said to be a repeat of w. A repeat x of w is said to be a longest repeat (LR) of w if there are no repeats of w that are longer than x. We remark that there can exist more than one LR for w in general. A repeat y of w is said to be a maximal repeat of w if for any characters  $a, b \in \Sigma$ ,  $|\mathsf{Occ}_w(ay)| < |\mathsf{Occ}_w(y)|$  and  $|\mathsf{Occ}_w(yb)| < |\mathsf{Occ}_w(y)|$ . We also remark that any longest repeat of w is a maximal repeat of w.

Let  $I = \{i_1, \ldots, i_k\} \subseteq \mathsf{Occ}_w(x)$  be a (sub)set of occurrences of a repeat x in w such that  $k \geq 2$  and  $i_1 < \cdots < i_k$ . The occurrences in I are said to be overlapping if  $i_1 + |x| - 1 \geq i_k$ , and are said to be non-overlapping if  $i_j + |x| - 1 < i_{j+1}$  for all  $1 \leq j < k$ .

#### 2.2 Suffix trees

Assume that any string w terminates with a unique symbol \$ which does not occur elsewhere in w. The suffix tree of a string w, denoted  $\mathsf{STree}(w)$ , is a path-compressed trie such that each edge is labeled with a non-empty substring of a string of w, each internal node has at least two children, the labels of all out-going edges of each node begin with mutually distinct characters, and each suffix of w is spelled out by a path starting from the root and ending at a leaf. Because we have assumed that w terminates with a unique symbol \$, there is a one-to-one correspondence between the suffixes of w and the leaves of  $\mathsf{STree}(w)$ . The id of a leaf of  $\mathsf{STree}(w)$  is defined to be the beginning position of the suffix of w that it represents.

Each node of  $\mathsf{STree}(w)$  is specifically called as an explicit node, and in contrast a locus on an edge is called as an implicit node. For ease of explanation, we will sometimes identify each node of  $\mathsf{STree}(w)$  with the string obtained by concatenating the edge labels from the root to that node. In the sequel, the  $string\ depth$  of a node implies the length of the string that the node represents.

Each edge label x is represented by a pair (i,j) of positions in w such that w[i..j] = x, and in this way  $\mathsf{STree}(w)$  can be represented with O(n) space. Every explicit node v of  $\mathsf{STree}(w)$  except for the root node has an auxiliary reversed edge called the  $suffix\ link$ , denoted  $\mathsf{slink}(v)$ , such that  $\mathsf{slink}(v) = v'$  iff v' is a suffix of v and |v'| + 1 = |v|. Notice that if v is a node of  $\mathsf{STree}(w)$ , then such node v' always exists in  $\mathsf{STree}(w)$ .  $\mathsf{STree}(w)$  can be constructed in O(n) time and space if a given string w of length n is drawn from an integer alphabet of size  $n^{O(1)}$  [1], or in  $O(n\log\sigma)$  time and O(n) space if w is drawn from a general ordered alphabet and w contains  $\sigma$  distinct characters [11, 6, 10].

# 3 Text compression by LZ-style longest first substitution

Mauer et al. [5] proposed a text compression method which is a hybrid of the Lempel-Ziv 77 encoding (LZ) [12] and a grammar compression with longest first substitution (LFS) [7], which hereby is called *LZ-LFS*.

#### 3.1 **LZ-LFS**

Here we describe how LZ-LFS compresses a given string w.

Let x be an LR of w, and let  $\ell$  be the leftmost occurrence of x in w. Let  $\mathsf{LGOcc}_w(x)$  denote the set of non-overlapping occurrences of x in w that are selected in a left-greedy manner (i.e., greedily from left to right). Notice that  $\ell = \min(\mathsf{LGOcc}_w(x)) = \min(\mathsf{Occ}_w(x))$ . An occurrence i of w is said to be of

• Type 1 if i is the second leftmost occurrence of x (i.e.,  $i = \min(\mathsf{Occ}_w(x) \setminus \{\ell\})$ ) and the occurrences  $\ell$  and i overlap (i.e.,  $\ell + |x| - 1 \ge i$ ).

Let  $\ell'$  be the Type 1 occurrence of x in w if it exists, and let

$$e = \begin{cases} \ell' + |x| - 1 & \text{if } \ell' \text{ exists,} \\ \ell + |x| - 1 & \text{otherwise.} \end{cases}$$
 (1)

An occurrence i of x in w is said to be of

- Type 2 if i is the leftmost occurrence of x after e and there is no non-overlapping occurrence of x to the right of i (i.e.,  $\{i\} = \mathsf{LGOcc}_{w[e+1..]}(x)$ ).
- Type 3 if i is a left-greedily selected occurrence of x after e (i.e.,  $i \in \mathsf{LGOcc}_{w[e+1..]}(x)$ ) and there are at least two such occurrences of x (i.e.,  $|\mathsf{LGOcc}_{w[e+1..]}(x)| \geq 2$ ).
- Type 4 otherwise.

Note that Type 2 and Type 3 occurrences of x cannot simultaneously exist.

LZ-LFS is a recursive greedy text compression method which works as follows: Given an input string w, LZ-LFS first finds an LR x of w and picks up its Type 1 occurrence (if it exists), and either its Type 2 occurrence or its Type 3 occurrences. Each of these selected occurrences of x is replaced with a special symbol # not appearing in w, together with a pointer to the leftmost occurrence  $\ell$  of x which still remains in the modified string. The encoding of this pointer differs for each type of occurrences, see [5] for details. We remark that Type 4 occurrences are not selected for replacement and all the Type 4 occurrences but the leftmost occurrence of x disappear in the modified string. In the next step, LZ-LFS finds an LR of the modified string which does not include #, and performs the same procedure as long as there is a repeat in the modified string.

Let  $w_k$  denote the modified string in the kth step. Namely,  $w_0 = w$  and  $w_k$  is the string after all the selected occurrences of an LR of  $w_{k-1}$  have been replaced with #. LZ-LFS terminates when it encounters the smallest m such that  $w_m$  does not contain repeats of length at least two which consists only of characters from the original string w (i.e., repeats without #'s).

LZ-LFS computes a list Factors as follows: Initially, Factors is an empty list. For each occurrence i of LR x that has been replaced with #, a pair  $(\ell, |x|)$  of its leftmost occurrence  $\ell$  and the length |x| is added to Factors if it is of Type 2 or the first occurrence of Type 3. Otherwise (if it is of Type 1), then a pair  $(i - \ell, |x|)$  is added to Factors. These pairs are arranged in Factors in increasing order of the corresponding occurrences in the input string.

LZ-LFS also computes an array F as follows: Suppose we have computed  $w' = w_m$ . For each  $1 \le h \le |F|$ , if the h-th # from the left in w' replaced a Type 1 occurrence of an LR, then F[h] = 1. Similarly, if the h-th # from the left in w' replaced a Type 2 occurrence of an LR, then F[h] = 2. For Type 3 occurrences, F[h] = 2 + j if the h-th # from the left in w' replaced the j-th LR that that has Type 3 occurrences. This array F can be computed e.g., by using an auxiliary array A of length n, where each entry is initialized to null. For each occurrence i of each LR x that has been replaced with #, the type of the occurrence (Type 1, 2, or 3) is stored at A[i]. After the final string  $w' = w_m$  has been found, non-null values of A are extracted by a left-to-right scan, and are stored in F from left to right. A tuple (w', Factors, F) is the output of the compression phase of LZ-LFS.

To see how LZ-LFS compresses a given string, let us consider a concrete example with string

 $w = w_1 = abcabcaabcdabcacabc$ \$.

There are two LRs abca and cabc in w, and suppose that abca has been selected to replace.

Below, we highlight the occurrences of abca with underlines:

$$w_1 = \text{abcabcaabcd} \text{abca} \text{cabc}$$
.

The wavy-underlined occurrence of abca at position 4 is of Type 1 since it overlaps with the leftmost occurrence of abca which is doubly underlined. Then, pair (3,4) is added to *Factors*, where the first term 3 is the distance from the occurrence at position 4 to the leftmost occurrence at position 1, and the second term 4 is |abca|.

The singly underlined occurrence of abca at position 12 is of Type 2 since it does not overlap with the leftmost occurrence of abca, and there are no occurrences of abca to its right. Then, pair (1,4) is added to *Factors*, where 1 is the leftmost occurrence of abca and 4 = |abca|.

These Type 1 and Type 2 occurrences of abca are replaced with with #, and the resulting string is

$$w_2 = \underline{\mathtt{abc}}\#\mathtt{abcd}\#\mathtt{cabc}\$,$$

of which abc is an LR. Since neither the second occurrence nor the third one of abc overlaps with the leftmost occurrence of abc, both of these occurrences are of Type 3. Hence, pair (1,3) is added to *Factors*, where 1 is the leftmost occurrence of abc and 3 = |abc|. Finally, we obtain

$$w_3 = abc\#\#d\#c\#\$.$$

Since  $w_3$  has no repeats of length at least two which does not contain #'s, LZ-LFS terminates here. Together with this final string  $w' = w_3$ , LZ-LFS outputs  $Factors = \langle (3,4), (1,3), (1,4) \rangle$  and F = [1,3,2,3]. Recall that the pairs in Factors are arranged in increasing order of the corresponding occurrences in the input string w.

Mauer et al. [5] showed how to decompress (w', Factors, F) to get the original string w in O(n) time. On the other hand, Mauer et al.'s LZ-LFS compression algorithm for computing (w', Factors, F) from the input string w of length n uses  $O(n^2)$  time and O(n) space. Their algorithm is based on the suffix array and the LCP array of w [4].

In this paper, we propose a faster LZ-LFS compression algorithm which computes (w', Factors, F) in  $O(n \log n)$  time with O(n) space, which is based on suffix trees and Nakamura et al.'s algorithm [7] for a grammar compression with LFS.

### 3.2 Differences between LZ-LFS and grammar compression with LFS

Here, we briefly describe main differences between LZ-LFS and grammar compression with LFS. In the sequel, grammar compression with LFS will simply be called LFS.

The biggest difference is that while the output of LFS is a context free grammar that generates only the input string w, that of LZ-LFS is not a grammar. Namely, in LFS each selected occurrence of the LR is replaced with a new non-terminal symbol, but in LZ-LFS each selected occurrence of the LR is represented as a pointer to the left-most occurrence of the LR in the current string  $w_k$ . This also implies that in LZ-LFS the left-most occurrence of the LR can remain in the string  $w_{k+1}$  for the next (k+1)-th step. On the other hand, in LFS no occurrences of the LR are left in the string for the next step.

Because of Type 1 occurrences, a repeat which only has overlapping occurrences in the current string  $w_k$  can become an LR in LZ-LFS. On the contrary, since LFS is a grammar-

based compression, LFS always chooses a longest repeat which has non-overlapping occurrences.

The above differences also affect technical details of the algorithms. Nakamura et al.'s algorithm for LFS maintains an incomplete version of the sparse suffix tree [2] of the current string. On the other hand, our algorithm for LZ-LFS maintains the suffix tree of the current string  $w_k$  in each k-th step.

### 3.3 On parameters $\alpha$ and $\beta$

The algorithm of Mauer et al. [5] uses the suffix array and the LCP array [4] of the input string w, and finds an LR  $x_k$  for  $w_k$  at each k-th step using a maximal interval of the LCP array.

The suffix array SA for a string w of length n is a permutation of [1..n] such that SA[j] = i iff w[i..] is the lexicographically j-th suffix of w. The LCP array LCP for w is an array of length n such that LCP[1] = 0 and LCP[i] stores the length of the longest common prefix of w[SA[i-1]..] and w[SA[i]..] for  $2 \le i \le n$ .

For a positive integer p, an interval [i..j] of LCP array of w is called a p-interval if (1) LCP[i-1] < p, (2) LCP $[k] \ge p$  for all  $i \le k \le j$ , (3) LCP[k] = p for some  $i \le k \le j$ , and (4) LCP[j+1] < p or j=n. An interval [i..j] of LCP array of w is called a maximal interval if it is a p-interval for some  $p \ge 1$  and the longest common prefix of length p for all the corresponding suffixes  $w[\mathsf{SA}[i]..],\ldots,w[\mathsf{SA}[j]..]$  is a maximal repeat of w. In each step of Mauer et al.'s method, the algorithm picks up a maximal interval as a candidate for an LR to replace.

Let  $\operatorname{bit}(w')$ ,  $\operatorname{bit}(F)$ , and  $\operatorname{bit}(Factors)$  respectively denote the average number of bits to encode a single character from w', an element of F, and an element of Factors with a fixed encoding scheme. The original algorithm by Mauer et al. [5] uses two parameters  $\alpha$  and  $\beta$  such that  $\alpha = \frac{\operatorname{bit}(Factors)}{\operatorname{bit}(w')}$  and  $\beta = 1 + \frac{\operatorname{bit}(F)}{\operatorname{bit}(w')}$ . In each k-th step, their algorithm performs replacement of an LR  $x_k$  of length  $len_k$  only if the following conditions holds:

$$len_k \ge \frac{\alpha}{s} + \beta,$$
 (2)

where s denotes the number of Type 2 or Type 3 occurrences of the LR  $x_k$  in the current string  $w_k$ . However, since the values of  $\alpha$  and  $\beta$  cannot be precomputed, in their implementation of LZ-LFS, they use ad-hoc pre-determined values for  $\alpha$  and  $\beta$ . In particular, they set  $\alpha = 30$  and  $\beta = 80$  as default values in their experiments (see [5] for details).

However, we have found that there exist a series of strings for which Mauer et al.'s algorithm fails to recursively replace LRs for any pre-determined values for  $\alpha$  and  $\beta$ .

Consider a series of strings

$$w = aXab_0aXab_1 \cdots aXab_s\$,$$

where  $s \geq 1$ ,  $a, b_1, \ldots, b_s \in \Sigma$ ,  $a \neq b_i$  for any  $0 \leq i \leq s$ ,  $b_i \neq b_j$  for any  $0 \leq i \neq j \leq s$ , and  $X \in (\Sigma \setminus \{a, b_0, \ldots, b_s, \$\})^+$ . This string  $w = w_1$  has a unique LR aXa. Hence we have  $len_1 = r + 2$ , where r = |X|. Since there are s > 1 non-overlapping occurrences of aXa which do not overlap with the left most occurrence of aXa in w, those occurrences are of Type 3. For this LR aXa to be replaced with  $\#_1$ , Equation (2) or alternatively  $r \geq \frac{\alpha}{s} + \beta - 2$  needs to hold. Now let us choose  $1 \leq |X| = r < \beta - 1$  and  $s \geq \alpha$ . Then, since

 $\frac{\alpha}{s} \leq 1$ , Equation (2) never holds for such r. Hence, the original algorithm of Mauer et al. does not replace aXa and tries to find a next LR (which can be shorter than aXa). In this case, the second longest repeats are aX and Xa of length r+1 each. However, since neither is aX nor Xa a maximal repeat of w, it is not represented by a maximal interval of the LCP array. Hence, neither is aX nor Xa selected for replacement. Moreover, note that even X is not a maximal repeat of w, and that there are no repeats of length at least two consisting only of a and/or  $b_i$  ( $0 \leq i \leq s$ ). Therefore, Mauer et al.'s algorithm terminates at this point and does not compress this string  $w = aXab_0aXab_1 \cdots aXab_s$ \$ at all, even though it is highly repetitive and contains quite long repeats (e.g., for Mauer et al.'s default value  $\beta = 80$ , X can be as long as 78).

We also remark that one can easily construct instances where more candidates of LRs have to be skipped, by adding other strings in a similar way to X into the string, e.g.,  $aXab_0aXab_1 \cdots aXab_saYac_0aYac_1 \cdots aYac_s$ \$, and so on.

Given the above observation, in our algorithm that follows, we will omit the condition of Equation 2, and will replace Type 1, 2, 3 occurrences of *any* selected LR.

# 4 $O(n \log n)$ -time algorithm for LZ-LFS

In this section, we show the following result:

**Theorem 1.** Given a string w of length n, our algorithm for LZ-LFS works in  $O(n \log n)$  time with O(n) space.

We begin with describing a sketch of our LZ-LFS algorithm. Let w be the input string of length n and let  $w_1 = w$ . As a preprocessing, we construct  $\mathsf{STree}(w_1)$  in  $O(n \log \sigma)$  time and O(n) space [11, 6, 10], where  $\sigma \leq n$  is the number of distinct characters that occur in w

In the first step of the algorithm, we find an LR  $x_1$  of  $w_1$  with the aid of  $\mathsf{STree}(w_1)$ . Let  $w_k$  denote the string in the k-th step of the algorithm. For a technical reason, when computing  $w_{k+1}$  from  $w_k$ , we use a special symbol  $\#_k$  that does not occur in  $w_k$ , and replace the selected occurrences of an LR  $x_k$  in  $w_k$  with  $\#_k$ . The reason will become clear later.

For each k-th step, we denote by  $len_k$  the length of an LR of  $w_{k-1}$ , namely,  $len_k = |x_k|$ . At the end of each k-th step, we update our tree so that it becomes identical to  $\mathsf{STree}(w_{k+1})$ , so that we can find an LR  $x_{k+1}$  for the next (k+1)-th step.

# 4.1 How to find an LR $x_k$ using $STree(w_k)$

Suppose that we maintain  $\mathsf{STree}(w_k)$  in each k-th step. The two following lemmas are keys to our algorithm. There, each  $\#_k$  used at each k-th step is regarded as a single character of length one, rather than a representation of the LR of length  $len_k \geq 2$  that was replaced by  $\#_k$ .

**Lemma 1.** For each k-th step, let v be any internal explicit node of  $\mathsf{STree}(w_k)$  of string depth at least two. Then, the string represented by v does not contain  $\#_j$  with any  $1 \leq j < k$ .

*Proof.* Assume on the contrary that the string represented by v contains  $\#_j$  for some  $1 \leq j < k$ . Since v is an internal explicit node of  $\mathsf{STree}(w_k)$ , v occurs at least twice in  $w_k$ . Since  $|v| \geq 2$ , we have that  $len_k \geq |v| > len_j$ . However, this contradicts the longest first strategy such that  $len_j \geq len_k$  must hold.

**Lemma 2.** For each k-th step, any LR of  $w_k$  is represented by an internal node of  $\mathsf{STree}(w_k)$ .

*Proof.* Suppose on the contrary that an LR x of  $w_k$  is represented by an implicit node of  $\mathsf{STree}(w_k)$ , and let (u,v) be the edge on which x is represented. Note that |v| > |x|. Since x is an LR, x must occur at least twice in  $w_k$  and hence v cannot be a leaf of  $\mathsf{STree}(w_k)$ . This implies that v is an internal branching node and hence v occurs at least twice in  $w_k$ .

Based on Lemmas 1 and 2, we can find an LR at each step as follows. In each k-th step of our algorithm, we maintain an array  $B_k$  of length n such that  $B_k[l]$  stores a list of all explicit internal nodes of string depth l that exist in  $\mathsf{STree}(w_k)$ . Hence,  $B_k[len_k]$  will be the leftmost entry of  $B_k$  that stores a non-empty list of existing nodes. We do not store nodes of string depth one. Any node of string depth one represents either a single character from the original string w or  $\#_j$  for some  $1 \leq j < k$  which will never be replaced in the following steps. Therefore,  $B_k[1]$  is always empty at every k-th step.

The initial array  $B_1$  can easily be computed in O(n) time by a standard traversal on  $\mathsf{STree}(w_1) = \mathsf{STree}(w)$ . We can also compute in O(n) time the length  $len_1$  of an LR for  $B_1$  in a naïve manner. We then pick up the first element in the list stored at  $B_1[len_1]$  as an LR  $x_1$  of  $w_1$  to be replaced with  $\#_1$ . After the replacement, we remove  $x_1$  from the list, and proceed to the next step. In the next subsection, we will show how to efficiently update  $B_k$  to  $B_{k+1}$ .

The algorithm terminates when the string contains no repeats of length at least two. Let  $w_m$  denote this string, namely, the algorithm terminates at the m-th step. In this last m-th step,  $\mathsf{STree}(w_m)$  consists only of the root, the leaves, and possibly internal explicit nodes of string depth one. See also an example in Appendix.

In the next subsection, we will show how to efficiently update  $\mathsf{STree}(w_k)$  to  $\mathsf{STree}(w_{k+1})$  and  $B_k$  to  $B_{k+1}$  in a total of O(n) time for all  $k=1,\ldots,m-1$ . We also remark that m cannot exceed n/2 since at least two positions are taken by the replacement of an LR at each step.

Now, let us focus on how our algorithm works at each k-th step. The next lemma shows how we can find the occurrences of an LR of each step efficiently.

**Lemma 3.** Given a node of  $STree(w_k)$  which represents an LR  $x_k$  of  $w_k$  at each k-th step, we can compute Type 1, 2, 3 occurrences of  $x_k$  in  $w_k$  in a total of  $O(n \log n)$  time and O(n) space for all steps.

*Proof.* It follows from Lemma 2 that all children of the node for  $x_k$  are leaves in  $\mathsf{STree}(w_k)$ . We sort all the leaves in increasing order of their id's (i.e., the beginning positions of the corresponding suffixes). If  $d_k$  is the number of the above-mentioned leaves, then this can be done in  $O(d_k \log d_k)$  time and  $O(d_k)$  space by a standard sorting algorithm. It is clear that we can compute Type 1, 2, and/or 3 occurrences of  $x_k$  in  $w_k$  from this sorted list, in  $O(d_k)$  time.

Each occurrence i of  $x_k$  but the leftmost one either (a) is replaced with  $\#_k$ , or (b) overlaps with another occurrence of  $x_k$  that is replaced with  $\#_k$ . In case (a), it is guaranteed that there will be no LRs that begin at position i in the following steps, since LZ-LFS chooses repeats in a longest first manner. In case (b), there is another occurrence j of  $x_k$  that is replaced with  $\#_k$  and  $i \in [j+1..j+len_k-1]$ . Since these positions in this range  $[j+1..j+len_k-1]$  are already taken by the replacement of  $x_k$  with  $\#_k$ , there will be no LRs that begin at position i in the following steps. One delicacy is the leftmost occurrence  $\ell$  of  $x_k$ , since the corresponding interval  $[\ell..\ell+len_k-1]$  can contain up to  $len_k$  occurrences of  $x_k$ , and these positions may retain the original characters in the string  $w_{k+1}$  for the next (k+1)-th step. However, since at least one occurrence of  $x_k$  is always replaced, the cost of sorting the leaves whose id's are in range  $[\ell..\ell+len_k-1]$  can be charged to an occurrence of  $x_k$  that is replaced with  $\#_k$ .

Overall, the time cost to sort all  $d_k$  children of  $x_k$  can be charged to the intervals of the occurrences of  $x_k$  in  $w_k$  that are replaced with  $\#_k$ 's. Therefore, the total time cost for sorting the corresponding leaves in all m steps is  $O(\sum_{k=1}^m (d_k \log d_k)) = O(n \log n)$ , where the equality comes from the fact that  $\sum_{k=1}^m d_k = O(n)$  and  $d_k \leq n$  for each k.

The space complexity is clearly O(n).

### **4.2** How to update $STree(w_k)$ to $STree(w_{k+1})$

In this subsection, we show how to update  $STree(w_k)$  to  $STree(w_{k+1})$ .

Let i be any occurrence (Type 1, 2, or 3) of an LR  $x_k$  in  $w_k$  which will be replaced with  $\#_k$  in the k-th step. Since  $|x_k| = len_k \ge 2$ , the replacement with  $\#_k$  will always shrink the string length. However, it is too costly to relabel the integer pairs for the suffix tree edge labels with the positions in the shrunken string. To avoid this, we suppose that each selected occurrence of  $x_k$  is replaced with  $\#_k \bullet^{len_k-1}$ , where  $\bullet$  is a special symbol that does not occur in the original string w. Namely,  $\#_k$  is now at position i and positions  $i+1,\ldots,i+len_k-1$  are padded with  $\bullet$ 's. This ensures that the length of  $w_k$  remains n for each k-th step, and makes it easy for us to design our LZ-LFS algorithm.

If an occurrence of  $x_k$  at position i is replaced with  $\#_k$ , then the positions in range  $[i+1..i+len_k-1]$  are taken away from the string. This range  $[i+1..i+len_k-1]$  is therefore not considered in the following steps, and is called a *dead zone*. Also, since any LRs in the following steps are of length at most  $len_k$ , it suffices for us only to take care of the substrings in range  $[i-len_k,..i]$ . This range is called as an *affected zone*. See Figure 1 for illustration of a dead zone and affected zone.

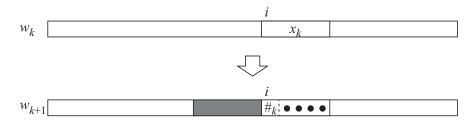


Figure 1: An occurrence of LR  $x_k$  at position i in the current string  $w_k$  is replaced with  $\#_k$ . In the next string  $w_{k+1}$ , the range padded with  $\bullet$ 's is the dead zone and the gray range is the affected zone for this occurrence of  $x_k$  at position i.

In our suffix tree update algorithm, we will remove the leaves for the suffixes that begin in the dead zones, and modify the leaves for the suffixes that begin in the affected zones.

Let  $q_k$  denote the number of selected occurrences (Type 1, 2, or 3) of  $x_k$  in  $w_k$  to be replaced with  $\#_k$ . We will replace the selected occurrences of  $x_k$  from left to right. For each  $1 \le h \le q_k$ , let  $i_h$  denote the h-th selected occurrence of  $x_k$  from the left, and let  $w_k^h$  denote the string where the h occurrences  $i_1, \ldots, i_h$  of  $x_k$  from the left are already replaced with  $\#_k$ 's. Namely,  $w_k^0 = w_k$  and  $w_k^{q_k} = w_{k+1}$ .

Suppose that we have processed the h-1 occurrences of  $x_k$  from the left, and we are to process the h-th occurrence  $i_h$  of  $x_k$ . Namely, we have maintained  $\mathsf{STree}(w_k^{h-1})$  and we are to update it to  $\mathsf{STree}(w_k^h)$ .

#### 4.2.1 How to process the dead zones.

First, we consider how to deal with the dead zone  $[i_h + 1...i_h + len_k - 1]$  for this occurrence  $i_h$  of  $x_k$  in  $w_k^{h-1}$ . Since the positions in the dead zone will not exist in the modified string, and since no substrings beginning in this dead zone can be an LR in the following steps, we remove the leaves for the suffixes that begin at the positions in the dead zone  $[i_h + 1...i_h + len_k - 1]$ . In case  $i_h + len_k - 1 > n$ , which can happen only when  $h = q_k$ , then the dead zone for this occurrence is  $[i_h + 1...n]$ . In any case, we can easily remove those leaves in linear time in the number of the removed leaves.

### 4.2.2 How to process the affected zones.

Next, we consider how to deal with the affected zone  $[i_h - len_k..i_h]$  for this occurrence  $i_h$  of LR  $x_k$  in  $w_k^{h-1}$ . Let  $y = w_k^{h-1}[i_h - len_k..i_h - 1]$ , namely, y is the left context of length  $len_k$  from the occurrence of  $x_k$  at position  $i_h$ . Let y' be the longest non-empty suffix of y such that  $x_k$  down the locus of y' spans more than one edge in the tree. If such a node does not exist, then let  $y' = \varepsilon$ . For each suffix of y that is longer than y',  $x_k$  down its locus is represented on a single edge. Hence, it is "automatically" be replaced with  $\#_k$  by replacing the occurrence of  $x_k$  at position  $i_h$  in the current string  $w_k^{h-1}$  with  $\#_k \bullet^{len_k-1}$ . Therefore, no explicit maintenance on the tree topology is needed for these suffixes of y.

Now we consider the suffixes  $y_j = y[j..len_k - 1]$  of y that are not longer than y', where  $j = len_k - |y'| + 1, \ldots, len_k - 1$ . Now  $x_k$  down the locus of each  $y_j$  spans more than one edge, and it will have to be replaced with a (single) special symbol  $\#_k$ . This introduces some changes in the tree topology. We note that the locus of  $y_j x_k$  in the suffix tree before the update is on the edge that leads to the leaf with id  $i_k - |y_j|$ , since otherwise  $y_j x_k$  must occur twice in the string, which contradicts our longest first strategy. Thus, we re-direct the edge that leads to the leaf with id  $i_k - |y_j|$  from its original parent to the node that represents  $y_j$  (if it is an implicit node, then we create a new explicit node there). See Figure 2 for illustration. This event can also be found at the first step of our concrete example shown in Appendix.

The remaining problem is how to find the loci for the suffixes of y in the tree. We find them in decreasing order of their length. For the first suffix  $y[1..len_k] = y$ , we find the locus of y by simply traversing y from the root of the suffix tree. There are two cases to consider:

(A) If this locus for  $y_1 = y$  is an explicit node in  $STree(w_k^{h-1})$ , then by the property of

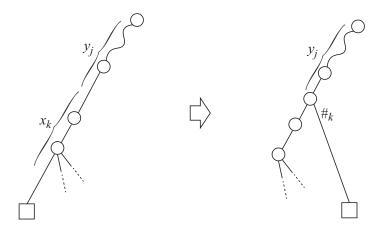


Figure 2: Illustration for a leaf edge redirection, where the circles represent internal explicit nodes and the square represents the leaf with id  $i_h - |y_j|$ . Since  $x_k$  down the locus of  $y_j$  spans more than one edge, the leaf edge is redirected from its original parent to  $y_j$ . This figure shows the case where a new internal node for  $y_j$  is created.

the suffix tree, all suffixes of y are also represented by explicit nodes. Hence, we can find the loci for all the suffixes using a chain of suffix links from node y down to the root.

(B) If this locus for  $y_1 = y$  is an implicit node in  $\mathsf{STree}(w_k^{h-1})$ , then we use the suffix link of the parent  $u_1$  of  $y_1$ . Let  $u_2' = \mathsf{slink}(u_1)$ . We go downward from  $u_2'$  until finding the deepest node  $u_2$  whose string depth is not greater than  $|y_2| = len_k - 1$ . If the string depth  $u_2$  equals  $|y_2|$  (i.e.  $|u_2| = |y_2|$ ), then the locus of  $y_2$  is on an explicit node. Hence, we can continue with  $y_3$  as in Case (A) above. Otherwise (if  $|u_2| < |y_2|$ ), then the locus of  $y_2$  is on an out-going edge of  $u_2$ . We then continue with  $y_3$  in the same way as for  $y_2$ .

Suppose we have processed all the  $q_k$  selected occurrences of  $x_k$  in  $w_k$ . The next lemma guarantees that re-direction of the leaf edges do not break the property of the suffix tree.

**Lemma 4.** Let v be any non-root internal explicit node of the tree obtained by updating  $\mathsf{STree}(w_k^{h-1})$  as above. Then, the labels of the out-going edges of v begin with mutually distinct characters.

*Proof.* Notice that in each k-th step, the label of any re-directed edge begins with  $\#_k$ . Since  $\#_k \neq \#_j$  for any  $1 \leq j < k$  and  $\#_k$  does not occur in  $w_k$ , it suffices for us to show that there is at most one out-going edge of v whose label begins with  $\#_k$ .

If there are two out-going edges of v whose labels begin with  $\#_k$ , then there are at least two leaves whose path label begin with  $v\#_k$ . Thus  $v\#_k$  occurs in  $w_k$  at least twice. Since v is not a root,  $|v| \ge 1$ . If  $x_k$  is the LR that was replaced by  $\#_k$ , then  $|vx_k| > |x_k| = len_k$ , which contradicts that  $x_k$  was an LR at the k-th step.

Thus, the labels of out-going edge of any node v begin with mutually distinct characters.

The root of the resulting tree has a new child which represents  $\#_k$ , and the children of this new node are the leaves that correspond to the occurrences of the LR that have been replaced by  $\#_k$ .

Notice that the affected zone  $[i_h - len_k..i_h - 1]$  for the occurrence  $i_h$  may overlap with the dead zone  $[i_{h-1} + 1..i_{h-1} + len_k - 1]$  for the previous occurrence  $i_{h-1}$ . In this case, the affected zone for  $i_h$  is trimmed to  $[i_{h-1} + len_k..i_h - 1]$  and we perform the same procedure as above for this trimmed affected zone.

**Lemma 5.** Our algorithm updates  $STree(w_k)$  to  $STree(w_{k+1})$  for every k-th step in a total of  $O(n \log \sigma)$  time with O(n) space.

*Proof.* First, let us confirm the correctness of our algorithm. It follows from Lemma 2 that in each k-th step the new internal explicit nodes that are created in this step can have string depth at most  $len_k$ . Therefore, in terms of updating  $\mathsf{STree}(w_k)$  to  $\mathsf{STree}(w_{k+1})$ , it suffices for us to consider only the affected zone for each occurrence of LR  $x_k$ . Lemma 4 guarantees that the label of the out-going edges of the same node begin with mutually distinct characters. It is clear that the leaves for the suffixes which begin in the dead zones have to be removed, and only those leaves are removed. Thus, our algorithm correctly updates  $\mathsf{STree}(w_k)$  to  $\mathsf{STree}(w_{k+1})$ .

Second, let us analyze the time complexity of our algorithm. For each occurrence  $i_h$  of  $x_k$ , finding the locus for the first suffix  $y = w_k^{h-1}[i_h - len_k..i_h - 1]$  takes  $O(len_k\log\sigma)$  time. Then, the worst case scenario is that Case (B) happens for all  $len_k$  suffixes of y. For each shorter suffix  $y[i..len_k]$  with  $i = 2, ..., len_k$ , the above algorithm traverses at most  $|u_j| - |u_j'| = |u_j| - |\text{slink}(u_{j-1})| = |u_j| - |u_{j-1}| + 1$  edges. Hence, for all the shorter suffixes of y, the number of edges traversed is bounded by  $\sum_{j=2}^{len_k} (|u_j| - |u_{j-1}| + 1) = |u_{len_k}| - |u_1| + len_k - 1 < 2len_k$ . Hence, finding the locus for the shorter suffixes of y also takes  $O(len_k\log\sigma)$  time. The  $len_k$  term in the  $O(len_k\log\sigma)$  complexity can be charged to each selected occurrence of LR  $x_k$ , which is replaced with  $\#_k \bullet^{len_k-1}$ . Therefore, the total time cost to update the suffix tree for all steps is  $O(n\log\sigma)$ . The space usage is clearly O(n).

### **4.3** How to update $B_k$ to $B_{k+1}$

Suppose we have  $B_k$  in the k-th step, and we would like to update it to  $B_{k+1}$  for the next (k+1)-th step. Let u be an internal branching node of  $\mathsf{STree}(w_{k-1})$  that is to be removed in  $\mathsf{STree}(w_k)$ . This can happen when u has only two children, one of which is a leaf to be removed from the current suffix tree. We then remove u from the list stored in  $B_{k-1}[|u|]$ , and connect its left and right neighbors in the list.

When we replace an LR  $x_k$  of  $w_k$  with  $\#_k \bullet^{len_k-1}$ , an implicit node v of  $\mathsf{STree}(w_k)$  may become branching due to the new symbol  $\#_k$  and hence a new explicit internal node for v needs to be created to the suffix tree. In this case, we add this new node for v at the end of the list stored in  $B_k[|v|]$ . After these procedures are performed for all such nodes, we obtain  $B_{k+1}$  for the next (k+1)-th step.

**Lemma 6.** At every k-th step, we can update  $B_k$  and maintain len<sub>k</sub> in a total of O(n) time and space.

Proof. Initially, at most n-1 internal nodes are stored in  $B_1$ . Also, the total number of newly created nodes is bounded by the total size of the affected zones for the replaced occurrences of the LRs in all the steps, which can be charged to the positions that are taken by replacement of LRs for all the steps. As was shown in the previous subsection, once a position in the original string is taken by replacement of an LR, then this position will never be considered in the following steps. Thus, the total number of newly created nodes is bounded by n. Clearly, computing the initial array  $B_1$  from  $\mathsf{STree}(w_1)$  takes O(n) time, and deletion and insertion of a node on a list stored at an entry of  $B_k$  takes O(1) time each (we use doubly linked lists here).

It follows from Lemma 2 and our suffix tree update algorithm that at each k-th step any newly created node has string depth at most  $len_k$ , and  $len_k$  is monotonically non-increasing as k grows. Hence, we can easily keep track of  $len_k$  for all steps in a total of O(n) time.

The space usage is clearly O(n).

After computing  $w_m$  for the final m-th step, we replace every  $\#_k$  in  $w_m$  with # for every k, and obtain the final string w' for LZ-LFS.

Summing up all the discussions above, we have proved our main result in Theorem 1. In Appendix, we show a concrete example on how our suffix-tree based LZ-LFS algorithm works.

# 5 O(n)-time algorithm for simplified LZ-LFS

In this section, we show that a simplified version of LZ-LFS can be computed in O(n) time and space, by a slight modification to our  $O(n \log n)$ -time LZ-LFS algorithm from Section 4.

By a "simplified version" of LZ-LFS, we mean a variant of LZ-LFS where Type 3 nonoverlapping occurrences of an LR of each step can be selected arbitrarily (namely, not necessarily in a left-greedy manner). More formally, in our simplified version of LZ-LFS, an occurrence i of x in w is said to be of Type 1/2 if the corresponding condition as in Section 3 holds, and

• Type 3 if i is an occurrence of x after e which is not of Type 2,

where e is as defined in Equation (1).

Notice that there can be multiple choices for non-overlapping Type 3 occurrences of LR  $x_k$  in  $w_k$  at each k-th step. Our algorithm takes a maximal set of non-overlapping Type 3 occurrences of  $x_k$  in  $w_k$  at each step, so that no Type 3 occurrences remain in the string. We remark that it is easy to compute a maximal set of size at least  $\max\{\lceil|\mathsf{LGOcc}_{w_k[e+1..]}(x_k)|/2\rceil, 2\}$ , namely, this strategy allows us to select at least half the number of left-greedily selected Type 3 occurrences. Since this does not require to sort the occurrences of  $x_k$ , we can perform all the steps in a total of O(n) time, as follows:

**Theorem 2.** Given a string w of length n over an integer alphabet of size  $n^{O(1)}$ , our algorithm for a simplified version of LZ-LFS works in O(n) time and space.

*Proof.* As a preprocessing, we build STree(w) in O(n) time and space [1].

We use essentially the same approach as in the previous section. Namely, we maintain the suffix tree for each step of our algorithm, and find Type 1, 2, and/or 3 occurrences of a selected LR using the suffix tree that we maintain.

Suppose that we are given a node v that represents an LR  $x_k$  in  $w_k$  at the k-th step. Since all children of v are leaves, we can easily compute the Type 1 occurrence of  $x_k$  (if it exists) by a simple scan over the children's leaf id's. After this, by another simple scan, we can also compute the Type 2 occurrence of  $x_k$  (if it exists). Then, we exclude the Type 1 and Type 2 occurrences, and any occurrences that overlap with the Type 1 and/or Type 2 occurrences, by removing the corresponding leaves which are children of v. We then select a maximal set of non-overlapping Type 3 occurrences of  $x_k$  by picking up a child of v in an arbitrary order, and choosing it if it does not overlap with any already-selected occurrences.

Let  $d_k$  be the number of children of v. As in the standard LZ-LFS, each position of the original string can be involved in at most one event of the replacement of an LR. Hence, each step of the above algorithm takes  $O(d_k)$  time, and thus the total time complexity for all the steps of this algorithm is  $O(\sum_{k=1}^m d_k) = O(n)$ , where m is the final step.

The space complexity is clearly O(n).

### 6 Conclusions and further work

LZ-LFS [5] is a new text compression method that has both features of Lempel-Ziv 77 [12] and grammar compression with longest first substitution [7].

In this paper, we proposed a suffix-tree based algorithm for LZ-LFS that runs in  $O(n \log n)$  time and O(n) space, where n denotes the length of the input string to compress. This improves on Mauer et al.'s suffix-array based algorithm that requires  $O(n^2)$  time and O(n) space. We also showed that a simplified version of LZ-LFS, where Type 3 occurrences may not be selected in a left-greedy manner, can be computed in O(n) time and space with slight modifications to our LZ-LFS algorithm.

There are interesting open questions with LZ-LFS, including:

- 1. Does there exist a linear O(n)-time algorithm for (non-simplified) LZ-LFS? The difficulty here is to select Type 3 occurrences of each selected LR in a left-greedy manner. We remark that Nakamura et al.'s linear O(n)-time algorithm [7] for grammar compression with LFS does not always replace the left-greedy occurrences of each selected LR, either. Or, do there exist  $\Omega(n \log n)$  lower bounds, probably by a reduction from sorting?
- 2. Does there exist a suffix-array based algorithm for LZ-LFS which works in time faster than  $O(n^2)$ ? This kind of algorithm could be of practical significance.

### References

- [1] M. Farach-Colton, P. Ferragina, and S. Muthukrishnan. On the sorting-complexity of suffix tree construction. *J. ACM*, 47(6):987–1011, 2000.
- [2] J. Kärkkäinen and E. Ukkonen. Sparse suffix trees. In *Proc. COCOON 1996*, pages 219–230, 1996.

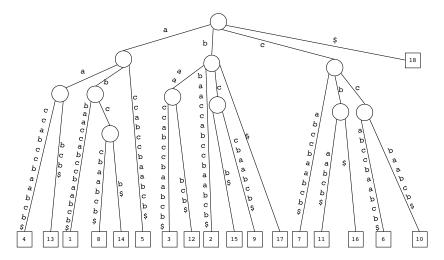
- [3] N. J. Larsson and A. Moffat. Offline dictionary-based compression. In *DCC 1999*, pages 296–305, 1999.
- [4] U. Manber and G. Myers. Suffix arrays: A new method for on-line string searches. SIAM J. Computing, 22(5):935–948, 1993.
- [5] M. Mauer, T. Beller, and E. Ohlebusch. A Lempel-Ziv-style compression method for repetitive texts. In *Proc. PSC 2017*, pages 96–107, 2017.
- [6] E. M. McCreight. A space-economical suffix tree construction algorithm. *J. ACM*, 23(2):262–272, 1976.
- [7] R. Nakamura, S. Inenaga, H. Bannai, T. Funamoto, M. Takeda, and A. Shinohara. Linear-time off-line text compression by longest-first substitution. *Algorithms*, 2(4):1429–1448, 2009.
- [8] J. Storer. NP-completeness results concerning data compression. Technical Report 234, Department of Electrical Engineering and Computer Science, Princeton University, 1977.
- [9] J. Storer and T. Szymanski. Data compression via textual substitution. *J. ACM*, 29(4):928–951, 1982.
- [10] E. Ukkonen. On-line construction of suffix trees. Algorithmica, 14(3):249–260, 1995.
- [11] P. Weiner. Linear pattern-matching algorithms. In *Proc. of 14th IEEE Ann. Symp. on Switching and Automata Theory*, pages 1–11, 1973.
- [12] J. Ziv and A. Lempel. A universal algorithm for sequential data compression. *IEEE Transactions on Information Theory*, IT-23(3):337–343, 1977.

# A Appendix: Example

Here we show a concrete example on how our suffix-tree based LZ-LFS algorithm works. Consider input string

$$w=w_1={\tt abbaaccabccbaabcb\$}.$$

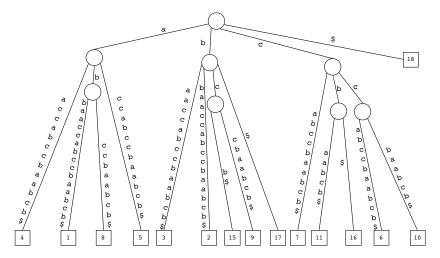
We preprocess  $w_1$  and build  $STree(w_1)$ , which is shown below.



Now we go on to the first step. String  $w_1$  has a unique LR baa, which occurs at positions 3 and 12. The occurrence of baa at position 12 is replaced, and the resulting string will be

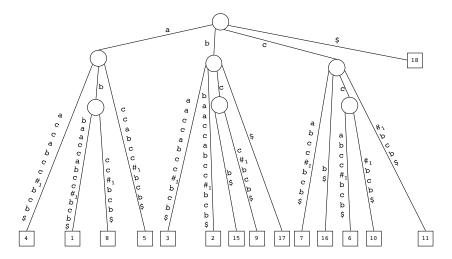
$$w_2 = abbaaccabcc\#_1 \bullet \bullet bcb\$.$$

To update the suffix tree, we remove the leaves with id 13 and 14 which are in the dead zone [13..14]. For simplicity, we omit any child of the root which represents  $\#_k$  for each k-th step. The current tree is shown below.



Now we take care of the affected zone [9..11] whose corresponding substring is bcc. We first find the locus of bcc by traversing the tree from the root. Since baa down the locus of bcc is on an edge, no explicit maintainance is needed. We then move to the locus of cc

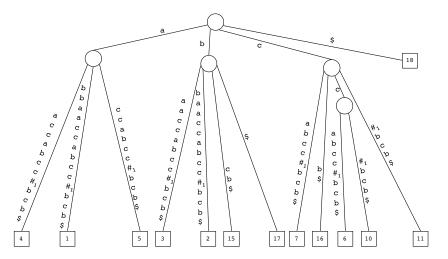
by first moving to node c using the suffix link of node bc, and reading the second c from there. Again, baa is on an edge, and hence no explicit maintainance is needed. We then move to the locus of c by using the suffix link of cc. This time, baa spans more than one edge. Hence, the leaf with id 11 is redirected from its current parent cb to its new parent c. The resulting tree  $\mathsf{STree}(w_2)$  is the following.



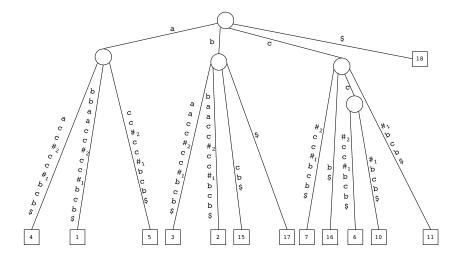
Now we go on to the second step. String  $w_2$  has two LRs ab and cc, and let us choose ab for this second step. This LR ab occurs at positions 1 and 8, and ab occurring at position 8 is replaced. The resulting string will be

$$w_3 = \text{abbaacc} \#_2 \bullet \text{cc} \#_1 \bullet \bullet \text{bcb}$$
\$.

To update the suffix tree, we first remove the leaf for the dead zone [9..9], and the resulting tree is the following.



Now we take care of the affected zone [6..7] whose corresponding substring is cc, and we obtain  $\mathsf{STree}(w_3)$  shown below.

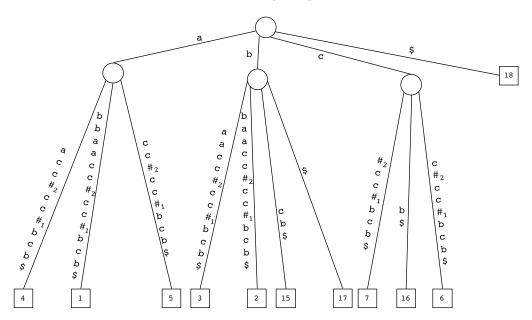


Here, we remark that nodes cc and c have two out-going edges which begin with  $\#_1$  and  $\#_2$ . This is the reason why we use a distinct special symbol  $\#_k$  for each k-th step.

Now we go on to the third step. String  $w_3$  has a unique LR cc, which occurs at positions 6 and 10. The resulting string will be

$$w_4 = \text{abbaacc} \#_2 \bullet \#_3 \bullet \#_1 \bullet \bullet \text{bcb}$$
\$.

After removing the leaf for the dead zone [11.11], we obtain the tree shown below.



Here we have a trimmed affected zone which is empty, and hence the above tree is  $\mathsf{STree}(w_4)$ .

The current string  $w_4$  contains no repeats of length at least two consisting only of original characters. This can also be confirmed from  $\mathsf{STree}(w_4)$  where all the internal nodes are of string depth 1. Hence, the algorithm terminates.