The role of electron orbital angular momentum in the Aharonov-Bohm effect revisited

Masashi Wakamatsu^{a,b,*}, Yoshio Kitadono^a, Liping Zou^a, Pengming Zhang^a

^aInstitute of Modern Physics, Chinese Academy of Sciences, Lanzhou, People's Republic of China, 730000 ^bKEK Theory Center, Institute of Particle and Nuclear Studies, High Energy Accelerator Research Organization (KEK), 1-1, Oho, Tsukuba, Ibaraki 305-0801, Japan

Abstract

This is a brief review on the theoretical interpretation of the Aharonov-Bohm effect, which also contains our new insight into the problem. A particular emphasis is put on the unique role of electron orbital angular momentum, especially viewed from the novel concept of the physical component of the gauge field, which has been extensively discussed in the context of the nucleon spin decomposition problem as well as the photon angular momentum decomposition problem. Practically, we concentrate on the frequently discussed idealized setting of the Aharonov-Bohm effect, i.e. the interference phenomenon of the electron beam passing around the infinitely-long solenoid. One of the most puzzling observations in this Aharonov-Bohm solenoid effect is that the pure-gauge potential outside the solenoid appears to carry non-zero orbital angular momentum. Through the process of tracing its dynamical origin, we try to answer several fundamental questions of the Aharonov-Bohm effect, which includes the question about the reality of the electromagnetic potential, the gauge-invariance issue, and the non-locality interpretation, etc.

Keywords: Aharonov-Bohm effect, gauge invariance, pure-gauge potential, electron orbital angular momentum, potential angular momentum, local force interpretation 03.65.-w, 11.15.-q, 42.50.Tx, 03.65.Vf

1. Introduction

Now, there is no doubt about the existence of the Aharonov-Bohm effect (AB-effect) [1], also called the Ehrenberg-Siday-Aharonov-Bohm effect [2], especially after Tonomura et al.'s experiments with use of a toroidal magnet field confined by a superconductor was performed [3],[4]. Concerning the theoretical interpretation of the observed AB-phase, however, the most commonly discussed case is the interference phenomenon of the electron beam passing around an infinitely-long solenoid, sometimes called the Aharonov-Bohm solenoid effect. Although this

Preprint submitted to Elsevier

February 19, 2024

^{*}corresponding author

Email address: wakamatu@post.kek.jp (Masashi Wakamatsu)

setting of the problem is believed to contain the essence of the AB-effect, an extreme idealization sometimes causes controversies and it appears to be a reason why many seemingly-conflicting interpretations of the AB-effect coexist. (Earlier reviews of the AB-effect can, for instance, be found in [5], [6], [7].)

Let us start with basic theoretical questions about the AB-effect as :

- Is it a purely quantum-mechanical effect with no classical analogue ?
- Does it show the reality of electromagnetic potentials ? Namely, are they no longer mathematical tools with more fundamental significance than the electromagnetic fields ?

The answer to the first question is generally believed to be "Yes", although there are some attempts to explain the AB-effect by the action of the classical force [8],[9]. The 2nd question is not so easy to answer, and debate is still continuing. In fact, a delicate point of the AB-effect is well known. The AB-phase is related to the closed circular integral of the vector potential outside the solenoid not to the vector potential itself. Then, although the AB-effect certainly comes from the non-zero vector potential in the magnetic field free region, the closed circular integral of the vector potential and consequently the observable AB-phase depends only on the net magnetic flux inside the solenoid. (This fact is believed to be important for gauge-invariance of the AB-effect.) This means that one can explain the AB-effect with use of the electromagnetic field only, but the effect depends on the field values in a region from which the test particle is excluded. On the other hand, if one genuinely accepts to use the electromagnetic potential, one can say that the AB-effect depends only on the potential in the region where the electron is allowed to move. One must therefore choose either of the following two options :

- abandon the principle of locality, or the "action-through-medium principle"
- accept that the electromagnetic potential offers a more complete description of the electromagnetism than the electric and magnetic fields at least in quantum mechanics.

"Non-locality or reality of electromagnetic potential ?" That is the question one is faced with [10],[11],[12],[13]. One caution here is that, if one takes the standpoint that favors the reality of the electromagnetic potential, one must make one's attitude clear to the standard belief that its observability contradicts the so-called " gauge principle", because it is a wide-spread belief that the electromagnetic potential is not a gauge-invariant quantity.

One of the main purposes of the present paper is to show that the above two options are not so conflicting claims as is widely believed. First, in sect.2, we try to establish the concept of physical component of the electromagnetic field. This includes the standard transverse-longitudinal decomposition of the vector potential based on the Helmholtz theorem. According to this theorem, the transverse part of the vector potential is uniquely fixed and it is expressed in terms of the magnetic field distribution, which especially means that the transverse component of the vector potential is gauge-invariant. The resultant transverse vector potential turns out to be nothing but the vector potential in the symmetric gauge or in the Coulomb gauge. After pointing out an intimate connection between the Helmholtz theorem and the Coulomb gauge choice, we discuss more general Helmholtz theorem called the causal Helmholtz theorem, which is completely consistent with the causality and/or the relativity. As we shall show, since the magnetic field in the AB-phase measurement is static, the causal Helmholtz theorem simply reduces to the standard Helmholtz theorem. Thus, although the transverse or physical component of the vector

potential obtained from the Helmholtz theorem is expressed with the magnetic field at the remote place, this non-local feature should not be taken as violating causality or relativity. We shall argue that the reality interpretation of the vector potential and the non-locality interpretation of the AB-effect is not a contradictory idea in this sense.

Next, in sect. 3, we focus on the role of electron orbital angular momentum in the Aharonov-Bohm solenoid effect, which is another main objective of the present paper. Since the vector potential outside the infinitely-long solenoid takes a pure-gauge configuration, there is no magnetic field outside the solenoid. A curious observation, which was emphasized by Tiwari in a recent paper [13], is that this pure-gauge potential appears to carry non-zero orbital angular momentum. We stress that this peculiar feature of the pure-gauge configuration is inseparably connected with the essence of the Aharonov-Bohm solenoid effect. What is the ultimate dynamical origin of non-zero orbital angular momentum associated with the pure-gauge potential ? We compare two totally different explanations based on totally different local forces, thereby revealing a very singular nature of the idealized setting of the AB-phase shift measurement, which comes from the assumption of infinitely long solenoid. We also try to clarify the origin of this non-zero angular momentum from the standpoint of general electromagnetic theory of angular momentum.

Finally, in sect.4, we summarize our understanding of the AB-effect obtained from the present analysis.

2. Concept of physical component of the photon field

The frequently used idealized setting of the AB-effect is an infinitely long solenoid with some radius *R*. The confined magnetic field inside this solenoid is expressed as

$$\boldsymbol{B}(\boldsymbol{x}) = B_0 \,\theta(\boldsymbol{R} - \boldsymbol{r}) \,\boldsymbol{e}_z, \tag{1}$$

where $r = |\mathbf{x}|$ is the distance from the center axis of the solenoid, while e_z is a unit vector along the *z*-axis. The corresponding vector potential in the so-called symmetric gauge (or the Coulomb gauge) is given by

$$A(\mathbf{x}) = \begin{cases} \frac{1}{2} B_0 r e_{\phi} & (r < R), \\ \frac{1}{2} B_0 \frac{R^2}{r} e_{\phi} & (r \ge R). \end{cases}$$
(2)

As is well-known, this naturally explains the AB-phase

$$\phi_{AB} = e \oint_{|\mathbf{x}|=r(>R)} \mathbf{A}(\mathbf{x}) \cdot d\mathbf{x} = e \Phi, \qquad (3)$$

where $\Phi \equiv \pi R^2 B_0$ is the total magnetic flux through the solenoid. (In this paper, the natural unit $\hbar = c = 1$ is used, while the electron charge is denoted as *e* with e = -|e|.) However, we know that the vector potential is not a gauge-invariant quantity. In fact, consider a gauge potential obtained by a sample gauge transformation from the symmetric gauge as

$$A' = A + \nabla \chi$$
 with $\chi = \frac{1}{2} B_0 x y = \frac{1}{4} B_0 r^2 \sin 2\phi.$ (4)

One finds that the new gauge potential is given by

$$A' = \begin{cases} B_0 x e_y & (r < R), \\ \frac{1}{2} B_0 r \left(\cos 2 \phi + \frac{R^2}{r^2} \right) e_{\phi} + \frac{1}{2} B_0 r \sin 2\phi e_r & (r \ge R). \end{cases}$$
(5)

One may notice that the above vector potential inside the solenoid is an analog of the 2nd Landau gauge, which appears in the Landau problem, although the vector potential outside the solenoid takes a little more complicated form. By this reason, we hereafter call the above gauge choice the generalized 2nd Landau gauge. Anyhow, one just confirms that the vector potential is in fact gauge-variant quantity. Nonetheless, the following identity follows :

$$e \oint_{|\mathbf{x}|=r>R} A'(\mathbf{x}) \cdot d\mathbf{x} = e \int_{0}^{2\pi} A'_{\phi} r d\phi$$

= $e \int_{0}^{2\pi} \frac{1}{2} B_0 \left(R^2 + r^2 \cos 2\phi \right) d\phi = e \pi R^2 B_0 = e \Phi = \phi_{AB}.$ (6)

One therefore confirms the well-known fact that the vector potential is generally gauge-choice dependent, but its closed circular integral, or the AB-phase, is gauge-invariant.

Several question naturally arises.

- There are in principle infinitely many gauge choices. Still, can one say that only one particular choice of *A* is physical ?
- What would be the relation between a particular gauge choice and a particular path choice in the gauge-invariant formulation of the electrodynamics a la DeWitt [14]? (This question was recently addressed in our study on the issue of gauge choice in the Landau problem [15].)

We emphasize that the second is also a relevant question for our present study. In fact, remember that DeWitt invented his gauge-invariant formulation of the electrodynamics with a special intention of denying the physical reality of the gauge potential [14].

DeWitt's gauge-invariant (but path-dependent) vector potential $\tilde{A}_{\mu}(x)$ is defined as

$$\tilde{A}_{\mu}(x) \equiv A_{\mu}(x) - \partial_{\mu} \Lambda(x), \tag{7}$$

with

$$\Lambda(x) \equiv \int_0^1 A_\sigma(z) \frac{\partial z^\sigma}{\partial \xi} d\xi.$$
(8)

Here, $z^{\mu}(x,\xi)$ represents a point on the line connecting an appropriate reference point x_0 and the point x in the 4-dimensional Minkowski space, with ξ being the parameter that specifies the position vector z^{μ} along the path. (To be more precise, in the original formulation of DeWitt, the reference point x_0 is taken to be the spatial infinity. See [15] for more detail.) It can be shown that

$$\tilde{A}_{\mu}(x) = -\int_{0}^{1} F_{\nu\sigma}(z) \frac{\partial z^{\nu}}{\partial x^{\mu}} \frac{\partial z^{\sigma}}{\partial \xi} d\xi, \qquad (9)$$

which means that $\tilde{A}_{\mu}(x)$ is obviously gauge-invariant, although path-dependent.

In our static problem, we can choose paths in Euclidean space with fixed time. Let us consider time-independent axially symmetric magnetic field expressed as follows :

$$\boldsymbol{B}(\boldsymbol{x}) = \boldsymbol{B}(r)\boldsymbol{e}_{z}.$$
 (10)

A particularly simple path choice is a straight line path C_I connecting the origin and (r, ϕ) in the two-dimensional spherical coordinate. (See Fig.1.)

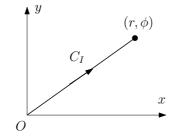


Figure 1: The path $C_{\rm I}$ defined in the circular coordinate system.

It is easy to show that DeWitt's gauge-invariant vector potential associated with the path C_I is given by

$$\tilde{A}^{(C_l)}(r,\phi) = \left\{ \frac{1}{r} \int_0^r r' B(r') dr' \right\} \boldsymbol{e}_{\phi}, \qquad (11)$$

In the particular case of AB-setting given by Eq.(1), this reduces to

$$\tilde{A}^{(C_l)}(r,\phi) = \begin{cases} \frac{1}{2} B_0 \, r \, \boldsymbol{e}_{\phi} & (r < R), \\ \frac{1}{2} B_0 \, \frac{R^2}{r} \, \boldsymbol{e}_{\phi} & (r \ge R), \end{cases}$$
(12)

which precisely coincides with the vector potential in the symmetric gauge. A natural question is what we would obtain if we choose other paths. In particular, can we find a path which reproduces the potential in the generalized 2nd Landau gauge discussed before? The answer is simple, when the point (x, y) lies inside the solenoid of radius *R*. In this case, we can use the knowledge already known from our previous study of the Landau problem [15], and the answer is given by

$$\tilde{A}^{(L_2)}(x,y) = \tilde{A}^{(C_1+C_2)}(x,y) \qquad \left(\text{for } \sqrt{x^2 + y^2} < R \right),$$
 (13)

where $C_1 + C_2$ is a polygonal line path connecting the origin and the point (x, y) in the rectangular coordinate system as illustrated in Fig.2(a). The point is that the polygonal line path $C_1 + C_2$ is entirely contained in the domain where the magnetic field takes a constant value B_0 , so that the path-choice problem essentially reduces to the case of Landau problem in which the magnetic field is uniformly spread over the whole plane.

If the point (x, y) lies outside the radius *R* of the solenoid, the situation is a little complicated. First, let us assume that the point (x, y) lies outside the solenoid of radius *R* but the point $(x / \sqrt{2n}, y / \sqrt{2n})$ with *n* being some large integer lies inside the solenoid. In this case, we can show that the gauge potential of the generalized 2nd Landau gauge is reproduced from DeWitt's gauge-invariant vector potential as

$$\tilde{A}^{(L_2)}(x,y) = \tilde{A}^{(C)}(x,y) \qquad \left(\text{for } R < \sqrt{x^2 + y^2} < \sqrt{2nR} \right),$$
 (14)

where the path C is given by

$$C = C_{loop}^n + C_I. (15)$$

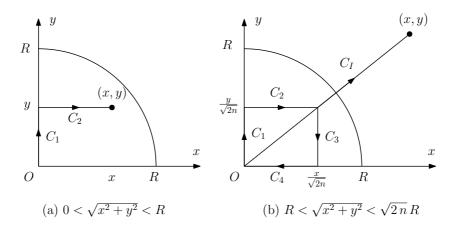


Figure 2: (a) The polygonal line path $C_1 + C_2$ connecting the origin and the point (x, y) in the rectangular coordinate system. (b) The loop path $C_{loop} \equiv C_1 + C_2 + C_3 + C_4$ and the straightline path C_I connecting the origin and the point (x, y).

Here, C_I is a straightline path directly connecting the origin and the point (x, y), while $C_{loop} \equiv C_1 + C_2 + C_3 + C_4$ is rectangular closed loop path as illustrated in Fig.2(b). Finally, C_{loop}^n means the *n*-fold loop integral, i.e. *n* times repetition of C_{loop} :

$$C_{loop}^{n} \equiv \underbrace{C_{loop} + C_{loop} + \dots + C_{loop}}_{n-\text{times}}.$$
(16)

The proof goes as follows. With use of the static version of (7) and (8), DeWitt's gauge-invariant vector potential corresponding the path C and C_I are respectively defined by

$$\tilde{A}^{(C)}(x,y) = A(x,y) - \nabla \int_{C_l + C_{loop}^n} A(\mathbf{x}') \cdot d\mathbf{x}', \qquad (17)$$

$$\tilde{A}^{(C_l)}(x,y) = A(x,y) - \nabla \int_{C_l} A(\mathbf{x}') \cdot d\mathbf{x}'.$$
(18)

Here, A(x) is an arbitrary vector potential. Taking the difference of the above equation, we obtain

$$\tilde{A}^{(C)}(x,y) - \tilde{A}^{(C_l)}(x,y) = -\nabla \int_{C_{loop}^n} A(\mathbf{x}') \cdot d\mathbf{x}'.$$
⁽¹⁹⁾

The r.h.s. of the above equation can easily be calculated by using the Stokes theorem :

$$\int_{C_{loop}^{n}} \mathbf{A}(\mathbf{x}') \cdot d\mathbf{x}' = n \int_{C_{loop}} \mathbf{A}(\mathbf{x}') \cdot d\mathbf{x}' = -n \int_{S} (\nabla' \times \mathbf{A}(\mathbf{x}')) \cdot \mathbf{n} \, dS$$
$$= -n B_0 \left(\frac{x}{\sqrt{2n}} \times \frac{y}{\sqrt{2n}} \right) = -\frac{1}{2} B_0 \, x \, y. \tag{20}$$

(We emphasize that the closed-loop line integral of vector potential is a gauge-invariant quantity.) In this way, we find that

$$\tilde{A}^{(C)}(x,y) = \tilde{A}^{(C_{I})}(x,y) + \nabla \chi \quad \text{with} \quad \chi = \frac{1}{2} B_{0} x y.$$
 (21)

The above relation holds only for $R < \sqrt{x^2 + y^2} < \sqrt{2nR}$. However, since the loop-integral (20) is independent of the integer *n*, we can extend the region of applicability to the whole outside domain of the solenoid by taking the limit $n \to \infty$. We are thus led to the relation

$$\tilde{A}^{(C)}(x,y) = \tilde{A}^{(C_l)}(x,y) + A_{loop}(x,y), \qquad \left(\text{for } R < \sqrt{x^2 + y^2}\right),$$
 (22)

where

$$A_{loop}(x, y) = -\nabla \lim_{n \to \infty} \int_{C_{loop}^n} A(x') \cdot dx'.$$
(23)

This gives the relation between the vector potential in the generalized 2nd Landau gauge and that in the symmetric gauge (for $R < \sqrt{x^2 + y^2}$) within the DeWitt formalism.

The argument above is just one example to show an intimate connection between the path choice and the gauge choice. But, the likely existence of infinitely many path choices seems compatible with the existence of infinitely many gauge choices. Is there still any reason that favors one particular path choice ? As shown in our previous study of the Landau problem [15], the symmetry plays an important role in selecting a physically favorable path in DeWitt's formulation of electrodynamics. An advantage of the path choice C_I is that it respects the axial symmetry of the gauge potential with respect to the *z*-axis. However, we already know that the gauge potential in the generalized 2nd Landau gauge, which does not have the axial symmetry, also leads to the same AB-phase. Then, it appears that the symmetry requirement alone is not enough to uniquely fix an favorable gauge in the physics of the AB-effect, and we need some other principle or criterion. It seems that the well-known Helmholtz theorem gives it.

As is widely known, the Helmholtz theorem dictates that, if the vector potential (or any vector field) A decreases fast enough at the spatial infinity, it can be uniquely decomposed into the transverse component A_{\perp} and the longitudinal component A_{\parallel} as

$$A(\mathbf{x}) = A_{\perp}(\mathbf{x}) + A_{\parallel}(\mathbf{x}), \qquad (24)$$

where

$$A_{\perp}(\mathbf{x}) = \nabla \times \left\{ \frac{1}{4\pi} \int \frac{\nabla' \times A(\mathbf{x}')}{|\mathbf{x} - \mathbf{x}'|} d^3 x' \right\},$$
(25)

$$A_{\parallel}(\mathbf{x}) = -\nabla \left\{ \frac{1}{4\pi} \int \frac{\nabla' \cdot A(\mathbf{x}')}{|\mathbf{x} - \mathbf{x}'|} d^3 x' \right\}.$$
 (26)

Each of these two components satisfies the divergenceless and irrotational conditions, respectively, as

$$\nabla \cdot A_{\perp}(\mathbf{x}) = 0, \qquad \nabla \times A_{\parallel}(\mathbf{x}) = 0. \tag{27}$$

Since $\nabla \times A(x) = B(x)$, the transverse component can be expressed solely with the magnetic field as

$$\boldsymbol{A}_{\perp}(\boldsymbol{x}) = \nabla \times \left\{ \frac{1}{4\pi} \int \frac{\boldsymbol{B}(\boldsymbol{x}')}{|\boldsymbol{x} - \boldsymbol{x}'|} d^3 \boldsymbol{x}' \right\}.$$
 (28)

This especially means that $A_{\perp}(x)$ is manifestly gauge-invariant. On the other hand, it can be shown that, under an arbitrary gauge transformation, the longitudinal component $A_{\parallel}(x)$ transforms in the same way as the original vector potential A(x). This means that $A_{\parallel}(x)$ carries arbitrary gauge degrees of freedom of the original vector potential A(x).

Now we apply the Helmholtz theorem to our 2-dimensional problem, where the magnetic field distribution is given by $B(x) = B_0 \theta(R - r) e_z$. This gives

$$A_{\perp}(\mathbf{x}) = -\nabla \times \left\{ \frac{B_0 \mathbf{e}_z}{2\pi} \iint dx' \, dy' \, \theta(R - r') \, \ln\left(|\mathbf{x} - \mathbf{x}'| / r_0\right) \right\},\tag{29}$$

where r_0 is some constant with the dimension of length. After carrying out the integral, we find that [16]

$$A_{\perp}(\mathbf{x}) = \begin{cases} \frac{1}{2} B_0 r \, \mathbf{e}_{\phi} & (r < R), \\ \frac{1}{2} B_0 \frac{R^2}{r} \, \mathbf{e}_{\phi} & (r \ge R), \end{cases}$$
(30)

which is nothing but the vector potential in the symmetric gauge. Thus, we observe that, under the condition of the Helmholtz theorem to hold, the transverse part of the vector potential corresponding to the infinitely long solenoid is uniquely fixed and it just coincides with the vector potential in the symmetric gauge. Since the transverse part of the vector potential is gaugeinvariant, some authors propose to regard it as "physical component" [16],[17],[18]. According to these authors, the AB-effect is due to the transverse component of the vector potential, which should be regarded as a "physical reality". In fact, the longitudinal part $A_{\parallel}(x)$ never contributes to the AB-phase :

$$\phi_{AB} = e \oint (A_{\perp}(\mathbf{x}) + A_{\parallel}(\mathbf{x})) \cdot d\mathbf{x} = e \oint A_{\perp}(\mathbf{x}) \cdot d\mathbf{x} = e \Phi, \qquad (31)$$

since

$$\oint A_{\parallel}(\boldsymbol{x}) \cdot d\boldsymbol{x} = \int_{S} \nabla \times A_{\parallel}(\boldsymbol{x}) \cdot \boldsymbol{n} \, dS = 0, \qquad (32)$$

due to the defining property of the longitudinal component $\nabla \times A_{\parallel} = 0$. Note that, in this flow of logic, the vector potential in the outer region is determined by the magnetic field at a remote place, i.e. the field inside the solenoid. Does it then support the non-local interpretation of the AB-effect ? We shall come back to this question shortly.

At this point, we believe it useful to recognize an intimate connection between the Helmholtz decomposition and the Coulomb gauge fixing, although they are not completely equivalent. Suppose that we take the Coulomb gauge vector potential satisfying $\nabla \cdot A = 0$. Putting it into the Helmholtz decomposition, we obtain

$$\boldsymbol{A}(\boldsymbol{x}) = \boldsymbol{A}_{\perp}(\boldsymbol{x}) = \nabla \times \frac{1}{4\pi} \int \frac{\boldsymbol{B}(\boldsymbol{x}')}{|\boldsymbol{x} - \boldsymbol{x}'|} d^3 \boldsymbol{x}', \qquad \boldsymbol{A}_{\parallel}(\boldsymbol{x}) = 0.$$
(33)

The elimination of the longitudinal component means that the gauge is completely fixed. In the stationary problem, one of the Maxwell equations reduces to

$$\nabla \times \boldsymbol{B} = \mu_0 \, \boldsymbol{J},\tag{34}$$

where J is the electric current and μ_0 is the magnetic permeability of the vacuum. Then, the transverse part of the vector potential can also be expressed as

$$A(\mathbf{x}) = \frac{\mu_0}{4\pi} \nabla \times \int_{\mathcal{B}} \frac{J(\mathbf{x}')}{|\mathbf{x} - \mathbf{x}'|} d^3 \mathbf{x}'.$$
(35)

This means that the vector potential is expressed solely with the electric current, which is undoubtedly a "physical reality".

The observed intimate connection between the Helmholtz decomposition and the Coulomb gauge raises another question. Is the transverse component of the vector potential obtained from the Helmholtz theorem really a gauge-invariant quantity in more general or wider sense ? Here we are thinking of more general time-dependent gauges like the Lorentz gauge. To answer this question, it is useful to remember the generalization of the Helmholtz theorem in the 4-dimensional Minkowski space-time [19],[20]. It is known that the 4-dimensional generalization of the Helmholtz is not necessarily unique, but practically most useful one is the following. It is called the causal Helmholtz theorem for time dependent vector potential A(x, t) and given in the form [20] :

$$A(\mathbf{x},t) = -\nabla \int \frac{[\nabla' \cdot \mathbf{A}]}{4\pi R} d^3 x' + \nabla \times \int \frac{[\nabla' \times \mathbf{A}]}{4\pi R} d^3 x' + \frac{1}{c^2} \frac{\partial}{\partial t} \int \frac{\left[\frac{\partial}{\partial t}\mathbf{A}\right]}{4\pi R} d^3 x', \quad (36)$$

where $R = |\mathbf{x} - \mathbf{x}'|$, while the brace notation [] means that the enclosed quantity is to be evaluated at the retarded time t' = t - R/c with c being the light velocity. (In the argument of the causal Helmholtz theorem, we use the SI unit instead of the natural unit.) The causal Helmholtz theorem above means that, the time-dependent vector potential is decomposed into three pieces, each of which is specified by its divergence, rotation, and time derivative, respectively. Just like that the standard Helmholtz theorem is simplified by taking the Coulomb gauge, the causal Helmholtz theorem is simplified if we take the Lorentz gauge specified by the condition [20] :

$$\nabla \cdot \mathbf{A} + \frac{1}{c^2} \frac{\partial}{\partial t} \phi = 0.$$
(37)

First, by noting that

$$-\nabla \int \frac{\left[\nabla' \cdot A\right]}{4\pi R} d^3 x' = \nabla \int \frac{\left[\frac{1}{c^2} \frac{\partial}{\partial t} \phi\right]}{4\pi R} d^3 x' = \frac{1}{c^2} \frac{\partial}{\partial t} \int \frac{\left[\nabla' \phi\right]}{4\pi R} d^3 x', \tag{38}$$

we get

$$A = \frac{1}{4\pi c^2} \frac{\partial}{\partial t} \int \frac{\left[\nabla'\phi + \frac{\partial}{\partial t}A\right]}{R} d^3x' + \nabla \times \int \frac{[B]}{4\pi R} d^3x'.$$
(39)

Next, using one of the Maxwell equations $\nabla \times \mathbf{B} = \mu_0 \mathbf{J} + \epsilon_0 \mu_0 \frac{\partial}{\partial t} \mathbf{E}$, where ϵ_0 and μ_0 are respectively the electric permittivity and the magnetic permeability of the vacuum, we have

$$A = \frac{1}{4\pi c^2} \frac{\partial}{\partial t} \int \frac{\left[\nabla' \phi + \frac{\partial}{\partial t} A + E\right]}{R} d^3 x' + \frac{\mu_0}{4\pi} \int \frac{[J]}{R} d^3 x'.$$
(40)

Here, we have used the relation $\epsilon_0 \mu_0 = 1/c^2$. Finally, using the relation $E = -\nabla \phi - \frac{\partial}{\partial t} A$, we obtain

$$A(\mathbf{x},t) = \frac{\mu_0}{4\pi} \int \frac{[\mathbf{J}]}{R} d^3 x' = \frac{\mu_0}{4\pi} \int \frac{\mathbf{J}\left(\mathbf{x}', t - \frac{|\mathbf{x}-\mathbf{x}'|}{c}\right)}{|\mathbf{x} - \mathbf{x}'|} d^3 x'.$$
(41)

This is nothing but the familiar retarded potential obtained in the Lorentz gauge.

Coming back to the causal Helmholtz theorem (36), we note that the magnetic field in the AB-effect measurement is static, i.e. A(x, t) = A(x), so that

$$[\nabla' \cdot A] = \nabla' \cdot A(\mathbf{x}'), \quad [\nabla' \times A] = \nabla' \times A(\mathbf{x}'), \quad \left[\frac{\partial}{\partial t}A\right] = 0. \tag{42}$$

The causal Helmholtz theorem then reduces to the standard Helmholtz theorem. Since, in the argument above, the standard Helmholtz theorem is obtained as a limiting case of the causal Helmholtz theorem, which meets the causality requirement, the seemingly non-locality feature of the Helmholtz decomposition should not be taken as problematical. This means that the reality interpretation of the vector potential and the non-locality interpretation of the AB-effect is not necessarily a contradictory idea.

Still puzzling in the AB-effect is the physical meaning as well as the role of non-zero vector potential in the completely magnetic field free region. As we shall see, this oddness of the pure-gauge potential manifests most drastically in the orbital angular momentum (OAM) of the electron moving outside the solenoid.

3. The role of electron orbital angular momentum in the AB-effect

Our discussion here starts with the vector potential corresponding to the confined uniform magnetic field inside an infinitely-long solenoid with radius R in the symmetric gauge, which can be identified with the transverse component of the gauge potential in arbitrary gauge,

$$\boldsymbol{A}_{\perp}(\boldsymbol{x}) = \begin{cases} \frac{1}{2} B_0 r \boldsymbol{e}_{\phi} & (r < R), \\ \frac{1}{2} B_0 \frac{R^2}{r} \boldsymbol{e}_{\phi} & (r \ge R). \end{cases}$$
(43)

We recall that the vector potential outside the solenoid takes the so-called pure-gauge form :

$$A_{\perp}^{out}(\mathbf{x}) = \nabla \left(\frac{1}{2} B_0 R^2 \phi\right), \tag{44}$$

as naturally anticipated from the magnetic-field-free condition $0 = \mathbf{B}^{out} = \nabla \times \mathbf{A}_{\perp}^{out}$. Curiously, as was emphasized by Tiwari in a recent paper [13], this pure-gauge potential appears to carry non-zero orbital angular momentum :

$$L_{z}^{out} = e \left(\mathbf{x} \times A_{\perp}^{out} \right)_{z} = \frac{1}{2} e B_{0} R^{2} = \frac{e}{2\pi} \Phi.$$
(45)

We first point out that this OAM just corresponds to the "potential angular momentum" in the terminology of the papers [21],[22], which discuss the gauge-invariant decomposition of the nucleon spin as well as the gauge-invariant decomposition of the photon angular momentum. (The reviews of the nucleon spin decomposition problem can, for example, be found in [23], [24].) In general, our potential angular momentum is defined by

$$L_z^{pot} = e \left(\mathbf{x} \times \mathbf{A}_\perp \right)_z, \tag{46}$$

where A_{\perp} is the transverse component of the vector potential. Since A_{\perp} is a gauge-invariant quantity, the potential angular momentum defined as above is also a gauge-invariant quantity. To understand the physical meaning of the potential angular momentum, it is instructive to remember the origin of this quantity within the framework of general electromagnetic theory of angular

momentum [21],[25]. As is widely-known, the total angular momentum of the photon or the electromagnetic field is given by

$$J^{\gamma} = \epsilon_0 \int \mathbf{x}' \times (\mathbf{E}(\mathbf{x}') \times \mathbf{B}(\mathbf{x}')) d^3 \mathbf{x}'.$$
(47)

By using the transverse-longitudinal decomposition of the vector potential $A = A_{\perp} + A_{\parallel}$, the electric field can also be decomposed into the transverse and longitudinal components as

$$\boldsymbol{E} = \boldsymbol{E}_{\perp} + \boldsymbol{E}_{\parallel}, \tag{48}$$

where

$$E_{\perp}(\mathbf{x}) = -\frac{\partial A_{\perp}}{\partial t}, \qquad E_{\parallel} = -\nabla\phi - \frac{\partial A_{\parallel}}{\partial t}.$$
(49)

On the other hand, the magnetic field has only the transverse component, i.e. $B = B_{\perp}$, since $\nabla \times A_{\parallel} = 0$ by definition. The total angular momentum of the electromagnetic field can therefore be decomposed into two pieces as

$$\boldsymbol{J}^{\gamma} = \epsilon_0 \int \boldsymbol{x}' \times (\boldsymbol{E}_{\perp}(\boldsymbol{x}') \times \boldsymbol{B}(\boldsymbol{x}')) d^3 \boldsymbol{x} + \epsilon_0 \int \boldsymbol{x}' \times (\boldsymbol{E}_{\parallel}(\boldsymbol{x}') \times \boldsymbol{B}(\boldsymbol{x}')) d^3 \boldsymbol{x}'.$$
(50)

The potential angular momentum originates from the term containing E_{\parallel} in Eq.(50), i.e.

$$\epsilon_0 \int \mathbf{x}' \times (\mathbf{E}_{\parallel}(\mathbf{x}') \times \mathbf{B}(\mathbf{x}')) d^3 x' = \int \rho(\mathbf{x}') (\mathbf{x}' \times \mathbf{A}_{\perp}(\mathbf{x}')) d^3 x' + \text{S.T.}$$
$$= e(\mathbf{x} \times \mathbf{A}_{\perp}(\mathbf{x})) + \text{S.T.}$$
(51)

Here, S.T. stand for surface integral terms. For obtaining the above equation, we have used the Gauss law $\nabla \cdot E_{\parallel} = \rho/\epsilon_0$ as well as the relation $\rho(\mathbf{x}') = e \,\delta(\mathbf{x}' - \mathbf{x})$ with \mathbf{x} being the position vector of the electron. The quantity $\mathbf{L}^{pot}(\mathbf{x}) \equiv e(\mathbf{x} \times A_{\perp}(\mathbf{x}))$ appearing in the r.h.s. is just our potential angular momentum, which can be interpreted as the angular momentum associated with the longitudinal component of the electromagnetic field generated by charged particle sources. (We recall that the terminology potential angular momentum is a straightforward generalization of the potential momentum $eA(\mathbf{x})$ advocated by Konopinski [26],[21].) An important observation is that, since E_{\parallel} satisfies the Gauss law $\nabla \cdot E_{\parallel} = \rho/\epsilon_0$, the potential angular momentum vanishes in the absence of charged particle sources. A delicate question is then which of charged particles or photons should it be attributed to. It is of the same sort of question as which of charged particles or electromagnetic fields should the Coulomb energy be attributed to. To attribute it to charged particles is closer to the concept of "action at a distance principle", while to attribute it to an electromagnetic fields is closer to the concept of "action through medium principle". If there is no difference between their physical predictions, the choice is just a matter of convenience.

Although it has little to do with our discussion below, one might be interested also in the physical meaning of the first term of Eq.(50), which contains the transverse part of the electric field E_{\perp} . It is known that this first term can further be decomposed into two pieces as [21],[25]

$$\epsilon_0 \int \mathbf{x}' \times (\mathbf{E}_{\perp}(\mathbf{x}') \times \mathbf{B}(\mathbf{x}')) d^3 x' = \epsilon_0 \int \mathbf{E}_{\perp}(\mathbf{x}') \times A_{\perp}(\mathbf{x}') d^3 x' + \epsilon_0 \int E_{\perp}^j(\mathbf{x}') (\mathbf{x}' \times \nabla') A_{\perp}^j(\mathbf{x}') d^3 x' + \text{S.T.}, \quad (52)$$

up to the surface integral terms abbreviated as S.T. The two pieces on the r.h.s. respectively correspond to the intrinsic spin and orbital angular momentum of a real photon. An important difference from the potential angular momentum associated with E_{\parallel} is that the two terms in (52) survive even if the interaction between charged particles and electromagnetic fields is turned off.

In the most commonly encountered situation, in which the motion of charged particles are confined in a localized domain in the 3-dimensional space, the surface terms in (51) and (52) are known to vanish simply and they do not play any remarkable role. However, this is not the case for our Aharonov-Bohm solenoid problem with 2-dimensional geometry. It can easily be convinced from the 2-dimensional version of (51). Let us consider the spatial region outside the solenoid. In this region, there is no magnetic field, so that the l.h.s. of (51) is expected to vanish identically. On the other hand, the potential angular momentum in the r.h.s. is obviously nonzero, as we have pointed out at the beginning. Undoubtedly, this puzzling observation is intimately connected with our raised question of why the pure-gauge configuration appears to bear non-zero orbital angular momentum. From the mathematical point of view, only way out of this dilemma would be that the surface term on the r.h.s. of (51) does not vanish. Later, we shall verify that this is in fact so. For the time being, we shall continue the discussion of more physical nature.

An important general relation to remember is that [21],[22]

$$L_{z}^{g.i.c.} = L_{z}^{mech} + L_{z}^{pot}, (53)$$

where L_z^{mech} is the standard "mechanical OAM" of the electron defined by

$$L_z^{mech} = e \left(\mathbf{x} \times \mathbf{\Pi} \right)_z = e \left[\mathbf{x} \times (\mathbf{p} - e \mathbf{A}) \right]_z, \tag{54}$$

while $L_z^{g.i.c.}$ is the so-called "gauge-invariant-canonical OAM", the concept of which was introduced by Chen et al. [27],[28],

$$L_z^{g.l.c.} = e \left[\mathbf{x} \times (\mathbf{p} - e \, \mathbf{A}_{\parallel}) \right]_z.$$
(55)

Now, remembering that

$$\boldsymbol{A}_{\perp}(\boldsymbol{x}) = \frac{1}{2} B_0 \frac{R^2}{r} \boldsymbol{e}_{\phi} = A_{\phi}(r) \boldsymbol{e}_{\phi}, \qquad (56)$$

$$L_z^{pot} \equiv e(\mathbf{x} \times \mathbf{A}_\perp)_z = e r A_\phi(r), \tag{57}$$

an inseparable connection between the AB-phase and the potential angular momentum becomes clear from the relation

$$\phi_{AB} = e \oint \mathbf{A}_{\perp}(\mathbf{x}) \cdot d\mathbf{x} = e \int_0^{2\pi} A_{\phi}(r) r d\phi = 2\pi L_z^{pot}.$$
 (58)

To our knowledge, this relation has never been written down before at least in the present form. Since the potential angular momentum is a gauge-invariant quantity, the above is a gauge-invariant relation, which holds independently of the gauge choice. This owes to gauge-invariant nature of our potential angular momentum, which contains A_{\perp} instead of A.

A natural question is what is the physical or dynamical origin of non-zero OAM in the region where the vector potential is of pure-gauge form. In a recent paper [13], Tiwari advocated answering this question based on the idea of modular angular momentum exchange. The idea of *modular variable* in quantum physics was first introduced by Aharonov, Pendleton and Petersen [11], with a special intention of showing non-local nature of the AB-effect as well as its purely quantum mechanical nature without any classical analog. Formally, the modular variable is defined as a continuous physical quantity modulo its basic unit. For example, the modular momentum $p_x \pmod{p_0}$ is defined as

$$p_x \pmod{p_0} = p_x - N p_0.$$
(59)

Here N is an integer, and $p_0 = h/L$ is a basis unit defined by the Plank constant h and some constant spatial length L. They claim that the potential effect in the AB-effect can be viewed as exchange of a non-local dynamical quantity, the modular momentum, with no exchange of local quantities. Later, Aharonov and Kaufherr pushed forward this idea to carry out more concrete analysis of the Aharonov-Bohm solenoid effect [12]. According to these authors, the Aharonov-Bohm solenoid effect can be explained as either of the exchange of modular momentum or modular angular momentum between the electron and the solenoid. Moreover, their theoretical analysis provided a nontrivial answer to the interesting question about when and where this modular variable exchange occurs. Unfortunately, the answer appears to depend on the choice of gauge, although the final answer to the AB-phase shift is gauge-independent. This might not necessarily be a serious problem, since the concept of modular variable is of purely quantum mechanical nature, and there is no clear idea of particle trajectory in quantum mechanics.

Still, it would be nice if we can answer the proposed question above by using the standard orbital angular momentum concept not the sophisticated concept of modular angular momentum. The reason is partly because it has an advantage of keeping contact with the classical analog. Curiously, one can provide two totally different explanations based on two totally different mechanisms or local forces.

- Explanation based on the induced electric field of time-varying magnetic flux
- Explanation based on the magnetic Lorentz force due to a finite-length solenoid, and the subsequent operation of infinite-length limit.

As we shall see, the existence of two totally different or complimentary explanations is related to a singular nature of the idealized setting of the AB-phase shift measurement, which comes from the assumption of infinitely long solenoid.

3.1. Explanation by the induced electric field

A novel observation by Peshkin [5] and also by Miyazawa-Miyazawa [29] is the following. Although the magnetic field inside the solenoid cannot be seen from the outside, if the magnetic field inside the solenoid varies time-dependently, induced electric field is generated even in the outside region, so that the electron can feel it. Let us assume that the magnetic field inside an infinitely long solenoid is uniform but time-dependent, and it is given by

$$\boldsymbol{B}(\boldsymbol{x},t) = B(t)\,\theta(R-r)\,\boldsymbol{e}_{z}.$$
(60)

The corresponding transverse part of the vector potential outside the solenoid is given by

$$A_{\perp}^{out}(\mathbf{x},t) = \frac{1}{2} B(t) \frac{R^2}{r} e_{\phi} .$$
 (61)

Once the time-dependence of the magnetic field is introduced, one might be worried about the retardation effect. The retardation effect of the vector potential induced by the surface current of the solenoid, which is turned on suddenly at some time, was discussed in some detail in the paper by Peshkin [7]. To avoid inessential complexity, we use here the simplified treatment, in which the retardation effect does not play any crucial role. The simplest justification of this approach would be obtained by assuming adiabatically slow variation of the magnetic field inside the solenoid. This then enables us to treat the problem basically as a quasi-static one.

The induced electric field generated by the above time-dependent vector potential is given by

$$\boldsymbol{E} = \boldsymbol{E}^{out} = -\frac{\partial A_{\perp}^{out}}{\partial t} = -\frac{1}{2} \dot{\boldsymbol{B}}(t) \frac{R^2}{r} \boldsymbol{e}_{\phi} \equiv \boldsymbol{E}_{\phi}(r) \boldsymbol{e}_{\phi}.$$
(62)

Note that this induced electric field is oriented to the circumferential direction.

Consider an electron located at the distance r(>R) from the solenoid center. This electron feels torque

$$N = e r E_{\phi}(r). \tag{63}$$

The equation of motion for the electron is therefore given by

$$\frac{d}{dt}L_z^{mech} = e \, r \, E_\phi(r). \tag{64}$$

We emphasize that what appears in equation of motion is the mechanical OAM, not the canonical OAM. Making use of the axial symmetry of the induced electric field, we get

$$\frac{d}{dt} L_z^{mech} = e \, r \, E_\phi(r) = \frac{e}{2\pi} \oint_{|\mathbf{x}|=r} \mathbf{E}(\mathbf{x}) \cdot d\mathbf{x}$$

$$= -\frac{e}{2\pi} \oint_{|\mathbf{x}|=r} \frac{\partial}{\partial t} \mathbf{A} \cdot d\mathbf{x} = -\frac{e}{2\pi} \frac{d}{dt} \oint_{|\mathbf{x}|=r} \mathbf{A} \cdot d\mathbf{x}$$

$$= -\frac{e}{2\pi} \frac{d}{dt} \iint_{|\mathbf{x}|< r} (\nabla \times \mathbf{A}) \cdot \mathbf{n} \, dS = -\frac{e}{2\pi} \frac{d}{dt} \Phi(t). \tag{65}$$

Integrating out the obtained equation with the initial and final conditions :

$$B(t) = \begin{cases} 0 & \text{when } t \le 0, \\ B_0 & \text{when } t \ge t_f, \end{cases}$$
(66)

we obtain

$$L_z^{mech}(t_f) - L_z^{mech}(0) = -\frac{e}{2\pi} \left[\Phi(t_f) - \Phi(0) \right].$$
(67)

Since $\Phi(0) = 0$, and $\Phi(t_f) = \pi R^2 B_0 = \Phi$, we eventually arrive at the relation

$$L_z^{mech}(t_f) = L_z^{mech}(0) - \beta, \tag{68}$$

with $\beta = e \Phi/2\pi$. The relation obtained above is completely consistent with our general relation $L_z^{g.i.c.} = L_z^{mech} + L_z^{pot}$. It can be seen as follows. First, since the magnetic flux at t = 0 is zero, $L_z^{mech}(0)$ can be identified with the canonical OAM, which is denoted as $L_z^{g.i.c.}$ in our gauge-invariant formulation. Second. $\beta = e \Phi/2\pi$ just coincides with the potential OAM L_z^{pot} . This

means that the relation $L_z^{g.i.c.} = L_z^{mech} + L_z^{pot}$ holds. The interpretation of this relation is therefore as follows. When the magnetic flux inside the solenoid is increased from 0 to Φ , the mechanical OAM changes from $L_z^{g.i.c.}$ to $L_z^{g.i.c.} - \beta$, whereas the potential OAM changes from 0 to β . As a consequence, the canonical OAM remains a constant throughout this process.

In any case, we emphasize the fact that the above change of the electron mechanical OAM is caused by the induced electric field, which acts locally (or directly) on the electron outside the solenoid. Remembering that the AB-phase shift is related to the potential OAM as

$$\phi_{AB} = e \oint A_{\perp} \cdot d\mathbf{x} = 2\pi L_z^{pot}, \qquad (69)$$

together with the relation

$$\Delta L_z^{mech} \equiv L_z^{mech}(t_f) - L_z^{mech}(0) = -L_z^{pot}, \tag{70}$$

one may be able to say that the cause of AB-phase shift can be associated with the change of the electron mechanical OAM generated by the induced electric field, which acts *locally* on the electron in the magnetic-field free region. Unfortunately, although the above explanation by the time-varying magnetic field grasps some essence of the AB-effect, it does not faithfully correspond to the actual setup of the AB-effect measurement. This is because, in the actual setting of the AB-phase measurements, the electron beam is projected only after the magnetic field is turned on and kept constant.

3.2. Explanation by the magnetic Lorentz force

First, let us consider a solenoid with finite length 2L and radius R. The behavior of the magnetic field around the finite length solenoid was investigated by Babiker and Lowdon [30]. As shown there, the magnetic field is positive inside the solenoid, while it is negative well outside the solenoid. The latter property is of course due to the return magnetic flux from the finite-length solenoid. As shown in their paper, at very large distance, the vector potential and the magnetic field of the finite-length solenoid takes the following approximate forms :

$$\begin{cases} A_{\phi}(r) \simeq \frac{1}{2} B_0 \frac{R^2 L}{r^2} \\ B_z(r) \simeq -\frac{1}{2} B_0 \frac{R^2 L}{r^3} \end{cases} \qquad (r \gg R, \ r \gg L).$$

$$(71)$$

Note that the above vector potential of the finite-length solenoid damps as $1/r^2$, in contrast to the fact the vector potential of the infinite-length solenoid decreases as 1/r. Then, the circular integral of the vector potential around a circle with very large radius vanishes as 1/r, which means that

$$\lim_{r \to \infty} 2\pi r A_{\phi}(r) = \lim_{r \to \infty} \int_{|\mathbf{x}|=r} \mathbf{A}(\mathbf{x}) \cdot d\mathbf{x} = 0.$$
(72)

The Stokes theorem then dictates that the total magnetic flux through z = 0 plane vanishes. The fact is that the return flux exactly cancels the magnetic flux inside the solenoid. This is just consistent with the solenoidal feature of the magnetic flux, which obeys the rule $\nabla \cdot \boldsymbol{B} = 0$. In fact, the following identity must always hold for the magnetic field, which is generated by the electric current according to the Biot-Savart law,

$$\oint \mathbf{A}(\mathbf{x}) \cdot d\mathbf{x} = \int_{S} (\nabla \times \mathbf{A}(\mathbf{x})) \cdot \mathbf{n} \, dS$$
$$= \int_{S} \mathbf{B}(\mathbf{x}) \cdot \mathbf{n} \, dS = \int_{V} \nabla \cdot \mathbf{B}(\mathbf{x}) \, dV = 0.$$
(73)

It should be contrasted with the case, in which large L limit is taken first :

$$\begin{cases} A_{\phi}(r) \simeq \frac{1}{2} B_0 \frac{R^2}{r} = \frac{\Phi}{2\pi r} \\ B_{\overline{z}}(r) \simeq B_0 \frac{R^3}{r^3} \end{cases} \quad (L \to \infty, \ r \gg R).$$
(74)

In this case, one has

$$\lim_{r \to \infty} 2\pi r A_{\phi}(r) = \lim_{r \to \infty} \int_{|\mathbf{x}|=r} \mathbf{A}(\mathbf{x}) \cdot d\mathbf{x} = \Phi.$$
(75)

This simple comparison already indicates quite singular nature of infinitely long solenoid as an idealized object, for which there is no return magnetic flux. In the following, we investigate the behavior of electron OAM around the solenoid with finite length 2*L*. Then, we shall see what happens in the $L \rightarrow \infty$ limit.

Following Olariu and Popescu [6], let us assume that a cylindrical wave packet is approaching the solenoid in a z = constant plane with a certain momentum, the asymptotic (large r) value of which is specified by negative radial component $p_r = k$ and angular component $p_{\phi} = \frac{m_0}{r}$ with m_0 being some real constant. (See Fig.3.)

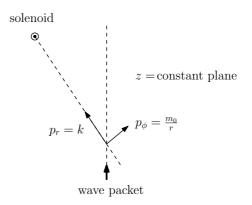


Figure 3: A cylindrical wave packet is approaching the solenoid in a z = constant plane with a certain momentum, the asymptotic value of which is specified by negative radial component $p_r = k$ and a certain angular component $p_{\phi} = \frac{m_0}{r}$.

Crucial point here is the existence of non-zero *return magnetic flux* in the outside region of the finite-length solenoid, which exerts Lorentz force on the electron moving outside the solenoid. The equation of motion for the electron mechanical OAM $L^{mech} = L_z^{mech}(r, z) e_z$, is given by

$$\frac{d}{dt} \boldsymbol{L}^{mech} = \boldsymbol{N} = \boldsymbol{x} \times \boldsymbol{e} \left(\boldsymbol{v} \times \boldsymbol{B} \right)$$

$$= \boldsymbol{e} \boldsymbol{r} \boldsymbol{e}_r \times \left(\left(v_r \boldsymbol{e}_r + v_\phi \boldsymbol{e}_\phi \right) \times \boldsymbol{B}_z(r, z) \boldsymbol{e}_z \right)$$

$$= -\boldsymbol{e} \boldsymbol{r} v_r \boldsymbol{B}_z(r, z) \boldsymbol{e}_z.$$
(76)

This gives

$$\frac{dr}{dt}\frac{d}{dr}L_z^{mech}(r,z) = -e\,r\,v_r\,B_z(r,z). \tag{77}$$

Since $v_r = dr/dt$, we have

$$\frac{d}{dr}L_z^{mech}(r,z) = -e\,r\,B_z(r,z). \tag{78}$$

Integrating it from *r* to $r = \infty$, we therefore get

$$L_{z}^{mech}(r = \infty, z) - L_{z}^{mech}(r, z) = -e \int_{r}^{\infty} r' B_{z}(r', z) dr'.$$
(79)

Since $L_z^{mech}(r = \infty, z) = m_0$ from the given initial condition, this becomes

$$m_0 = L_z^{mech}(r,z) - e \int_r^\infty r' B_z(r',z) dr'.$$
 (80)

For finite but very large r with $r \gg L$, we know that $A_{\phi} \sim 1/r^2$, so that the Stokes theorem gives

$$2\pi r A_{\phi}(r,z) = \oint_{|\mathbf{x}|=r} \mathbf{A}(\mathbf{x},z) \cdot d\mathbf{x} = \iint_{|\mathbf{x}|
$$= -\iint_{|\mathbf{x}|>r} \mathbf{B} \cdot \mathbf{n} \, dS = -\int_{r}^{\infty} B_{z}(r',z) \, 2\pi r' \, dr'. \tag{81}$$$$

We thus arrive at the relation

$$m_0 = L_z^{mech}(r,z) + e r A_{\phi}(r,z).$$
(82)

The 2nd term of the r.h.s. is nothing but the potential angular momentum $L_z^{pot} = e (\mathbf{x} \times \mathbf{A}_{\perp})_z = e r A_{\phi}$ in our terminology. In fact, the above relation is again a special case of our general relation $L_z^{g.i.c.} = L_z^{mech} + L_z^{pot}$. Eq.(82) obtained above can be interpreted as follows. Although the electron mechanical OAM changes depending on the position, the change of the potential OAM compensates this change, such that the canonical OAM m_0 is a constant of motion throughout the whole space outside the solenoid.

In going to quantum mechanics, the canonical OAM is quantized such that it takes integer values ($m = 0, \pm 1, \pm 2, \cdots$). For large enough length of the solenoid, the eigen-function of the electron with the kinetic energy $k^2/2M$ takes the following form [6]

$$\frac{1}{(2\pi)^{1/2}} J_{|\alpha|}(kr) e^{im\phi - i\frac{k^2}{2M}t} \qquad (m = 0, \pm 1, \pm 2, \cdots),$$
(83)

where $J_{\nu}(z)$ is the standard Bessel function, while

$$\alpha = m + e \int_{r}^{\infty} B_{z}(r', z) r' dr'.$$
(84)

For large enough length of solenoid, we also have

$$\int_{r}^{\infty} B_{z}(r',z) 2\pi r' dr' = -\Phi \qquad \text{(return flux)}, \tag{85}$$

so that the quantity α approaches

$$\alpha \sim m - \frac{e}{2\pi} \frac{\Phi}{17} = m - \beta, \tag{86}$$

where $\beta \equiv \frac{e}{2\pi} \Phi$, while the eigenfunction approaches

eigen-function ~
$$\frac{1}{(2\pi)^{1/2}} J_{|m-\beta|}(kr) e^{im\phi - i\frac{k^2}{2M}t}$$
. (87)

Suppose now that we take the ultimate limit of $L \to \infty$. In this limit, the return flux outside the solenoid disappear completely. Curiously, even in this limit, the difference between the canonical OAM and the mechanical OAM remains. In fact, in this limit, both of these as well as the potential OAM becomes constants, which are independent of spatial position of the electron. i.e.

$$L_z^{mech} \xrightarrow{L \to \infty} m - \beta, \quad L_z^{pot} \xrightarrow{L \to \infty} \beta,$$
 (88)

with $L_z^{g.i.c.} = L_z^{mech} + L_z^{pot} = m$ being unchanged. This especially means that we could understand the origin of non-zero potential angular momentum outside the infinitely long solenoid as an action of magnetic Lorentz force, even though the sign of the non-zero magnetic field outside the solenoid is completely obliterated in the limit $L \to \infty$. The argument above illustrates fairly singular nature of an infinitely long solenoid prepared as an idealized setting of the AB-phase measurement. At the same time, however, it is thought to provide one nontrivial explanation on the dynamical origin of non-zero orbital angular momentum carried by the pure-gauge potential in the idealized Aharonov-Bohm solenoid problem. In any case, we now realize that all these peculiar features in the Aharonov-Bohm solenoid effect happen, just because $\phi_{AB} \propto L_z^{pot} \propto r A_{\phi}$, while the behavior of A_{ϕ} outside the infinitely-long solenoid is given by $A_{\phi} \sim 1/r$, so that L_z^{pot} is *position-independent* constant.

3.3. Origin of potential angular momentum from general electromagnetic theory

To resolve the seeming contradiction observed for the identity (51) in the case of the Aharonov-Bohm solenoid problem, more careful consideration of surface terms is necessary. We can show that, with careful account of surface terms, and by restricting the region of volume integral to the outside region of the solenoid, the 2-dimensional version of (51) reads as

$$\epsilon_0 \int_V d^2 x' \left[\mathbf{x}' \times (\mathbf{E}_{\parallel}(\mathbf{x}') \times \mathbf{B}(\mathbf{x}')) \right]_z = L_z^{pot} + S_1 + S_2 + S_3, \tag{89}$$

where

$$L_z^{pot} = \int_V d^2 x' \rho(\mathbf{x}') \left(\mathbf{x}' \times \mathbf{A}_{\perp}(\mathbf{x}')\right)_z = e \left(\mathbf{x}_e \times \mathbf{A}_{\perp}(\mathbf{x}_e)\right)_z, \tag{90}$$

and

$$S_1 = \epsilon_0 \int_V d^2 x' \, \nabla'^j \left[(\nabla'^j A^0(\mathbf{x}')) \, (\mathbf{x}' \times \mathbf{A}_\perp(\mathbf{x}'))_z \right], \tag{91}$$

$$S_2 = \epsilon_0 \int_V d^2 x' \, \nabla'^j \left[A^0(\mathbf{x}') \, (\mathbf{x}' \times \nabla')_z A^j_\perp(\mathbf{x}') \right], \tag{92}$$

$$S_3 = \epsilon_0 \int_V d^2 x' \left[\nabla' \times (A^0(\mathbf{x}') \mathbf{A}_{\perp}(\mathbf{x}')) \right]_z.$$
(93)

Here, $\rho(\mathbf{x}') = e \,\delta(\mathbf{x}' - \mathbf{x}_e)$ is the charge density by the electron. (Here, the position vector of the electron is denoted as \mathbf{x}_e instead of \mathbf{x} .) The reason why we restrict the region of spatial integration to the outside region of the solenoid is as follows. Since the electron is not allowed

to enter the inside region of the solenoid, the Aharonov-Bohm solenoid effect is often treated as a quantum mechanics of the electron in a doubly-connected space, i.e. a 2-dimensional domain from which the inside region of the solenoid is excluded.

The longitudinal electric field E_{\parallel} in (89) is thought to be generated by the charge of the electron. In principle, the motion of the electron may also generate the magnetic field in the outside region of the solenoid. However, it can be discarded provided that the velocity of the electron is much slower than the speed of light.

As already mentioned, the 1st term on the r.h.s. of (89) represents the potential angular momentum, while the other stand for three surface integral terms, the explicit forms of which are given by (91)-(93). Since x' in S_1 , S_2 and S_3 is a variable of integration, we hereafter use the notation x to avoid unnecessary notational complexity. Although we do not need the explicit form of $A^0(x)$ in the following manipulation, we will show it for understandability. It can easily be obtained as a solution of the Poisson equation :

$$\Delta A^{0}(\boldsymbol{x}) = -\frac{\rho(\boldsymbol{x})}{\epsilon_{0}}, \qquad (94)$$

with $\rho(\mathbf{x}) = e \,\delta(\mathbf{x} - \mathbf{x}_e)$. The solution of the above equation in the 2-dimensional space is given by

$$A^{0}(\boldsymbol{x}) = -\frac{e}{2\pi\epsilon_{0}} \ln\left(|\boldsymbol{x} - \boldsymbol{x}_{e}| / r_{0}\right), \qquad (95)$$

with r_0 being some constant with the dimension of length.

First, by using the divergence theorem of Gauss, S_1 can be rewritten as a surface integral :

$$S_{1} = -\int_{S_{\infty}} \left[E_{\parallel}^{j}(\boldsymbol{x}) \left(\boldsymbol{x} \times \boldsymbol{A}_{\perp}(\boldsymbol{x}) \right)_{z} \right] \cdot n^{j} dS - \int_{S_{R}} \left[E_{\parallel}^{j}(\boldsymbol{x}) \left(\boldsymbol{x} \times \boldsymbol{A}_{\perp}(\boldsymbol{x}) \right)_{z} \right] \cdot (-n^{j}) dS.$$
(96)

Here, S_{∞} represents the circle with infinite radius r_{∞} , whereas S_R does the circle with the radius R of the solenoid. The quantity n denotes the unit vector in the radial direction, i.e. $n = e_r$. With use of the relation $(\mathbf{x} \times \mathbf{A}_{\perp})_z = \frac{1}{2} B_0 R^2$ together with $E_{\parallel} = -\nabla A^0$, we obtain

$$S_1 = -\frac{1}{2} B_0 R^2 \epsilon_0 \int_{S_\infty} E_{\parallel}(\mathbf{x}) \cdot \mathbf{e}_r \, dS + \frac{1}{2} B_0 R^2 \epsilon_0 \int_{S_R} E_{\parallel}(\mathbf{x}) \cdot \mathbf{e}_r \, dS.$$
(97)

Since the source of the electric field E_{\parallel} , which is just the electron, is located in the region $R < |\mathbf{x}_e| < r_{\infty}$, the familiar Gauss law dictates that

$$\epsilon_0 \int_{S_{\infty}} \boldsymbol{E}_{\parallel}(\boldsymbol{x}) \cdot \boldsymbol{e}_r \, dS = \boldsymbol{e}, \qquad \epsilon_0 \int_{S_R} \boldsymbol{E}_{\parallel}(\boldsymbol{x}) \cdot \boldsymbol{e}_r \, dS = \boldsymbol{0}. \tag{98}$$

This gives

$$S_1 = -e B_0 R^2 = -e (\mathbf{x} \times A_{\perp}(\mathbf{x}))_z.$$
(99)

We thus find that the surface term S_1 gives a contribution which precisely cancels the potential angular momentum term.

Next, we turn to the second surface term S_2 . Utilizing again the integral theorem of Gauss, we obtain

$$S_2 = -\epsilon_0 \int_{S_\infty} \left[A^0 \left(\mathbf{x} \times \nabla \right)_z A^j_\perp \right] n^j dS - \epsilon_0 \int_{S_R} \left[A^0 \left(\mathbf{x} \times \nabla \right)_z A^j_\perp \right] (-n^j) dS.$$
(100)
19

Now, using

$$(\boldsymbol{x} \times \nabla)_{z} \boldsymbol{A}_{\perp} = \frac{\partial}{\partial \phi} \left(\frac{1}{2} B_{0} \frac{R^{2}}{r} \boldsymbol{e}_{\phi} \right) = -\frac{1}{2} B_{0} \frac{R^{2}}{r} \boldsymbol{e}_{r}, \qquad (101)$$

we find that

$$S_2 = \frac{1}{2} B_0 R^2 \epsilon_0 \int_{S_\infty} A^0 d\phi - \frac{1}{2} B_0 R^2 \epsilon_0 \int_{S_R} A^0 d\phi.$$
(102)

Next, by using the Stokes theorem, S₃ can be rewritten as

$$S_3 = -\epsilon_0 \int_{C_{\infty}} A^0 \mathbf{A}_{\perp} \cdot \mathbf{e}_{\phi} \, r \, d\phi + \epsilon_0 \int_{C_R} A^0 \, \mathbf{A}_{\perp} \cdot \mathbf{e}_{\phi} \, r \, d\phi.$$
(103)

Here, C_{∞} and C_R are the counterclockwise circle route with radius r_{∞} and R, respectively. In our problem with 2-dimensional geometry, they can basically be identified with S_{∞} and S_R . With use of $A_{\perp} = \frac{1}{2} B_0 R^2 e_{\phi}$, the 3rd surface term S_3 then reduces to

$$S_{3} = -\frac{1}{2} B_{0} R^{2} \epsilon_{0} \int_{S_{\infty}} A^{0} d\phi + \frac{1}{2} B_{0} R^{2} \epsilon_{0} \int_{S_{R}} A^{0} d\phi.$$
(104)

One notices that the two surface terms S_2 and S_3 exactly cancel each other. As a consequence, we finally arrive at the relation

$$\epsilon_0 \int d^2 x' \left[\mathbf{x}' \times (\mathbf{E}_{\parallel}(\mathbf{x}') \times \mathbf{B}(\mathbf{x}')) \right]_z = L_z^{pot} + S_1 + S_2 + S_3, \tag{105}$$

with

$$S_1 = -L_z^{pot}, \quad S_2 + S_3 = 0.$$
 (106)

Since the l.h.s. of the above equation is apparently zero in the magnetic-field-free region, the mathematical correctness of the identity (105) has been proved. A crucial observation is that the surface term S_1 exactly cancels the potential angular momentum term. This again exposes quite singular nature of the infinitely long solenoid. This surface term may be thought of as a reminiscence of the return magnetic flux, which is pushed away to the spatial infinity in the limit of infinitely long solenoid.

4. Summary and conclusion

Coming back to the most fundamental question about the AB-effect, i.e. "Does it show the reality of the electromagnetic potential ?, we may answer as follows. The Helmholtz theorem dictates that the transverse component of the vector potential is uniquely fixed from the static magnetic field distribution or the stationary electric current distribution of the solenoid, so that it appears to be the most favorable candidate of electromagnetic potential as a physical reality. Probably, this is not far from the truth. Nevertheless, it should still be kept in mind that the observable in the AB-effect is not the vector potential itself but its closed integral. This means that any other vector potentials obtained through gauge transformations can give the same answer to the AB-phase shift. It is this fact that still prevents us from concluding straightforwardly that the transverse part or the "physical" component of the vector potential is a direct observable of the AB-effect. In either case, if we accept the fact that the vector potential outside the solenoid is generated by the magnetic field distribution (or current distribution) inside the solenoid, it

appears to support the non-locality interpretation of the AB-effect. An important point here is that it should not be interpreted as breaking of causality or the action-through-medium principle, as we have argued.

A remarkable observation is that the vector potential outside the solenoid is a pure-gauge configuration, which is just consistent with the absence of the magnetic field outside the solenoid. Very curiously, however, it appears to carry some sort of orbital angular momentum. According to Peshkin [5], the essence of the AB-effect is thought to be the quantization of the electron canonical OAM. The canonical OAM (or its gauge-invariant version) in the AB-effect is not an observable, however. The observable of the AB-effect is a fractional (non-integer) part of the mechanical OAM, which can be related to the potential OAM in our terminology. One primitive question is why and how the pure-gauge potential outside the infinitely long solenoid can acquire nonzero orbital angular momentum. We point out that there exist two totally different explanations based on two totally different local forces.

- Explanation based on the induced electric field by time-varying magnetic field.
- Explanation based on the magnetic Lorentz force due to a finite-length solenoid, and the subsequent operation of the infinite-length limit.

The existence of these two totally different explanations based on two totally different local forces indicates a singular nature of the infinitely-long solenoid, which is thought to contain the essence of the AB-effect.

We have also tried to clarify the reason why the pure-gauge configuration outside the infinitely long solenoid is able to carry non-zero orbital angular momentum on the basis of the general electromagnetic theory of angular momentum. We showed that the key to resolve this seeming paradox is the unexpected role of surface term, which precisely cancels the potential angular momentum. Undoubtedly, all the peculiarities of the Aharonov-Bohm solenoid setting of the problem explained in the present paper appear to be the reason to allow various theoretical interpretations of the AB-effect, which look very different but nevertheless most are correct in some sense. The Aharonov-Bohm solenoid effect is still continuing to offer attractive challenge to wide area of theoretical physics.

Acknowledgment

M.W. thanks the Institute of Modern Physics of the Chinese Academy of Sciences in Lanzhou for hospitality. Y.K. L.Z and P.-M.Z. are supported by the National Natural Science Foundation of China (Grant No.11575254). This work is partly supported by the Chinese Academy of Sciences President's International Fellowship Initiative (No. 2018VMA0030 and No. 2018PM0028)

References

[1] Y. Aharonov and D. Bohm, Significance of electromagnetic potentials in quantum theory, Phys. Rev. 115 (1959) 485.

^[2] W. Ehrenberg and R.E. Siday, The refractive index in electron optics and the principles of dynamics, Proc. Phys. Soc. London B62 (1949) 8.

- [3] A. Tonomura, N. Osakabe, T. Matsuda, T. Kawasaki, and J. Endo, Evidence for Aharonov-Bohm effect with magnetic field completely shielded from electron wave, Phy. Rev. Lett. 56 (1986) 792.
- [4] N. Osakabe, T. Matsuda, T. Kawasaki, J. Endo, A. Tonomura, S. Yano, and H. Yamada, Experimental confirmation of Aharonov-Bohm effect using a toroidal magnet field confined by a superconductor, Phys. Rev. A34 (1986) 815.
- [5] M. Peshkin, The Aharonov-Bohm effect: Why it cannot be eliminated from quantum mechanics, Phys. Rep. 80 (1981) 375.
- [6] S. Olariu and I.I. Popescu, The quantum effects of electromagnetic fluxes, Rev. Mod. Phys. 57 (1985) 339.
- [7] M. Peshkin, The Aharonov-Bohm effect, Lecture Note in Physics 340 (1989) 1.
- [8] T.H. Boyer, Does the Aharonov-Bohm effect exist ?, Foundations of Physics 30 (2000) 893.
- [9] T.H. Boyer, Classical electromagnetism and the Aharonov-Bohm phase shift, Foundations of Physics 30 (2000) 907.
- [10] L. Vaidman, Role of potentials in Aharonov-Bohm effect, Phys. Rev. A86 (2012) 040101.
- [11] Y. Aharonov, H. Pendleton, and A. Petersen, *Modular variables in quantum theory*, Int. J. Theor. Phys. **2** (1969) 213.
- [12] Y. Aharonov and T. Kaufherr, *The effect of a magnetic flux line in quantum theory*, Phys. Rev. Lett. **92** (2004) 070404.
- [13] S.C. Tiwari, Physical reality of electromagnetic potentials and the classical limit of the Aharonov-Bohm effect, Quantum Studies : Mathematics and Foundations. 5 (2018) 279.
- [14] B.S. DeWitt, Quantum Theory without Electromagnetic potentials, Phys. Rev. 125 (1962) 2189.
- [15] M. Wakamatsu, Y. Kitadono, and P.-M. Zhang, *The issue of gauge choice in the Landau problem and the physics of canonical and mechanical orbital angular momentum*, Ann. Phys. **392**, (2018) 287.
- [16] T. Adachi, T. Inagaki, M. Ozaki, and K. Sasabe, Vector potential revisited, Dengakuron A112, No.9 (1992) 763 (in Japanese).
- [17] A.M. Stewart, Vector potential of the Coulomb gauge, Eur. J. Phys. 24 (2003) 519.
- [18] J.-F. Li, Y. Jiang, W.-M. Sun, H.-S. Zong, and F. Wang, New application of decomposition of U(1) gauge potential : Aharonov-Bohm effect and Anderson-Higgs mechanism, Mod. Phys. Lett. **B26** (2012) 1250124.
- [19] D.H. Kobe, Helmholtz theorem for asymmetric second-rank tensor fields and electromagnetism with magnetic monopoles, Am. J. Phys. 52 (1984) 354.
- [20] R. Heras, The Helmholtz theorem and retarded fields, Eur. J. Phys. 37 (2016) 065204.
- [21] M. Wakamatsu, Gauge-invariant decomposition of nucleon spin, Phys. Rev. D81 (2010) 114010.
- [22] M. Wakamatsu, Gauge- and frame-independent decomposition of nucleon spin, Phys. Rev. D83 (2011) 014012.
- [23] E. Leader and C. Lorcé. Angular momentum controversy : What's it all about and does it matter ?, Physics Reports 541 (2014) 163.
- [24] M. Wakamatsu, Is gauge-invariant complete decomposition of the nucleon spin possible ?, Int. J. Mod. Phys. A 29 (2014) 1430012.
- [25] C. Cohen-Tannoudji, J. Dupont-Roc, and G. Grynberg, Photons and Atoms, (Wiley, New York, 1989).
- [26] E.J. Konopinski, What the electromagnetic vector potential describes, Am. J. Phys. 46 (1978) 499.
- [27] X.-S. Chen, X.-F. Lü, W.-M. Sun, F. Wang, and T. Goldman, Spin and Orbital Angular Momentum in Gauge Theories: Nucleon Spin Structure and Multipole Radiation Revisited, Phys. Rev. Lett. 100 (2008) 232002.
- [28] X.-S. Chen, W.-M. Sun, X.-F. Lü, F. Wang, and T. Goldman, Do Gluons Carry Half of the Nucleon Momentum?, Phys. Rev. Lett. 103 (2009) 062001.
- [29] H. Miyazawa and T. Miyazawa, *The physical meaning of the Ehrenberg-Siday-Aharonov-Bohm effect*, (in Japanese), http://www.miyazaw1.sakura.ne.jp/papers/esba.pdf.
- [30] M. Babiker and R. Lowdon, *Gauge invariance of the Aharonov-Bohm effect*, J. Phys. A : Math. Gen. **17** (1984) 2973.